

SUSTAINABILITY REPORT 2017



Table of Contents

1	MES	SSAGE FROM THE GROUP CHIEF EXECUTIVE OFFICER	3
2	ABC	OUT THE REPORT	4
	2.1	Report Scope	4
	2.2	Report Methodology	4
	2.3	Report Structure	4
	2.4	Report Contact and Feedback	5
3	COR	RPORATE PROFILE	6
	3.1	Vision and Mission	6
	3.2	Governance	6
	3.3	Ethics and Compliance	7
4	INTE	EGRATING SUSTAINABILITY INTO OUR BUSINESS	8
	4.1	Sustainability Management Framework	8
	4.2	Key Stakeholders and Material Issues	8
	4.3	Alignment with International Initiatives	10
		4.3.1 Sustainable Development Goals (SDGs)	10
		4.3.2 United Nations Global Compact (UNGC)	11
	4.4	Awards and Achievements	12
5	STA	KEHOLDER ENGAGEMENT	14
	5.1	Protecting Our Environment for the Future Generations	
		5.1.1 Our Approach	15
		5.1.2 Reduction of Carbon Footprint	15
		5.1.3 Reduction of Paper Consumption	16
		5.1.4 Promoting Green Practices	17
	5.2	Caring for Our Employees	17
		5.2.1 Our Approach	17
		5.2.2 Employment Practices	18
		5.2.3 Workforce Diversity	20
		5.2.4 Employee Benefits	22
		5.2.5 Safety and Health in the Workplace	23
		5.2.6 Individual Rights	23
	5.3	Focusing on Our Customers' Needs	24
		5.3.1 Our Approach	24
		5.3.2 Customer Feedback and Satisfaction	24
		5.3.3 Service Quality and Safety	24
		5.3.4 Data Safety and Privacy	24



	5.4	Partnering Our Suppliers	25
		5.4.1 Our Approach	25
		5.4.2 Supplier Selection	25
		5.4.3 Supplier Review	25
	5.5	Supporting Our Community	25
		5.5.1 Our Approach	25
		5.5.2 Our Community Initiatives Highlight	26
6	PER	FORMANCE TABLE	28
	6.1	Energy Usage and CO ₂ Emissions	28
	6.2	Paper Consumption	28
	6.3	Employment Profile	29
	6.4	Employees Engagement and Training	29
	6.5	Customer Feedback	29
	6.6	Supplier Screening for Sustainability Criteria	30
	6.7	Community Contribution	30
7	GRI	CONTENT INDEX	31



1 MESSAGE FROM THE GROUP CHIEF EXECUTIVE OFFICER

It gives me great pleasure to present our Sustainability Report for the financial year ended 31 December 2017 ("FY2017"). In our First Sustainability Report, we highlight the progress and achievements of our organisation over the previous 12 months, with particular focus on our commitment to working alongside our valued stakeholders to build a sustainable business based on our resilience, adaptability and innovation.

It is our belief that building a sustainable business is vital to our continued success and that we must be fully accountable for our impact on the environment, our customers, our people and our community as well as its financial performance.

The delivery of sustainable results is a critical aspect of our ability to remain strong and financially stable. Acknowledging this helps to put into focus our commitment to principles laid out in our Corporate Sustainability Policy. Our responsibility to society is to ensure that sustainable practices are incorporated into every link of our value chain. We must meet the needs not only of our customers, employees and the community we operate in, but also those of our environment and our future generations.

This report provides detail about how we have met our responsibilities with our key stakeholders during FY2017 and beyond.



2 ABOUT THE REPORT

This sustainability report articulates our commitment to sustainability and transparency. This is our First sustainability report. The report is designed to provide a transparent and balanced view of BBR Holdings (S) Ltd (the "Company") and its subsidiaries (the "Group"), to reflect the interests of our key stakeholders, and to address those interests pragmatically. This report aims to include comprehensive and accessible information on the company's strategy towards sustainability, key issues as well as data according to recognized standards.

2.1 Report Scope

The report covers the performance of our consolidated entities in financial year 2017 ("FY2017") from 1 January 2017 to 31 December 2017. The content of this report will focus on the sustainability performance, activities and initiatives that are under our direct control, including our Singapore offices and operations, our local supply chain as well as any overseas activities directly associated with us. This report excludes joint ventures and associate companies which are not directly under our control. Material issues and topics described in this report have been selected according to their level of significance within the company boundaries, the sustainability context and the expectations of stakeholders which are reflective of our core business in a consistent manner for comparability of our performance indicators across time. In this respect, this report covers our General Construction, Specialised Engineering, Property Development and Green Technology business segments in our material operational boundaries in Singapore and Malaysia. Our corporate governance and sustainability approaches are drawn from the policies and practices set at Group level.

This sustainability report focuses on the Group's sustainability strategies and practices whilst highlighting the economic, environmental, and social and governance aspects of our activities and developments. The report aims to provide an overview of our approach, priorities and targets, as well as a performance review for our key sustainability areas.

2.2 Report Methodology

We have prepared our report based on the requirements of the 'In Accordance" - Core level of the Global Reporting Initiative's (GRI) Standards Sustainability Reporting Guidelines. We have chosen the GRI Standards reporting guidelines for its robust guidance which offers an international reference for the disclosure of governance approach and of the environmental, social and economic performance and impacts of organizations. This report also takes into consideration the primary components of the report content as set out by the Singapore Exchange's (SGX's) "Comply or Explain" requirements for sustainability reporting. Our data are reported in good faith and to the best of our knowledge. We will continue to improve our data collection processes.

We did not seek external assurance for this report.

2.3 Report Structure

This Sustainability Report is structured to reflect the interests of our key stakeholders. We have identified five key stakeholder groups, namely, the environment and future generations, employees, customers, suppliers and communities. For each stakeholder group, we lay out our management approaches that govern how our material issues are identified as well as how the issues are prioritized and managed. Further, we will present our initiatives relating to sustainability in the areas of environmental, social and economic issues relevant to our aspects and boundaries. Finally, we will provide the information of our key performance indicators, performance targets and outcomes.



The information regarding the basis for report boundaries and our materiality assessment is provided in section 4.

All together, this report provides the basis for our responses and disclosures to the GRI-Standards 'In-Accordance' - Core requirements. Relevant sections in the report are referenced in the GRI Content Index provided in section 7.

2.4 Report Contact and Feedback

We welcome and value your feedback on the content of this report and encourage you to contact us through the following channels:

In writing to: Investor Relations Waterbrooks Consultants Pte Ltd 1000 Toa Payoh North SPH News Centre Singapore 318994

❖ Via our contact page at www.bbr.com.sg/contact-BBR.html

This report is provided in PDF format only and is available for download on the following page of our website: www.bbr.com.sg



3 CORPORATE PROFILE

3.1 Vision and Mission

We believe it is our responsibility to manage the Group successfully on a sustainable long-term basis. We are committed to deliver greater value and returns to our shareholders, business partners and employees.

As one of Singapore's leading construction groups with more than 20 years of industry experience. Our missions are to:

- Strengthen our capabilities continuously in order to compete in the building and construction, civil engineering and property markets;
- Provide our clients with innovative structural engineering solutions for green and sustainable buildings by leveraging on our strengths and expertise in high specification construction methods, Swiss parentage, strong track record, established reputation and dynamic management team; and
- ❖ Enhance greater opportunities in new markets, so as to further expand our geographical presence and intensify all efforts to bid for both building and infrastructure projects in the region

Our employees operate according to a set of core values that guide all aspects of our business. We recognise that cooperation, communication and trust are essential for us to collaborate to compete, and that care and concern through respect, patience, empathy and consideration are essential, both between each other and among the communities in which we operate.

3.2 Governance

Our Board of Directors (the Board) oversees all corporate governance and operational matters relating to our business. For corporate sustainability, the Board is supported by the Corporate Sustainability Committee (CSC) which is chaired by our Group Chief Executive Officer (CEO) and includes designated senior executives. CSC provides leadership and approval over corporate sustainability matters such as Corporate Social Responsibility (CSR) plan, community investment and environmental initiatives. Supported by CSC, our Corporate Sustainability Champion (the Champion) is our Subject Matter Expert (SME) in the area of corporate sustainability, and pro-actively raises awareness through education and training across the organization. Through the Corporate Sustainability Work Group (CSWG), our Champion engages businesses and functions in collectively executing the CSR plan, identifying and managing the Environment, Social and Governance (ESG) Factors as well as engaging sustainability stakeholders. Businesses and functions provide back-to-back assurance over the quality of information for sustainability reporting.





3.3 Ethics and Compliance

Being a listed company in the Singapore Exchange (SGX), we are managed to the highest standards of corporate governance as required in the listing rules. We strictly conform to local and international best practices. Our corporate governance framework covers ethics and compliance through a Code of Conduct as well as action guidelines which are to be adhered by the officers and employees across the organization. Communication channels, such as Whistle-Blower and Board escalation process, are in place to enable all employees and individuals engaged in business activities to report complaints of unethical behaviour. We have a dedicated officer who maintains a register of incidences regarding ethics and compliance issues and escalates to the management where appropriate.



4 INTEGRATING SUSTAINABILITY INTO OUR BUSINESS

We believe corporate social responsibility is a key driver towards long-term sustainability. Such responsibility is pragmatically integrated into our business practices as one of the core values in our corporate culture. Embedding such responsibility into our management processes across the value chain allows us to establish credibility among our stakeholders. Through our action today, we play a part in influencing the environment for our future generations. Through integrating the notion of sustainability in our business, we ensure that our business strategy and operations are in line with a long-term vision towards a conducive and sustainability future.

The Group's business currently comprises four core business segments spanning across General Construction, Specialised Engineering, Green Technology and Property Development.

Our principal services are:

Services	Description
General Construction	Design-and-Build
	General Building Construction
	❖ Civil and Structural Engineering
	Conservation and Restoration
Specialised Engineering	Piling and Foundation Systems
	Post-tensioning
	Stay Cable Systems
	Heavy Lifting
	Bridge Design and Construction
	Maintenance Repair and Retrofitting
	Prefabricated Prefinished Volumetric Construction (PPVC)
Property Development	Boutique developer for residential as well as mixed commercial and residential development
Green Technology	System integration and distribution of renewable energy
	Supply, installation and leasing of solar panels and grid connected
	systems

4.1 Sustainability Management Framework

In July 2017, we took the initiative to establish our sustainability reporting framework. We performed an analysis on our business and operation models as the basis for our stakeholder mapping and materiality assessment. Through our analysis, we identified five key stakeholder groups within our sustainability context and their respective material issues are to be shown in this report.

4.2 Key Stakeholders and Material Issues

We have a regular review, assessment and feedback process in relation to Environmental, Social and Governance (ESG) topics. Key to this is our regular risk assessment exercise which entails the identification, assessment and documentation of material risks and corresponding internal controls. Such material risks include fraud and corruption, environmental, health and safety, and human capital risks which are ESG-relevant. We are continuously improving the adequacy and effectiveness of our Risk Assessment and Control Self-Assessment processes in response to changing business and operation environment.



Through regular stakeholder engagement, we identify and review material issues that are most relevant and significant to us and our stakeholders. For external stakeholders, priority is given to issues important to society and applicable to us. Then, we prioritize our sustainability efforts and report issues that are most material to its business and stakeholders. Considering that specific stakeholders and material issues are specific in countries and locations, we are reporting the stakeholder engagement and material issues for our Singapore and Malaysia operations in this report.

Stakeholders	Material Issues	Significance
Future Generation	 materials, recycling of product material and packaging Environmental education of our employees and customers Reduction of carbon emissions Energy consumption Compliance with best practices and standards on Green initiative, such as, Building & Construction Authority (BCA) Green & Gracious Builders Award 	Our sustainability agenda for the environment and future generation is embedded into the day-to-day business activities among our staff. We continue to strive to improve from a holistic perspective through the company culture and practices. Within the big picture of sustainability, we take steps to focus on key goals such as curbing global warming, conserving and recycling resources. Such areas are crucial to a sustainability economic ecosystem for our customers which are keys to our business sustainability.
Employee	 Employee well-being through workplace health & safety and work life balance Regular training of employees on critical skillsets to sustain competitiveness Competitive compensation scheme to retain talents Non-discrimination, diversity and equality Senior management engagement with employees 	An ethical and professional working environment is crucial in cultivating a corporate culture which motivates and empowers our employees to meet their full potential both professionally and personally.
Customer	 Safety of our customers in our services delivery Customer data privacy Customer satisfaction and customer-centric approach 	The quality and safety of our services and products to our customers are the core focuses of our commitments. Through our quality and safety commitments to our customer, we will, in turn, be contributing to their own successful sustainable development.
Supplier	Environmental, labour and human rights impact in the supply chain	To effectively and meaningfully implement our sustainability agenda, it is important that our suppliers and partners share our values in their business practices in the areas such as the environment, human rights, labour practices and corporate ethics. Such alignment of values is a crucial part of building mutually beneficial relations with supplier and channel partners to enhance both their own competitiveness and that of ours.
Community	 Impact on communities and local economies, and future generation education Economic value generated and distributed to local community 	We recognised the importance of playing our part in caring for the community and lending a helping hand to those in need. Within a broad range of our community engagements, we focus on the improving community welfare and providing financial and practical support to targeted local and regional communities, through donation, sponsorship, fundraising and voluntary activities.
Common to All Stakeholder Groups	 Compliance with prevailing laws and regulations Good corporate governance & ethics, transparency and non-financial reporting Ethical business practices such as anticorruption Grievance mechanisms 	Legal compliance and ethical practices are the core foundation of our business. Such culture is established and sustained through strong corporate governance, transparent reporting and open communications with all our stakeholder groups.



4.3 Alignment with International Initiatives

4.3.1 Sustainable Development Goals (SDGs)

Established in 1945 under the Charter of the United Nations (UN), the General Assembly occupies a central position as the chief deliberative, policymaking and representative organ of the United Nations. Comprising all 193 Members of the United Nations, it provides a unique forum for multilateral discussion of the full spectrum of international issues covered by the Charter. It also plays a significant role in the process of standard-setting and the codification of international law.

On 25 September 2015, the UN General Assembly adopted the 17 Sustainable Development Goals (SDGs) to end poverty, protect the planet, and ensure prosperity for all as part of a new sustainable development agenda. Each goal has specific targets to be achieved over the next 15 years. Although the SDGs are primarily aimed at governments, they represent an important opportunity for businesses to also act for a more sustainable world. We will use SDGs as one of the guiding principles for our sustainability initiatives.

We acknowledge that our participation in reaching the SDGs has room for improvement. As we advance on our sustainability journey, we will continue to assess our alignment with the SDGs and, whenever possible, redirect our internal priorities and sustainability strategy to more effectively and comprehensively address the goals.

SDGs Logo Source: http://www.un.org/sustainabledevelopment/news/communications-material

SDG Goal	Relevant Targets to Our Businesses (Source: http://sustainabledevelopment.un.org)	Our Participation
13 CLIMATE ACTION	13.3: Improve education, awareness-raising and human and institutional capacity on climate change mitigation, adaptation, impact reduction and early warning.	We have our own internal processes and environmental policies to reduce electricity and fuel consumption. Our approach to mitigating climate change includes staff training and implementing energy-efficient measures. We monitor and report our GHG emissions and set reduction targets.
15 UFE AND	15.1: By 2020, ensure the conservation, restoration and sustainable use of terrestrial and inland freshwater ecosystems and their services, in particular forests, wetlands, mountains and drylands, in line with obligations under international agreements.	All the paper used in our offices are either Forest Stewardship Council (FSC) certified or made from KHAN-NA. We actively promote the use of such papers across our organisation. Through that, the Company supports efforts in mitigating global warming and the creation of positive rural community engagement, job opportunity, and better livelihood for the farmers and members of the community.









The following SDG goals are relevant to our business, operations and value chain. They are addressed in our various policies at group level. Such goals are also embedded in various initiatives carried out across the organization.



















We do not believe these goals are relevant to our business or industry. They are not within our boundaries and scope of influence; therefore, we are currently unable to make noticeable contributions to such goals.

4.3.2 United Nations Global Compact (UNGC)

The United Nations (UN) Global Compact is a United Nations initiative to encourage businesses worldwide to adopt sustainable and socially responsible policies, and to report on their implementation. The UN Global Compact is a principle-based framework for businesses, stating ten principles in the areas of human rights, labour, the environment and anti-corruption.

Below are the references of our report to the 10 principles of the UN Global Compact.

	Principle	Report Section		
Human Rights				
Principle 1	Businesses should support and respect the protection of internationally proclaimed human rights.	5.2.2.1, 5.2.6		
Principle 2	Make sure that they are not complicit in human rights abuses.	5.2.2.1, 5.2.6		
Labour				
Principle 3	Businesses should uphold the freedom of association and the effective recognition of the right to collective bargaining.	5.2.2.1, 5.2.6		
Principle 4	Elimination of all forms of forced and compulsory labour.	5.2.2.1, 5.2.4.1		
Principle 5	Effective abolition of child labour.	5.2.1, 5.2.2.1		
Principle 6	Elimination of discrimination in respect of employment and occupation.	5.2.2.1, 5.2.6		
Environment				
Principle 7	Businesses should support a precautionary approach to environmental challenges.	5.1.1		
Principle 8	Undertake initiatives to promote greater environmental responsibility.	5.1.2, 5.1.3, 5.1.4		
Principle 9	Encourage the development and diffusion of environmentally friendly technologies.	5.1.2, 5.1.3, 5.1.4		
Anti-Corruption				
Principle 10	Businesses should work against corruption in all its forms, including extortion and bribery.	3.3		



4.4 Awards and Achievements

A	ARCHITECTURAL HERITAGE	BEST BUILDABLE DESIGN
017	BCA Universal Design Mark GoldPlus 2017 for Kallang Trivista	Best Buildable Design Award from the Building and Construction Authority (BCA)
16	International Architecture Award from the Chicago Athenaeum Museum of Architecture and Design, the European Centre Architecture Art Design and Urban Studies for Bliss @Kovan	for Yu Neng Primary School Best Buildable Design Award from the BCA for North Spring Primary School and Poi Ching School
09	Architectural Heritage Award from the Urban Redevelopment Authority (URA) for the restoration of 9 King George's Avenue (Peoples' Association Headquarters)	411
03	Architectural Heritage Award from the URA for the restoration of Asian Civilisation Museum, Empress Place	QUALITY
01	Architectural Heritage Award from the URA for the Restoration of 101 Penang Road (House of Tan Yeok Nee)	BCA Quality Mark (QM) Star Award for good workmanship for Lush on Holland Hi
98	Architectural Heritage Award from the URA for the Restoration of Asian Civilisation Museum	Housing and Development Board (HDB) Quality Partners Award for Building Improvement Works to Void Deck Column using Polymer Fibre Wrapping
95	Architectural Heritage Award from the URA for the Restoration of River House at Clarke Quay	
V	GREEN MARK	CONSTRUCTION ENVIRONMENT
14	Green Mark Platinum from the BCA for	ASEAN Energy Awards, Winner in the ASEAN Best Practices Awards for Energy Efficient Buildings for the Galaxis (Fusionopolis 5)
14	Residential Hall at North Hill Nanyang Technological University	Green and Gracious Builder Star Award
14		
	Bliss @Kovan	Green and Gracious Builder Merit Award
11	Green Mark GoldPlus from the BCA for Bliss @Kovan Green Mark Certified from the BCA for Lush on Holland Hill	Green and Gracious Builder Merit Award Construction Environmental Award
11	Green Mark GoldPlus from the BCA for Bliss @Kovan Green Mark Certified from the BCA for Lush on Holland Hill	Construction Environmental Award - Certificate of Merit from the Land Transport Authority (LTA) for Contract ER
11	Green Mark GoldPlus from the BCA for Bliss @Kovan Green Mark Certified from the BCA for Lush on Holland Hill Green Mark GoldPlus from the BCA for 2	Construction Environmental Award Certificate of Merit from the Land



લા	P	e ।	l)
Y	CONSTRUCTION EXCELLENCE	V	CONSTRUCTION PRODUCTIVITY
4	1	4	1
2016	Award for Construction Excellence (Merit) from the BCA for Galaxis (Fusionopolis 5)	2017	BCA BIM GoldPlus Award as the Builder for The Wisteria & Wisteria Mall
2014	Award for Construction Excellence from the BCA for Lush on Holland Hill	2016	BCA Construction Productivity Award for the Galaxis (Fusionopolis 5)
1997	Award for Construction Excellence from the Construction Industry Development	2015	BCA BIM Gold Award as the Builder for the Galaxis (Fusionopolis 5)
	Board (CIDB) for SAFTI Military Institute Phase III Award for Construction Excellence from	2015	Construction Productivity Gold Award from the BCA for Lush on Holland Hill
1994	the CIDB for Reconstruction of Sir Arthur's Bridge	2014	BCA BIM Gold Award as the Builder for Residential Halls at North Hill, Nanyang Technological University
4	B	CHI	B
·\V	SAFETY	V	COMPANY RANKING
4	1	4	1
2017	WSH Performance Awards 2017 Certificate of Commendation for Commitment to Workplace Safety & Health from the WSH	2017	Singapore 1000 Company for Public Listed Companies 2017 from DP Information Group
	Council	2015	ANZ Global Business Excellence Award
016	WSH Performance Awards 2016 (Silver) by WSH Council & Ministry of Manpower (MOM)	2014	Singapore 1000 Company - Emerging 2014 Award from DP Information Group
2016	CultureSAFE Certificate of Commendation by WSH Council	2013	Singapore 1000 Company – Emerging 2013 Award from DP Information Group
1016	RoSPA Health & Safety Awards 2016 (Silver) by the Royal Society for the Prevention of Accidents for Bliss @Kovan, HDB Kallang Whampoa Contract 28B and Residential Hall at North Hill Nanyang Technological University	2012	Singapore 1000 Company – Emerging 2012 Award from DP Information Group
2013	Certificate of Recognition for Million Accident Free Man-hours from LTA for	Y	OTHERS
	Contract 937B Tai Seng Facility Building	4	1
2006	Safety Management Silver Award from Concord Associates for Deep	2017	NSMark Gold Certificate for Exemplary Support for Total Defence & National

Tunnel Sewerage System Changi Water Reclamation Plant Contract C4A

Safety Performance Merit Award from the

MOM for Temasek Secondary School Safety Performance Merit Award from the MOM for Raffles Girls' Primary School Safety Management Bronze Award from Concord Associates for Central Ministries

1999

Building

Service by MINDEF



5 STAKEHOLDER ENGAGEMENT

We believe that good Corporate Social Responsibility (CSR) practice goes hand-in-hand with good corporate management practice. We also recognize that it is vital that our management approaches are adaptable to the dynamics of business and operation environment in such a way that we can continuously assess our impacts, develop sustainability objectives and respond in a proper manner to meet our stakeholders' expectations. Our CSR framework is based on our approach to sustainability and includes policies and measurement mechanisms to monitor the impacts made by our businesses and operations.

Key to the success of our sustainability programme is regular and up-to-date communication about our CSR policies and activities to all our stakeholders, and the provision of appropriate feedback mechanisms so that we can monitor and evaluate how we are doing and explore new possibilities stimulated by stakeholder responses. We see our sustainability reports as being a critical component of this continuous cycle of communication and evaluation. The overall sustainability context of the stakeholder engagements is managed through our CSR plan for our sustainability governance oversight.

Stakeholder	Management Approach	Initiatives	Outcome and Responses	Boundaries
Future Generation	Environmental Health and Safety Policy, waste recycling, Green and Gracious Policy, ISO 14001 certification	Internal awareness and education	Digital filing of documents where possible to reduce paper consumption, setting air conditioners at energy efficient temperature	Singapore and Malaysia operations
Employee	Code of Conduct, fair employment practices, training and career development, WHS Framework, OSHAS Certification, BizSafe	Staff communication sessions, staff feedback, staff exit interviews	Training programmes, employee benefits,	Singapore and Malaysia operations
Customer	Quality Policy, data privacy and security for customer information, ISO9001	Customer feedback process, customer data protection awareness	Customer complaints and compliments, Customer survey and scoring, customer engagement	Singapore and Malaysia operations
Supplier	Supplier selection and regular review process	Feedback and communication with suppliers through supplier performance review	Supplier engagement	Singapore and Malaysia operations
Community	Selection of community initiatives in alignment with organization goals	CSR programme, awards and accolades	Increase visibility of company's CSR efforts, participation in community events	Singapore and Malaysia operations



5.1 Protecting Our Environment for the Future Generations

5.1.1 Our Approach

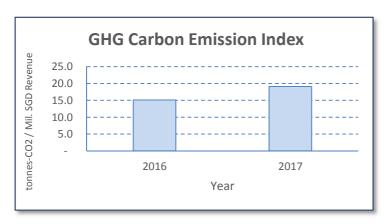
We are committed to maintaining and building on the same stringent environmental policies and standards as our parent company and key regional affiliates. We continually seek new and innovative ways to reduce the environmental impact of our products and services while maintaining the highest levels of quality. We recognise our responsibility to protect the environment for the health and wellbeing of future generations.

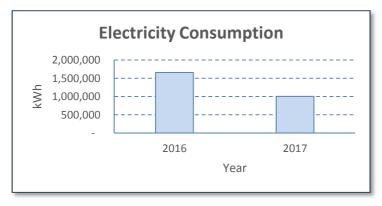
5.1.2 Reduction of Carbon Footprint

We recognize that the effective management and monitoring of its carbon footprint can reduce operating costs, raise brand profile, create a competitive edge and increase stakeholder value. Our carbon footprint is measured in terms of Greenhouse Gas (GHG) emission. However, GHG emission is an absolute measure of how much carbon dioxide equivalent (CO_2e) is emitted. Our GHG emission is predominantly indirect (Scope 2) emission. We have insignificant direct (Scope 1) emission, and we do not include the GHG emissions generated by our suppliers (Scope 3). Although the GHG carbon emission index had gone up this year, our electricity consumption had decreased.

Considering the changes and dynamics of business and operations, we established our GHG emission efficiency index for consistent tracking of carbon footprint over time. To this end, we have set a target for GHG emission efficiency improvement of 10% from our 2017 level by 2030. Our target for GHG emission improvement is 0.8% per year. Although various business lines and operations account for different percentage of GHG emissions across the organization, they all support this target and have aligned our environmental objectives accordingly.

FY2017 is our first year of sustainability reporting. FY2017 will be used as reference against which the performance will be measured in subsequent years.







5.1.3 Reduction of Paper Consumption

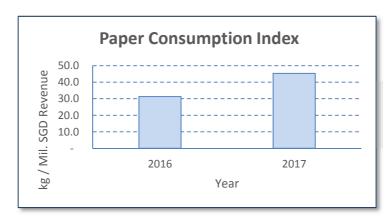
All our employees are urged to minimize paper wastage at work by adhering to our Internal Paper Usage Reduction Guidelines. For example, double-sided printing is set as a default, lower grammage paper is used for daily printing, and blank sides of unneeded single-sided copies are used for printing drafts. Paper re-use and recycling habits are also cultivated through initiatives such as our in-house reminders posted near the copy machines.

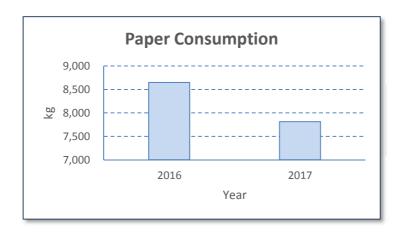
All waste paper from our own offices is collected for recycling. Further, we encourage all employees to adopt digital documents instead of paper documents with an aim to further reduce paper consumption.

Considering the changes and dynamics of business and operations, we established our paper consumption index for consistent tracking of paper consumption over time. To this end, we have set a target for a paper consumption improvement of 10% from our 2017 level by 2030. Our target for paper consumption improvement is 0.8% per year. Although various business lines and operations account for different percentage of paper consumption across the organization, they all support this target and have aligned our environmental objectives accordingly.

In FY2017, we consumed total of 7,814 kg of paper, 100% of which are either Forest Stewardship Council (FSC) certified or made from KHAN-NA. Our paper consumption index was 45.39. Although the paper consumption index had gone up, our actual paper consumption had decreased.

FY2017 is our first year of sustainability reporting. FY2017 will be used as reference against which the performance will be measured in subsequent years.







5.1.4 Promoting Green Practices

We have embraced various green practices in our business and operation such as ISO 14001 and Green and Gracious Builders Award from Building & Construction Authority (BCA).

The ISO 14000 family of standards provides practical tools for companies and organizations of all kinds looking to manage their environmental responsibilities. ISO 14001:2015 sets out the criteria for an environmental management system and can be certified to. It maps out a framework that a company or organization can follow to set up an effective environmental management system. It can be used by any organization regardless of its activity or sector. Using ISO 14001:2015 provides assurance to our management and employees as well as external stakeholders that environmental impact is being measured and improved.

Singapore Engineering & Construction Pte Ltd and Singa Development Pte Ltd are certified under the Green and Gracious Builder Scheme established by the Building and Construction Authority to. We have in place a Green and Gracious Policy to enhance environmental friendly workplace with minimum hazard and inconvenience to the public throughout the construction duration; and encourage all relevant stakeholders involved to execute the concept and practices through engagement of sub-contractors and suppliers to implement Green Products and/or advocate Green Concepts, and subsequently proposed to the customers to adopt such concept.

Over the years, the Group had various green mark and construction environment including Green and Gracious awards and achievements as presented on Section 4.4 of this Sustainability Report.

5.2 Caring for Our Employees

5.2.1 Our Approach

Our people are our most valuable resource and investing in their professional and personal well-being is vital to our business sustainability. Our goal is to establish work ethics among our employees, which are in line with our core values and code of conduct. They are the foundation upon which we build all our business initiatives and conduct our day-to-day activities.

We recognise that a motivated workforce will convey a positive and powerful message to all our key stakeholders, such as our customers, suppliers and the members of the community. By attracting, nurturing, empowering and rewarding our employees, we create an environment conducive for innovation and inspiration flourish to further boost our competitiveness. Such commitment to our employees promotes a corporate culture of passion, quality, excellence and trust within the organization which reflect in our ability to create values to our stakeholders.

Our Human Resource (HR) management principles and policies have been developed and established based on fair employment practices with the goal of attracting, supporting and maintaining a motivated workforce. Our HR policies cover key areas such as remuneration, benefits, health and safety, career development and training and are regularly reviewed by our management. We constantly seek feedback from our staff to ensure that our decisions are aligned as much as possible with their needs.

Our business operates in an environment which comprises diverse races, cultures and geographic locations. With this in mind, our HR polices are implemented across the organization within the principles with pragmatism, taking into consideration of the prevailing laws and regulations as well as local culture, norms and racial sensitivity.



5.2.2 Employment Practices

Our employment practices focus on maximizing the strength of our employees by providing equal opportunities based on merits, and help our employees to develop strength through our comprehensive training and development programme. We regularly review the performance and development of our employees to effectively match their strength to their job specifications. Our performance based reward scheme provides guidance and motivation to our employee to perform to their potentials in alignment with the objectives of the company.

5.2.2.1 The Tripartite Guidelines on Fair Employment Practices

We proactively pursue and adopt best practices in HR management. Our HR practices are guided by the Singapore Tripartite Alliance for Fair and Progressive Employment Practices. The Singapore Tripartite Alliance comprises the Ministry of Manpower, Singapore National Employers Federation and National Trades Union Congress. The Tripartite Alliance has formulated guidelines on fair employment practice for adoption by Singapore employers, embracing the recruitment, training, treatment and reward of employees.

5.2.2.2 Communications

As our Company grows, effective communications across the organization are crucial to ensure continuous alignment of objectives of the employees and the organizational objectives. We achieve this through our various communication sessions customized based on target employees. Communication sessions for our managers are held on a regular basis. Agendas covered at these sessions are customized in appropriate to the target functional scope of the managers. For example, in monthly managers' meeting, operational agendas such as leadership and operation issues may be discussed while at the quarterly sessions high level topics include strategic business directions, new service launches, ongoing developments and key project reviews.

5.2.2.3 Employee Feedback

We value our employee's expertise in their areas of responsibilities. Therefore, their feedbacks are important in the improvement of overall management and operation of the organization. Through various established processes of employee engagement, such as employee objective setting, performance review as well as exit interview in the case of resignations, we gather such valuable feedbacks for the continuous improvement of our organization.

In addition, there are other feedback channels for areas specific to business and function, such as health and safety issues and compliance issues. Such feedbacks are managed by the leaders and managers of their specific business and function domain. We have also established reporting and escalation channel should the feedback requirements the attention of higher management.

5.2.2.4 Career Development and Training

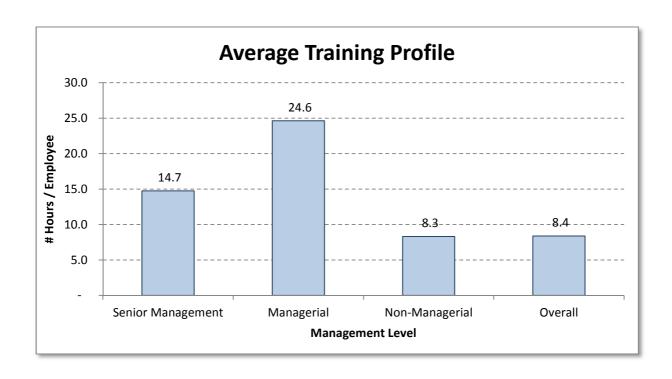
We recognise that consistent and ongoing education is critical to maintaining a competitive, skilled, productive and motivated workforce. Employee career development and performance management established based on merits and contributing skill sets towards the organization objectives through objective settings and regular performance reviews. We continue to review and improve our career development and performance review process in light of the changing business and operation environment.

Our training programme covers a variety of areas catering for employees with difference job scopes and skills set requirements. Our core training curriculum and contends are developed guided by well established industry and international standards such as ISO-9100, ISO-14000, OHSAS and bisSAFE.



In addition, specific training curriculums are developed based on the specific requirements of the specific businesses and functions. Training topics range from soft skills development in areas such as communications and leadership, to technical programmes covering project management and office productivity tools.

In FY2017, employees each received an average of 8 hours training. We recognized that the training requirements vary depending on the levels of management responsibilities. Each senior manager registers an average of 15 hours training while managerial and non-managerial staffs receive an average of 25 hours and 8 hours of training respectively. In light of changing business requirements and opportunities in variety of training methodologies, we continue to revise our training curriculum and programme to align with organization objectives and to strive for effectiveness and efficiency in our training approach.

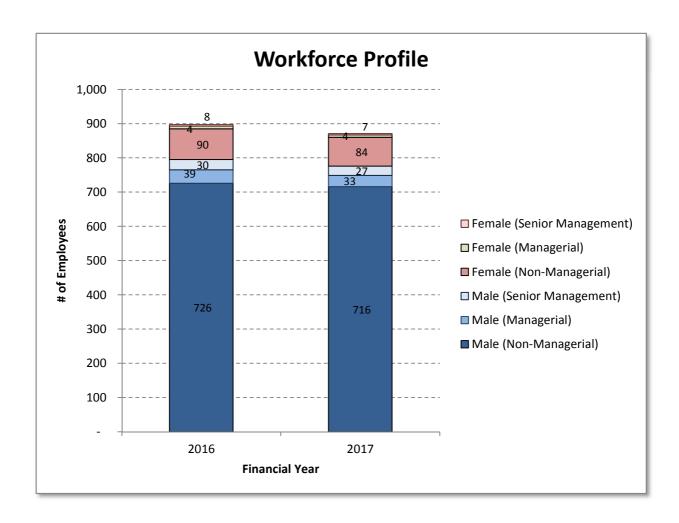




5.2.3 Workforce Diversity

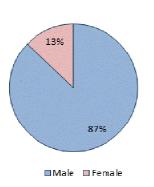
Our business thrives on diversity. As such, we leverage on a host of strengths and skills that can only come from a diverse workforce embracing employees from various ethnic groups, religion, age and gender.

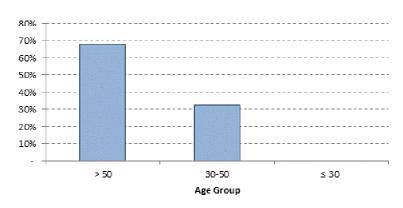
In FY2017, 95 of our employees were female, comprising 11% of our workforce, while 776 (89%) employees were male. In terms of management function, 4 females (13%) are senior management compared to 27 males (87%), 7 females (18%) held managerial positions compared to 33 males (82%), while 84 females (11%) and 716 males (89%) held non-managerial positions. The male to female ratio managerial and non-managerial positions were 33: 7 and 716:84 respectively. From age profile perspective, there were 317 employees below 30 years old. The number of employees between 30 and 50 years old was 421 as compared 133 employees above 50 years old



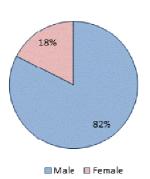


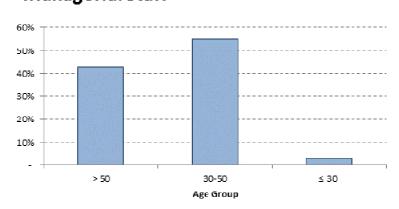




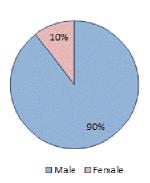


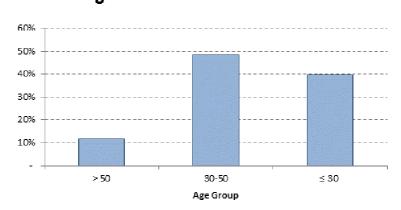
Managerial Staff



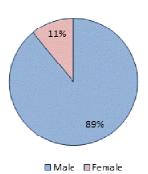


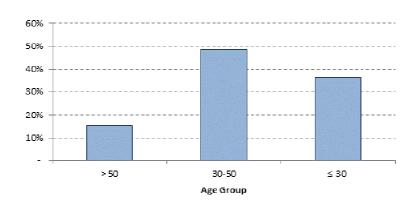
Non-Managerial Staff





Overall







In addition to the human resources we managed under our payroll internally, we also engage external contracted companies as our outsourced vendors which provide outsourced personnel, such as cleaners and security guards who might work within our premises. Although we supervise these people, they are employed by contracted companies and are not included in our head count. We do not employ other types of un-contracted workers.

We expect that all the contracted companies we work with will share our core principles of HR management practices. In our vendor selection process, we take into consideration of their HR management practices as one of the key selection and performance criteria. We regularly review the performance of our vendors based on these criteria as a key basis to determine whether to continue to engage the vendors with their services.

5.2.4 Employee Benefits

All non-managerial employees in Singapore are covered by the Employment Act, which provides basic employment terms and working conditions including contract requirements, remuneration, hours of work, overtime, rest days and annual leave entitlement.

In addition to the statutory benefits outlined in the Employment Act, we provide beyond-compliance-level benefits to our fulltime employees. Examples of these benefits include paternity leave, compassionate leave, inpatient and outpatient medical insurances, dental, health screening, health talks.

5.2.4.1 Work-Life Balance

While developing the talents of our employees and providing equal opportunities for them to excel are the key drivers for our company, we also recognize that well-being and contentment of our employees pivotal to the success and sustainability of our business and performance. Our employees are our most valuable asset, and we appreciate that their overall well-beings need to be well looked after in order for them to sustain their performance and realize their full potential.

We understand that workplace could be at times stressful due to the competitiveness of our workforce and our business. To support our employees in their effort of pursuing excellence, we have various programmes and initiatives to balance their work with fun, and to development an environment and culture of mutual support.

5.2.4.2 Retirement and Healthcare

Our company has presence in various geographic locations where there are various local laws and regulations on pension and healthcare for employees. Our HR management practices comply with such laws and regulations. In Singapore, we participate in the Central Provident Fund (CPF) personal savings scheme, which helps employees fund their retirement, home ownership, healthcare and education. Under this scheme, monthly deductions from employees' gross salaries are paid into their CPF savings accounts. We, the company, make employer contributions to these accounts, according to rates stipulated in the CPF Act. In addition to CPF contributions, we provide comprehensive medical coverage for all employees. For more information on the CPF scheme and contribution rates, please go to www.cpf.gov.sg.

In Malaysia, likewise we participate in the Employee Provident Fund (EPF) according to the stipulated regulation. For more information on the CPF scheme and contribution rates, please go to www.kwsp.gov.my.



5.2.5 Safety and Health in the Workplace

We are committed to achieving an overall environment, health and safety excellence and strived to promote an accident-free safety culture and to avoid any adverse impact to the overall well-being, Environment, Health and Safety ("ESH") Performance. We have an Environment Health and Safety Policy in place which covers all our employees and we take every precaution to prevent occupational injuries among employees and to avoid any loss of life. We believe that optimum work conditions not only make our employees safer, but also boost morale.

Given the high risk nature of construction activities, we place greater emphasis on health and safety training, awareness, procedures and general education, and aim to develop a culture whereby safety is ingrained into each and every employee and subcontractor working with us. Safety awareness starts with all new hires who are required to attend a compulsory safety induction training and they are equipped with the necessary personal protective equipment.

As an essential requirement we are in compliance with the Ministry of Manpower's Workplace Safety & Health Act. In addition, we have attained certification for OHSAS-18001 and bizSAFE. These well recognized standards provide us with the frameworks to manage risks associated with safety and health in our workplace.

From a supply chain perspective, all suppliers, contractors and subcontractors are required to abide by relevant laws and regulations, in addition to the Group's safety policy and procedures.

Over the years, the Group had various safety awards and achievements as presented on Section 4.4 of this Sustainability Report.

5.2.6 Individual Rights

Respecting and protecting basic human rights is fundamental to all our operations and deeply ingrained in our Code of Conduct, which applies to all employees. Labour rights, the prohibition of discrimination and harassment, protection of privacy, prohibition of forced and child labour, and workplace health and safety are all strictly observed within the work environment and discrimination and harassment of any kind is not tolerated at our company.

We also respect our employees' rights to freedom of association as well as their membership of trade unions and other professional bodies.

In FY2017, none of our workforce was covered by a collective bargaining agreement; no incidents of forced labour, child labour or young workers were identified across the organisation, and no human rights-related grievances have been reported.



5.3 Focusing on Our Customers' Needs

5.3.1 Our Approach

Customer service, quality products and the highest level of product safety have always been our priorities, with customer satisfaction being the goal of all our corporate activities. Customer retention begins with trust, and we place the utmost importance on training our employees in customer service excellence as well as in continuously striving to improve the quality and safety of our products and services.

Open and frequent communication and responsive feedback are ingrained into our daily activities with customer interaction. In addition to striving for excellence in product service and support, we attach enormous importance to data privacy. We have process and controls in place over confidential and sensitive data related to our customers such as contracts.

We have been certified under the ISO 9001 standard for quality management systems. The certification has helped us increase the control of our internal processes and the quality of our services.

5.3.2 Customer Feedback and Satisfaction

We listen to our customers and take their opinions very seriously. We consolidate customer feedback through a range of communication channels including our website, regular customer survey, and our customer service personnel. Through our customer feedback system, we capture our customers' comments for analysis and action. Customer compliments are also tracked so that we can monitor where we are getting things right and cascade positive feedback to our employees, to their superiors and to our CEO.

5.3.3 Service Quality and Safety

Reliability and quality of our products are of paramount importance to us. We are committed to our Quality Policy to deliver quality products, services and maximising customer satisfaction through continual improvement in our Quality Management System. We strive to achieve consistent quality products and services, respond promptly to customers' needs and comply with applicable legal and customers' requirements.

To ensure high standards of quality for our work done, we have in place a set of key quality assurance processes from the start to till the completion of projects. Being certified for ISO 9001, ISO 14001, OHSAS-18001, BizSAFE, GGBS, our Integrated Management System Manual setting out the processes and procedures to be strictly adhered to in every stage of the project.

Our quality management approach identifies our stakeholders, key aspects of the product quality and the impacts on our stakeholders. Out quality management processes take an end-to-end quality view from the areas of planning, support down to operation, performance evaluation and improvement. At each key aspects of the end-to-end quality management processes, we have leadership in place to spear head the quality improvement processes. We have mapped out the sequence and interaction of business processes to ensure seamless collectively management of inter-dependencies of the quality management processes among the leaderships.

5.3.4 Data Safety and Privacy

Ensuring safety and privacy of our customers' data is of great priority to us. We have processes and controls in place for handling and communicating sensitive and confidential information of our customers such as contracts, customer orders and service delivery orders. Our information security



policies ensure our customers' data are managed in accordance to the level of confidentiality. We strictly observe all local laws and internal regulations applicable to personal information protection.

For the collection and disposal of wastepaper, we work with our office cleaning personnel for handling and reselling of wastepaper to recovery companies for pragmatic reasons. Every individual is responsible for the shredding all papers, including confidential documents, before disposing into paper recycling boxes situated near photocopiers and printers. Such practice established within our office provides us with the confidence that sensitive information is protected during the whole life cycle of our documents.

5.4 Partnering Our Suppliers

5.4.1 Our Approach

As a part of our ambition to realize sustainability throughout our value chain, we extend the application of responsible business practices to our local partners and suppliers. We recognise that we are only at the beginning of our journey to integrate sustainable business practice throughout our supply chain, and we commit in our pragmatic approach to continuous improvement. We aim to identify new opportunities for collaboration with our suppliers, gradually increase transparency and continue to build shared capacity to minimise our indirect environmental and social impacts.

5.4.2 Supplier Selection

Our key suppliers which also include our subcontractors are carefully selected through our supplier selection process. When selecting our key suppliers, we examine criteria such as financial health, as well as competitiveness of pricing. In addition, we also take into consideration of the overall sustainability policies adopted by our suppliers. Our final decision on supplier selection is based on the overall assessment which takes a balanced view across all selection criteria.

5.4.3 Supplier Review

We regularly review the performance of our key suppliers to determine whether to extend our partnership with them. During the key supplier review process, we engage with our key suppliers to communicate our expectations and mutual feedbacks. Such review process ensures alignment of our key suppliers' services and products to our business requirements and sustainability objectives through pragmatic and continuous improvement in our partnership with our key suppliers.

5.5 Supporting Our Community

5.5.1 Our Approach

At BBR, we play our part in caring for the community and lending a helping hand to those in need. Responsible corporate citizenry is a core pillar of our business approach and sustainability strategy.

We recognise the importance of encouraging our employees to play an active role in the communities of which we are a part of, and in doing so, develop their leadership potential, corporate camaraderie, community spirit and environmental awareness.

Our corporate social responsibility ("CSR") philosophy and vision took shape in 2014 with the formation of BBR CARE, with the mission of "Making a Difference".

A Group-wide CSR platform led and championed by our Chief Executive Officer, Mr Andrew Tan Kheng Hwee, BBR CARE aims to foster community initiative and involvement across all levels of the organisation. The core thrusts of BBR CARE encompass encouraging employee volunteerism,



empowering community engagement and enhancing the environment. To this end, our engagement programmes also encompass financial and practical support in carefully selected communities, through donation, voluntary activities and fundraising.

Realising our vision, we embarked on several local and overseas employee-led community-enhancing initiatives over the years. In 2017, 320 volunteer man-hours were contributed by employees to the Group's community engagement programmes.

5.5.2 Our Community Initiatives Highlight

As an organisation that believes in giving back to the community, we have been giving support to charities, organisations and causes to help the needy and less privileged in the society, Over the years, we have been actively supporting charitable organisations through donations and volunteer work. Our participation in community events during 2017 were:

5.5.2.1 Community Initiative

Gift of life

This is an annual Blood Donation Drive organised by the Singapore Contractors Association Limited (SCAL) in collaboration with the Singapore Red Cross. One unit of blood collected can help save up to three lives. This is BBR Group's second year support for this program.



First time blood donors



Our regular blood donor



Team BBR Blood Donors



5.5.2.2 Community Initiative

Walk for a good cause

In November 2017, BBR rallied 74 employees to participate in the Walk-for-Rice which is a community outreach organised by Ernst & Young LLP under the initiative of South East Community Development Council and sponsored by the NTUC FairPrice Co-operative Limited. For every 1 km walked, NTUC FairPrice will donate 10 bowls of brown rice to the needy Singaporean families in the South East CDC. Covering a minimum distance of 5 km for each participant, we have helped to raise more than 1,875 bowls of rice for the needy families in the South East District.



Flag-off at the starting point



The achievers at the 5km Finishing Point mark.



6 PERFORMANCE TABLE

6.1 Energy Usage and CO₂ Emissions

GHG emissions are measured in tonnes (t- CO_2); the underlying measures for direct and indirect CO_2 emissions calculation are electricity consumption in kilowatt Hours (kWh) and fuel consumed. The electricity and fuel we purchase are both from non-renewable sources.

Our business and function grow over time; the GHG emissions and electricity consumption vary. To ensure consistency and comparability of the GHG emission and electricity consumption measures over time, we create a GHG emission index and electricity consumption index for our performance monitoring. The index adjusts the GHG emissions and electricity consumption for the size of our activities. We normalize the amount GHG emissions and electricity consumption by the amount of our revenues which we use as a proxy of the size of our activities. The GHG emission index is measured in t-CO₂ per SGD million and the electricity consumption index is measured in kWh per SGD million.

	Performance		Target	
	FY2016	FY2017	FY2017	FY2018
GHG Emission Index (kg-CO ₂ / SGD million)	15.11	19.10	-	18.95 [-0.8%]
Electricity Consumption Index (kWh / SGD million)	5,986.04	5,823.95	-	5,779.15 [-0.8%]

This is the first year of our report. For performance tracking purpose, we will use FY2017 data as our base for our performance tracking towards our 2030 goals of achieving a 10% reduction in our GHG-Emission Index and Electricity Consumption Index.

In subsequent years, we will track our performance with reference to this base year.

6.2 Paper Consumption

We capture the data for paper consumption by how many reams of paper used where one ream is equivalent to 500 sheets of paper. To ensure consistency and comparability across various paper sizes, such as A3 and A4 papers, we measure the paper consumption by the weight of paper used which is adjusted for the various sizes and quality of papers.

Our business and function grow over time and the paper consumption patterns vary. We devise a paper consumption index for our performance monitoring. The index adjusts the paper consumption for the size of our activities. We normalize the amount of weights of paper consumed by the amount of our revenues which we use as a proxy of the size of our activities. The paper consumption index is measured in kilograms per million SGD.

	Performance Targ		get	
	FY2016	FY2017	FY2017	FY2018
Paper Used for Office Printing				
Paper Consumption Index	31.25	45.39		45.05
(kg / SGD million)				[-0.8%]

This is the first year of our report. For performance tracking purpose, we will use FY2017 data as our base for our performance tracking towards our 2030 goals achieving a 10% reduction in our Paper Consumption Index.



In subsequent years, we will track our performance with reference to this base year.

6.3 Employment Profile

	Performance		Target	
	FY2016	FY2017	FY2017	FY2018
Male : Female ratio in non- managerial positions	726 : 90 (Total = 816)	716 :84 (Total = 800)		-
Male : Female ratio in managerial positions	39 : 8 (Total = 47)	33 : 7 (Total = 40)		-

This is the first year of our report. For performance tracking purpose, we will use FY2017 data as our base for our performance tracking. We have not set a target for this ratio as we employ staff based on technical competency and capabilities. We will not discriminate against any employee or job applicant because of race, gender, religion, national origin, age, marital status or any other classification protected by law.

We will monitor our employment profile every year.

6.4 Employees Engagement and Training

	Performance		Target	
	FY2016	FY2017	FY2017	FY2018
Average Training Hours per Employee	7.7	8.4	-	8.9
				(+0.5 hours)

This is the first year of our report. For performance tracking purpose, we will use FY2017 data as our base for our performance tracking towards our 2030 goal of an average of 15 training hours per employee.

In subsequent years, we will track our performance with reference to this base year.

6.5 Customer Feedback

	Performance		Target	
	FY2016	FY2017	FY2017	FY2018
Customer Satisfaction Index	80.0%	80.9%	-%	> 80.0%

This is the first year of our report. For performance tracking purpose, we will use FY2017 data as our base for our performance tracking and we target to maintain a customer satisfaction index of at least 80%.

In subsequent years, we will track our performance with reference to this base year.



6.6 Supplier Screening for Sustainability Criteria

	Performance		Target	
	FY2016	FY2017	FY2017	FY2018
Key Suppliers Screened for Sustainability	-	35%		
Criteria (%)				

This is the first year of our report. For performance tracking purpose, we will use FY2017 data as our base for our performance tracking. We have not set a target for this as whether our key suppliers have sustainability policy in place is one of the many criteria for supplier selection. Also whether suppliers would like to establish sustainability policy is not within our control.

We will continue to review our suppliers taking into consideration sustainability as one of the criteria.

6.7 Community Contribution

	Perform	Performance		Target	
	FY2016	FY2017	FY2017	FY2018	
Volunteer	377	320			
(Man-Hours)					

This is the first year of our report. For performance tracking purpose, we will use FY2017 data as our base for our performance tracking. We have not set a target for community contribution as we have always been committed to participate in local events, charitable and worthy causes year on year.

We will monitor our community contribution every year.



7 GRI CONTENT INDEX

This report is prepared in accordance with the Global Reporting Initiative (GRI) Standards Core option. We did not seek external assurance for this report.

N.B.: AR = Annual Report, SR = Sustainability Report (i.e. this report)

GRI Reference		Disclosure	Response		
General Standard	General Standard Disclosure				
	102-1	Name of the organization	SR Section 3		
	102-2	Activities, brands, products, and services	AR Pages 2-3 Corporate Profile		
	102-3	Location of headquarters	AR Page 21 Corporate Information		
	102-4	Location of operations	AR Page 20 Corporate Structure		
	102-5	Ownership and legal form	AR Pages 130-131 Statistics of Shareholdings		
	102-6	Markets served	AR Pages 11-13 CEO's Business Review		
Organization Profile	102-7	Scale of the organization	AR Pages 11-13 CEO's Business Review		
	102-8	Information on employees and other workers	SR Section 5.2.3		
	102-9	Supply chain	SR Section 5.4, 5.4.1, 5.4.2, 5.4.3		
	102-10	Significant changes to the organization and its supply chain	No significant changes		
	102-11	Precautionary Principle or approach	SR Section 3.2, 3.3, 4, 4.1, 5, 5.1.1, 5.2.1, 5.3.1, 5.4.1, 5.5.1		
	102-12	External initiatives	SR Section 4.4		
Strategy	102-14	Statement from senior decision-maker	SR Section 1		
Ethics and Integrity	102-16	Values, principles, standards, and norms of behaviour	AR Pages 107-123 Corporate Governance, SR Section 3.1, 3.3		
Governance	102-18	Governance structure	AR Pages 107-123 Corporate Governance, SR Section 3.2		
	102-40	List of stakeholder groups	SR Section 5, 5.1, 5.2, 5.3, 5.4, 5.5		
Stakeholder	102-41	Collective bargaining agreements	SR Section 4.4		
Engagement	102-42	Identifying and selecting stakeholders	SR Section 5		
	102-43	Approach to stakeholder engagement	SR Section 5		
	102-44	Key topics and concerns raised	SR Section 4.2, 5		
Reporting Practice	102-45	Entities included in the consolidated financial statements	AR Pages 66-67		
	102-46	Defining report content and topic boundaries	SR Section 2.1, 2.2, 2.3		
	102-47	List of material topics	SR Section 4.2		
	102-50	Reporting period	SR Section 2.1		
	102-51	Date of most recent report	SR Section 2.1		
	102-52	Reporting cycle	SR Section 2.1		
	102-53	Contact point for questions regarding the report	SR Section 2.4		
	102-54	Claims of reporting in accordance with the	SR Section 2.2		



GRI Reference		Disclosure	Response
		GRI Standards	
	102-55	GRI content index	SR Section 7
	102-56	External assurance	SR Section 2.2
Economic		,	
	201-2	Financial implications and other risks and opportunities due to climate change	SR Section 5.1.4
	201-3	Defined benefit plan obligations and other retirement plans	SR Section 5.2.4.2
	205-1	Operations assessed for risks related to corruption	SR Section 4.2
Anti-corruption	205-2	Communication and training about anti- corruption policies and procedures	SR Section 3.3
	205-3	Confirmed incidents of corruption and actions taken	We are not aware of any incidents of corruption
Environment		,	
Energy	302-1	Energy consumption within the organization	SR Section 5.1.2, 6.1
Errerby	302-4	Reduction of energy consumption	SR Section 5.1.2, 6.1
	305-1	Direct (Scope 1) GHG emissions	SR Section 5.1.2, 6.1
Emissions	305-2	Energy indirect (Scope 2) GHG emissions	SR Section 5.1.2, 6.1
LIIIISSIOIIS	305-3	Other indirect (Scope 3) GHG emissions	SR Section 5.1.2, 6.1
	305-5	Reduction of GHG emissions	SR Section 5.1.2, 6.1
Environmental Compliance	307-1	Non-compliance with environmental laws and regulations	There were incidences of noise and mosquito breeding
Supplier Environmental Assessment	308-1	New suppliers that were screened using environmental criteria	SR Section 5.4.3, 6.6
Social	<u> </u>		
	401-2	Benefits provided to full-time employees that are not provided to temporary or part-time employees	SR Section 5.2.4
	401-3	Parental leave	SR Section 5.2.1, 5.2.2.1, 5.2.4
Labor/Manage ment Relations	402-1	Minimum notice periods regarding operational changes	SR Section 5.2.2
Occupational Health and Safety	403-1	Workers representation in formal joint management—worker health and safety committees	SR Section 5.2.5
	404-1	Average hours of training per year per employee	SR Section 5.2.2.4, 6.4
Training and Education	404-2	Programs for upgrading employee skills and transition assistance programs	SR Section 5.2.2.4, 6.4
Luucatioii	404-3	Percentage of employees receiving regular performance and career development reviews	SR Section 5.2.2.1, 5.2.2.4, 6.4
Diversity and Equal Opportunity	405-1	Diversity of governance bodies and employees	SR Section 5.2.3
	412-2	Employee training on human rights policies or procedures	SR Section 5.2.2.1, 5.2.6



GRI Reference		Disclosure	Response
Supplier Social	414-1	New suppliers that were screened using	SR Section 5.4.1, 5.4.2, 5.4.3,6.6
Assessment	414-1	social criteria	
Customer		Assessment of the health and safety	SR Section 5.3.1, 5.3.3
Health and	416-1	,	
Safety		impacts of product and service categories	



50 Changi South Street 1, BBR Building Singapore 486126 Tel: 6546 2280 ● Fax: 6546 2268 Email: enquiry@bbr.com.sg www.bbr.com.sg

Reg. No. 199304349M