

PERSEVERANCE • FOCUS





CORPORATE PROFILE

BBR Holdings (S) Ltd ("BBR") is one of Singapore's leading construction groups with more than 25 years of industry experience. It currently comprises four core business segments spanning across General Construction, Specialised Engineering, Property Development and Green Technology.

The BBR Group is well-positioned to meet the urbanisation challenge in Asia with its proven track record and good combination of innovative engineering with specialist know-how in construction methods. It has business presence in key markets such as Singapore, Malaysia, Thailand and the Philippines.

Listed in 1997 on SESDAQ, SGX's then second board, BBR was subsequently upgraded to the Mainboard in September 2006.

BUSINESS OVERVIEW SPECIALISED ENGINEERING

In 1993, BBR was established with a bold vision to introduce innovative design solutions based on technologies from its Swiss-based BBR Network.

The BBR Network was founded in 1944 when three Swiss engineers, Brandestini, Birkenmaier and Ros, formed a partnership under the name BBR Bureau. Since then, the BBR Network comprises a worldwide network of affiliated companies, joint ventures and franchisees that offer specialist construction engineering activities spanning some 50 countries from around the world.

Since its inception, BBR's technology gained market acceptance quickly and was recognised by our customers for its cost effectiveness and high efficiency levels.

Subsequently, BBR flourished to take on larger projects in both the public and private sectors in Singapore and the region. BBR's Specialised Engineering arm operates via its subsidiaries, BBR Construction Systems Pte Ltd and BBR Piling Pte Ltd in Singapore, and BBR Construction Systems (M) Sdn Bhd in Malaysia. BBR has also invested in prefabricated pre-finished volumetric modular construction ("PPVC"), whereby entire PPVC modules are built in multiple units complete with all internal finishes, fixtures and fittings. The prefabrication process takes place in a factory and is then transported to the site for installation, similar to a 'legolike' assembly.

GENERAL CONSTRUCTION

The General Construction segment comprises the principal activities in design-and-build, general building construction, and civil structural engineering activities undertaken through its wholly-owned

subsidiaries, Singapore Engineering & Construction Pte Ltd ("SEC") (formerly known as Singapore Piling & Civil Engineering Private Limited) and Singa Development Pte Ltd ("Singa").

Acquired in 2001, SEC has more than 50 years of history and has been registered with the Building and Construction Authority of Singapore under the "A1" classification for both General Building (CW01) and Civil Engineering (CW02) since 1984, enabling the company to tender for public sector contracts of unlimited value.

Singa has a "B1" classification for CW01.

PROPERTY DEVELOPMENT

Highly synergetic to the Group's broad construction activities, its Property Development business segment has been actively engaged in six development projects since 2006.

Lush on Holland Hill, a freehold condominium development with 56 spacious units in two 12-storey blocks, was completed in 2012. 8 Nassim Hill is an upmarket freehold development which comprised 16 super luxury triplex units with basement carparks was completed in 2010. Bliss@Kovan is the third freehold site which was developed into a five-storey condominium with 140 luxurious residential units was completed in November 2015.

All the units in these three freehold developments were fully sold.

BBR's fourth project is Lake Life, Executive Condominium a development comprising 546 units of executive condominium which offers modern and lifestyle design features on a 99-year leasehold HDB land site at Yuan Ching Road/Tao Ching Road, Jurong. The development was 100% sold and Temporary Occupation Permit ("TOP") was obtained on 30 December 2016.

CORPORATE PROFILE

The Wisteria and Wisteria Mall, developed through a joint venture, is a 99-year leasehold residential and commercial development located at Yishun Avenue 4. The Wisteria residences was 100% sold and TOP was obtained in July 2018. The Wisteria comprises 3 blocks of 9-storey residential building, each tower consisting of 72 apartment units from levels 4 to 12. The residences are directly connected to Wisteria Mall, which consists of 2 levels of retail space at basement and level 1, comprising food & beverage and retail outlets.

BBR's latest property development project is The LINQ@Beauty World, a freehold mixed development developed through a joint venture. This development comprises of a 2-storey commercial podium and a 20-storey residential apartment tower above with 120 apartment units, with a direct access to the Beauty World MRT station.

Public sales was launched on 14 November 2020, and all 120 apartment units have since been sold.

GREEN TECHNOLOGY

In 2013, BBR established a Green Technology division to carry out system integration and distribution of renewable energy. The Group has bid for projects to supply, install and lease solar panels and grid connected systems for statutory boards and private sector customers.

To date, BBR has succesfully delivered two major solar leasing projects for 20 years and 25 years, from HDB and a commercial company, respectively. Construction for a 490kW peak grid-tied system for the latter was successfully completed in 2015 and revenue recognition has commenced for electricity generated. BBR's construction of a 6MW peak grid-tied system which involved engineering, procurement and construction works and installation of solar panels on the rooftops of 80 blocks of HDB flats in Ang Mo Kio Town was completed in 2016. A power purchase agreement has been signed with Ang Mo Kio Town Council to maintain, lease and buy all the electricity generated by the system for a tenure of 20 years.

In 2015, BBR is among one of nine consortia selected to participate in the floating photovoltaic ("PV") test-bed project at Tengeh reservoir jointly led by Singapore Economic Development Board and the Public Utilities Board. The test-bed project at Tengeh reservoir allowed companies to develop, test and evaluate the economic and technical feasibility of installing floating solar PV systems on water, as an alternative to deploying solar systems on rooftops. The project was completed in the last quarter of 2016.

In 2019, BBR has secured, amongst others, a new contract from the Public Utilities Board for a two 1.5 megawatt-peak ("MWp") floating solar PV project at Bedok and Lower Seletar Reservoirs.

Riding on the back of the potential growth for more green buildings, the Group is steadily implementing green technology as part of its total solutions package for potential project bids.

OUR BUSINESSES

Our Principal Services are:

General Construction

- Design-and-Build
- General Building Construction
- Civil and Structural Engineering
- Conservation and Restoration

Specialised Engineering

- Piling and Foundation Systems
- Post-tensioning
- Stay Cable Systems
- Heavy Lifting
- Bridge Design and Construction
- Maintenance Repair and Retrofitting
- Prefabricated Prefinished Volumetric Construction (PPVC)

Property Development

- Boutique developer for residential as well as mixed commercial and residential development
- Property management and consultancy services

Green Technology

- System integration and distribution of renewable energy
- Supply, installation and leasing of solar panels and grid connected systems



CHAIRMAN'S AND CEO'S MESSAGE

DEAR SHAREHOLDERS,

2020 was an exceptionally challenging year, with the COVID-19 pandemic causing great uncertainties across the world and exacerbating what was already a tough operating environment for the local construction industry. These multi-faceted challenges caused disruptions to our business operations, and affected our overall financial performance.

In response to the spread of COVID-19 virus, authorities in Singapore implemented Circuit Breaker measures from April to June 2020 that led to a suspension of activities across numerous sectors including the construction industry. Concurrently, movement restrictions were put in place at foreign worker dormitories from April to August 2020 to curb the spread of the virus within the foreign worker community. With these measures, the Group suffered severe operational disruptions – namely, the suspension of business activities during the Circuit Breaker period, and temporary disruption to our manpower thereafter. While Singapore has entered Phase 3 of its re-opening in December 2020, and construction work has resumed progressively, manpower constraints and shortage of raw materials still remain. Nonetheless, we have resumed activities at all of our project sites after complying with the necessary Safe Management Measures as required by the Ministry of Manpower and Building and Construction Authority.

Similarly, in Malaysia, our operations were disrupted due to the implementation of a Movement Control Order ("MCO") from mid-March 2020. This initially resulted in the suspension of all construction activities although we were able to gradually resume work in line with the progressive easing of movement restrictions from May 2020 onwards.

Nevertheless, despite the many challenges we faced as a result of the pandemic, we managed to persevere throughout the year and secure new contracts. For instance, our wholly-owned subsidiary, Singapore Engineering & Construction Pte. Ltd., landed a new contract in September 2020 to construct two educational institution buildings at Singapore Management University. The project comprises a 5-storey teaching block at Fort Canning Link/Stamford Road and another 5-storey multi use building including two basement levels at Canning Rise. This project is expected to be completed in the first quarter of 2022.

Under Specialised Engineering, we secured a new contract in June 2020 to carry out bored piling works for the Tuas Water Reclamation Plant. The scope of work includes bored pile works for the biosolid building, digesters, holding tanks, digester feed pump station and sprinkler tanks, which will be completed in 2021. We will also undertake the bored piling works for the biogas burners and greasy waste receiving facilities, which is expected to commence in December 2023 and completed in first half of 2024. Besides this, the other Specialised Engineering projects for bored piling works that we worked on during the year include the construction of reinforced concrete buildings, steel sheds, and ancillary works at Changi East, a factory with a gas

yard at North East Coast Drive, a 19-storey hotel development at Club Street, a 28-storey residential flats development at Jalan Kemaman, and a new condominium development at Nassim Road.

We have also recently completed projects for the design, fabrication, delivery and installation of the Prefabricated Prefinished Volumetric Construction ("PPVC") modular system for the 7-storey social community facility at Pasir Ris, 8-storey nursing home at Tampines Avenue, and new primary school at Tampines North. Apart from working on these projects in Singapore, we were awarded a contract during the year for the design, supply and delivery of steel modular integrated construction system to Hong Kong for use as transitional housing under the Lok Sin Tong Social Housing Scheme.

As at 31 December 2020, the Group has an order book of approximately \$\$290 million in respect of construction projects predominantly in Singapore and Malaysia.

In addition to securing new contracts, we also continue to work on our latest property development project, The LINQ @ Beauty World. In November 2020, we officially launched the sale of units at The LINQ @ Beauty World. To date, all of the 120 apartment units have been sold. We believe that this is a testament to the prudent and selective approach which we have closely followed for our property development business segment - namely, to focus on prime locations and identify the optimal project design according to the target buyers' profile. The project is expected to obtain Temporary Occupancy Permit in July 2025.

FINANCIAL REVIEW

For FY2020, Group revenue dipped 4.9% to \$\$121.6 million due to lower contributions from the Specialised Engineering and General Construction segments resulting from operational disruptions from the imposition of the Circuit Breaker in Singapore and MCO in Malaysia.

The COVID-19 outbreak had also led to an increase in budgeted project costs of ongoing projects, which eroded the gross profit margin of the Specialised Engineering and General Construction segments. Additionally, the timing difference on the recognition of revenue and development expenses also resulted in a gross loss for the Property Development segment. Consequently, the Group recorded a loss attributable to shareholders of \$\$26.4 million in FY2020.

The Group's net asset value attributable to equity holders of the Company was \$\$94.9 million as at 31 December 2020, which translates into a net asset value per share of 29.44 Singapore cents. The Group's financial position remains stable with a cash position of \$\$53.6 million as at year end.

CHAIRMAN'S AND CEO'S MESSAGE

BUSINESS OUTLOOK

In the year ahead, we will continue to persevere despite challenges, particularly focusing on our core business segments. We are cautiously optimistic that the construction sector in Singapore will recover in time to come, albeit at a gradual and measured pace. In February 2021, the Ministry of Trade and Industry ("MTI") announced that Singapore economy contracted by 5.4 per cent in 2020. For 2021, MTI is maintaining Singapore's gross domestic product ("GDP") growth forecast at 4% to 6%. The construction sector contracted by 27.4% year-on-year in the fourth quarter of 2020 due to declines in both public sector and private sector construction work. However, this was an improvement from the 52.5% contraction recorded in the third quarter of 2020 on the back of the resumption of more construction activities in the second half of

Overall, the operating environment for the construction sector in which the Group operates is expected to become increasingly challenging due to growing competition, rising business costs, supply chain issues and labour shortages. Additionally, even with the roll out of the nationwide vaccination programme, the ever-evolving COVID-19 situation will continue to pose more challenges, as we anticipate that increased health and safety precautions will continue to be the norm in the months ahead. These measures have not just lowered the productivity of our projects, but inevitably added extra costs to the Group. Moreover, we expect tender activities to remain relatively slow, with many developers exercising caution in light of the continued uncertainty posed by the pandemic.

Nonetheless, the Group will continue to leverage on its strong track record in building construction and civil engineering to secure more projects and strengthen its order book. The Group also intends to collaborate with strategic joint venture partners in project tenders to

have a balanced view on its pricing and cost in order to stay competitive. Additionally, in order to further mitigate the financial impact of not just the prolonged COVID-19 situation but the tough environment in which the Group operates, we will also work towards improving our cash flow and liquidity by implementing cost-management measures as well as exploring other financing options if necessary.

BOARD RENEWAL AND CONTINUED LEADERSHIP

As part of the Board renewal process, Mr. Soh Gim Teik who is due for re-election at the forthcoming Annual General Meeting, has opted to step down and not to seek re-election. The Board is currently reviewing changes to the Board composition and will be bringing in new members to the Board to enhance the collective skill sets of the Board.

Our two other Independent Directors, Prof Yong. Yong Kwet Yew and Ms. Luk Ka Lai (Mrs Carrie Cheong), will seek approval from shareholders for their continued appointment as Independent Directors until they are due for retirement at subsequent annual general meetings through the two-tier voting according to the SGX listing rules. The Nominating Committee (saved for the director concern) and the Board have determined that Prof. Yong and Ms. Luk have continually demonstrated independence in conduct, character and judgement Board discussions deliberations. Prof. Yong, the nonexecutive Chairman of the Board and Board Committees, namely Remuneration Committee the Committee, and Nominating is a reputable professional in the engineering field, and has provided excellent advice on the Group's businesses and corporate governance due to his vast experience in other organisations and government agencies. Ms. Luk, as the Chairperson of the Audit Committee, has provided strong guidance on financial and corporate governance matters, addressing key risks and control issues relevant to the business of the Group, as she has more than 20 years of working experience

in the construction and engineering industry. Both have made invaluable contributions over the years and uphold their independence. Given the challenges that lie ahead of us in the midst of the Covid-19 pandemic, their continued appointment as independent directors will ensure stability and continued leadership of the Board as we ride through the difficult times. It will also ensure an orderly renewal and transition of directors which is in the best interests of the Company. Hence the Board would like to seek the support of all shareholders in this respect.

APPRECIATION

In view of the difficult past year that we have just experienced, we are exceptionally grateful to our management and employees for their continued dedication to the Group.

We would also like to extend our appreciation to our fellow members of the Board, for their guidance and insight which have proven invaluable amidst the challenges faced during the year. In particular, we thank Mr. Soh Gim Teik, who has served as an Independent Director of the Board since 2008, for his valuable contribution over the years. Finally, our deepest thanks to our shareholders, for your continued confidence in the Group. Together, we will hold steady and push forward in the year ahead.

Prof. Yong Kwet Yew Independent Director Non-Executive Chairman

Tan Kheng Hwee AndrewExecutive Director and
Chief Executive Officer

⁽¹⁾ Ministry of Trade and Industry Singapore – Media Release: "MTI Maintains GDP Growth Forecast at 4.0 to 6.0 Per Cent", 15 February 2021.

KEY FINANCIAL HIGHLIGHTS

		FY2016	FY2017*	FY2018	FY2019	FY2020
Revenue	(\$'000)	276,762	195,736	118,048	127,805	121,595
Gross Profit/(Loss)	(\$'000)	13,397	27,570	14,976	16,651	(2,036)
Profit/(Loss) Before Taxation	(\$'000)	3,270	9,280	(4,658)	(13,632)	(31,398)
Profit/(Loss) After Taxation (PAT)	(\$'000)	1,919	10,141	(5,174)	(14,225)	(28,559)
Profit/(Loss) Attributable to Equity Holders of the Company	(\$'000)	1,129	10,412	(3,363)	(12,822)	(26,441)
Earnings/(Loss) Per Share	(Cents)	0.37	3.28	(1.04)	(3.98)	(8.20)
Dividend Per Share	(Cents)	0.6	0.6	_	_	-
Dividend Payout	(%)	162	18.3	_	_	-
Net Assets (NAV)	(\$'000)	130,824	139,946	134,566	121,309	94,915
NAV Per Share	(Cents)	42.48	43.41	41.74	37.63	29.44
Net Debt To Equity ¹	(%)	N.A.	39.3	21.3	38.8	79.2
Return On Equity ²	(%)	1.4	7.2	_	_	-
Return On Total Assets ³	(%)	0.8	3.3	-	-	-
Revenue by Business Segment						
General Construction	(\$'000)	164,823	70,535	27,161	31,685	22,375
Specialised Engineering	(\$'000)	110,810	114,658	89,324	92,251	90,455
Property Development	(\$'000)	_	9,165	_	_	2,584
Green Technology	(\$'000)	1,101	1,350	1,502	3,775	6,087
Revenue by Geographical Segment						
Singapore	(\$'000)	216,311	138,845	72,789	72,370	72,499
Malaysia	(\$'000)	60,451	56,891	43,886	49,063	40,716
Others	(\$'000)	_	_	1,373	6,372	8,380

^{*} Restated in view of the adoption of the Singapore Financial Reporting Standards (International) ("SFRS(I)") on 1 January 2018.

Notes:

- 1. Net Debt To Equity = Current and non-current loans and borrowings (excluding loans from non-controlling interest) less cash and cash equivalents divided by total equity
- 2. Return On Equity = PAT divided by total equity
- 3. Return On Total Assets = PAT divided by total assets

N.A.- not applicable

FINANCIAL REVIEW

REVENUE

	FY2020		FY20	FY2019		
	S\$'000	%	S\$'000	%	%	
Specialised Engineering	90,455*	74.5	92,251*	72.2	(1.9)	
General Construction	22,375*	18.4	31,685*	24.8	(29.4)	
Property Development	2,584	2.1	_	_	n.m.	
Green Technology	6,087*	5.0	3,775*	3.0	61.2	

n.m. - not meaningful

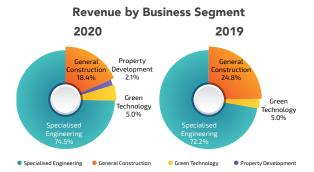
Overall, revenue fell by 4.9% from S\$127.8 million to S\$121.6 million in FY2020 due to lower contributions from the Specialised Engineering and General Construction segments, which was partially offset by a rise in revenue from the Property Development and Green Technology segments.

Revenue for the Specialised Engineering and General Construction segments declined by 1.9% and 29.4% to \$\$90.5 million and \$\$22.4 million respectively due to operational disruptions arising from the imposition of the Circuit Breaker in Singapore and the Movement Control Order in Malaysia as a result of the COVID-19 pandemic.

In November 2020, the Group launched the sale of the residential units of The LINQ @ Beauty World ("The LINQ"). The LINQ is a 20-storey mixed development along Upper Bukit Timah Road on the former Goh & Goh Building site ("G&G Site"). With approximately 94% of residential units sold as at the end of the year, \$\$2.6 million of revenue was recognised on a percentage of completion basis for the Property Development segment during the year.

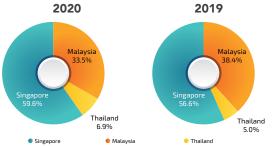
Revenue for the Green Technology segment increased by 61.2% to S\$6.1 million due to work done prior to the Circuit Breaker for new projects awarded for the construction of solar photovoltaic systems in the fourth quarter of 2019.

The Specialised Engineering, General Construction and Green Technology segments accounted for 74.5%, 18.4%, and 5.0% of revenue respectively in FY2020, as compared to 72.2%, 24.8% and 3.0% in FY2019. Additionally, Property Development segment contributed 2.1% to revenue in FY2020.



Geographically, Singapore and Malaysia continue to be the Group's major markets, accounting for 59.6% and 33.5% of the total revenue in FY2020 respectively. Additionally, revenue from Thailand increased by 31.5% to \$\$8.4 million, as the unit successfully secured several specialised engineering projects, which involved post-tensioning and column erection works for expressways, monorails and double track rails.

Revenue by Geographical Segment 2020 2019



PROFITABILITY

The COVID-19 outbreak has led to an increase in the budgeted project costs of ongoing projects due to: (i) delays in project schedules; (ii) a slow and gradual restart of projects at a lower level of productivity due to various safety measures imposed by the government authorities; and (iii) additional costs incurred to comply with those safety measures. The Group also provided for additional costs of \$\$3.8 million for rectification of some old projects. These additional costs resulted in a gross loss for the Group's construction business.

In accordance with the financial reporting standards, capitalised land and land related costs apportioned to the sold units of the Property Development segment were amortised to cost of sales progressively based on the percentage of completion method. However, construction and other development costs apportioned to the sold units were expensed to cost of sales when incurred. The accounting treatment of these development expenses resulted in a timing difference on the recognition of development profits, and this resulted in a gross loss for the Property Development segment.

Consequently, the Group incurred an overall gross loss of \$\$2.0 million.

Other operating income increased by 16.6% to \$\$2.9 million due to a higher gain on disposal of property, plant and equipment ("PPE") of \$\$0.9 million as the Group disposed unused PPE during the year. This was partially offset by a reduction in interest income, as well as loss of training income from the closure of the BCA Approved Training and Testing Centre operated by the Group during the Circuit Breaker.

Other expense/income comprised foreign exchange differences and fair value adjustment on derivatives amounting to a loss of \$\$0.5 million in FY2020 as compared to a gain of \$\$0.1 million the year before. The fair value adjustment on derivatives arose from the interest rate swaps entered into by the Group to hedge against interest rate movements on a long-term loan. The Group does not apply hedge accounting.

Administrative costs declined by 34.9% to \$\$4.6 million on lower depreciation cost as some of the PPE were fully depreciated during the year. In particular, the

^{*} Excludes inter-segment revenue

FINANCIAL REVIEW

lease term of one of the Group's leasehold properties had expired, and hence no depreciation was provided for the leasehold property in the second half of FY2020.

Other operating costs increased by 5.0% to \$\$23.1 million mainly due to: (i) construction costs of The LINQ show flat and marketing expenses for the sales launch of the project of \$\$2.9 million; (ii) higher provision of impairment losses on trade receivables and contract assets of \$\$5.2 million, compared to \$\$5.0 million a year ago; (iii) an impairment loss on properties held for sale of \$\$0.2 million, compared to a write back of \$\$0.3 million in FY2019; and (iv) project related costs including salaries of project staff and workers, food, workers' accommodation and machinery rental incurred during the Circuit Breaker. This was partially offset by the financial support received from the government as a result of the COVID-19 pandemic, as well as cost savings during the year.

Following the acquisition of the G&G Site by Alika Properties Pte Ltd ("Alika"), a 62% owned subsidiary, it was proposed by Urban Redevelopment Authority to realign the G&G site through a land exchange of a land lot within the G&G site and an alienation of state land lots to Alika (the "Land Exercise"). This was to enable the Urban Redevelopment Authority to enhance the utilisation of the land in the vicinity of the G&G site. The Land Exercise which resulted in an enlarged land parcel of a more regular shape, was completed in April 2020. Additional bank loan of \$\$31.5 million was drawn down for the Land Exercise. According to the financial reporting standards, part of the interest cost incurred during the financial year after the units at The LINQ were ready for their intended sale was expensed off. This resulted in the overall finance cost rising by 7.3% from \$\$4.0 million to \$\$4.3 million in FY2020.

In FY2020, share of results of joint ventures amounted to \$\$0.1 million. This was after accounting for the fair value loss on the investment property held by the joint venture company. The annual assessment of the fair value of the investment property by an independent valuer indicated a drop in valuation of \$\$0.3 million.

Income tax was a credit of \$\$2.8 million as deferred tax assets were recognised on accumulated tax losses arising from the Group's property development project as these will be carried forward to offset against future taxable income after the development obtains its Temporary Occupancy Permit.

As a result, the Group recorded a net loss attributable to equity holders of \$\$26.4 million for \$\$20.00

FINANCIAL POSITION

As at 31 December 2020, the Group's net assets value was \$\$94.9 million, which translates into a net asset value per share of 29.44 Singapore cents, compared with 37.63 Singapore cents a year ago.

Non-current assets remained relatively unchanged at \$\$63.2 million, compared to \$\$62.9 million a year ago.

Current assets grew by 14.5% to \$\$274.0 million largely due to an increase in trade receivables, contract assets, capitalised contract costs, other receivable and cash and bank balances, which was partially offset by a decrease in development property and inventories.

Trade receivables rose by \$\$23.3 million mainly attributable to the sales proceeds receivable from the purchasers of The LINQ, as well as GST receivable of \$\$3.1 million levied on the additional cost of land acquired through the Land Exercise which is yet to be refunded.

Capitalised contract costs of \$\$5.6 million relate to sales commission payable to property agents on the sale of units at The LINQ which is capitalised as incremental cost to obtain contracts, and is amortised to the profit and loss using percentage of completion method.

Other receivables increased by \$\$2.8 million as the Group recognised grant receivable in respect of the Job Support Scheme.

Development property dropped by \$\$43.0 million as the capitalised land and land related costs apportioned to the sold units were reclassified to contract assets and amortised to cost of sales based on percentage of completion method, while other capitalised costs relating to these sold units were expensed to cost of sales. Consequently, current contract assets increased by \$\$44.3 million to \$\$79.3 million as at year end.

Inventories were down by \$\$3.3 million as the Group cleared and disposed some of the unused inventories.

Current liabilities rose by 39.3% to \$\$89.8 million mainly due to an increase in (i) contract liabilities of \$\$8.3 million as more construction work done was certified and billed towards year end, as well as claims for project advances for a public sector project during the Circuit Breaker period; (ii) current trade and other payables of \$\$5.9 million due to the provision of rectification cost for certain completed projects and accruals for project cost incurred; (iii) other liabilities of \$\$10.0 million arising from the accrual of commission payable to property agents for the sale of The LINQ, and

deferred grant income recognised in respect of the Job Support Scheme; and (iv) reclassification of derivatives comprising interest rate swaps to hedge against interest rate fluctuations amounting to \$\$1.4 million from non-current liabilities, as the interest rate swaps will be expiring in the next financial year.

Non-current liabilities increased by 32.0% to \$\$157.4 million largely due to an increase in long-term loans and borrowings of \$\$39.1 million arising from additional loans of \$\$31.5 million and \$\$9.1 million from the bank and non-controlling interests respectively, to finance the Group's property development project, and after offsetting repayment of existing borrowings. The increase in non-current liabilities was partially offset by the reclassification of derivatives comprising interest rate swaps to hedge against interest rate fluctuations amounting to \$\$1.4 million to current liabilities as mentioned earlier.

CASH FLOWS

For FY2020, the Group used a net total of \$\$29.0 million in cash for its operating activities mainly due to trade receivables arising from the sale of The LINQ, which remained outstanding as at year end. The amounts owing by these trade receivables were collected subsequently after the financial year end.

The Group generated net cash from investing activities of \$\$0.3 million largely from: (i) return of share capital and distribution of profits from an associate and joint ventures of \$\$1.7 million; and (ii) capital expenditure after offsetting proceeds from disposal of old and unused equipment amounting to \$\$1.4 million.

Net cash generated from financing activities amounted to \$\$37.9 million mainly due to (i) additional loans of \$\$31.5 million and \$\$9.1 million from the bank and noncontrolling interests respectively to finance The LINQ. This was partially offset by the repayment of long-term borrowings and lease liabilities of \$\$3.3 million.

The Group's cash position was \$\$53.6 million as at the year end, up by 9.4% from \$\$49.0 million as at the end of the previous year.



PROF YONG KWET YEW, BBM PhD

Independent Non-Executive Director, Chairman of the Board, Chairman of the Nominating Committee, Chairman of the Remuneration Committee, Chairman of the BBR Share Plan Committee and Member of the Audit Committee

Prof Yong Kwet Yew was appointed a Director of BBR Holdings (S) Ltd on 19 August 1997. He obtained his PhD from the University of Sheffield, UK under a Grouped Scholarship in Engineering and is currently a Professor of Civil Engineering and Senior Vice President (Campus Infrastructure) at the National University of Singapore. He has conducted extensive research in infrastructure and geotechnical engineering and has delivered over 36 keynote and guest lectures at international conferences, as well as published over 200 technical papers.

Highly respected for his industry expertise, he has served as a consultant to government agencies as well as local and international companies in more than 200 major construction projects in Singapore, Asean, China and the region.

Prof Yong chairs several government advisory and professional committees. He is a Life Long Fellow of The Institution of Engineers Singapore and past Chairman of the Association of Geotechnical Societies in Southeast Asia. He is an Independent Director of Tritech Group Limited, and Boustead Projects Ltd.

For his significant contributions to the university, construction safety and land transport development, he was conferred the Public Administration Medal (2000), the Public Service Medal (2004) and the Public Service Star (2008) respectively. He was also awarded the MND Medallion (2016) for distinguished service to the MND group of agencies, the GEOSS Outstanding Geotechnical Engineer (2017) and the Institution of Civil Engineers, UK ICE200 Commemorative Medallion (2018).

MR TAN KHENG HWEE ANDREW

Executive Director, Chief Executive Officer, Member of the BBR Share Plan Committee and Member of the Investment Committee

Mr Tan Kheng Hwee Andrew is a founding member of BBR Holdings (S) Ltd and was appointed as the Executive Director/Chief Executive Officer since 1 April 1994. He is responsible for the strategic management and business development of the Group.

Prior to setting up the Company, he spent two years after graduation in the civil service and worked for another 13 years with a public listed company. Mr Tan served as the President of Singapore Concrete Institute from 1997 to 1999.

Mr Tan holds a Bachelor Degree of Engineering (Honours) from the then University of Singapore (now the National University of Singapore) and a Master of Science in Civil Engineering from the National University of Singapore. He is also a registered Professional Engineer with the Professional Engineers Board Singapore, and Life Member of The Institution of Engineers, Singapore.



MR BRUNO SERGIO VALSANGIACOMO

Non-Executive Director, Member of the Remuneration Committee and Member of BBR Share Plan Committee

Mr Bruno Sergio Valsangiacomo was appointed a Director of BBR Holdings (S) Ltd on 11 February 1997. He is the Executive Chairman of Tectus S.A., BBR Holding AG, Screening Eagle Technologies S.A.. and FFC Fincoord Finance Coordinators Ltd., as well as a Board member of other TectusGroup.com associated companies.

He is a founder of Screening Eagle Dreamlab Pte Ltd, a cross-functional research centre in Fusionopolis, Singapore, leading various next-generation initiatives including ScreeningEagle.com, a technology for the monitoring of the health condition and the efficient maintenance of infrastructure and property assets to serve global markets in partnership with Singapore research and government agencies.

Mr. Valsangiacomo started his career in 1972 in corporate banking and trade finance with UBS and Paribas Switzerland, and in 1991 became a founding shareholder and member of the Executive Commitee of the ITI Group in Poland, the leading television, digital media and entertainment Group in Central Europe, which was sold in 2015 to various strategic investors.

Mr Valsangiacomo is also a founding partner of Virtually Live, a virtual reality company specialised in virtual live event experiences, NeuroPro Ltd, a company developing next generation tools for applied brain science and The Brain Forum, an independent charitable foundation dedicated to helping fulfil the potential of brain science to benefit humanity.

He graduated with a Bachelor of Business Administration from the School of Economics and Administration in Zurich.

MR MARCEL POSER

Non-Executive Director

Mr. Marcel Poser was appointed a Director of BBR Holdings (S) Ltd on 24 April 2015. Prior to this appointment, he was an Alternate Director of the Company since 4 August 2011.

Mr. Poser is an entrepreneur, business strategist and disruptor in the technology space. He is the Chief Executive Officer and co-founder of Screening Eagle Technologies S.A., an inspection tech company with the mission to protect the built world by incorporating workflow software, cloud-connected sensors and delivering asset health data of the aging global infrastructure, and to detect birth-defects of new assets. He is also a co-founder of Screening Eagle Dreamlab in Singapore, a cross-functional software research center, and spearheaded various projects in IoT, big-data, virtual and augmented reality and artificial intelligence.

Mr. Poser also serves in leadership positions of companies within the Tectus Group, where he was Group Chief Executive Officer from 2011 to 2020. He joined the Group in 2002 with BBR VT International where, as the Chief Executive Officer from 2006 until 2011, he transformed the BBR Group in the world's largest engineering franchise.

Mr. Poser earned his undergraduate engineering degree from Zurich University of Applied Sciences and a Master's degree from the Cockrell School of Engineering at The University of Texas at Austin in 2001. In 2016, Mr. Poser was the only 30th alumni of The University of Texas at Austin to receive the prestigious Outstanding Young Engineering Graduate Award.



MR ROMANO WILLIAM FANCONI

Alternate Director to Mr Marcel Poser

Mr Romano William Fanconi was appointed an Alternate Director to Mr Marcel Poser on 24 April 2015.

Mr Fanconi has been Managing Partner of FFC Fincoord Finance Coordinators AG since 1995 and withintheTectusGroup of companies, he is responsible for M&A, legal, finance and administration. He is also concurrently a member of the board of directors of Tectus S.A., BBR Holding AG, BBR VT International, Screening Eagle Technologies S.A. and other Tectus Group associated companies.

He initially focused on media as Corporate Secretary of leading Polish media and entertainment group ITI Group. ITI Group built the largest broadcasting, media and entertainment group in Poland, and its core company, publicly-listed TVN Group, was sold to Scripps Networks Interactive Inc. in 2015. Mr Fanconi is also a founding partner of Virtually Live, a virtual reality company specialised in virtual live event experiences.

Mr Fanconi holds a Bachelor Degree in Business Administration from the Lucerne School of Economics and Business Administration.

MS LUK KA LAI CARRIE (MRS CARRIE CHEONG)

Independent Non-Executive Director, Chairperson of the Audit Committee, Member of the Nominating Committee, Member of the Remuneration Committee and Member of the Investment Committee

Ms Luk Ka Lai Carrie was appointed a Director of BBR Holdings (S) Ltd on 24 September 1997. She is a Director and Chief Executive Officer of Carrie Cheong & Ethel Low Consulting Pte. Ltd., a company which provides business advisory services, financial management and corporate services. She has extensive experience relating to corporate planning and financial exercises including corporate restructuring, initial public offers and mergers and acquisitions.

Ms Luk holds a Master Degree of Business Administration from the University of Brunel, United Kingdom, and a Bachelor Degree of Laws (Honours) from the University of London, United Kingdom. She is a Fellow of the Association of Chartered Certified Accountant and a member of the Institute of Singapore Chartered Accountants. She is also a practising Chartered Secretary, an Associate of the Chartered Governance Institute (formerly known as The Institute of Chartered Secretaries and Administrators), United Kingdom, and an Associate of the Chartered Secretaries Institute of Singapore.

Ms Luk also serves as an Independent Director on the board of another public-listed company in Singapore.



MR SOH GIM TEIK

Independent Non-Executive Director, Chairman of the Investment Committee, Member of the Audit Committee and Member of the Nominating Committee

Mr Soh Gim Teik was first appointed a Director of BBR Holdings (S) Ltd on 8 August 2008. With extensive industry experience in corporate governance, finance and strategic management, he is currently a member of the Institute of Singapore Chartered Accountants and a Fellow of the Singapore Institute of Directors where he is active in a number of its sub-committees.

Besides serving as an Independent Director on the boards of listed companies, he also holds other independent directorship appointments in government agencies, charitable and non-profit organisations.

Mr Soh holds a Bachelor Degree of Accountancy from the then University of Singapore (now the National University of Singapore).

MR VOON YOK LIN

Executive Director

Mr Voon Yok Lin was appointed a Director of BBR Holdings (S) Ltd on 21 June 2017. He is currently the Managing Director of BBR Construction Systems (M) Sdn. Bhd., where he is responsible for the overall operations and management.

Prior to joining the Group in 1994, he worked in various capacities in a Malaysian construction firm, which specialises in pre-stressing construction technology.

Mr Voon holds a Bachelor Degree of Science (Honours) in Civil Engineering from the University of Strathclyde, Scotland, in the United Kingdom. He is a registered Professional Engineer with the Board of Engineers Malaysia and a member of The Institution of Engineers Malaysia.

MR VOON CHET CHIE

Alternate Director to Mr Voon Yok Lin

Mr Voon Chet Chie was appointed an Alternate Director to Mr Voon Yok Lin on 21 June 2017.

Prior to joining the Group, he worked as a Pipeline Engineer with the national oil and gas company in Malaysia and was involved in offshore pipelines and facilities rejuvenation projects. He joined BBR Construction Systems (M) Sdn Bhd in 2012 as a Project Engineer in-charge of MRT and LRT projects. In 2017, he was then appointed the role of Manager (Special Task) where he led key projects such as MRT2, LRT3 and Cable-stayed bridge. He is currently Director (Operations) at BBR Construction Systems (M) Sdn Bhd tasked with overseeing the company's operation and technical functions, in addition to business improvement initiatives.

Mr Voon holds a Bachelor Degree of Engineering (Honours) from Universiti Teknologi PETRONAS, Malaysia and a Master of Science (Construction Project Management) from Robert Gordon University, Scotland, in the United Kingdom. He is a registered Graduate Engineer with the Board of Engineers Malaysia and a member of The Institution of Engineers Malaysia.

He is the son of Executive Director, Mr. Voon Yok Lin.

SENIOR MANAGEMENT



MR DAVID CHEW TUAN DONG

Deputy Chief Executive Officer, BBR Holdings (S) Ltd Managing Director, Singapore Engineering & Construction Pte Ltd / Singa Development Pte Ltd

Director, BBR Greentech Pte Ltd / Moderna Homes Pte Ltd

Mr. David Chew was appointed the Deputy Chief Executive Officer of BBR Holdings (S) Ltd on 3 January 2020. He is also the Managing Director of the Group's General Construction Division companies – Singapore Engineering & Construction Pte Ltd and Singa Development Pte Ltd.

Mr. Chew has more than 30 years of experience in the civil engineering and building industry having worked in Singapore, Malaysia, Taiwan and India.

Prior to joining the Group, Mr. Chew held various senior management positions and portfolios in the management of multi-discipline integrated construction, engineering, infrastructure and building works. His last appointment was Deputy Chief Executive Officer of a public listed company, where he was responsible for the overall management of its construction of infrastructure and building projects.

Mr. Chew holds a Bachelor of Science Degree in Civil Engineering (first-class honour) from the University of Strathclyde, a Master of Science in Civil Engineering from the National University of Singapore, and Graduate Diploma in Financial Management from the Singapore Institute of Management. He is also a registered Professional Engineer with the Professional Engineers Board Singapore, and a Senior Member of The Institution of Engineers, Singapore, and a Council Member of the Singapore Contractors Association Limited.

MR JOHN MO KUAN SHENG

Managing Director, BBR Construction Systems Pte Ltd / Moderna Homes Pte Ltd

Director, Moderna Homes (Hong Kong) Limited

Mr John Mo Kuan Sheng is the Managing Director of BBR Construction Systems Pte Ltd since 1999. He is also the Managing Director of Moderna Homes Pte Ltd. He is in charge of day-to-day operations, marketing and business development for the Specialised Engineering business, which includes mainly post-tensioning, structural strengthening and modular construction.

Prior to joining the Group in 1994, Mr Mo worked in several companies including a public listed specialist company from 1988 to 1993.

Mr Mo holds a Bachelor Degree of Engineering (Civil) from the National University of Singapore.

SENIOR MANAGEMENT



MR PAUL CHEONG KIN FOO

Director, BBR Construction Systems (M) Sdn Bhd / Strengthened Soil Wall (M) Sdn. Bhd.

Mr Paul Cheong Kin Foo joined BBR Construction Systems (M) Sdn. Bhd. as an Accounts/Administration Manager on 15 November 1997 and is responsible for the financial and administration matters of the company. He was appointed as a Director of BBR Construction Systems (M) Sdn. Bhd. on 4 January 2007.

Prior to joining the Group, he worked for about 15 years in the trading, manufacturing and services industries.

Mr Cheong is a graduate of the Association of International Accountants (United Kingdom) and has a Diploma in Computer Studies from the National Centre for Information Technology, United Kingdom.

MS CHEW NAM YEO

Chief Financial Officer, BBR Holdings (S) Ltd

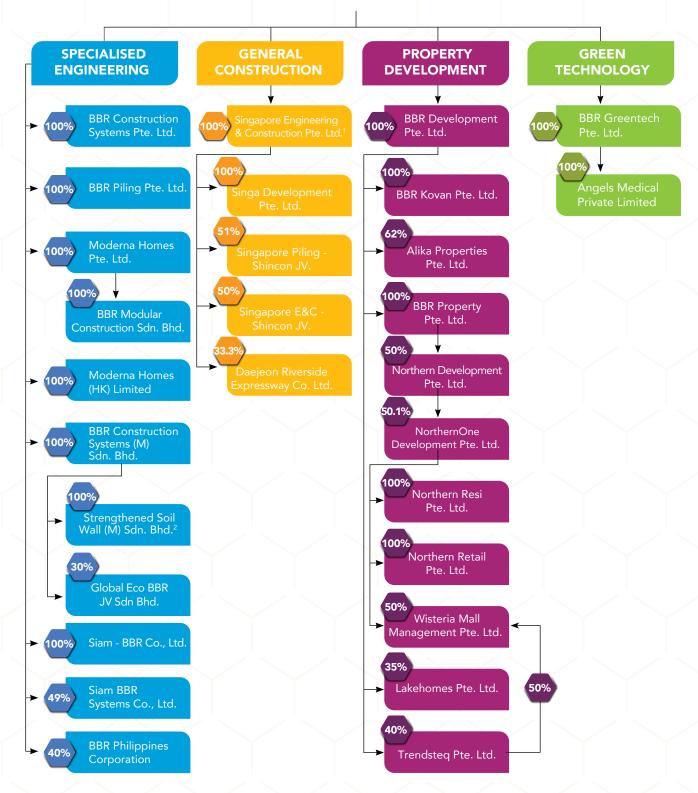
Director, BBR Development Pte Ltd / BBR Kovan Pte Ltd / BBR Property Pte Ltd / BBR Greentech Pte Ltd / Alika Properties Pte Ltd / Singapore Engineering & Construction Pte Ltd / Singa Development Pte Ltd / Angels Medical Private Limited / Wisteria Mall Management Pte Ltd

Ms Chew Nam Yeo was appointed the Chief Financial Officer of BBR Holdings (S) Ltd on 2 May 2017. She oversees the Group's finance and corporate functions covering financial reporting, treasury, tax, investor relations and corporate secretarial matters. Before joining the Company, she was the Chief Financial Officer of a listed company providing engineering equipment and services to oil & gas and petrochemical companies. Adding to her breadth of experience, she spent more than 10 years in various financial capacities in other listed companies and several years as an auditor in an established public accounting firm.

Ms Chew holds a Bachelor Degree of Accountancy (Honours) from the National University of Singapore and is a member of the Institute of Singapore Chartered Accountants.

CORPORATE STRUCTURE





Note

- ¹ formerly known as Singapore Piling & Civil Engineering Private Limited
- ² formerly known as SP Piling Sdn. Bhd.

CORPORATE INFORMATION

BOARD OF DIRECTORS

Prof Yong Kwet Yew

Independent Director PhD, B.E (Hons), PEng, FIES, MSID, Accredited Adjudicator

Mr Tan Kheng Hwee Andrew

Executive Director and Chief Executive Officer B.E. (Hons), M.Sc., MIES, PEng, FSCI, MSID

Mr Voon Yok Lin

Executive Director B.Sc. (Hons)

Mr Voon Chet Chie

Alternate Director to Mr Voon Yok Lin B.Eng. (Hons), M.Sc.

Mr Bruno Sergio Valsangiacomo

Non-Executive Director BBA

Mr Marcel Poser

Non-Executive Director M.Sc. Eng./Dipl.Ing.SIA

Mr Romano William Fanconi

Alternate Director to Mr Marcel Poser BBA

Ms Luk Ka Lai Carrie

Independent Director MBA, LLB (Hons), FCCA, CA (Singapore), ACG, ACS, MSID

Mr Soh Gim Teik

Independent Director BAcc, CA (Singapore), FSID

AUDIT COMMITTEE AND RISK MANAGEMENT COMMITTEE

Ms Luk Ka Lai Carrie (Chairperson)

Prof Yong Kwet Yew

Mr Soh Gim Teik

NOMINATING COMMITTEE

Prof Yong Kwet Yew (Chairman)
Ms Luk Ka Lai Carrie

Mr Soh Gim Teik

REMUNERATION COMMITTEE

Prof Yong Kwet Yew (Chairman)

Mr Bruno Sergio Valsangiacomo

Ms Luk Ka Lai Carrie

BBR SHARE PLAN COMMITTEE

Prof Yong Kwet Yew (Chairman) Mr Bruno Sergio Valsangiacomo

Mr Tan Kheng Hwee Andrew

INVESTMENT COMMITTEE

Mr Soh Gim Teik (Chairman)
Mr Tan Kheng Hwee Andrew
Ms Luk Ka Lai Carrie

COMPANY SECRETARY

Ms Chiang Chai Foong FCG, FCS, MSID

REGISTERED OFFICE

50 Changi South Street 1 BBR Building Singapore 486126 Tel: (65) 6546 2280 Fax: (65) 6546 2268 Website: www.bbr.com.sg Email: enquiry@bbr.com.sg

SHARE REGISTRAR

Boardroom Corporate & Advisory Services Pte. Ltd.

50 Raffles Place #32-01 Singapore Land Tower

Singapore 048623 Tel : (65) 6536 5355 Fax : (65) 6536 1360

AUDITORS

Ernst & Young LLP

One Raffles Quay North Tower, Level 18 Singapore 048583 Partner in-charge: Lim Tze Yuen (Appointed with effect from financial year ended 31 December 2016)

BANKERS

Oversea-Chinese Banking Corporation Limited

DBS Bank Ltd

Malayan Banking Berhad

Standard Chartered Bank

The Hongkong & Shanghai Banking

Corporation Limited

United Overseas Bank Limited

Resona Merchant Bank Asia Limited

CIMB Bank Bhd

Ambank Bhd

Amlslamic Bank Bhd

United Overseas Bank (Thai)

Public Company Limited

AWARDS & ACCOLADES

ARCHITECTURAL HERITAGE

BCA Universal Design Mark GoldPlus 2017 2017 for Kallang Trivista

International Architecture Award from 2016 the Chicago Athenaeum Museum of Architecture and Design, the European Centre Architecture Art Design and Urban Studies for Bliss @Kovan

Architectural Heritage Award from 2009 the Urban Redevelopment Authority (URA) for the "Restoration" of 9 King George's Avenue (Peoples' Association Headquarters)

Architectural Heritage Award from the 2003 URA for the "Restoration" of Asian Civilisation Museum, Empress Place

Architectural Heritage Award from the 2001 URA for the Restoration of 101 Penang Road (House of Tan Yeok Nee)

Architectural Heritage Award from the URA for the Restoration of Asian 1998 Civilisation Museum

Architectural Heritage Award from the 1995 URA for the Restoration of River House at Clarke Quay

GREEN MARK

Green Mark Platinum from the BCA for 2014 Galaxis (Fusionopolis 5)

Green Mark Platinum from the BCA for 2014 Residential Hall at North Hill Nanyang Technological University

Green Mark GoldPlus from the BCA for 2011 Bliss @Kovan

Green Mark Certified from the BCA for 2010 Lush on Holland Hill

Green Mark GoldPlus from the BCA for Icon@IBP 2009

Green Mark Gold from the BCA for 8 2008 Nassim Hill

Green Mark GoldPlus from the BCA for 2007 Peoples' Association Headquarters



BEST BUILDABLE DESIGN

Best Buildable Design Award from the 2006 Building and Construction Authority (BCA) for Yu Neng Primary School

Best Buildable Design Award from the BCA for North Spring Primary School and 2001 Poi Ching School

CONSTRUCTION EXCELLENCE

Award for Construction Excellence (Excellence) from the BCA for The Wisteria 2020 & Wisteria Mall

Award for Construction Excellence (Merit) 2016 from the BCA for Galaxis (Fusionopolis 5)

Award for Construction Excellence from the BCA for Lush on Holland Hill 2014

Award for Construction Excellence from the Construction Industry Development Board (CIDB) for SAFTI Military Institute 1997

Award for Construction Excellence from the CIDB for Reconstruction of Sir Arthur's 1994 Bridge

CONSTRUCTION PRODUCTIVITY

BCA Construction Productivity Platinum Award for NTU Residential Halls at Nanyang 2018 Crescent

BCA Construction Productivity Gold Award for NTU Residential Halls at North Hill 2018

Innovation & Productivity Gold Award for The Wisteria & Wisteria Mall by the 2018 Singapore Contractors' Association Ltd (SCAL)

Most Innovative Project Award (Merit) for The Wisteria & Wisteria Mall by the 2018 Singapore Structural Steel Society (SSSS)

BCA BIM GoldPlus Award as the Builder for 2017 The Wisteria & Wisteria Mall

BCA Construction Productivity Gold Award 2016 for the Galaxis (Fusionopolis 5)

BCA BIM Gold Award as the Builder for the 2015 Galaxis (Fusionopolis 5)

Construction Productivity Gold Award from the BCA for Lush on Holland Hill 2015

BCA BIM Gold Award as the Builder for 2014 Residential Halls at North Hill, Nanyang Technological University

AWARDS & ACCOLADES

NSMark Gold Certificate for Exemplary

Support for Total Defence & National

Service by MINDEF

QUALITY	CONSTRUCTION ENVIRONMENT
BCA Quality Mark (QM) Excellence Award	Green and Gracious Builder Star Award
for Good Workmanship for The Wisteria	Green and Gracious Builder Star Award
BCA Quality Mark (QM) Star Award for Good Workmanship for Lush on Holland Hill	Green and Gracious Builder Star Award
Housing and Development Board (HDB)	Green and Gracious Builder Star Award
Quality Partners Award for Building Improvement Works to Void Deck Columns	Green and Gracious Builder Star Award
using Polymer Fibre Wrapping	ASEAN Energy Awards, Winner in the ASEAN Rest Practices Awards for
SAFETY	the ASEAN Best Practices Awards for Energy Efficient Buildings for the Galaxis (Fusionopolis 5)
	Green and Gracious Builder Star Award
WSH Performance Awards 2020 (Silver) by WSH Council & Ministry of Manpower	Green and Gracious Builder Star Award
WSH Performance Awards 2019 (Silver) by WSH Council & Ministry of Manpower	Green and Gracious Builder Merit Award
2018 - WSH Performance Awards 2018	Construction Environmental Award – Certificate of Merit from the Land
Manpower	Transport Authority (LTA) for Contract ER 361 (Widening of Keppel Viaduct)
WSH SHARP Award for The Wisteria & Wisteria Mall by WSH Council & Ministry of	
Manpower	COMPANY RANKING
Health & Safety Awards 2018 (Gold) by the Royal Society for the Prevention of Accidents (RoSPA)	G: 4000 G
WSH Performance Awards 2017 Certificate of Commendation for Commitment to	Singapore 1000 Company - Public Listed Companies 2019 from DP Information Group
Workplace Safety & Health from the WSH Council	Singapore 1000 Company - Public Listed Companies 2018 from DP Information Group
WSH Performance Awards 2016 (Silver) by WSH Council & Ministry of Manpower	Singapore 1000 Company - Emerging 2018 Award from DP Information Group
(MOM)	Singapore 1000 Company - Public Listed
CultureSAFE Certificate of Commendation by WSH Council	Companies 2017 from DP Information Group
RoSPA Health & Safety Awards 2016 (Silver) by the Royal Society for the	ANZ Global Business Excellence Award
Prevention of Accidents for Bliss @Kovan, HDB Kallang Whampoa Contract 28B and	Singapore 1000 Company - Emerging 2014
Residential Hall at North Hill Nanyang Technological University	Award from DP Information Group
Certificate of Recognition for Million Accident Free Man-hours from LTA for	Singapore 1000 Company – Emerging 2013 Award from DP Information Group
Contract 937B Tai Seng Facility Building Safety Management Silver Award	Singapore 1000 Company – Emerging 2012
from Concord Associates for Deep Tunnel Sewerage System Changi Water	Award from DP Information Group
Reclamation Plant Contract C4A	OTHERS
Safety Performance Merit Award from the	OTHERS

2017

Safety Performance Merit Award from the MOM for Raffles Girls' Primary School

Safety Management Bronze Award from Concord Associates for Central Ministries

1998

1996

Building

REGIONAL PRESENCE

SINGAPORE

- BBR Holdings (S) Ltd.
- BBR Construction Systems Pte. Ltd.
- BBR Development Pte Ltd.
- BBR Greentech Pte. Ltd.
- BBR Kovan Pte. Ltd.
- BBR Piling Pte. Ltd.
- BBR Property Pte. Ltd.
- Alika Properties Pte. Ltd.
- Angels Medical Private Limited
- Lakehomes Pte, Ltd.
- Moderna Homes Pte. Ltd.
- Northern Development Pte. Ltd.
- NorthernOne Development Pte. Ltd.
- Northern Resi Pte. Ltd.
- Northern Retail Pte. Ltd.
- Singa Development Pte. Ltd.
- Singapore Engineering & Construction Pte. Ltd.
- Singapore Piling-Shincon JV.
- Singapore E&C-Shincon JV.
- Trendsteq Pte. Ltd.
- Wisteria Mall Management Pte. Ltd.

50 Changi South Street 1 BBR Building Singapore 486126

Tel: (65) 6546 2280 Fax: (65) 6546 2268 www.bbr.com.sg

MALAYSIA

- BBR Construction Systems (M) Sdn. Bhd.
- Strengthened Soil Wall (M)
 Sdn. Bhd.
- Global Eco BBR JV Sdn Bhd.

No. 17 Jalan Sg. Jeluh 32/191 Kawasan Perindustrian Kemuning, Seksyen 32 40460 Shah Alam, Selangor Darul Ehsan Malaysia

Tel: (603) 5525 3270 Fax: (603) 5525 3285 www.bbr.com.my

 BBR Modular Construction Sdn. Bhd.

PTD 72658, Jalan Seelong Jaya 15, 81400 Seelong, Johor, Malaysia

Tel: (65) 6546 2280 Fax: (65) 6546 2268

PHILIPPINES

BBR Philippines Corporation

Suite 502, 7 East Capitol Building No. 7 East Capitol Drive Barangay Kapitolyo 1603 Pasig City, Metro Manila Philippines

Tel: (63) 2638 7261 Fax: (63) 2638 7260

THAILAND

- Siam-BBR Co. Ltd.
- Siam-BBR Systems Co. Ltd

449, 2nd Floor, 59 Building Muang Thong Thani, Bond Street Road, Bangpood Subdistrict, Pakkred District Nonthaburi 11120 Thailand

Tel: (66) 02-046-8522 Fax: (66) 02-046-8522

HONG KONG

Moderna Homes (HK) Limited

Flat C, 8/F, King Palace Plaza No. 55 King Yip Street Kwun Tong, Kowloon Hong Kong

Tel: (65) 6546 2280 Fax: (65) 6546 2268



FINANCIAL REPORT CONTENTS

22	Directors' Statement
25	Independent Auditor's Report
29	Consolidated Statement Of Comprehensive Income
30	Statements Of Financial Position
32	Statements Of Changes in Equity
34	Consolidated Statement Of Cash Flows
36	Notes To The Financial Statements

DIRECTORS' STATEMENT

The directors present their statement to the members together with the audited consolidated financial statements of BBR Holdings (S) Ltd ("the Company") and its subsidiaries (collectively, "the Group") and the statement of financial position and statement of changes in equity of the Company for the financial year ended 31 December 2020.

OPINION OF THE DIRECTORS

In the opinion of the directors,

- (i) the consolidated financial statements of the Group and the statement of financial position and statement of changes in equity of the Company are drawn up so as to give a true and fair view of the financial position of the Group and of the Company as at 31 December 2020 and the financial performance, changes in equity and cash flows of the Group and changes in equity of the Company for the year ended on that date; and
- (ii) at the date of this statement there are reasonable grounds to believe that the Company will be able to pay its debts as and when they fall due.

DIRECTORS

The directors of the Company in office at the date of this statement are:

Prof. Yong Kwet Yew (Non-Executive Chairman)

Tan Kheng Hwee Andrew (Executive Director and Chief Executive Officer)

Bruno Sergio Valsangiacomo

Luk Ka Lai Carrie Soh Gim Teik Marcel Poser

Romano William Fanconi (Alternate Director to Marcel Poser)

Voon Yok Lin

Voon Chet Chie (Alternate Director to Voon Yok Lin)

ARRANGEMENTS TO ENABLE DIRECTORS TO ACQUIRE SHARES AND DEBENTURES

Neither at the end of nor at any time during the financial year was the Company a party to any arrangement whose objects are, or one of whose object is, to enable the directors of the Company to acquire benefits by means of the acquisition of shares or debentures of the Company or any other body corporate.

DIRECTORS' STATEMENT

DIRECTORS' INTERESTS IN SHARES AND DEBENTURES

The following directors, who held office at the end of the financial year, had, according to the register of directors' shareholdings, required to be kept under section 164 of the Singapore Companies Act, Chapter 50, an interest in shares of the Company and related corporations (other than wholly-owned subsidiaries) as stated below:

	Direct i	nterest	Deemed	interest
Name of director	At the beginning of financial year	At the end of financial year	At the beginning of financial year	At the end of financial year
The Company BBR Holdings (S) Ltd Ordinary shares				
Tan Kheng Hwee Andrew	17,250,474	17,250,474	228,400	228,400
Bruno Sergio Valsangiacomo	-	-	85,632,978	85,632,978
Romano William Fanconi	80,000	80,000	-	-
Voon Yok Lin	16,690,000	16,690,000	_	_

There was no change in any of the above-mentioned interests in the Company between the end of the financial year and 21 January 2021.

By virtue of section 7 of the Singapore Companies Act, Chapter 50, Bruno Sergio Valsangiacomo is deemed to have interests in shares of the Company.

Except as disclosed in this statement, no director who held office at the end of the financial year had interests in shares, share options, warrants or debentures of the Company, or of related corporations, either at the beginning of the financial year or at the end of the financial year.

AUDIT COMMITTEE

The Audit Committee ("AC") carried out its functions in accordance with section 201B(5) of the Singapore Companies Act, Chapter 50., including the following:

- Reviewed the audit plans of the internal and external auditors of the Group and the Company, and
 reviewed the internal auditor's evaluation of the adequacy of the Company's system of internal accounting
 controls and the assistance given by the Group and the Company's management to the external and
 internal auditors;
- Reviewed the half-yearly and annual financial statements and the auditor's report on the annual financial statements of the Group and the Company before their submission to the board of directors;
- Reviewed effectiveness of the Group and the Company's material internal controls, including financial, operational and compliance controls and risk management via reviews carried out by the internal auditor;
- Met with the external auditor, other committees, and management in separate executive sessions to discuss any matters that these groups believe should be discussed privately with the AC;

DIRECTORS' STATEMENT

AUDIT COMMITTEE (cont'd)

- Reviewed legal and regulatory matters that may have a material impact on the financial statements, related compliance policies and programmes and any reports received from regulators;
- Reviewed the cost effectiveness and the independence and objectivity of the external auditor;
- Reviewed the nature and extent of non-audit services provided by the external auditor;
- Recommended to the board of directors the external auditor to be nominated, approved the compensation
 of the external auditor, and reviewed the scope and results of the audit;
- Reported actions and minutes of the AC to the board of directors with such recommendations as the AC considered appropriate; and
- Reviewed interested person transactions in accordance with the requirements of the Singapore Exchange Securities Trading Limited's Listing Manual.

The AC, having reviewed all non-audit services provided by the external auditor to the Group, is satisfied that the nature and extent of such services would not affect the independence of the external auditor. The AC has also conducted a review of interested person transactions.

The AC convened four meetings during the year with full attendance from all members. The AC has also met with internal and external auditors, without the presence of the Company's management, at least once a year.

Further details regarding the AC are disclosed in the Report on Corporate Governance.

AUDITOR

Ernst & Young LLP have expressed their willingness to accept re-appointment as auditor.

On behalf of the board of directors,

Tan Kheng Hwee Andrew
Executive Director and Chief Executive Officer

31 March 2021

Luk Ka Lai Carrie Non-Executive Director

TO THE MEMBERS OF BBR HOLDINGS (S) LTD

REPORT ON THE AUDIT OF THE FINANCIAL STATEMENTS

Opinion

We have audited the financial statements of BBR Holdings (S) Ltd (the "Company") and its subsidiaries (collectively, the "Group"), which comprise the statements of financial position of the Group and the Company as at 31 December 2020, the statements of changes in equity of the Group and the Company and the consolidated statement of comprehensive income and consolidated statement of cash flows of the Group for the year then ended, and notes to the financial statements, including a summary of significant accounting policies.

In our opinion, the accompanying consolidated financial statements of the Group, the statement of financial position and the statement of changes in equity of the Company are properly drawn up in accordance with the provisions of the Companies Act, Chapter 50 (the Act) and Singapore Financial Reporting Standards (International) (SFRS(I)) so as to give a true and fair view of the consolidated financial position of the Group and the financial position of the Company as at 31 December 2020 and of the consolidated financial performance, consolidated changes in equity and consolidated cash flows of the Group and changes in equity of the Company for the year ended on that date.

Basis for Opinion

We conducted our audit in accordance with Singapore Standards on Auditing (SSAs). Our responsibilities under those standards are further described in the Auditor's Responsibilities for the Audit of the Financial Statements section of our report. We are independent of the Group in accordance with the Accounting and Corporate Regulatory Authority (ACRA) Code of Professional Conduct and Ethics for Public Accountants and Accounting Entities (ACRA Code) together with the ethical requirements that are relevant to our audit of the financial statements in Singapore, and we have fulfilled our other ethical responsibilities in accordance with these requirements and the ACRA Code. We believe that the audit evidence we have obtained is sufficient and appropriate to provide a basis for our opinion.

Key Audit Matters

Key audit matters are those matters that, in our professional judgement, were of most significance in our audit of the financial statements of the current period. These matters were addressed in the context of our audit of the financial statements as a whole, and in forming our opinion thereon, and we do not provide a separate opinion on these matters. For each matter below, our description of how our audit addressed the matter is provided in that context.

We have fulfilled our responsibilities described in the Auditor's Responsibilities for the Audit of the Financial Statements section of our report, including in relation to these matters. Accordingly, our audit included the performance of procedures designed to respond to our assessment of the risks of material misstatement of the financial statements. The results of our audit procedures, including the procedures performed to address the matters below, provide the basis for our audit opinion on the accompanying financial statements.

Revenue recognition on construction contracts

Please refer to Note 2.25(a) Construction contracts, Note 3.1 Key sources of estimation uncertainty and Note 4 Revenue.

For the year ended 31 December 2020, the Group recognised revenue amounting to \$107,929,000 from its specialised engineering and general construction contracts, where revenue is recognised over time by reference to the Group's progress towards completing the performance obligations in the contracts based on the Percentage of Completion ("POC") method. The POC for these contracts were measured based on the contract costs incurred to-date as a proportion of estimated total contract costs (input method). Significant judgments and estimation by management are required in determining the estimated total contract costs, including the evaluation of contractual adjustments to costs due to variation works and key material price adjustments, which accordingly determines the progress and amount of revenue to be recognised during the year. There are also higher levels of estimation uncertainty and judgement required due to the changes in market and economic conditions brought on by the COVID-19 pandemic. Accordingly, we identified revenue recognition on construction contracts to be a key audit matter.

TO THE MEMBERS OF BBR HOLDINGS (S) LTD

Key Audit Matters (cont'd)

We carried out procedures to understand the Group's processes for evaluating contractual arrangements, and management's assessment of contractual adjustments arising from variation works and key material price adjustments. We obtained an understanding and reviewed management's internal costing, budgeting processes and the determination of estimated total contract costs. We traced significant components of estimated total contract costs for selected projects to the underlying supporting documents such as project budgets and agreements. On a sampling basis, we reviewed correspondences with contractors and discussed the progress of the projects with management for any potential disputes, variation order claims, known technical issues or significant events that could impact the estimated total contract costs or recognition of onerous contract, if any. We have considered the adequacy of the Group's disclosures in respect of this matter.

Provision for expected credit loss on trade receivables and contract assets

Please refer to Note 2.16 Impairment of financial assets, Note 3.1 Key sources of estimation uncertainty and Note 33(a) Credit Risk.

As at 31 December 2020, the Group recognised trade receivables and contract assets of \$42,117,000 and \$86,902,000 respectively. The collectability of trade receivables and contract assets are integral to the Group's working capital management. The COVID-19 pandemic and related business disruptions and operational changes to the construction and property development industry have also increased the estimation uncertainty relating to the recoverability of the trade receivables and contract assets with customers. Accordingly, we identified the recoverability of trade receivables and contract assets to be a key audit matter.

The Group determines expected credit losses on default of trade receivables and contract assets by making debtor-specific assessment for debtors identified to be credit-impaired. For the remaining group of debtors, the Group provides for lifetime expected credit losses using a provision matrix. The provision rates are determined based on the Group's historical default rates analysed in accordance to debtors grouped based on customer profiles and days past due, adjusted for current and forward-looking information.

We carried out procedures to understand the Group's processes and key controls relating to the monitoring of trade receivables and contract assets, including the process in determining whether a debtor is credit impaired. We inquired and discussed with management on the recoverability of long outstanding balances, on-going discussion with debtors to recover long outstanding balances, and known disputes or adverse information about the debtor's ability to repay the outstanding balances.

We reviewed the key data sources and assumptions made with consideration of changes in market and economic conditions brought on by the COVID-19 pandemic in determining the default rates. We considered the age of the balances as well as the trend of collections to identify the collection risks, reviewed for collectability by obtaining evidence of receipts from a selection of debtors on a sampling basis subsequent to year end, and the review of legal case files. We have considered the adequacy of the Group's disclosures in respect of this matter.

Recoverability of investments in development properties

Please refer to Note 2.18 Development properties, Note 3.1 Key sources of estimation uncertainty and Note 20 Development properties.

As at 31 December 2020, the carrying amount of the Group's development properties from its mixed commercial and residential development project amounted to \$77,074,000. Development properties are stated at the lower of cost and net realisable value. Significant management judgement is involved in estimating the future financial performance of the development project and the net realisable value of the development properties as at 31 December 2020. There are also higher levels of estimation uncertainty and judgement required due to the changes in market and economic conditions brought on by the COVID-19 pandemic. Accordingly, we have identified the recoverability of investments in development properties as a key audit matter.

We inquired and discussed with management to understand the business plans, current progress and potential delays to the development project and its expected financial performance. We performed audit procedures on relevant financial information, including but not limited to, appropriateness of the cost capitalised to development properties and expected future development and sales costs by checking to relevant supporting documents, making inquiries with relevant project executives and reviewing the computations and estimation of the progress of the development project.

TO THE MEMBERS OF BBR HOLDINGS (S) LTD

Key Audit Matters (cont'd)

Our audit procedures on the estimated net realisable value of development properties included, amongst others, reviewing management's assessment and the valuation report from the external professional valuer. We assessed the reasonableness of the key assumptions used by management, such as subsequent sale transactions and the future development costs expected to be incurred.

We assessed the objectivity and competency of the external professional valuer and held discussions with the valuer to understand the valuation methodologies, key assumptions used in the valuation and their scope of work. We involved our internal real estate valuation specialists to assist us in assessing the appropriateness of the valuation methodologies by considering the valuation methodologies adopted for similar property types, and the reasonableness of the key assumptions used by the external professional valuer such as recent transacted prices of comparable properties and industry data. We have also considered the adequacy of the Group's disclosures in respect of this matter.

Other Information

Management is responsible for other information. The other information comprises the information included in the annual report, but does not include the financial statements and our auditor's report thereon.

Our opinion on the financial statements does not cover the other information and we do not express any form of assurance conclusion thereon.

In connection with our audit of the financial statements, our responsibility is to read the other information and, in doing so, consider whether the other information is materially inconsistent with the financial statements or our knowledge obtained in the audit or otherwise appears to be materially misstated. If, based on the work we have performed, we conclude that there is a material misstatement of this other information, we are required to report that fact. We have nothing to report in this regard.

Responsibilities of Management and Directors for the Financial Statements

Management is responsible for the preparation of financial statements that give a true and fair view in accordance with the provisions of the Act and SFRS(I), and for devising and maintaining a system of internal accounting controls sufficient to provide a reasonable assurance that assets are safeguarded against loss from unauthorised use or disposition; and transactions are properly authorised and that they are recorded as necessary to permit the preparation of true and fair financial statements and to maintain accountability of assets.

In preparing the financial statements, management is responsible for assessing the Group's ability to continue as a going concern, disclosing, as applicable, matters related to going concern and using the going concern basis of accounting unless management either intends to liquidate the Group or to cease operations, or has no realistic alternative but to do so.

The directors' responsibilities include overseeing the Group's financial reporting process.

Auditor's Responsibilities for the Audit of the Financial Statements

Our objectives are to obtain reasonable assurance about whether the financial statements as a whole are free from material misstatement, whether due to fraud or error, and to issue an auditor's report that includes our opinion. Reasonable assurance is a high level of assurance, but is not a guarantee that an audit conducted in accordance with SSAs will always detect a material misstatement when it exists. Misstatements can arise from fraud or error and are considered material if, individually or in the aggregate, they could reasonably be expected to influence the economic decisions of users taken on the basis of these financial statements.

As part of an audit in accordance with SSAs, we exercise professional judgement and maintain professional scepticism throughout the audit. We also:

- Identify and assess the risks of material misstatement of the financial statements, whether due to fraud or error, design and perform audit procedures responsive to those risks, and obtain audit evidence that is sufficient and appropriate to provide a basis for our opinion. The risk of not detecting a material misstatement resulting from fraud is higher than for one resulting from error, as fraud may involve collusion, forgery, intentional omissions, misrepresentations, or the override of internal control.
- Obtain an understanding of internal control relevant to the audit in order to design audit procedures that are appropriate in the circumstances, but not for the purpose of expressing an opinion on the effectiveness of the Group's internal control.

TO THE MEMBERS OF BBR HOLDINGS (S) LTD

Auditor's Responsibilities for the Audit of the Financial Statements (cont'd)

- Evaluate the appropriateness of accounting policies used and the reasonableness of accounting estimates and related disclosures made by management.
- Conclude on the appropriateness of management's use of the going concern basis of accounting and, based on the audit evidence obtained, whether a material uncertainty exists related to events or conditions that may cast significant doubt on the Group's ability to continue as a going concern. If we conclude that a material uncertainty exists, we are required to draw attention in our auditor's report to the related disclosures in the financial statements or, if such disclosures are inadequate, to modify our opinion. Our conclusions are based on the audit evidence obtained up to the date of our auditor's report. However, future events or conditions may cause the Group to cease to continue as a going concern.
- Evaluate the overall presentation, structure and content of the financial statements, including the disclosures, and whether the financial statements represent the underlying transactions and events in a manner that achieves fair presentation.
- Obtain sufficient appropriate audit evidence regarding the financial information of the entities or business activities within the Group to express an opinion on the consolidated financial statements. We are responsible for the direction, supervision and performance of the group audit. We remain solely responsible for our audit opinion.

We communicate with the directors regarding, among other matters, the planned scope and timing of the audit and significant audit findings, including any significant deficiencies in internal control that we identify during our audit.

We also provide the directors with a statement that we have complied with relevant ethical requirements regarding independence, and to communicate with them all relationships and other matters that may reasonably be thought to bear on our independence, and where applicable, related safeguards.

From the matters communicated with the directors, we determine those matters that were of most significance in the audit of the financial statements of the current period and are therefore the key audit matters. We describe these matters in our auditor's report unless law or regulation precludes public disclosure about the matter or when, in extremely rare circumstances, we determine that a matter should not be communicated in our report because the adverse consequences of doing so would reasonably be expected to outweigh the public interest benefits of such communication.

Report on Other Legal and Regulatory Requirements

In our opinion, the accounting and other records required by the Act to be kept by the Company and by those subsidiary corporations incorporated in Singapore of which we are the auditors have been properly kept in accordance with the provisions of the Act.

The engagement partner on the audit resulting in this independent auditor's report is Lim Tze Yuen.

Ernst & Young LLP Public Accountants and Chartered Accountants Singapore

31 March 2021

CONSOLIDATED STATEMENT OF COMPREHENSIVE INCOME

FOR THE FINANCIAL YEAR ENDED 31 DECEMBER 2020

	Note	2020	2019
		\$'000	\$'000
Revenue	4	121,595	127,805
Cost of sales	_	(123,631)	(111,154)
Gross (loss)/profit		(2,036)	16,651
Other operating income	5	2,863	2,455
Other (expense)/income		(470)	114
Administrative costs		(4,595)	(7,061)
Other operating costs		(23,122)	(22,013)
Finance costs	6	(4,275)	(3,984)
Share of results of joint ventures	13	148	(138)
Share of results of associates	14	89	344
Loss before taxation	7	(31,398)	(13,632)
Income tax credit/(expense)	8	2,839	(593)
Loss for the year		(28,559)	(14,225)
Other comprehensive income:			
Item that may be reclassified subsequently to profit or loss			
Foreign currency translation gain/(loss)	_	47	(212)
Other comprehensive income for the year	_	47	(212)
Total comprehensive income for the year	_	(28,512)	(14,437)
Loss attributable to:			
Equity holders of the Company		(26,441)	(12,822)
Non-controlling interests	_	(2,118)	(1,403)
	_	(28,559)	(14,225)
Total comprehensive income attributable to:			
Equity holders of the Company		(26,394)	(13,027)
Non-controlling interests	_	(2,118)	(1,410)
	_	(28,512)	(14,437)
Loss per share (cents per share)			
Basic	9 _	(8.20)	(3.98)
Diluted	9 _	(8.20)	(3.98)

The accounting policies and explanatory notes form an integral part of the financial statements.

STATEMENTS OF FINANCIAL POSITION

AS AT 31 DECEMBER 2020

		Group		Com	pany
	Note	2020	2019	2020	2019
		\$'000	\$'000	\$'000	\$'000
Non-current assets					
Property, plant and equipment	10	28,887	29,815	12,593	13,654
Right-of-use assets	11	4,287	5,214	1,905	2,179
Investments in subsidiaries	12	_	_	53,932	55,557
Investments in joint ventures	13	9,590	10,431	_	_
Investments in associates	14	1,075	1,749	260	260
Deferred tax assets	16	3,100	_	_	_
Contract assets	4	7,645	7,136	_	_
Loans to a joint venture	18	8,643	8,530		_
	_	63,227	62,875	68,690	71,650
Current assets					
Trade receivables	17	42,117	18,859	28	_
Amounts due from subsidiaries	19	_	_	6,089	6,909
Contract assets	4	79,257	34,973	_	_
Capitalised contract costs	4	5,557	_	_	_
Development properties	20	77,074	120,053	_	_
Properties held for sale	21	1,598	666	_	_
Inventories	21	3,747	7,031	_	_
Investment securities	15	8	8	_	_
Other receivables	22	6,747	3,954	142	90
Pledged deposits	24	4,267	4,833	_	_
Cash and cash equivalents	24	53,566	48,964	1,901	482
Income tax recoverable	_	59			_
	_	273,997	239,341	8,160	7,481
Total assets	_	337,224	302,216	76,850	79,131
Current liabilities					
Amounts due to subsidiaries	19	_	_	9,113	5,955
Contract liabilities	4	23,901	15,566	_	_
Trade and other payables	25	45,071	39,171	93	216
Deferred income	26	187	180	_	_
Other liabilities	26	13,617	3,576	1,015	1,613
Derivatives	23	1,431	_	_	_
Lease liabilities	11	1,101	1,360	25	224
Loans and borrowings	27	4,330	4,414	462	477
Income tax payables	_	164	186	5	5
	_	89,802	64,453	10,713	8,490
Net current assets/(liabilities)		184,195	174,888	(2,553)	(1,009)

STATEMENTS OF FINANCIAL POSITION

AS AT 31 DECEMBER 2020

	_	Group		Comp	any
	Note	2020	2019	2020	2019
		\$'000	\$'000	\$'000	\$'000
Non-current liabilities					
Trade payables	25	3,118	2,066	_	_
Derivatives	23	_	1,206	_	-
Deferred income	26	2,690	2,779	_	-
Deferred tax liabilities	16	241	315	_	_
Lease liabilities	11	3,252	3,865	2,041	2,066
Loans and borrowings	27	148,115	109,014	8,307	8,767
	_	157,416	119,245	10,348	10,833
Total liabilities	_	247,218	183,698	21,061	19,323
Net assets	-	90,006	118,518	55,789	59,808
Equity attributable to equity holders of the Company					
Share capital	28	49,082	49,082	49,082	49,082
Treasury shares	29	(566)	(566)	(566)	(566)
Retained earnings		46,278	72,719	7,273	11,292
Foreign currency translation reserve	_	121	74		
		94,915	121,309	55,789	59,808
Non-controlling interests	_	(4,909)	(2,791)		
Total equity		90,006	118,518	55,789	59,808

STATEMENTS OF CHANGES IN EQUITY

FOR THE FINANCIAL YEAR ENDED 31 DECEMBER 2020

Attributable to owners of the Company

	Actibatable to owners of the company					-			
Group	Share capital (Note 28)	Treasury shares (Note 29)	Retained earnings	Foreign currency translation reserve	Total	Non- controlling interests	Total equity		
	\$'000	\$'000	\$'000	\$'000	\$'000	\$'000	\$'000		
Balance at 1 January 2020	49,082	(566)	72,719	74	121,309	(2,791)	118,518		
Total comprehensive income									
Loss for the year	_	_	(26,441)	_	(26,441)	(2,118)	(28,559)		
Other comprehensive income for the year	_	_	_	47	47	_	47		
Total comprehensive income for the year		-	(26,441)	47	(26,394)	(2,118)	(28,512)		
Balance at 31 December 2020	49,082	(566)	46,278	121	94,915	(4,909)	90,006		
Balance at 31 December 2018	49,082	(566)	85,771	279	134,566	(1,380)	133,186		
Adoption of SFRS(I) 16		_	(230)	_	(230)	(1)	(231)		
Balance at 1 January 2019 (restated)	49,082	(566)	85,541	279	134,336	(1,381)	132,955		
Total comprehensive income									
Loss for the year	_	_	(12,822)	_	(12,822)	(1,403)	(14,225)		
Other comprehensive income for the year	_	-	_	(205)	(205)	(7)	(212)		
Total comprehensive income for the year		-	(12,822)	(205)	(13,027)	(1,410)	(14,437)		
Balance at 31 December 2019	49,082	(566)	72,719	74	121,309	(2,791)	118,518		

STATEMENTS OF CHANGES IN EQUITY

FOR THE FINANCIAL YEAR ENDED 31 DECEMBER 2020

Company	Share capital (Note 28)	Treasury shares (Note 29)	Retained earnings	Total equity
	\$'000	\$'000	\$'000	\$'000
Balance at 1 January 2020	49,082	(566)	11,292	59,808
Loss for the year, representing total comprehensive income for the year	_		(4,019)	(4,019)
Balance at 31 December 2020	49,082	(566)	7,273	55,789
Balance at 31 December 2018	49,082	(566)	15,840	64,356
Adoption of SFRS(I) 16			(168)	(168)
Balance at 1 January 2019 (restated)	49,082	(566)	15,672	64,188
Loss for the year, representing total comprehensive income for the year			(4,380)	(4,380)
Balance at 31 December 2019	49,082	(566)	11,292	59,808

CONSOLIDATED STATEMENT OF CASH FLOWS

FOR THE FINANCIAL YEAR ENDED 31 DECEMBER 2020

	Note	2020	2019
		\$'000	\$'000
Cash flows from operating activities			
Loss before taxation		(31,398)	(13,632)
Adjustments for:			
Depreciation of property, plant and equipment		3,200	5,231
Depreciation of right-of-use assets		1,490	1,279
Amortisation of deferred income		(187)	(180)
Amortisation of capitalised contract costs		78	_
Write-back for inventory obsolescence		(27)	(11)
Impairment loss/(write-back) on properties held for sale		173	(302)
Loss provision on trade receivables, contract assets and other receivables		5,220	4,973
Share of results of joint ventures		(148)	138
Share of results of associates		(89)	(344)
Accreted interest		156	223
Fair value loss on derivatives		225	130
Gain on disposal of property, plant and equipment		(881)	(137)
Interest income		(398)	(854)
Interest expense		4,119	3,761
Operating cash flows before working capital changes	_	(18,467)	275
(Increase)/decrease in:			
Development properties		43,960	(14,690)
Contract assets		(46,779)	(7,113)
Trade receivables		(27,631)	(9,654)
Other receivables		(2,795)	(2,346)
Inventories		3,316	1,603
Increase/(decrease) in:			
Trade and other payables		6,286	9,809
Contract liabilities		8,354	(453)
Other liabilities	-	4,775	(696)
Cash used in operations		(28,981)	(23,265)
Interest paid		(4,595)	(3,118)
Interest received		388	1,235
Income tax paid	_	(416)	(350)
Net cash used in operating activities	-	(33,604)	(25,498)
Cash flows from investing activities			
Purchase of property, plant and equipment	10	(2,366)	(1,663)
Proceeds from disposal of property, plant and equipment		958	258
Investment in a joint venture		(74)	_
Return of share capital from an associate	14	350	_
Distribution of profits from an associate	14	350	1,050
Distribution of profits from joint ventures	13	1,063	271
Repayment of loans from a joint venture	_	_	6,349
Net cash generated from investing activities	_	281	6,265

CONSOLIDATED STATEMENT OF CASH FLOWS

FOR THE FINANCIAL YEAR ENDED 31 DECEMBER 2020

	Note	2020	2019
		\$'000	\$'000
Cash flows from financing activities			
(Repayment of)/proceeds from short term borrowings	27	(20)	1,764
Proceeds from long-term borrowings	27	31,520	9,612
Repayment of long-term borrowings	27	(1,579)	(1,573)
Repayment of lease liabilities	11	(1,671)	(1,158)
Decrease/(increase) in pledged deposits		561	(362)
Loans from non-controlling interests	27 _	9,120	3,230
Net cash generated from financing activities	_	37,931	11,513
Net increase/(decrease) in cash and cash equivalents		4,608	(7,720)
Net effect of exchange rate changes on cash and cash equivalents		(6)	4
Cash and cash equivalents at beginning of the year	_	48,964	56,680
Cash and cash equivalents at end of the year	24 _	53,566	48,964

1. CORPORATE INFORMATION

BBR Holdings (S) Ltd ("the Company") is a limited liability company, which is incorporated and domiciled in the Republic of Singapore and publicly traded on the mainboard of Singapore Exchange.

The registered office and principal place of business of the Company is located at 50 Changi South Street 1, BBR Building, Singapore 486126.

The principal activity of the Company is that of investment holding. The principal activities of its subsidiaries, joint ventures and associates are set out in Notes 12, 13 and 14 respectively.

2. SUMMARY OF SIGNIFICANT ACCOUNTING POLICIES

2.1 Basis of preparation

The consolidated financial statements of the Group and the statement of financial position and statement of changes in equity of the Company have been prepared in accordance with Singapore Financial Reporting Standards (International) ("SFRS(I)").

The financial statements have been prepared on a historical cost basis except as disclosed in the accounting policies below.

The financial statements are presented in Singapore Dollars ("SGD" or "\$") and all values are rounded to the nearest thousand ("\$'000"), except when otherwise indicated.

2.2 Adoption of new and amended standards and interpretations

The accounting policies adopted are consistent with those of the previous financial year except in the current financial year, the Group and the Company have adopted all the new and amended standards and interpretations that are effective for annual financial periods beginning on or after 1 January 2020. The adoption of these standards did not have a material effect on the financial performance or position of the Group and the Company.

2.3 Standards issued but not yet effective

The Group has not adopted the following standards that have been issued but not yet effective:

Description	Effective for annual periods beginning on or after
Amendments to SFRS(I) 3 Reference to the Conceptual Framework	1 January 2022
Amendments to SFRS(I) 1-16 Property, Plant and Equipment – Proceeds before Intended Use	1 January 2022
Amendments to SFRS(I) 1-37 Onerous Contracts – Costs of Fulfilling a Contract	1 January 2022
Annual Improvements to SFRS(I)s 2018-2020	1 January 2022
Amendments to SFRS(I) 1-1 Classification of Liabilities as Current or Non- current	1 January 2023
Amendments to SFRS(I) 10 and SFRS(I) 1-28 Sale or Contribution of Assets between an Investor and its Associate or Joint Venture	Date to be determined

The directors expect that the adoption of the standards above will have no material impact on the financial statements in the year of initial application.

2. SUMMARY OF SIGNIFICANT ACCOUNTING POLICIES (CONT'D)

2.4 Basis of consolidation and business combinations

(a) Basis of consolidation

The consolidated financial statements comprise the financial statements of the Company and its subsidiaries as at the end of the reporting period. The financial statements of the subsidiaries used in the preparation of the consolidated financial statements are prepared for the same reporting date as the Company. Consistent accounting policies are applied to like transactions and events in similar circumstances.

All intra-group balances, income and expenses and unrealised gains and losses resulting from intra-group transactions and dividends are eliminated in full.

Subsidiaries are consolidated from the date of acquisition, being the date on which the Group obtains control, and continue to be consolidated until the date that such control ceases.

Losses within a subsidiary are attributed to the non-controlling interest even if that results in a deficit balance.

(b) Business combinations and goodwill

Business combinations are accounted for by applying the acquisition method. Identifiable assets acquired and liabilities assumed in a business combination are measured initially at their fair values at the acquisition date. Acquisition-related costs are recognised as expenses in the periods in which the costs are incurred and the services are received.

Any contingent consideration to be transferred by the acquirer will be recognised at fair value at the acquisition date. Subsequent changes to the fair value of the contingent consideration which is an asset or liability are recognised in profit or loss.

Non-controlling interest in the acquiree, that are present ownership interests and entitle their holders to a proportionate share of net assets of the acquire are recognised on the acquisition date at either fair value, or the non-controlling interest's proportionate share of the acquiree's identifiable net assets.

Any excess of the sum of the fair value of the consideration transferred in the business combination, the amount of non-controlling interest in the acquiree (if any), and the fair value of the Group's previously held equity interest in the acquiree (if any), over the net fair value of the acquiree's identifiable assets and liabilities is recorded as goodwill. In instances where the latter amount exceeds the former, the excess is recognised as gain on bargain purchase in profit or loss on the acquisition date.

Goodwill is initially measured at cost. Following initial recognition, goodwill is measured at cost less any accumulated impairment losses.

For the purpose of impairment testing, goodwill acquired in a business combination is, from the acquisition date, allocated to the Group's cash-generating units that are expected to benefit from the synergies of the combination.

The cash-generating units to which goodwill have been allocated is tested for impairment annually and whenever there is an indication that the cash-generating unit may be impaired. Impairment is determined for goodwill by assessing the recoverable amount of each cash-generating unit (or group of cash-generating units) to which the goodwill relates.

2. SUMMARY OF SIGNIFICANT ACCOUNTING POLICIES (CONT'D)

2.5 Transactions with non-controlling interests

Non-controlling interest represents the equity in subsidiaries not attributable, directly or indirectly, to owners of the Company.

Changes in the Company's ownership interest in a subsidiary that do not result in a loss of control are accounted for as equity transactions. In such circumstances, the carrying amounts of the controlling and non-controlling interests are adjusted to reflect the changes in their relative interests in the subsidiary. Any difference between the amount by which the non-controlling interest is adjusted and the fair value of the consideration paid or received is recognised directly in equity and attributed to owners of the Company.

2.6 Foreign currency

The Group's consolidated financial statements are presented in SGD, which is also the Company's functional currency. Each entity in the Group determines its own functional currency and items included in the financial statements of each entity are measured using that functional currency.

(a) Transactions and balances

Transactions in foreign currencies are measured in the respective functional currencies of the Company and its subsidiaries and are recorded on initial recognition in the functional currencies at exchange rates approximating those ruling at the transaction dates. Monetary assets and liabilities denominated in foreign currencies are translated at the rate of exchange ruling at the end of the reporting period. Non-monetary items that are measured in terms of historical cost in a foreign currency are translated using the exchange rates as at the dates of the initial transactions. Non-monetary items measured at fair value in a foreign currency are translated using the exchange rates at the date when the fair value was measured.

Exchange differences arising on the settlement of monetary items or on translating monetary items at the end of reporting period are recognised in profit or loss except for exchange differences arising on monetary items that form part of the Group's net investment in foreign subsidiaries, which are recognised initially in other comprehensive income and accumulated under foreign currency translation reserve in equity. The foreign currency translation reserve is reclassified from equity to profit or loss of the Group on disposal of the foreign operation.

(b) Consolidated financial statements

For consolidation purposes, the assets and liabilities of foreign operations are translated into SGD at the rate of exchange ruling at the end of the reporting period and their profit or loss are translated at the weighted average exchange rates for the year. The exchange differences arising on the translation are recognised in other comprehensive income. On disposal of a foreign operation, the component of other comprehensive income relating to that particular foreign operation is recognised in profit or loss.

2. SUMMARY OF SIGNIFICANT ACCOUNTING POLICIES (CONT'D)

2.7 Subsidiaries

A subsidiary is an investee that is controlled by the Group. The Group controls an investee when it is exposed, or has rights, to variable returns from its involvement with the investee and has the ability to affect those returns through its power over the investee.

In the Company's separate financial statements, investments in subsidiaries are accounted for at cost less impairment losses.

2.8 Joint arrangements

A joint arrangement is a contractual arrangement whereby two or more parties have joint control. Joint control is the contractually agreed sharing of control of an arrangement, which exists only when decisions about the relevant activities require the unanimous consent of the parties sharing control.

A joint arrangement is classified either as joint operation or joint venture, based on the rights and obligations of the parties to the arrangement.

To the extent the joint arrangement provides the Group with rights to the assets and obligations for the liabilities relating to the arrangement, the arrangement is a joint operation. To the extent the joint arrangement provides the Group with rights to the net assets of the arrangement, the arrangement is a joint venture.

(a) Joint operations

The Group recognises in relation to its interest in a joint operation,

- (i) its assets, including its share of any assets held jointly;
- (ii) its liabilities, including its share of any liabilities incurred jointly;
- (iii) its revenue from the sale of its share of the output arising from the joint operation;
- (iv) its share of the revenue from the sale of the output by the joint operation; and
- (v) its expenses, including its share of any expenses incurred jointly.

The Group accounts for the assets, liabilities, revenues and expenses relating to its interest in a joint operation in accordance with the accounting policies applicable to the particular assets, liabilities, revenues and expenses.

(b) Joint ventures

The Group recognises its interest in a joint venture as an investment and accounts for the investment using the equity method. The accounting policy for investments in joint ventures is set out in Note 2.9.

2. SUMMARY OF SIGNIFICANT ACCOUNTING POLICIES (CONT'D)

2.9 Joint ventures and associates

An associate is an entity over which the Group has the power to participate in the financial and operating policy decisions of the investee but does not have control or joint control of those policies.

The Group accounts for its investments in associates and joint ventures using the equity method from the date on which it becomes an associate or joint venture.

On acquisition of the investment, any excess of the cost of the investment over the Group's share of the net fair value of the investee's identifiable assets and liabilities represents goodwill and is included in the carrying amount of the investment. Any excess of the Group's share of the net fair value of the investee's identifiable assets and liabilities over the cost of the investment is included as income in the determination of the entity's share of the associate or joint venture's profit or loss in the period in which the investment is acquired.

Under the equity method, the investment in associates or joint ventures are carried in the statement of financial position at cost plus post-acquisition changes in the Group's share of net assets of the associates or joint ventures. The profit or loss reflects the share of results of the operations of the associates or joint ventures. Distributions received from joint ventures or associates reduce the carrying amount of the investment. Where there has been a change recognised in other comprehensive income by the associates or joint venture, the Group recognises its share of such changes in other comprehensive income. Unrealised gains and losses resulting from transactions between the Group and associate or joint venture are eliminated to the extent of the interest in the associates or joint ventures.

When the Group's share of losses in an associate or joint venture equals or exceeds its interest in the associate or joint venture, the Group does not recognise further losses, unless it has incurred obligations or make payments on behalf of the associate or joint venture.

After application of the equity method, the Group determines whether it is necessary to recognise an additional impairment loss on the Group's investment in associate or joint ventures. The Group determines at the end of each reporting period whether there is any objective evidence that the investment in the associate or joint venture is impaired. If this is the case, the Group calculates the amount of impairment as the difference between the recoverable amount of the associate or joint venture and its carrying value and recognises the amount in profit or loss.

The financial statements of the associates and joint ventures are prepared as the same reporting date as the Company. Where necessary, adjustments are made to bring the accounting policies in line with those of the Group.

2. SUMMARY OF SIGNIFICANT ACCOUNTING POLICIES (CONT'D)

2.10 Property, plant and equipment

All items of property, plant and equipment are initially recorded at cost. Subsequent to recognition, property, plant and equipment are measured at cost less accumulated depreciation and accumulated impairment losses.

Freehold land have unlimited useful life and therefore is not depreciated.

Depreciation of an asset begins when it is available for use and is computed on a straight-line basis over the estimated useful life of the asset as follows:

Leasehold properties 8 to 42 years

Plant and equipment 1 to 25 years

Motor vehicles 5 years

Other assets 1 to 10 years

Assets under construction included in property, plant and equipment are not depreciated as these assets are not yet available for use.

The residual value, useful life and depreciation method are reviewed at each financial year-end, and adjusted prospectively, if appropriate.

An item of property, plant and equipment is de-recognised upon disposal or when no future economic benefits are expected from its use or disposal. Any gain or loss arising on de-recognition of the asset is included in profit or loss in the year the asset is de-recognised.

2.11 Leases

The Group assesses at contract inception whether a contract is, or contains, a lease. That is, if the contract conveys the right to control the use of an identified asset for a period of time in exchange for consideration.

(a) As lessee

The Group applies a single recognition and measurement approach for all leases, except for short-term leases and leases of low-value assets. The Group recognises lease liabilities to make lease payments and right-of-use assets representing the right to use the underlying assets.

Right-of-use assets

The Group recognises right-of-use assets at the commencement date of the lease (i.e., the date the underlying asset is available for use). Right-of-use assets are measured at cost, less any accumulated depreciation and impairment losses, and adjusted for any remeasurement of lease liabilities. The cost of right-of-use assets includes the amount of lease liabilities recognised, initial direct costs incurred, and lease payments made at or before the commencement date less any lease incentives received. Right-of-use assets are depreciated on a straight-line basis over the shorter of the lease term and the estimated useful lives of the assets, as follows:

Leasehold land3 to 38 yearsLeasehold building1 to 5 yearsPlant and equipment5 yearsMotor vehicles5 years

2. SUMMARY OF SIGNIFICANT ACCOUNTING POLICIES (CONT'D)

2.11 Leases (cont'd)

(a) As lessee (cont'd)

Right-of-use assets (cont'd)

If ownership of the leased asset transfers to the Group at the end of the lease term or the cost reflects the exercise of a purchase option, depreciation is calculated using the estimated useful life of the asset. Right-of-use assets are subject to impairment testing.

Lease liabilities

At the commencement date of the lease, the Group recognises lease liabilities measured at the present value of lease payments to be made over the lease term. The lease payments include fixed payments (including in-substance fixed payments) less any lease incentives receivable, variable lease payments that depend on an index or a rate, and amounts expected to be paid under residual value guarantees. The lease payments also include the exercise price of a purchase option reasonably certain to be exercised by the Group and payments of penalties for terminating the lease, if the lease term reflects the Group exercising the option to terminate. Variable lease payments that do not depend on an index or a rate are recognised as expenses (unless they are incurred to produce inventories) in the period in which the event or condition that triggers the payment occurs.

In calculating the present value of lease payments, the Group uses its incremental borrowing rate at the lease commencement date because the interest rate implicit in the lease is not readily determinable. After the commencement date, the amount of lease liabilities is increased to reflect the accretion of interest and reduced for the lease payments made. In addition, the carrying amount of lease liabilities is remeasured if there is a modification, a change in the lease term, a change in the lease payments (e.g., changes to future payments resulting from a change in an index or rate used to determine such lease payments) or a change in the assessment of an option to purchase the underlying asset.

Short-term leases and leases of low-value assets

The Group applies the short-term lease recognition exemption to its short-term leases (i.e., those leases that have a lease term of 12 months or less from the commencement date and do not contain a purchase option). It also applies the lease of low-value assets recognition exemption to leases that are considered to be low value. Lease payments on short-term leases and leases of low-value assets are recognised as expense on a straight-line basis over the lease term.

(b) As lessor

Leases in which the Group does not transfer substantially all the risks and rewards incidental to ownership of an asset are classified as operating leases. Initial direct costs incurred in negotiating and arranging an operating lease are added to the carrying amount of the leased asset and recognised over the lease term on the same basis as rental income. Contingent rents are recognised as revenue in the period in which they are earned. The accounting policy for rental income is set out in Note 2.25.

2. SUMMARY OF SIGNIFICANT ACCOUNTING POLICIES (CONT'D)

2.12 Investment properties

Investment properties are properties that are either owned by the Group or leased under a finance lease that are held to earn rentals or for capital appreciation, or both, rather than for use in the production or supply of goods or services, or for administrative purposes, or in the ordinary course of business. Investment properties comprise completed investment properties and properties that are being constructed or developed for future use as investment properties. Properties held under operating leases are classified as investment properties when the definition of an investment property is met.

Investment properties are initially measured at cost, including transaction costs.

Subsequent to initial recognition, investment properties are measured at fair value. Gains or losses arising from changes in the fair values of investment properties are included in profit or loss in the year in which they arise.

2.13 Impairment of non-financial assets

The Group assesses at each reporting date whether there is an indication that an asset may be impaired. If any indication exists, or when an annual impairment testing for an asset is required, the Group makes an estimate of the asset's recoverable amount.

An asset's recoverable amount is the higher of an asset's or cash-generating unit's fair value less costs of disposal and its value-in-use and is determined for an individual asset, unless the asset does not generate cash inflows that are largely independent of those from other assets or groups of assets. Where the carrying amount of an asset or cash generating unit exceeds its recoverable amount, the asset is considered impaired and is written down to its recoverable amount.

Impairment losses are recognised in profit or loss.

A previously recognised impairment loss is reversed only if there has been a change in the estimates used to determine the asset's recoverable amount since the last impairment loss was recognised. If that is the case, the carrying amount of the asset is increased to its recoverable amount. That increase cannot exceed the carrying amount that would have been determined, net of depreciation, had no impairment loss been recognised previously. Such reversal is recognised in profit or loss. Impairment losses relating to goodwill cannot be reversed in future periods.

2. SUMMARY OF SIGNIFICANT ACCOUNTING POLICIES (CONT'D)

2.14 Financial assets

Initial recognition and measurement

Financial assets are recognised when, and only when the entity becomes party to the contractual provisions of the instruments.

At initial recognition, the Group measures a financial asset at its fair value plus, in the case of a financial asset not at fair value through profit or loss, transaction costs that are directly attributable to the acquisition of the financial asset. Transaction costs of financial assets carried at fair value through profit or loss are expensed in profit or loss.

Trade receivables are measured at the amount of consideration to which the Group expects to be entitled in exchange for transferring promised goods or services to a customer, excluding amounts collected on behalf of third party, if the trade receivables do not contain a significant financing component at initial recognition.

Subsequent measurement

Debt instruments

Subsequent measurement of debt instruments depends on the Group's business model for managing the asset and the contractual cash flow characteristics of the asset. Debt instruments carried at amortised cost comprise trade receivables, loans to a joint venture, amounts due from subsidiaries, other receivables, pledged deposits and cash and cash equivalents.

Financial assets that are held for the collection of contractual cash flows where those cash flows represent solely payments of principal and interest are measured at amortised cost. Financial assets are measured at amortised cost using the effective interest method, less impairment. Gains and losses are recognised in profit or loss when the assets are de-recognised or impaired, and through amortisation process.

Investments in equity instruments

On initial recognition of an investment in equity instrument that is not held for trading, the Group may irrevocably elect to present subsequent changes in fair value in OCI. Dividends from such investments are to be recognised in profit or loss when the Group's right to receive payments is established. For investments in equity instruments which the Group has not elected to present subsequent changes in fair value in OCI, changes in fair value are recognised in profit or loss.

Derivatives

Derivatives are initially recognised at fair value on the date a derivative contract is entered into and are subsequently remeasured to their fair value at the end of each reporting period. Changes in fair value of derivatives are recognised in profit or loss.

De-recognition

A financial asset is de-recognised where the contractual right to receive cash flows from the asset has expired. On de-recognition of a financial asset in its entirety, the difference between the carrying amount and the sum of the consideration received and any cumulative gain or loss that had been recognised in other comprehensive income for debt instruments is recognised in profit or loss.

2. SUMMARY OF SIGNIFICANT ACCOUNTING POLICIES (CONT'D)

2.15 Cash and cash equivalents

Cash and cash equivalents comprise cash at bank and on hand, demand deposits and short-term highly liquid investments that are readily convertible to known amount of cash and which are subject to an insignificant risk of changes in value. These also include bank overdrafts that form an integral part of the Group's cash management.

2.16 Impairment of financial assets

The Group recognises an allowance for expected credit losses (ECLs) for all debt instruments not held at fair value through profit or loss and financial guarantee contracts. ECLs are based on the difference between the contractual cash flows due in accordance with the contract and all the cash flows that the Group expects to receive, discounted at an approximation of the original effective interest rate. The expected cash flows will include cash flows from the sale of collateral held or other credit enhancements that are integral to the contractual terms.

ECLs are recognised in two stages. For credit exposures for which there has not been a significant increase in credit risk since initial recognition, ECLs are provided for credit losses that result from default events that are possible within the next 12-months (a 12-month ECL). For those credit exposures for which there has been a significant increase in credit risk since initial recognition, a loss allowance is recognised for credit losses expected over the remaining life of the exposure, irrespective of timing of the default (a lifetime ECL).

For trade receivables and contract assets, the Group applies a simplified approach in calculating ECLs. Therefore, the group does not track changes in credit risk, but instead recognises a loss allowance based on lifetime ECLs at each reporting date. The Group has established a provision matrix that is based on its historical credit loss experience, adjusted for forward-looking factors specific to the debtors and the economic environment.

The Group considers a financial asset in default when contractual payments are 90 days past due. However, in certain cases, the Group may also consider a financial asset to be in default when internal or external information indicates that the Group is unlikely to receive the outstanding contractual amounts in full before taking into account any credit enhancements held by the Group. A financial asset is written-off when there is no reasonable expectation of recovering the contractual cash flows.

2. SUMMARY OF SIGNIFICANT ACCOUNTING POLICIES (CONT'D)

2.17 Financial liabilities

Initial recognition and measurement

Financial liabilities are recognised when, and only when, the Group becomes a party to the contractual provisions of the financial instrument. The Group determines the classification of its financial liabilities at initial recognition.

All financial liabilities are recognised initially at fair value, plus, in the case of financial liabilities not at fair value through profit or loss, directly attributable transaction costs.

Financial liabilities at fair value through profit or loss include financial liabilities held for trading. Financial liabilities are classified as held for trading if they are acquired for the purpose of selling in the near term. This category includes derivative financial instruments entered into by the Group that are not designated as hedging instruments in hedge relationships.

Subsequent measurement

After initial recognition, financial liabilities that are not carried at fair value through profit or loss are subsequently measured at amortised cost using the effective interest method. Gains and losses are recognised in profit or loss when the liabilities are de-recognised, and through the amortisation process.

Subsequent to initial recognition, financial liabilities at fair value through profit or loss are measured at fair value. Any gains or losses arising from changes in fair value of the financial liabilities are recognised in profit or loss.

De-recognition

A financial liability is de-recognised when the obligation under the liability is discharged or cancelled or expires. On de-recognition, the difference between the carrying amounts and the consideration paid is recognised in profit or loss.

2.18 Development properties

Development properties are properties acquired or being constructed for sale in the ordinary course of business, rather than to be held for the Group's own use, rental or capital appreciation.

Development properties are held as inventories and are measured at the lower of cost and net realisable value.

Net realisable value of development properties is the estimated selling price in the ordinary course of business, based on market prices at the reporting date and discounted for the time value of money if material, less the estimated costs of completion and the estimated costs necessary to make the sale.

The costs of development properties recognised in profit or loss on disposal are determined with reference to the specific costs incurred on the property sold and an allocation of any non-specific costs based on the relative size of the property sold.

2. SUMMARY OF SIGNIFICANT ACCOUNTING POLICIES (CONT'D)

2.19 Properties held for sale

Properties held for sale are completed properties which are intended for sale in the ordinary course of business. They are stated at the lower of cost and net realisable value. Costs capitalised include the purchase price of the properties or cost of land and other directly related development expenditure, including borrowing costs incurred in developing the properties.

2.20 Inventories

Inventories are stated at the lower of cost which is determined using the weighted average method and net realisable value. Cost includes all costs of purchase, costs of conversion and other costs incurred in bringing the inventories to their present location and condition. Where necessary, allowance is provided for damaged, obsolete and slow moving items to adjust the carrying value of inventories to the lower of cost and net realisable value. Net realisable value is the estimated selling price in the ordinary course of business, less estimated costs of completion and the estimate costs necessary to make the sale.

2.21 Borrowing costs

Borrowing costs are capitalised as part of the cost of a qualifying asset if they are directly attributable to the acquisition, construction or production of that asset. Capitalisation of borrowing costs commences when the activities to prepare the asset for its intended use or sale are in progress and the expenditures and borrowing costs are incurred. Borrowing costs are capitalised until the assets are substantially completed for their intended use or sale. All other borrowing costs are expensed in the period they occur. Borrowing costs consist of interest and other costs that an entity incurs in connection with the borrowing of funds.

2.22 Provisions

<u>General</u>

Provisions are recognised when the Group has a present obligation (legal or constructive) as a result of a past event, it is probable that an outflow of resources embodying economic benefits will be required to settle the obligation and the amount of the obligation can be estimated reliably.

Provisions are reviewed at the end of each reporting period and adjusted to reflect the current best estimate. If it is no longer probable that an outflow of economic resources will be required to settle the obligation, the provision is reversed. If the effect of the time value of money is material, provisions are discounted using a current pre-tax rate that reflects, where appropriate, the risks specific to the liability. When discounting is used, the increase in the provision due to the passage of time is recognised as a finance cost.

Onerous contracts

If the Group has a contract that is onerous, the present obligation under the contract is recognised and measured as a provision. However, before a separate provision for an onerous contract is established, the Group recognises any impairment loss that has occurred on assets dedicated to that contract.

An onerous contract is a contract under which the unavoidable costs (i.e., the costs that the Group cannot avoid because it has the contract) of meeting the obligations under the contract exceed the economic benefits expected to be received under it. The unavoidable costs under a contract reflect the least net cost of exiting from the contract, which is the lower of the cost of fulfilling it and any compensation or penalties arising from failure to fulfil it.

2. SUMMARY OF SIGNIFICANT ACCOUNTING POLICIES (CONT'D)

2.23 Employee benefits

(a) Defined contribution plans

The Group participates in the national pension schemes as defined by the laws of the countries in which it has operations. The state pension schemes for Singapore and Malaysia are Central Provident Fund and Employee Provident Fund respectively. Contributions to defined contribution pension schemes are recognised as an expense in the period in which the related service is performed.

(b) Employee leave entitlement

Employee entitlements to annual leave are recognised as a liability when they are accrued to employees. The estimated liability for leave is recognised for services rendered by employees up to the end of the reporting period.

(c) Performance share plan

Eligible employees of the Group may be granted performance share awards which will be released subject to the completion of service and achievement of prescribed performance targets. The cost of these equity-settled transactions with employees is measured by reference to the fair value of the shares at the date on which the shares are granted. The cost is recognised in the profit or loss, with a corresponding increase in equity.

2.24 Taxation

(a) Current income tax

Current income tax assets and liabilities for the current and prior periods are measured at the amount expected to be recovered from or paid to the taxation authorities. The tax rates and tax laws used to compute the amount are those that are enacted or substantively enacted at the end of the reporting period, in the countries where the Group operates and generates taxable income.

Current income taxes are recognised in profit or loss except to the extent that the tax relates to items recognised outside profit or loss, either in other comprehensive income or directly in equity. Management periodically evaluates positions taken in the tax returns with respect to situations in which applicable tax regulations are subject to interpretation and establishes provisions where appropriate.

2. SUMMARY OF SIGNIFICANT ACCOUNTING POLICIES (CONT'D)

2.24 Taxation (cont'd)

(b) Deferred tax

Deferred tax is provided using the liability method on temporary differences at the end of the reporting period between the tax bases of assets and liabilities and their carrying amounts for financial reporting purposes.

Deferred tax liabilities are recognised for all temporary differences, except:

- Where the deferred tax arises from the initial recognition of goodwill or of an asset or liability in a transaction that is not a business combination and, at the time of the transaction affects neither the accounting profit nor taxable profit or loss; and
- In respect of taxable temporary differences associated with investments in subsidiaries, associates and interests in joint ventures, where the timing of the reversal of the temporary differences can be controlled and it is probable that the temporary differences will not reverse in the foreseeable future.

Deferred tax assets are recognised for all deductible temporary differences, the carry forward of unused tax credits and unused tax losses, to the extent that it is probable that taxable profit will be available against which the deductible temporary differences, and the carry forward of unused tax credits and unused tax losses can be utilised except:

- Where the deferred tax asset relating to the deductible temporary difference arises from the initial recognition of an asset or liability in a transaction that is not a business combination and, at the time of the transaction, affects neither the accounting profit nor taxable profit or loss; and
- In respect of deductible temporary differences associated with investments in subsidiaries, associates and interests in joint ventures, deferred tax assets are recognised only to the extent that it is probable that the temporary differences will reverse in the foreseeable future and taxable profit will be available against which the temporary differences can be utilised.

The carrying amount of deferred tax assets is reviewed at the end of each reporting period and reduced to the extent that it is no longer probable that sufficient taxable profit will be available to allow all or part of the deferred tax asset to be utilised. Unrecognised deferred tax assets are reassessed at the end of each reporting period and are recognised to the extent that it has become probable that future taxable profit will allow the deferred tax asset to be recovered.

Deferred tax assets and liabilities are measured at the tax rates that are expected to apply in the year when the asset is realised or the liability is settled, based on tax rates and tax laws that have been enacted or substantively enacted at the end of each reporting period.

Deferred tax relating to items recognised outside profit or loss is recognised outside profit or loss. Deferred tax items are recognised in correlation to the underlying transaction either in other comprehensive income or directly in equity and deferred tax arising from a business combination is adjusted against goodwill on acquisition.

2. SUMMARY OF SIGNIFICANT ACCOUNTING POLICIES (CONT'D)

2.24 Taxation (cont'd)

(c) Sales tax

Revenues, expenses and assets are recognised net of the amount of sales tax except:

- Where the sales tax incurred on a purchase of assets or services is not recoverable from the tax authority, in which case the sales tax is recognised as part of the cost of acquisition of the asset or as part of the expense item as applicable; and
- Receivables and payables that are stated with the amount of sales tax included.

The net amount of sales tax recoverable from, or payable to, the tax authority is included as part of receivables or payables in the statement of financial position.

2.25 Revenue

Revenue is measured based on the consideration to which the Group expects to be entitled in exchange for transferring promised goods or services to a customer, excluding amounts collected on behalf of third parties.

Revenue is recognised when the Group satisfies a performance obligation by transferring a promised good or service to the customer, which is when the customer obtains control of the good or service. A performance obligation may be satisfied at a point in time or over time. The amount of revenue recognised is the amount allocated to the satisfied performance obligation.

(a) Construction contracts

Contract revenue is recognised over time by reference to the Group's progress towards completing the performance obligation in the contract. The measure of progress is determined based on the proportion of contract costs incurred to-date to the estimated total contract costs (input method).

Costs incurred that are not related to the contract or that do not contribute towards satisfying a performance obligation are excluded from the measure of progress.

Costs incurred in fulfilling the contract which are within the scope of another SFRS(I) shall be accounted for in accordance with those other SFRS(I). If these are not within the scope of another SFRS(I), the Group will recognise these as contract assets only if (a) these cost relate directly to a contract or an anticipated contract which the Group can specifically identify; (b) these cost generate or enhance resources of the Group that will be used in satisfying (or in continuing to satisfy) performance obligations in the future; and (c) these costs are expected to be recovered. Otherwise, such costs are recognised as an expense immediately.

Estimates of revenues, costs or extent of progress toward completion are revised if circumstances change. Any resulting increases or decreases in estimated revenues or costs are reflected in the profit or loss in the period in which the circumstances that give rise to the revision become known by management.

2. SUMMARY OF SIGNIFICANT ACCOUNTING POLICIES (CONT'D)

2.25 Revenue (cont'd)

(a) Construction contracts (cont'd)

The customer is invoiced on a progressive payment schedule. If the value of the goods and services transferred by the Group exceed the payments, a contract asset is recognised. If the payments exceed the value of the goods and services transferred, a contract liability is recognised.

Significant financing component

In determining the transaction price, the Group adjusts the promised consideration for the effects of the time value of money for contracts with customers that include a significant financing component. In adjusting for the significant financing component, the Group uses a discount rate that would be reflected in a separate financing transaction between the Group and its customer at contract inception, such that it reflects the credit characteristics of the party receiving financing in the contract.

The Group has elected to apply the practical expedient not to adjust the transaction price for the existence of significant financing component when the period between the transfer of control of good or service to a customer and the payment date is one year or less.

Contract modifications

The Group accounts for contract modifications arising from change orders to modify the scope or price of the contract as separate contracts if the modification adds distinct goods or services at their standalone selling prices. For contract modifications that add distinct goods or services but not at their standalone selling prices, the Group combines the remaining consideration in the original contract with the consideration promised in the modification to create a new transaction price that is then allocated to all remaining performance obligations. For contract modifications that do not add distinct goods or services, the Group accounts for the modification as continuation of the original contract and is recognised as a cumulative adjustment to revenue at the date of modification.

(b) Sale of development properties under construction

The Group develops and sells development properties before completion of construction of the properties.

Revenue is recognised when control over the property has been transferred to the customer, either over time or at a point in time, depending on the contractual terms and the practices in the legal jurisdictions.

For development properties whereby the Group is restricted contractually from directing the properties for another use as they are being developed and has an enforceable right to payment for performance completed to date, revenue is recognised over time, based on the construction and other costs incurred to date as a proportion of the estimated total construction and other costs to be incurred.

For development properties whereby the Group does not have an enforceable right to payment for performance completed to date, revenue is recognised when the customer obtains control of the asset.

2. SUMMARY OF SIGNIFICANT ACCOUNTING POLICIES (CONT'D)

2.25 Revenue (cont'd)

(b) Sale of development properties under construction (cont'd)

Progress billings to the customers are based on a payment schedule in the contract and are typically triggered upon achievement of specified construction milestones. A contract asset is recognised when the Group has performed under the contract but has not yet billed the customer. Conversely, a contract liability is recognised when the Group has not yet performed under the contract but has received advanced payments from the customer. Contract assets are transferred to receivables when the rights to consideration become unconditional. Contract liabilities are recognised as revenue as the Group performs under the contract.

Incremental costs of obtaining a contract are capitalised if these costs are recoverable. Costs to fulfil a contract are capitalised if the costs relate directly to the contract, generate or enhance resources used in satisfying the contract and are expected to be recovered. Other contract costs are expensed as incurred.

Capitalised contract costs are subsequently amortised on a systematic basis as the Group recognises the related revenue. An impairment loss is recognised in profit or loss to the extent that the carrying amount of the capitalised contract costs exceeds the remaining amount of consideration that the Group expects to receive in exchange for the goods or services to which the contract costs relates less the costs that relate directly to providing the goods and that have not been recognised as expenses.

(c) Sale of goods

Revenue is recognised when the goods are delivered to the customer and all criteria for acceptance have been satisfied.

(d) Interest income

Interest income is recognised using the effective interest method.

(e) Rental income

Rental income arising from operating leases of commercial property sub-leases and the Group's plant and equipment rented is accounted for on a straight-line basis over the lease terms. The aggregate costs of incentives provided to lessees are recognised as a reduction of rental income over the lease term on a straight-line basis.

(f) Dividend income

Dividend income is recognised when the Group's right to receive payment is established.

(g) Management fees

Management fees are recognised when services are rendered.

(h) Leasing income from solar systems installations

Revenue is recognised for electricity generated by solar panels and grid-connected systems installed over the lease period.

2. SUMMARY OF SIGNIFICANT ACCOUNTING POLICIES (CONT'D)

2.26 Share capital and share issuance expenses

Proceeds from issuance of ordinary shares are recognised as share capital in equity. Incremental costs directly attributable to the issuance of ordinary shares are deducted against share capital.

2.27 Treasury shares

The Group's own equity instruments, which are reacquired (treasury shares) are recognised at cost and deducted from equity. No gain or loss is recognised in profit or loss on the purchase, sale, issue or cancellation of the Group's own equity instruments. Any difference between the carrying amount of treasury shares and the consideration received, if issued, is recognised directly in equity. Voting rights related to treasury shares are nullified for the Group and no dividends are allocated to them respectively.

2.28 Contingencies

A contingent liability is:

- (a) a possible obligation that arises from past events and whose existence will be confirmed only by the occurrence or non-occurrence of one or more uncertain future events not wholly within the control of the Group; or
- (b) a present obligation that arises from past events but is not recognised because:
 - (i) It is not probable that an outflow of resources embodying economic benefits will be required to settle the obligation; or
 - (ii) The amount of the obligation cannot be measured with sufficient reliability.

A contingent asset is a possible asset that arises from past events and whose existence will be confirmed only by the occurrence or non-occurrence of one or more uncertain future events not wholly within the control of the Group.

Contingent liabilities and assets are not recognised on the statement of financial position of the Group, except for contingent liabilities assumed in a business combination that are present obligations and which the fair values can be reliably determined.

2.29 Financial guarantee

A financial guarantee contract is a contract that requires the issuer to make specified payments to reimburse the holder for a loss it incurs because a specified debtor fails to make payment when due in accordance with the terms of a debt instrument.

Financial guarantees are recognised initially as a liability at fair value, adjusted for transaction costs that are directly attributable to the issuance of the guarantee. Subsequent to initial recognition, financial guarantees are measured at the higher of the amount of expected credit loss determined in accordance with the policy set out in Note 2.16 and the amount initially recognised less, when appropriate, the cumulative amount of income recognised over the period of the guarantee.

2. SUMMARY OF SIGNIFICANT ACCOUNTING POLICIES (CONT'D)

2.30 Government grants

Government grants are recognised when there is reasonable assurance that the grant will be received and all attaching conditions will be complied with. Where the grant relates to an asset, the fair value is recognised as deferred capital grant on the statement of financial position and is amortised to profit or loss over the expected useful life of the relevant asset by equal annual instalments.

3. SIGNIFICANT ACCOUNTING ESTIMATES

The preparation of the Group's consolidated financial statements requires management to make judgements, estimates and assumptions that affect the reported amounts of revenues, expenses, assets and liabilities, and the disclosure of contingent liabilities at the end of each reporting period. Uncertainty about these assumptions and estimates could result in outcomes that require a material adjustment to the carrying amount of the asset or liability affected in the future periods.

3.1 Key sources of estimation uncertainty

The key assumptions concerning the future and other key sources of estimation uncertainty at the end of the reporting period are discussed below. The Group based its assumptions and estimates on parameters available when the financial statements were prepared. Existing circumstances and assumptions about future developments, however, may change due to market changes or circumstances arising beyond the control of the Group. Such changes are reflected in the assumptions when they occur.

(a) Revenue recognition on construction contracts

The Group recognises contract revenue over time by reference to the Group's progress towards completing the contract work. The measure of progress is determined based on the proportion of contract costs incurred to date to the estimated total contract costs.

Management has to estimate the total contract costs to complete, which are used in the input method to determine the Group's recognition of construction revenue. Additionally, management is required to evaluate adjustments to contract consideration due to variation works and key material price adjustments. When it is probable that the total contract costs will exceed the total contract consideration, a provision for onerous contracts is recognised immediately.

Significant judgements are used to estimate these total contract costs to complete and total contract consideration. In making these estimates, management has relied on the expertise of the project directors to determine the progress of the construction and also on past experience of completed projects.

The carrying amounts of contract assets and contract liabilities as well as revenue from construction contracts are disclosed in Note 4 to the financial statements.

3. SIGNIFICANT ACCOUNTING ESTIMATES (CONT'D)

3.1 Key sources of estimation uncertainty (cont'd)

(b) Provision for expected credit losses of trade receivables and contract assets

The Group uses a provision matrix to calculate ECLs for trade receivables and contract assets. The provision rates are based on days past due for groupings of various customer segments that have similar loss patterns.

The provision matrix is initially based on the Group's historical observed default rates. The Group will calibrate the matrix to adjust historical credit loss experience with forward-looking information. At every reporting date, historical default rates are updated and changes in the forward-looking estimates are analysed.

The assessment of the correlation between historical observed default rates, forecast economic conditions and ECLs is a significant estimate. The amount of ECLs is sensitive to changes in circumstances and of forecast economic conditions. The Group's historical credit loss experience and forecast of economic conditions may also not be representative of customer's actual default in the future. The information about the ECLs on the Group's trade receivables and contract assets is disclosed in Note 33(a).

The carrying amount of trade receivables and contract assets are disclosed in Note 4 and Note 17 to the financial statements.

(c) Estimation of net realisable value of development properties

Development properties are stated at the lower of cost and net realisable value.

Net realisable value of development properties is the estimated selling price in the ordinary course of the business, based on market prices at the end of the reporting period and discounted for the time value of money if material, less the estimated costs of completion and the estimated costs necessary to make the sale.

The carrying amount of development properties is disclosed in Note 20 to the financial statements.

4. REVENUE

	Group		
	2020	2019	
	\$'000	\$'000	
Revenue from contracts with customers	120,250	126,292	
Other revenue:	0.4	0.4	
Management fee from an associate	94	94	
Solar leasing income	1,251	1,419	
	121,595	127,805	

4. **REVENUE** (CONT'D)

(a) Disaggregation of revenue from contracts with customers

Segments	Speci engin	alised eering	Gen constr		Prop develo	-	Gre techn		revenu cont wi	tal le from racts ith omers
	2020	2019	2020	2019	2020	2019	2020	2019	2020	2019
	\$'000	\$'000	\$'000	\$'000	\$'000	\$'000	\$'000	\$'000	\$'000	\$'000
Primary geographical markets										
Singapore	41,359	36,816	22,375	31,685	2,584	-	4,836	2,356	71,154	70,857
Malaysia	40,716	49,063	_	_	_	-	-	_	40,716	49,063
Thailand	8,380	6,372	_	_	_	_	_	_	8,380	6,372
	90,455	92,251	22,375	31,685	2,584		4,836	2,356	120,250	126,292
Timing of transfer of goods or services										
At a point in time	1,620	2,500	3,281	125	_	_	81	46	4,982	2,671
Over time	88,835	89,751	19,094	31,560	2,584		4,755	2,310	115,268	123,621
	90,455	92,251	22,375	31,685	2,584	_	4,836	2,356	120,250	126,292

Revenue recognised at a point in time arose from the sale of goods.

4. **REVENUE** (CONT'D)

(b) Contract assets and contract liabilities

Information about receivables, contract assets and contract liabilities from contracts with customers is disclosed as follows:

	Gro	ир
	2020	2019
	\$'000	\$'000
Receivables from contracts with customers	38,642	18,367
Contract assets from construction contracts		
Current		
Unbilled revenue	18,229	28,800
Retention receivables	7,108	7,115
Less: Provision for onerous contracts	(67)	(942)
	25,270	34,973
Non-current		
Retention receivables	7,645	7,136
	32,915	42,109
Contract assets from sale of development properties		
Current		
Capitalised fulfilment costs	88,846	_
Contract liabilities	(34,859)	_
	53,987	_
Total contract assets	86,902	42,109
Contract liabilities		
Contract liabilities	19,852	14,108
Add: Provision for onerous contracts	4,049	1,458
Total contract liabilities	23,901	15,566

(i) Contract assets

Unbilled revenue primarily relates to the Group's right to consideration for work completed but not yet billed at reporting date for construction contracts. Contract assets are transferred to receivables when the rights become unconditional.

Retention receivables are non-interest bearing, unsecured and relate to construction contracts. Retention receivables are classified as current or non-current based on the contractual terms of the respective construction contracts.

The changes in contract assets are due to the differences between certified work completed and revenue recognised on the construction contracts and movement in allowance for expected credit losses.

4. **REVENUE** (CONT'D)

(b) Contract assets and contract liabilities (cont'd)

(i) Contract assets (cont'd)

Capitalised fulfilment costs relate to land and land related costs of sold units. These capitalised costs are amortised to profit or loss when the related revenue are recognised.

The changes in contract assets from the sale of development properties are due to the differences between progress billings and revenue recognised, transfers of land and land related costs within development properties to capitalised fulfilment costs upon sale of development properties and the amortisation of capitalised fulfilment costs to profit or loss.

(ii) Contract liabilities

Contract liabilities primarily relate to the Group's obligation to transfer goods or services to customers for which the Group has received advances from customers for construction contracts and sale of development properties. Contract liabilities are recognised as revenue as the Group performs under the contract.

The significant changes in the contract liabilities during the year are as follows:

	Group		
	2020	2019	
	\$'000	\$'000	
Revenue recognised from performance obligations satisfied in previous years due to changes in the estimated transaction price	36	496	
Revenue recognised that was included in the contract liabilities balance at the beginning of the year	14,072	14,629	

Significant changes in provision for onerous contracts are explained as follows:

	Group		
	2020	2019	
	\$'000	\$'000	
Balance at 1 January	2,400	1,009	
Charge to profit or loss	10,169	6,786	
Utilisation	(8,453)	(5,395)	
Balance at 31 December	4,116	2,400	

4. REVENUE (CONT'D)

(c) Capitalised contract costs and fulfilment costs

	Group		
	2020	2019	
	\$'000	\$'000	
Capitalised contract costs – commission costs paid to property agents			
Balance at 1 January	_	_	
Additions	5,635	_	
Amortisation	(78)		
Balance at 31 December	5,557	_	
Capitalised fulfilment costs			
Balance at 1 January	_	_	
Additions	90,089	_	
Amortisation	(1,243)		
Balance at 31 December	88,846	_	

(d) Transaction price allocated to remaining performance obligation

The following table includes revenue expected to be recognised in the future related to performance obligations that have not been satisfied (or are partially satisfied) at the reporting date:

	Group				
	2021	2022	2023 and later	Total	
	\$'000	\$'000	\$'000	\$'000	
At 31 December 2020					
Specialised engineering	97,256	57,263	40,327	194,846	
General construction	81,986	15,144	_	97,130	
Property development	18,463	46,158	120,010	184,631	
Green technology	2,591	136		2,727	
		Gro	oup		
	2020	2021	2022	Total	
	\$'000	\$'000	\$'000	\$'000	
At 31 December 2019					
Specialised engineering	90,655	50,428	43,485	184,568	
General construction	33,484	1,619	_	35,103	
Green technology	8,001	421		8,422	

5. OTHER OPERATING INCOME

	Group		
	2020	2019	
	\$'000	\$'000	
Gain on disposal of property, plant and equipment	881	137	
Training and testing fees	247	693	
Accounting services income	169	184	
Rental income from:			
Premises	330	221	
Equipment	15	20	
Sale of scrap	546	125	
Interest income	398	854	
Government grant income	131	17	
Others	146	204	
	2,863	2,455	

The Group's government grant income includes the COVID-Safe firm-based support of \$111,000 (2019: Nil) under the Construction Restart Booster from the Singapore Government. The Construction Support Package was announced on 27 June 2020 which aims to help construction firms defray costs in procuring additional material or equipment to comply with COVID-Safe Worksite requirements to ensure works resume safely.

6. FINANCE COSTS

	Group		
	2020	2019	
	\$'000	\$'000	
Interest expense on:			
Bank loans and bank overdrafts	3,271	3,023	
Lease liabilities	235	221	
Loans from non-controlling interests	613	517	
Accreted interest	156	223	
	4,275	3,984	

7. LOSS BEFORE TAXATION

Loss before taxation is stated after charging/(crediting):

	Note	Gı	oup
		2020	2019
		\$'000	\$'000
Auditors of the Company:			
Audit fees		219	236
Non-audit fees		2	9
Depreciation of:			
Property, plant and equipment	10	3,200	5,231
Right-of-use assets	11	1,490	1,279
Impairment loss/(write-back) on properties held for sale	21	173	(302)
Inventories recognised as expenses in cost of sales	21	31,235	37,313
Write-back for inventories obsolescence	21	(27)	(11)
Fair value loss on derivative		225	130
Foreign exchange loss/(gain)		246	(244)
Loss provision on financial assets:			
Trade receivables	17	3,261	1,572
Contract assets	17	1,959	3,401
Rental expenses in relation to:			
Premises		289	698
Equipment		17	14
Employee benefits	31 _	17,950	24,630

Loss provision on financial assets allocated by function are as follows:

	Gro	oup	
	2020 2019		
	\$'000	\$'000	
Other operating costs	5,220	4,973	

8. INCOME TAX (CREDIT)/EXPENSE

Major components of income tax (credit)/expense

The major components of income tax (credit)/expense for the years ended 31 December are as follows:

	Group		
	2020	2019	
	\$'000	\$'000	
Consolidated statement of comprehensive income			
Current income tax:			
- Foreign	324	421	
Under provision of income tax in respect of previous years	11	94	
	335	515	
Deferred income tax:			
Origination and reversal of temporary differences	(1,584)	(12)	
(Over)/Under provision of deferred tax in respect of previous years	(56)	90	
Benefits from previously unrecognised deferred tax assets	(1,534)	_	
	(3,174)	78	
Income tax (credit)/expense recognised in profit or loss	(2,839)	593	

Relationship between income tax (credit)/expense and accounting loss

A reconciliation between income tax (credit)/expense and the product of accounting loss multiplied by the applicable corporate tax rate for the years ended 31 December are as follows:

	Group		
	2020	2019	
	\$'000	\$'000	
Loss before taxation	(31,398)	(13,632)	
Tax at the domestic rates applicable to profits in the countries where the Group operates	(5,236)	(2,088)	
Adjustments:			
Income not subject to tax	(382)	(66)	
Under provision of income tax in respect of previous years	11	94	
(Over)/Under provision of deferred tax in respect of previous years	(56)	90	
Benefits from previously unrecognised tax losses and capital allowances	(134)	(650)	
Benefits from previously unrecognised deferred tax assets	(1,534)	_	
Non-deductible expenses	1,798	1,668	
Deferred tax assets not recognised	2,734	1,580	
Share of results of associates and joint ventures	(40)	(35)	
Income tax (credit)/expense recognised in profit or loss	(2,839)	593	

The above reconciliation is prepared by aggregating separate reconciliations for each national jurisdiction.

8. INCOME TAX (CREDIT)/EXPENSE (CONT'D)

During the financial year, in relation to the Singapore group relief system, the Group utilised tax losses and capital allowances of \$2,472,000 (2019: \$3,824,000) to set off the assessable income of certain companies within the Group.

The Group has unutilised tax losses and capital allowances of approximately \$67,224,000 (2019: \$51,522,000) that are available for offset against future taxable profits of the companies in which these arose for which no deferred tax asset is recognised due to the uncertainty of its recoverability. The use of these tax losses and capital allowances are subject to agreement of the tax authorities and compliance with certain provisions of the tax legislation of the respective countries in which the companies operate. The tax losses and capital allowances have no expiry date.

9. LOSS PER SHARE

earnings per share computation*

Basic loss per share is calculated by dividing the loss attributable to equity holders of the Company by the weighted average number of ordinary shares outstanding during the financial year.

The basic and diluted loss per share for the financial years ended 31 December 2020 and 2019 are the same as there were no potential dilutive ordinary shares in existence.

The following reflects the profit or loss and share data used in the computation of basic and diluted loss per share for the years ended 31 December:

	2020	2019
	\$'000	\$'000
Loss attributable to equity holders of the Company used in		
computation of basic and diluted loss per share	(26,441)	(12,822)
	Number of shares	Number of shares
Weighted average number of ordinary shares for basic and diluted		

* The weighted average number of shares takes into account the weighted average effect of changes in treasury shares transactions during the year.

322,388,218

322,388,218

As at the end of the financial year, there were no unissued shares of the Company under option.

10. PROPERTY, PLANT AND EQUIPMENT

Group	Plant and equipment \$'000	Freehold land	Leasehold properties \$'000	Motor vehicles \$'000	Other assets \$'000	Total \$'000
	\$ 000	\$ 000	\$ 000	\$ 000	\$ 000	\$ 000
Cost						
At 1 January 2019	50,908	1,924	22,756	4,281	4,430	84,299
Additions	631	759	_	117	156	1,663
Transfer from right-of-use assets (Note 11)	_	_	_	560	_	560
Disposals	(769)	_	_	(303)	_	(1,072)
Translation adjustments	(2)	(2)	_	4	(1)	(1)
At 31 December 2019 and 1 January 2020	50,768	2,681	22,756	4,659	4,585	85,449
Additions	1,927	_	_	30	409	2,366
Transfer from right-of-use assets (Note 11)	_	_	_	107	_	107
Disposals	(4,728)	_	(8,441)	(432)	(2,014)	(15,615)
Translation adjustments	(19)	(4)	_	(2)	(3)	(28)
At 31 December 2020	47,948	2,677	14,315	4,362	2,977	72,279
Accumulated depreciation and impairment loss						
At 1 January 2019	36,499	_	7,709	3,800	2,814	50,822
Depreciation charge	2,572	_	1,639	173	847	5,231
Transfer from right-of-use assets (Note 11)	_	-	-	555	_	555
Disposals	(753)	_	_	(198)	_	(951)
Translation adjustments	(22)	_	_	(1)	_	(23)
At 31 December 2019 and 1 January 2020	38,296	_	9,348	4,329	3,661	55,634
Depreciation charge	1,859	_	882	117	342	3,200
Transfer from right-of-use assets (Note 11)	_	_	-	107	_	107
Disposals	(4,669)	_	(8,441)	(415)	(2,013)	(15,538)
Translation adjustments	(8)	_	_	(2)	(1)	(11)
At 31 December 2020	35,478		1,789	4,136	1,989	43,392
Not carrying amount						
Net carrying amount At 31 December 2019	12,472	2,681	13,408	330	924	29,815
At 31 December 2020	12,472	2,677	12,526	226	988	28,887
, a o i December 2020	12,470	2,077	12,320	220	700	20,007

10. PROPERTY, PLANT AND EQUIPMENT (CONT'D)

Company	Plant and equipment	Leasehold property	Motor vehicles	Other assets	Total
	\$'000	\$'000	\$'000	\$'000	\$'000
Cost					
At 1 January 2019	73	22,756	453	2,133	25,415
Additions		_	_	32	32
At 31 December 2019 and 1 January 2020	73	22,756	453	2,165	25,447
Additions	_	_	_	19	19
Disposal		(8,441)	_	(2,013)	(10,454)
At 31 December 2020	73	14,315	453	171	15,012
Accumulated depreciation					
At 1 January 2019	73	7,709	432	1,227	9,441
Depreciation charge		1,639	21	692	2,352
At 31 December 2019 and 1 January 2020	73	9,348	453	1,919	11,793
Depreciation charge	_	882	_	198	1,080
Disposal		(8,441)	_	(2,013)	(10,454)
Balance at 31 December 2020	73	1,789	453	104	2,419
Net carrying amount					
At 31 December 2019		13,408	_	246	13,654
At 31 December 2020		12,526	_	67	12,593

Transfer from right-of-use assets

The transfer represents assets that had been previously used under lease agreements and were transferred to the Group at the end of the lease term, now used as its own property, plant and equipment.

Other assets

Other assets comprise furniture and fittings, office equipment, air-conditioners, computers and renovation works.

Impairment of assets

No impairment loss on property, plant and equipment was recognised during the financial year ended 31 December 2020 and 2019.

Assets pledged as securities

As at 31 December 2020, property, plant and equipment of the Group and the Company with carrying amount of \$22,226,000 (2019: \$23,196,000) and \$12,526,000 (2019: \$12,866,000), respectively were mortgaged as securities for the banking facilities.

11. LEASES

As lessee

The Group has lease contracts for leasehold land and buildings, plant and equipment, and motor vehicles. The Group's obligations under these leases are secured by the lessor's title to the leased assets or leased assets pledged as security. The Group is restricted from assigning and subleasing the leased assets. The Group also has certain leases of machinery with lease terms of 12 months or less and leases of office equipment with low value.

(a) Carrying amounts of right-of-use assets

Cost \$'000 \$'000 \$'000 \$'000 \$'000 At 1 January 2019 (Adoption of SFRS(I) 16) 4,948 826 285 1,090 7,149 Additions 1,903 563 - 185 2,651 Transfer to property, plant and equipment (Note 10) - - - - (560) (560) At 31 December 2019 and 1 January 2020 6,851 1,389 285 715 9,240 Additions - 275 5 284 564 Transfer to property, plant and equipment (Note 10) - - - (107) (107) Disposal (2,919) - - - 4 - - 4 At 31 December 2020 3,932 1,668 290 892 6,782 Accumulated depreciation At 1 January 2019 (Adoption of SFRS(I) 16) 2,336 305 5 660 3,306 Depreciation charge 731 329 57 162 1,279	Group	Leasehold land	Leasehold buildings	Plant and equipment	Motor vehicles	Total
At 1 January 2019 (Adoption of SFRS(I) 16) Additions 1,903 563 - 185 2,651 Transfer to property, plant and equipment (Note 10)		\$'000	\$'000	\$'000	\$'000	\$'000
(Adoption of SFRS(I) 16) 4,948 826 285 1,090 7,149 Additions 1,903 563 — 185 2,651 Transfer to property, plant and equipment (Note 10) — — — (560) (560) At 31 December 2019 and 1 January 2020 6,851 1,389 285 715 9,240 Additions — 275 5 284 564 Transfer to property, plant and equipment (Note 10) — — — — (107) (107) Disposal (2,919) — — — — (2,919) Translation adjustments — 4 — — 4 — At 31 December 2020 3,932 1,668 290 892 6,782 Accumulated depreciation At 1 January 2019 (Adoption of SFRS(I) 16) 2,336 305 5 660 3,306 Depreciation charge 731 329 57 162 1,279 Transfer to pr	Cost					
Transfer to property, plant and equipment (Note 10) - - - (560) (560) At 31 December 2019 and 1 January 2020 6,851 1,389 285 715 9,240 Additions - 275 5 284 564 Transfer to property, plant and equipment (Note 10) - - - - (107) (107) Disposal (2,919) - - - 4 - - 4 At 31 December 2020 3,932 1,668 290 892 6,782 Accumulated depreciation At 1 January 2019 (Adoption of SFRS(I) 16) 2,336 305 5 660 3,306 Depreciation charge 731 329 57 162 1,279 Transfer to property, plant and equipment (Note 10) - - - (555) (555) Translation adjustments - (4) - - (4) At 31 December 2019 and 1 January 2020 3,067 630 62 267 4,026 </td <td></td> <td>4,948</td> <td>826</td> <td>285</td> <td>1,090</td> <td>7,149</td>		4,948	826	285	1,090	7,149
At 31 December 2019 and 1 January 2020 At 31 December 2019 and 1 January 2020 Additions - 275 5 284 564 Transfer to property, plant and equipment (Note 10) Disposal (2,919) (107) (107) Translation adjustments - 4 4 At 31 December 2020 Accumulated depreciation At 1 January 2019 (Adoption of SFRS(I) 16) Depreciation charge Transfer to property, plant and equipment (Note 10) Translation adjustments - (4) (555) Transfer to property, plant and equipment (Note 10) Translation adjustments - (4) (4) At 31 December 2019 and 1 January 2020 Acguerta - (4) At 31 December 2019 and 1 January 2020 Transfer to property, plant and equipment (Note 10) Translation adjustments - (4) (4) At 31 December 2019 and 1 January 2020 Transfer to property, plant and equipment (Note 10) Disposal (2,919) (107) (107) Disposal (2,919) (2,919) Translation adjustments - 5 5 At 31 December 2020 999 1,065 120 311 2,495 Net carrying amount At 31 December 2019 3,784 759 223 448 5,214	Additions	1,903	563	-	185	2,651
and 1 January 2020 6,851 1,389 285 715 9,240 Additions - 275 5 284 564 Transfer to property, plant and equipment (Note 10) - - - (107) (107) Disposal (2,919) - - - (2,919) Translation adjustments - 4 - - 4 At 31 December 2020 3,932 1,668 290 892 6,782 Accumulated depreciation At 1 January 2019 (Adoption of SFRS(I) 16) 2,336 305 5 660 3,306 Depreciation charge 731 329 57 162 1,279 Transfer to property, plant and equipment (Note 10) - - - (555) (555) Translation adjustments - (4) - - (4) At 31 December 2019 and 1 January 2020 3,067 630 62 267 4,026 Depreciation charge 851 430 58 151 1,490 Transfer to property, plant and equipment (Note 10)<					(560)	(560)
Transfer to property, plant and equipment (Note 10) - - - - (107) (107) Disposal (2,919) - - - (2,919) Translation adjustments - 4 - - 4 At 31 December 2020 3,932 1,668 290 892 6,782 Accumulated depreciation At 1 January 2019 (Adoption of SFRS(I) 16) 2,336 305 5 660 3,306 Depreciation charge 731 329 57 162 1,279 Transfer to property, plant and equipment (Note 10) - - - (555) (555) Translation adjustments - (4) - - (4) At 31 December 2019 and 1 January 2020 3,067 630 62 267 4,026 Depreciation charge 851 430 58 151 1,490 Transfer to property, plant and equipment (Note 10) - - - (107) (107) Disposal (2,919		6,851	1,389	285	715	9,240
Accumulated depreciation At 1 January 2019 (Adoption of SFRS(I) 16)	Additions	_	275	5	284	564
Translation adjustments - 4 - - 4 At 31 December 2020 3,932 1,668 290 892 6,782 Accumulated depreciation At 1 January 2019 (Adoption of SFRS(I) 16) 2,336 305 5 660 3,306 Depreciation charge 731 329 57 162 1,279 Transfer to property, plant and equipment (Note 10) - - - - (555) (555) Translation adjustments - (4) - - (4) At 31 December 2019 and 1 January 2020 3,067 630 62 267 4,026 Depreciation charge 851 430 58 151 1,490 Transfer to property, plant and equipment (Note 10) - - - (107) (107) Disposal (2,919) - - - (2,919) Translation adjustments - 5 - - 5 At 31 December 2020 999 1,065		_	_	_	(107)	(107)
At 31 December 2020 3,932 1,668 290 892 6,782 Accumulated depreciation At 1 January 2019 (Adoption of SFRS(I) 16) 2,336 305 5 660 3,306 Depreciation charge 731 329 57 162 1,279 Transfer to property, plant and equipment (Note 10) — — — (555) (555) Translation adjustments — (4) — — (4) At 31 December 2019 and 1 January 2020 3,067 630 62 267 4,026 Depreciation charge 851 430 58 151 1,490 Transfer to property, plant and equipment (Note 10) — — — — (107) (107) Disposal (2,919) — — — — 5 At 31 December 2020 999 1,065 120 311 2,495 Net carrying amount At 31 December 2019 3,784 759 223 448 5,214	Disposal	(2,919)	_	_	_	(2,919)
Accumulated depreciation At 1 January 2019 (Adoption of SFRS(I) 16) 2,336 305 5 660 3,306 Depreciation charge 731 329 57 162 1,279 Transfer to property, plant and equipment (Note 10) - - - - (555) (555) Translation adjustments - (4) - - (4) At 31 December 2019 and 1 January 2020 3,067 630 62 267 4,026 Depreciation charge 851 430 58 151 1,490 Transfer to property, plant and equipment (Note 10) - - - (107) (107) Disposal (2,919) - - - 5 - - 5 At 31 December 2020 999 1,065 120 311 2,495 Net carrying amount At 31 December 2019 3,784 759 223 448 5,214	Translation adjustments		4	_	_	4
At 1 January 2019 (Adoption of SFRS(I) 16) Depreciation charge 731 329 57 162 1,279 Transfer to property, plant and equipment (Note 10) (555) Translation adjustments - (4) At 31 December 2019 and 1 January 2020 3,067 630 62 267 4,026 Depreciation charge 851 430 58 151 1,490 Transfer to property, plant and equipment (Note 10) (107) Disposal (2,919) Translation adjustments - 5 At 31 December 2020 999 1,065 120 311 2,495 Net carrying amount At 31 December 2019 3,784 759 223 448 5,214	At 31 December 2020	3,932	1,668	290	892	6,782
(Adoption of SFRS(I) 16) 2,336 305 5 660 3,306 Depreciation charge 731 329 57 162 1,279 Transfer to property, plant and equipment (Note 10) — — — — (555) (555) Translation adjustments — — — — — (4) — — — — (4) At 31 December 2019 and 1 January 2020 3,067 630 62 267 4,026 Depreciation charge 851 430 58 151 1,490 Transfer to property, plant and equipment (Note 10) — — — — (107) (107) Disposal (2,919) — — — — (2,919) Translation adjustments — 5 — — 5 At 31 December 2020 999 1,065 120 311 2,495 Net carrying amount At 31 December 2019 3,784 759 223 448 5,214	Accumulated depreciation					
Transfer to property, plant and equipment (Note 10) - - - - (555) (555) Translation adjustments - (4) - - (4) At 31 December 2019 and 1 January 2020 3,067 630 62 267 4,026 Depreciation charge 851 430 58 151 1,490 Transfer to property, plant and equipment (Note 10) - - - (107) (107) Disposal (2,919) - - - (2,919) Translation adjustments - 5 - - 5 At 31 December 2020 999 1,065 120 311 2,495 Net carrying amount At 31 December 2019 3,784 759 223 448 5,214		2,336	305	5	660	3,306
and equipment (Note 10) - - - (555) (555) Translation adjustments - (4) - - (4) At 31 December 2019 and 1 January 2020 3,067 630 62 267 4,026 Depreciation charge 851 430 58 151 1,490 Transfer to property, plant and equipment (Note 10) - - - (107) (107) Disposal (2,919) - - - - (2,919) Translation adjustments - 5 - - 5 At 31 December 2020 999 1,065 120 311 2,495 Net carrying amount At 31 December 2019 3,784 759 223 448 5,214	Depreciation charge	731	329	57	162	1,279
At 31 December 2019 and 1 January 2020 3,067 630 62 267 4,026 Depreciation charge 851 430 58 151 1,490 Transfer to property, plant and equipment (Note 10) - - - (107) (107) Disposal (2,919) - - - (2,919) Translation adjustments - 5 - - 5 At 31 December 2020 999 1,065 120 311 2,495 Net carrying amount At 31 December 2019 3,784 759 223 448 5,214		_	_	_	(555)	(555)
and 1 January 2020 3,067 630 62 267 4,026 Depreciation charge 851 430 58 151 1,490 Transfer to property, plant and equipment (Note 10) - - - - (107) (107) Disposal (2,919) - - - - (2,919) Translation adjustments - 5 - - 5 At 31 December 2020 999 1,065 120 311 2,495 Net carrying amount At 31 December 2019 3,784 759 223 448 5,214	Translation adjustments		(4)	_	_	(4)
Transfer to property, plant and equipment (Note 10) - - - (107) (107) Disposal (2,919) - - - - (2,919) Translation adjustments - 5 - - 5 At 31 December 2020 999 1,065 120 311 2,495 Net carrying amount At 31 December 2019 3,784 759 223 448 5,214		3,067	630	62	267	4,026
and equipment (Note 10) - - - (107) (107) Disposal (2,919) - - - (2,919) Translation adjustments - 5 - - 5 At 31 December 2020 999 1,065 120 311 2,495 Net carrying amount At 31 December 2019 3,784 759 223 448 5,214	Depreciation charge	851	430	58	151	1,490
Translation adjustments - 5 - - 5 At 31 December 2020 999 1,065 120 311 2,495 Net carrying amount At 31 December 2019 3,784 759 223 448 5,214	Transfer to property, plant and equipment (Note 10)	_	_	_	(107)	(107)
At 31 December 2020 999 1,065 120 311 2,495 Net carrying amount At 31 December 2019 3,784 759 223 448 5,214	Disposal	(2,919)	_	_	_	(2,919)
Net carrying amount At 31 December 2019 3,784 759 223 448 5,214	Translation adjustments		5	_	_	5
At 31 December 2019 3,784 759 223 448 5,214	At 31 December 2020	999	1,065	120	311	2,495
	Net carrying amount					
At 31 December 2020 2,933 603 170 581 4,287	At 31 December 2019	3,784	759	223	448	5,214
	At 31 December 2020	2,933	603	170	581	4,287

11. LEASES (CONT'D)

As lessee (cont'd)

(a) Carrying amounts of right-of-use assets (cont'd)

Company	Leasehold land
	\$'000
Cost	
At 1 January 2019 (Adoption of SFRS(I) 16)	4,948
Addition	152
At 31 December 2019 and 1 January 2020	5,100
Disposal	(2,919)
At 31 December 2020	2,181
Accumulated depreciation	
At 1 January 2019 (Adoption of SFRS(I) 16)	2,336
Depreciation charge	585
At 31 December 2019 and 1 January 2020	2,921
Depreciation charge	274
Disposal	(2,919)
At 31 December 2020	276
Net carrying amount	
At 31 December 2019	2,179
At 31 December 2020	1,905

(b) Lease liabilities

	Group		Com	pany
	2020 2019		2020	2019
	\$'000	\$'000	\$'000	\$'000
Current	1,101	1,360	25	224
Non-current	3,252	3,865	2,041	2,066
	4,353	5,225	2,066	2,290

11. LEASES (CONT'D)

As lessee (cont'd)

(b) Lease liabilities (cont'd)

Reconciliation of liabilities arising from financing activities

A reconciliation of liabilities arising from financing activities is as follows:

			No			
Group	2019	Cash flows	Accretion of interest	New leases	Other	2020
	\$'000	\$'000	\$'000	\$'000	\$'000	\$'000
Lease liabilities						
- Current	1,360	(1,671)	235	564	613	1,101
- Non-current	3,865				(613)	3,252
	5,225	(1,671)	235	564	_	4,353

			No			
Group	2018	Cash flows	Accretion of interest	Adoption of SFRS(I) 16	New leases	2019
	\$'000	\$'000	\$'000	\$'000	\$'000	\$'000
Lease liabilities						
- Current	_	(1,158)	221	767	1,530	1,360
- Non-current		_		2,949	916	3,865
		(1,158)	221	3,716	2,446	5,225

The 'other' column relates to reclassification of non-current portion of lease liabilities due to passage of time.

The maturity analysis of lease liabilities is disclosed in Note 33(b).

(c) Amounts recognised in consolidated statement of comprehensive income

	2020	2019
	\$'000	\$'000
Depreciation of right-of-use assets	1,490	1,279
Interest expense on lease liabilities (Note 6)	235	221
Lease expense not capitalised in lease liabilities:		
Expenses relating to short-term leases (included in cost of sales and other operating expenses)	5,141	2,335
Expenses relating to leases of low value assets (included in administrative and other expenses)	17	14

11. LEASES (CONT'D)

As lessee (cont'd)

(d) Total cash outflow

The Group had total cash outflows for leases of \$1,671,000 in 2020 (2019: \$1,158,000). The Group also had non-cash additions to right-of-use assets and lease liabilities of \$564,000 (2019: \$2,651,000) and \$564,000 (2019: \$2,446,000) respectively during the financial year ended 31 December 2020.

(e) Extension options

The Group has several lease contracts that include extension options. These options are negotiated by management to provide flexibility in managing the leased-asset portfolio and align with the Group's business needs. Management exercises significant judgement in determining whether these extension options are reasonably certain to be exercised.

(f) Variable lease payments that depend on an index or rate

The Group has several lease contracts that contain variable lease payments arising from rent adjustments by Jurong Town Corporation ("JTC"). The rent will be revised to the prevailing JTC's posted rates with a 5.5% escalation cap annually.

As lessor

The Group has entered into various non-cancellable lease commitments in respect of office premises and solar leasing projects for a period of up to 25 years. The leases have varying terms and renewal rights.

Operating lease income recognised in profit or loss during the year amounted to \$1,596,000 (2019: \$1,660,000).

Future minimum lease receivable under non-cancellable operating leases at the end of the reporting period are as follows:

	Group		Company	
	2020	2019	2020	2019
	\$'000	\$'000	\$'000	\$'000
Not later than one year	1,351	1,543	89	172
Later than one year but not later than five years	4,388	5,262	_	85
Later than five years	11,683	14,727	_	
	17,422	21,532	89	257

12. INVESTMENTS IN SUBSIDIARIES

	Company		
	2020	2019	
	\$'000	\$'000	
Unquoted shares, at cost *	95,447	94,504	
Additional investment	1,625	943	
	97,072	95,447	
Impairment losses	(43,140)	(39,890)	
Carrying amount	53,932	55,557	

^{*} Includes \$109,000 which arose from performance shares of the Company granted in 2011 under the BBR Share Plan to the employees of the subsidiaries, for which the share based compensation expense had not been charged to the respective subsidiaries.

(a) Composition of the Group

Details of subsidiaries at the end of the financial year are as follows:

Name of company	Proportion of ownership interest		Country of incorporation	Cost of investment		Principal activities
	2020	2019		2020	2019	
	%	%		\$'000	\$'000	
Held by the Company	,					
BBR Construction Systems Pte. Ltd. ⁽¹⁾	100	100	Singapore	55,012	55,012	Structural engineering and design and build services
BBR Construction Systems (M) Sdn. Bhd. ⁽²⁾	100	100	Malaysia	5,908	5,908	Structural engineering and design and build services and investment holding
BBR Development Pte. Ltd. ⁽¹⁾	100	100	Singapore	1,000	1,000	Property development and investment holding
BBR Piling Pte. Ltd. (1)	100	100	Singapore	5,450	3,825	Bored piling works
Singapore Engineering & Construction Pte. Ltd. ⁽¹⁾ (Formerly known as Singapore Piling & Civil Engineering Private Limited)	100	100	Singapore	26,112	26,112	General building, civil and structural engineering, renovation and retro-fitting and investment holding
BBR Greentech Pte. Ltd. ⁽¹⁾	100	100	Singapore	950	950	System integration and distribution of renewable energy

12. INVESTMENTS IN SUBSIDIARIES (CONT'D)

(a) Composition of the Group (cont'd)

Name of company	Propo of own inte	ership	Country of incorpora-tion		t of tment	Principal activities
	2020	2019		2020	2019	
	%	%		\$'000	\$'000	
Held by the Company	(cont'd)					
Moderna Homes Pte. Ltd. ⁽¹⁾	100	100	Singapore	1,949	1,949	Design and assembly of prefabricated buildings
Siam-BBR Co., Ltd ⁽³⁾	100	100	Thailand	432	432	Dormant
Siam BBR Systems Co., Ltd ⁽⁴⁾	49*	49*	Thailand	133	133	Structural engineering and design and build services
Moderna Homes (HK) Limited ⁽⁵⁾	100	100	Hong Kong	17	17	Design and assembly of prefabricated buildings
			,	96,963	95,338	

Name of company	Proposition of own inte	ership	Country of incorporation	Principal activities
Held by Singapore Engineering	& Const	ruction Pt	te. Ltd.	
Singa Development Pte. Ltd. (1)	100	100	Singapore	Building contractors, project and contract managers for all kinds of building and civil engineering works
Held by BBR Construction Syst	ems (M)	Sdn. Bh	d.	
Strengthened Soil Wall (M) Sdn. Bhd. ⁽²⁾ (Formerly known as SP Piling Sdn. Bhd.)	100	100	Malaysia	Building contractor
Held by BBR Development Pte	. Ltd.			
BBR Property Pte. Ltd. (1)	100	100	Singapore	Investment holding
BBR Kovan Pte. Ltd. (1)	100	100	Singapore	Property development
Alika Properties Pte. Ltd. (1)	62	62	Singapore	Property development

12. INVESTMENTS IN SUBSIDIARIES (CONT'D)

(a) Composition of the Group (cont'd)

Name of company	of owr	ortion nership rest	Country of incorporation	Principal activities
	2020	2019		
	%	%		
Held by Moderna Homes Pte.	Ltd.			
BBR Modular Construction Sdn. Bhd. ⁽²⁾	100	100	Malaysia	Assembly of prefabricated buildings
Held by BBR Greentech Pte. L	.td.			
Angels Medical Private Limited ⁽⁵⁾	100	100	Singapore	Provision of healthcare products and services

- ⁽¹⁾ Audited by Ernst & Young LLP, Singapore.
- Audited by member firms of EY Global in the respective countries.
- (3) Audited by Audit Wise Co., Ltd.
- (4) Audited by Samnakngan Professional Management Co.,Ltd.
- (5) Not required to be audited.
- Notwithstanding that the Group holds less than 50% of the voting power in the Company, the Group controls the Company by virtue of its representation of the board of the Company or through its participation in business/policy-making processes in the Company.

(b) Impairment losses on investments in subsidiaries

Analysis of impairment losses on investments in subsidiaries are as follows:

	Company		
	2020	2019	
	\$'000	\$'000	
At 1 January	39,890	36,390	
Charge to profit or loss	3,250	3,500	
At 31 December	43,140	39,890	

An impairment loss of \$3,250,000 (2019: \$3,500,000) was charged to profit or loss subsequent to an assessment performed on recoverable amount of the investments in subsidiaries at the end of the financial year.

The recoverable amounts of the subsidiaries have been determined based on value-in-use calculations using the cash flow projections from financial budgets approved by the management. The impairment loss was derived based on cash flow projections for potential contracts and forecasted growth of the subsidiaries, pre-tax discount rate of 9.0% (2019: 8.5%) and a terminal growth rate of 0% (2019: 0%).

12. INVESTMENTS IN SUBSIDIARIES (CONT'D)

(c) Interest in subsidiaries with material non-controlling interests ("NCI")

The Group has the following subsidiary that have NCI that are material to the Group:

Name of subsidiary	Principal place of business	Proportion of ownership interest held by NCI	Loss allocated to NCI during the reporting period	Accumulated NCI at the end of reporting period
			\$'000	\$'000
31 December 2020				
Alika Properties Pte. Ltd.	Singapore	38%	(2,363)	(5,177)
31 December 2019				
Alika Properties Pte. Ltd.	Singapore	38%	(1,562)	(2,814)

Summarised financial information about subsidiary with material NCI

Summarised financial information including consolidation adjustments but before intercompany eliminations of subsidiaries with material NCI are as follows:

Summarised statement of financial position 181,094 126,199 Current assets 181,094 126,199 Current liabilities (12,935) (3,037) Net current assets 168,159 123,162 Non-current liabilities (184,882) (130,567) Net liabilities (13,623) (7,405) Summarised statement of comprehensive income 2,583 - Loss before taxation (9,318) (4,111) Income tax credit 3,100 - Loss for the year (6,218) (4,111) Other comprehensive income for the year - - Total comprehensive income for the year (6,218) (4,111) Other summarised information Net cash flows used in operating activities (43,363) (17,493) Net cash inflows generated from financing activities 55,520 18,112		Alika Pro Pte.	
Summarised statement of financial position Current assets 181,094 126,199 Current liabilities (12,935) (3,037) Net current assets 168,159 123,162 Non-current asset 3,100 - Non-current liabilities (184,882) (130,567) Net liabilities (13,623) (7,405) Summarised statement of comprehensive income Revenue 2,583 - Loss before taxation (9,318) (4,111) Income tax credit 3,100 - Loss for the year (6,218) (4,111) Other comprehensive income for the year - - Total comprehensive income for the year (6,218) (4,111) Other summarised information Net cash flows used in operating activities (43,363) (17,493)		2020	2019
Current assets 181,094 126,199 Current liabilities (12,935) (3,037) Net current assets 168,159 123,162 Non-current asset 3,100 - Non-current liabilities (184,882) (130,567) Net liabilities (13,623) (7,405) Summarised statement of comprehensive income 2,583 - Revenue 2,583 - Loss before taxation (9,318) (4,111) Income tax credit 3,100 - Loss for the year (6,218) (4,111) Other comprehensive income for the year - - Total comprehensive income for the year (6,218) (4,111) Other summarised information (43,363) (17,493)		\$'000	\$'000
Current liabilities (12,935) (3,037) Net current assets 168,159 123,162 Non-current asset 3,100 - Non-current liabilities (184,882) (130,567) Net liabilities (13,623) (7,405) Summarised statement of comprehensive income 2,583 - Loss before taxation (9,318) (4,111) Income tax credit 3,100 - Loss for the year (6,218) (4,111) Other comprehensive income for the year - - Total comprehensive income for the year (6,218) (4,111) Other summarised information Net cash flows used in operating activities (43,363) (17,493)	Summarised statement of financial position		
Net current assets 168,159 123,162	Current assets	181,094	126,199
Non-current asset 3,100 - Non-current liabilities (184,882) (130,567) Net liabilities (13,623) (7,405) Summarised statement of comprehensive income Revenue 2,583 - Loss before taxation (9,318) (4,111) Income tax credit 3,100 - Loss for the year (6,218) (4,111) Other comprehensive income for the year - Total comprehensive income for the year (6,218) (4,111) Other summarised information Net cash flows used in operating activities (43,363) (17,493)	Current liabilities	(12,935)	(3,037)
Non-current liabilities (184,882) (130,567) Net liabilities (13,623) (7,405) Summarised statement of comprehensive income Revenue 2,583 - Loss before taxation (9,318) (4,111) Income tax credit 3,100 - Loss for the year (6,218) (4,111) Other comprehensive income for the year - - Total comprehensive income for the year (6,218) (4,111) Other summarised information Net cash flows used in operating activities (43,363) (17,493)	Net current assets	168,159	123,162
Non-current liabilities (184,882) (130,567) Net liabilities (13,623) (7,405) Summarised statement of comprehensive income Revenue 2,583 - Loss before taxation (9,318) (4,111) Income tax credit 3,100 - Loss for the year (6,218) (4,111) Other comprehensive income for the year - - Total comprehensive income for the year (6,218) (4,111) Other summarised information Net cash flows used in operating activities (43,363) (17,493)			
Net liabilities (13,623) (7,405) Summarised statement of comprehensive income 2,583 - Revenue 2,583 - Loss before taxation (9,318) (4,111) Income tax credit 3,100 - Loss for the year (6,218) (4,111) Other comprehensive income for the year - - Total comprehensive income for the year (6,218) (4,111) Other summarised information Net cash flows used in operating activities (43,363) (17,493)	Non-current asset	3,100	_
Summarised statement of comprehensive income Revenue 2,583 - Loss before taxation (9,318) (4,111) Income tax credit 3,100 - Loss for the year (6,218) (4,111) Other comprehensive income for the year - - Total comprehensive income for the year (6,218) (4,111) Other summarised information Net cash flows used in operating activities (43,363) (17,493)	Non-current liabilities	(184,882)	(130,567)
Revenue 2,583 - Loss before taxation (9,318) (4,111) Income tax credit 3,100 - Loss for the year (6,218) (4,111) Other comprehensive income for the year - - Total comprehensive income for the year (6,218) (4,111) Other summarised information Net cash flows used in operating activities (43,363) (17,493)	Net liabilities	(13,623)	(7,405)
Loss before taxation (9,318) (4,111) Income tax credit 3,100 - Loss for the year (6,218) (4,111) Other comprehensive income for the year Total comprehensive income for the year (6,218) (4,111) Other summarised information Net cash flows used in operating activities (43,363) (17,493)	Summarised statement of comprehensive income		
Income tax credit Loss for the year Other comprehensive income for the year Total comprehensive income for the year Other summarised information Net cash flows used in operating activities 3,100 - (6,218) (4,111) (4,111) (43,363) (17,493)	Revenue	2,583	_
Loss for the year (6,218) (4,111) Other comprehensive income for the year — — Total comprehensive income for the year (6,218) (4,111) Other summarised information Net cash flows used in operating activities (43,363) (17,493)	Loss before taxation	(9,318)	(4,111)
Other comprehensive income for the year — — Total comprehensive income for the year (6,218) (4,111) Other summarised information Net cash flows used in operating activities (43,363) (17,493)	Income tax credit	3,100	
Total comprehensive income for the year (6,218) (4,111) Other summarised information Net cash flows used in operating activities (43,363) (17,493)	Loss for the year	(6,218)	(4,111)
Other summarised information Net cash flows used in operating activities (43,363) (17,493)	Other comprehensive income for the year		
Net cash flows used in operating activities (43,363) (17,493)	Total comprehensive income for the year	(6,218)	(4,111)
	Other summarised information		
Net cash inflows generated from financing activities 55,520 18,112	Net cash flows used in operating activities	(43,363)	(17,493)
	Net cash inflows generated from financing activities	55,520	18,112

13. INVESTMENTS IN JOINT VENTURES

	Group		
	2020	2019	
	\$'000	\$'000	
Unquoted shares, at cost	324	250	
Share of post-acquisition reserves	9,266	10,181	
Carrying amount	9,590	10,431	

Details of joint ventures at the end of the financial year are as follows:

Name of company	owne	tion of ership rest	Country of incorporation	Principal activities
	2020	2019		
	%	%		
Held by Singapore Engineering & Co	nstructio	on Pte. L	td.	
Singapore Piling – Shincon JV (1)	51	51	Singapore	Design and construction of covered linkways
Singapore E&C – Shincon JV ⁽¹⁾	50	50	Singapore	Provision of civil engineering and infrastructure works
Held by BBR Property Pte. Ltd.				
Northern Development Pte. Ltd. (2)	50	50	Singapore	Investment holding for property development
Held by Northern Development Pte.	Ltd.			
NorthernOne Development Pte. Ltd.	50.1	50.1	Singapore	Investment holding for property development
Held by NorthernOne Development	Pte. Ltd.			
Northern Resi Pte. Ltd. (2)	100	100	Singapore	Residential property development
Northern Retail Pte. Ltd. (2)	100	100	Singapore	Commercial property development
Wisteria Mall Management Pte. Ltd. (2)	50	50	Singapore	Property management services
Held by BBR Construction Systems (M) Sdn. E	3hd.		
Global Eco BBR Joint Venture Sdn. Bhd. ⁽³⁾⁽⁴⁾	30	30	Malaysia	Construction of bridges including elevated highways

(2)

(3)

An unincorporated partnership
Audited by Ernst & Young LLP, Singapore
Audited by member firms of EY Global in the respective countries.
During the financial year ended 31 December 2019, Global Eco BBR Joint Venture Sdn. Bhd. was set up for the purpose of upgrading of Sg. Bintangor Bridge with Jabatan Kerja Raya Sarawak. During the current financial year, BBR Construction Systems (M) Sdn. Bhd. increased its capital contribution in the joint venture for a consideration of \$74,000.

13. INVESTMENTS IN JOINT VENTURES (CONT'D)

The summarised financial information in respect of the significant joint venture, based on its SFRS(I) financial statements, and the reconciliation with the carrying amount of the investments in the consolidated financial statements are as follows:

	NorthernOne I Pte. Ltd. and it	
	2020	2019
	\$'000	\$'000
Summarised statement of financial position		
Cash and cash equivalents	13,458	18,252
Current assets (other than cash and cash equivalents)	15,170	15,470
Non-current assets	226,623	227,227
Total assets	255,251	260,949
Current liabilities	180,749	16,303
Non-current liabilities	36,677	202,608
Total liabilities	217,426	218,911
Net assets	37,825	42,038
Proportion of the Group's ownership	25.05%	25.05%
Carrying amount of the investment	9,475	10,531
Carrying amount of other joint ventures	115	(100)
Carrying amount of investments in joint ventures	9,590	10,431
Summarised statement of comprehensive income		
Revenue	7,475	9,058
Cost of sales	(2,207)	(2,521)
Other income	166	368
Operating expenses	(473)	(638)
Interest income	77	232
Interest expense	(5,164)	(6,623)
Fair value loss on investment property	(124)	(817)
Share of results of a joint venture	4	4
Loss before taxation	(246)	(937)
Income tax credit/(expense)	14	(648)
Loss after tax for the year, representing total comprehensive income	(232)	(1,585)
Proportion of the Group's ownership	25.05%	25.05%
Group's share of loss for the year, representing the Group's share of total comprehensive income for the year	(58)	(397)
Group's share of profit of other joint ventures, representing the Group's share of total comprehensive income for the year	206	259
Group's share of profit/(loss) of joint ventures, representing the Group's share of total comprehensive income for the year	148	(138)

Distribution of profits of \$1,063,000 (2019: \$271,000) were received from joint ventures during the financial year ended 31 December 2020.

14. INVESTMENTS IN ASSOCIATES

	Gro	Group		pany
	2020	2019	2020	2019
	\$'000	\$'000	\$'000	\$'000
Lakehomes Pte. Ltd.	57	694	_	_
Other associates	1,018	1,055	260	260
	1,075	1,749	260	260

Details of associates at the end of the financial year are as follows:

Name of company	owne	rtion of ership erest	Country of incorporation	Principal activities
	2020	2019		
	%	%		
Held by the Company				
BBR Philippines Corporation (1)	40	40	Philippines	Structural engineering
Held by BBR Development Pte. Ltd.				
Lakehomes Pte. Ltd. (2)	35	35	Singapore	Property development
Trendsteq Pte. Ltd. (2)	40	40	Singapore	Consultancy services

Not required to be audited

The summarised financial information of the significant associate, based on its SFRS(I) financial statements, and the reconciliation with the carrying amount of the investment in the consolidated financial statements are as follows:

	Lakehomes	Pte. Ltd.
	2020	2019
	\$'000	\$'000
Summarised statement of financial position		
Current assets, representing total assets	936	3,262
Current liabilities, representing total liabilities	(772)	(1,280)
Net assets	164	1,982
Proportion of the Group's ownership	35.0%	35.0%
Group's share of net assets, representing carrying amount of significant associate	57	694
Carrying amount of other associates	1,018	1,055
Carrying amount of the investments in associates	1,075	1,749
Summarised statement of comprehensive income		
Revenue	1,374	(1,102)
Operating expenses	(124)	(105)
Profit after tax for the year, representing total comprehensive income	182	777
Group's share of profit	63	272
Group's share of profit of other associates, representing the Group's share of total comprehensive income of other associates	26	72
Group's share of profit of associates for the year, representing the Group's share of total comprehensive income for the year	89	344

The Group has received \$350,000 (2019: Nil) and \$350,000 (2019: \$1,050,000) from the return of share capital and dividends from Lakehomes Pte. Ltd. respectively during the financial year ended 31 December 2020.

Audited by Ernst & Young LLP, Singapore

15. INVESTMENT SECURITIES

	Group		
	2020	2019	
	\$'000	\$'000	
At fair value through profit or loss			
- Unquoted equity securities	_	_	
- Quoted equity securities	8	8	
	8	8	

Unquoted equity securities relate to the following:

- (i) 33.3% (2019: 33.3%) equity interest in a Korean incorporated company, whose principal activities are those of the construction, operation and collection of tolls for expressway. This company was formed pursuant to a joint venture agreement between Singapore Engineering & Construction Pte. Ltd. ("Singapore Engineering"), a wholly-owned subsidiary of the Company, and two other consortium parties. As the Group does not exercise any significant influence over the financial and operating policy decisions of this Korean company, the equity interest has been accounted for as financial assets at fair value through profit or loss. In prior years, the Group recognised an impairment loss of \$2,981,000.
- (ii) 1% (2019: 1%) equity interest held via Singapore Engineering in Takenaka-Singapore Piling JV, an unincorporated and fully integrated jointly controlled entity in Singapore to undertake restoration works to the former Supreme Court and City Hall buildings. In prior years, the Group recognised an impairment loss of \$1,000,000.

Quoted equity securities relate to ordinary shares listed on Bursa Malaysia.

16. DEFERRED TAX

Deferred tax as at 31 December relates to the following:

	Group			
	Consolidated statement of financial position		ment of statem	
	2020	2019	2020	2019
	\$'000	\$'000	\$'000	\$'000
Deferred tax assets				
Unutilised tax losses	3,100	_	(3,100)	
Deferred tax liabilities				
Differences in depreciation for tax purposes	(241)	(315)	(74)	(78)
Deferred income tax credit (Note 8)			(3,174)	(78)

17. TRADE RECEIVABLES

	Group		Comp	any	
	2020	2019	2020	2019	
	\$'000	\$'000	\$'000	\$'000	
Contract receivables					
- External parties	44,756	21,221	_	_	
 Less: Allowance for expected credit losses 	(6,114)	(2,854)	_	_	
Goods and services tax receivable	3,475	492	28	_	
Total trade receivables	42,117	18,859	28	_	
Less:					
- Goods and services tax receivable	(3,475)	(492)	(28)	_	
Add:					
- Loans to a joint venture (Note 18)	8,643	8,530	_	_	
- Amounts due from subsidiaries (Note 19)	_	_	6,089	6,909	
 Other receivables, excluding prepayments (Note 22) 	6,302	2,018	142	90	
- Pledged deposits (Note 24)	4,267	4,833	_	_	
- Cash and cash equivalents (Note 24)	53,566	48,964	1,901	482	
Total financial assets carried at amortised cost	111,420	82,712	8,132	7,481	

Trade receivables are non-interest bearing, unsecured and are generally on 30 to 90 days' terms. They are recognised at their original invoice amounts which represents their fair values on initial recognition.

Expected credit losses

The movement in allowance for expected credit losses of trade receivables and contract assets computed based on lifetime ECL are as follows:

	Gro	Group		
	Trade receivables	Contract assets		
	\$'000	\$'000		
At 1 January 2019	1,285	580		
Charge for the year	1,572	3,401		
Exchange differences	(3)	(1)		
At 31 December 2019 and 1 January 2020	2,854	3,980		
Charge for the year	3,261	1,959		
Exchange differences	(1)	1		
At 31 December 2020	6,114	5,940		

17. TRADE RECEIVABLES (CONT'D)

Trade receivables and payables subject to offsetting arrangements

The Group's trade receivables and trade payables in the statement of financial position as at 31 December that can be subject to offsetting arrangements are as follows:

	Note	Gross carrying amounts	Gross amounts offset	Net amounts
		\$'000	\$'000	\$'000
2020				
Trade receivables - third party	а	2,987	(45)	2,942
Trade payables	b	2,367	(1,291)	1,076
2019				
Trade receivables - third party	а	1,887	(444)	1,443
Trade payables	b _	2,705	(1,020)	1,685

- (a) The Group purchases construction raw materials from its customer for project purposes. The customer has an arrangement to settle the net amounts payable to the Group on a 60 days' term basis.
- (b) Suppliers are back charged for work performed on their behalf and purchased construction raw materials from the Group via a customer for project purposes. The Group has an arrangement to settle the net amounts payable to these suppliers on a 30 to 60 days' term basis.

18. LOANS TO A JOINT VENTURE

Loans to a joint venture of the Group, Northern Development Pte. Ltd., are non-trade, unsecured, interest bearing at an average interest rate of 1.6% (2019: 2.6%) per annum and are to be settled in cash. The purposes of the loans are to partially finance the land acquisition, development charges and construction costs of a property development project. The loans are not expected to be repaid within 12 months from the end of the reporting period.

There is no allowance for doubtful debts arising from these outstanding balances as the expected credit loss is not material.

19. AMOUNTS DUE FROM/(TO) SUBSIDIARIES

	Company			
	2020		2020 201	2019
	\$'000	\$'000		
Amounts due from subsidiaries	12,973	11,933		
Less: Allowance for expected credit losses	(6,884) (5,0			
	6,089	6,909		
Amounts due to subsidiaries	(9,113)	(5,955)		

The amounts due from/(to) subsidiaries are non-trade related, unsecured, non-interest bearing, repayable on demand and are to be settled in cash, except for \$2,172,000 (2019: \$799,000) of amounts due from subsidiaries that bear interest ranging from 5.4% to 6.7% (2019: 5.4% to 6.7%) per annum and \$3,400,000 (2019: \$3,400,000) of amounts due to subsidiaries that bear interest at an average interest rate of 3.0% (2019: 3.5%) per annum.

Expected credit losses

The movement in allowance for expected credit losses of amounts due from subsidiaries computed based on lifetime ECL is as follows:

	Company		
	2020	2019	
	\$'000	\$'000	
At 1 January	5,024	4,294	
Charge for the year	3,660	730	
Write back for the year	(1,800)		
At 31 December	6,884	5,024	

20. DEVELOPMENT PROPERTIES

	Group		
	2020	2019	
	\$'000	\$'000	
Development costs	77,074	120,053	

Assets pledged as security

The freehold land under development has been pledged as security for a bank loan (Note 27).

Capitalisation of borrowing costs

The interest on bank borrowings and loans from external shareholders capitalised in the current financial year amounted to \$980,000 (2019: Nil). The rates used to determine the amount of borrowing costs eligible for capitalisation ranged from 1.3% to 2.7% (2019: Nil) per annum. Interest ceases to be capitalised when the development properties are ready for their intended sale.

20. DEVELOPMENT PROPERTIES (CONT'D)

Details of the Group's development properties are as follows:

Description and location	Tenure	Site area (square metres)		Stage of development/ expected completion date	of owr	ortion nership rest
		2020	2019		2020	2019
					%	%
Proposed development of a 20-storey mixed development (The LINQ @ Beauty World) located at 118 Upper Bukit Timah Road	Freehold	4,251	2,868	Construction stage and expected to obtain TOP in FY2025	62	62

Following the acquisition of a mixed-use development known as the Goh & Goh Building ("G&G") on 21 September 2017, it was proposed by Urban Redevelopment Authority to realign the G&G site through a land exchange of a land lot within the G&G site and an alienation of state land lots to the Group. The land exercise which resulted in an enlarged land parcel of a more regular shape, was completed in April 2020.

21. PROPERTIES HELD FOR SALE AND INVENTORIES

	Group	
	2020	2019
	\$'000	\$'000
Statement of financial position		
Properties held for sale, at lower of cost and net realisable value	1,598	666
Construction materials, at lower of cost and net realisable value	3,747	7,031
Statement of comprehensive income		
Inventories recognised as expenses in cost of sales (Note 7)	31,235	37,313
Write-back for inventories obsolescence (Note 7)	(27)	(11)
Impairment loss/(write-back) on properties held for sale (Note 7)	173	(302)

22. OTHER RECEIVABLES

	Group		Group Co		Com	pany
	2020	2019	2020	2019		
	\$'000	\$'000	\$'000	\$'000		
Deposits	3,898	968	12	14		
Grant receivable	1,197	_	28	_		
Prepayments	445	1,936	_	_		
Rental receivables	_	18	_	18		
Amounts due from associates	696	340	56	15		
Other receivables	635	816	46	43		
	6,871	4,078	142	90		
Less: Allowance for expected credit losses	(124)	(124)	_			
	6,747	3,954	142	90		

Grant receivable relates to a grant provided by the Singapore Government for wages paid to local employees under the Jobs Support Scheme.

22. OTHER RECEIVABLES (CONT'D)

Amounts due from associates are non-trade, unsecured, non-interest bearing, repayable on demand and are to be settled in cash.

Expected credit losses

The movement in allowance for expected credit losses of other receivables computed based on lifetime ECL is as follows:

	Group		
	2020	2019	
	\$'000	\$'000	
At 1 January	124	124	
Charge for the year			
At 31 December	124	124	

23. DERIVATIVES

	Group					
		2020			2019	
	Contract/ Notional amount	Assets	Liabilities	Contract/ Notional amount	Assets	Liabilities
	\$'000	\$'000	\$'000	\$'000	\$'000	\$'000
Current:						
Interest rate swap	65,000	-	(1,431)	_	_	-
Non-current:						
Interest rate swap		_		65,000	_	(1,206)
Total derivatives		-	(1,431)		_	(1,206)
Add:						
- Investment securities (Note 15)		8			8	
Total financial assets/(liabilities) carried at fair value through profit or loss		8	(1,431)		8	(1,206)

The interest rate swap receives floating interest equal to Singapore Swap Offer Rate and pays a fixed rate of interest of 2.35% per annum and matures on 23 November 2021.

The Group does not apply hedge accounting.

24. CASH AND BANK BALANCES

	Group		Company	
	2020	2019	2020	2019
	\$'000	\$'000	\$'000	\$'000
Cash at bank and on hand	42,173	13,039	1,901	482
Fixed deposits	15,660	40,758	_	
	57,833	53,797	1,901	482

Fixed deposits are mainly short-term deposits made for varying periods of varying terms, and bear interest ranging from 0.1% to 3.0% (2019: from 0.3% to 4.0%) per annum.

As at 31 December 2020, the Group's cash at bank of \$2,026,000 (2019: \$198,000) are denominated in United States Dollar.

For the purpose of the consolidated statement of cash flows, cash and cash equivalents comprise the following at the end of the reporting period:

	Group	
	2020	2019
	\$'000	\$'000
Cash at bank and on hand	42,173	13,039
Fixed deposits	15,660	40,758
	57,833	53,797
Less: Deposits pledged with financial institutions	(4,267)	(4,833)
Cash and cash equivalents	53,566	48,964

Pledged fixed deposits include \$4,267,000 (2019: \$4,833,000) placed as security for banking facilities granted to subsidiaries by various banks.

Included in cash and cash equivalents are amounts of \$14,748,000 (2019: Nil) maintained in project accounts, withdrawals from which are restricted to payments for expenditure incurred on the Group's property development project.

25. TRADE AND OTHER PAYABLES

	Group		Company	
	2020	2019	2020	2019
	\$'000	\$'000	\$'000	\$'000
Non-current:				
Retention payables	3,118	2,066	_	
Current:				
Trade payables	39,165	32,619	7	32
Retention payables	3,767	4,814	_	_
Other payables	1,406	1,289	86	95
Goods and services tax payable	733	449	-	89
	45,071	39,171	93	216
Total trade and other payables	48,189	41,237	93	216
Less:				
- Goods and services tax payable	(733)	(449)	_	(89)
Add:				
- Amounts due to subsidiaries (Note 19)	_	_	9,113	5,955
- Other liabilities, excluding deferred grant income (Note 26)	11,920	3,576	964	1,613
- Lease liabilities (Note 11)	4,353	5,225	2,066	2,290
- Loans and borrowings (Note 27)	152,445	113,428	8,769	9,244
Total financial liabilities carried at amortised cost	216,174	163,017	21,005	19,229

Retention payables

Retention payables to external parties are non-interest bearing, unsecured and relate to construction contracts. Retention payables are classified as current or non-current based on the contractual terms of the respective construction contracts.

Trade payables

Trade payables to external parties are non-interest bearing and are generally on 30 to 90 days' terms.

Included in trade payables are the following amounts denominated in foreign currencies at 31 December:

	Gro	oup
	2020	2019
	\$'000	\$'000
Chinese Renminbi	95	_
Euro	9	_
United States Dollar	37	682

26. DEFERRED INCOME AND OTHER LIABILITIES

	Group		Comp	oany
	2020	2019	2020	2019
	\$'000	\$'000	\$'000	\$'000
Deferred income:				
Non-current	2,690	2,779	_	_
Current	187	180	-	
	2,877	2,959	-	
Other liabilities:				
Accrued operating expenses	8,566	2,597	596	1,394
Accrued staff costs	1,396	151	300	151
Deposits	1,364	353	27	27
Sundry creditors	594	475	41	41
Deferred grant income relating to the Jobs Support Scheme	1,697	_	51	
	13,617	3,576	1,015	1,613

Deferred income of \$2,877,000 (2019: \$2,959,000) was in relation to an upfront payment received from a lessee, which will be amortised over the duration of 20 years in accordance with the solar leasing contract.

27. LOANS AND BORROWINGS

	Group		Company	
	2020	2019	2020	2019
	\$'000	\$'000	\$'000	\$'000
Non-current:				
Long term borrowings (secured)	120,489	90,508	8,307	8,767
Loans from non-controlling interests	27,626	18,506	_	_
_	148,115	109,014	8,307	8,767
Current:				
Short term borrowings (unsecured)	2,789	2,833	_	-
Current portion of long term borrowings (secured)	1,541	1,581	462	477
_	4,330	4,414	462	477
Total loans and borrowings	152,445	113,428	8,769	9,244

The Group has undrawn credit facilities of \$100,656,000 (2019: \$114,565,000) that may be available in the future for operating activities, settling capital commitments and issuing of guarantees. There is no restriction for the Group to use these facilities.

27. LOANS AND BORROWINGS (CONT'D)

Long term borrowings (secured)

	Group		Company	
	2020	2019	2020	2019
	\$'000	\$'000	\$'000	\$'000
Non-current:				
Term loan 1	8,307	8,767	8,307	8,767
Term loan 2	-	1,078	_	_
Term loan 3	112,182	80,663	_	_
	120,489	90,508	8,307	8,767
Current:				
Term loan 1	462	477	462	477
Term loan 2	1,079	1,104	_	
	1,541	1,581	462	477
Total long term borrowings	122,030	92,089	8,769	9,244

Term loan 1

Term loan 1 is a Singapore dollar denominated loan of \$11,120,000 secured in 2015 to finance the purchase of leasehold land and building at 50 Changi South Street 1 Singapore 486126. The loan is repayable over 240 monthly instalments commencing on 9 October 2015.

The average interest rate was 2.8% (2019: 2.7%) per annum and the loan is secured by the leasehold premises with a carrying amount of \$12,526,000 (2019: \$12,866,000) (Note 10).

Term Ioan 2

Term loan 2 is a Singapore dollar denominated loan of up to \$9,600,000 secured in 2014 to finance the construction of solar leasing infrastructure and installations on the rooftops of HDB flats. In 2016, a lump sum of \$3,185,000 was repaid and the remaining loan will be paid in monthly fixed instalments up to 30 June 2021.

The average interest rate was 3.0% (2019: 4.0%) per annum and the loan is secured by an assignment and first fixed charge of the leasing contract and solar leasing equipment with a carrying value of \$9,700,000 (2019: \$10,330,000) (Note 10) and a corporate guarantee from the Company.

Term Ioan 3

Term loan 3 consists of Singapore dollar denominated land loan of \$99,995,000 and development charge loan of \$13,433,000 secured in 2017 to finance the acquisition and development of a property comprising a 4-storey mixed-use development known as the Goh & Goh Building situated in Singapore.

The average interest rate for land loan was 2.1% (2019: 3.0%) per annum and the loan is secured by the freehold land (Note 20). The average interest for development charge loan was 2.1% (2019: 2.8%) during the financial year ended 31 December 2020.

27. LOANS AND BORROWINGS (CONT'D)

Loans from non-controlling interests

Loans from non-controlling interests are non-trade, unsecured, interest bearing at an average interest rate of 2.2% (2019: 3.0%) per annum and are to be settled in cash. The purposes of the loans are to partially finance the land acquisition and development charges of a property development project undertaken by Alika Properties Pte. Ltd., a subsidiary of the Company. The loans are not expected to be repaid within 12 months from the end of the reporting period.

Reconciliation of liabilities arising from financing activities

A reconciliation of liabilities arising from financing activities is as follows:

			Non-cash item	
Group	2019	Cash flows	Others	2020
	\$'000	\$'000	\$'000	\$'000
Long term borrowings				
- Non-current	90,508	31,520	(1,539)	120,489
- Current	1,581	(1,579)	1,539	1,541
Short term borrowings				
- Current	2,833	(20)	(24)	2,789
Loans from non-controlling interest				
- Non-current	18,506	9,120	_	27,626
	113,428	39,041	(24)	152,445

27. LOANS AND BORROWINGS (CONT'D)

Reconciliation of liabilities arising from financing activities (cont'd)

			Non-cash item	
Group	2018	Cash flows	Others	2019
	\$'000	\$'000	\$'000	\$'000
Finance leases				
- Non-current	221	_	(221)	-
- Current	132	_	(132)	-
Long term borrowings				
- Non-current	82,474	9,612	(1,578)	90,508
- Current	1,576	(1,573)	1,578	1,581
Short term borrowings				
- Current	1,046	1,764	23	2,833
Loans from non-controlling interest				
- Non-current	15,276	3,230	_	18,506
	100,725	13,033	(330)	113,428

The 'others' column relates to reclassification of finance leases to lease liabilities, reclassification of noncurrent portion of loans and borrowings due to passage of time and foreign exchange movements.

28. SHARE CAPITAL

Group	and	Company
-------	-----	---------

	2020		2019	
	No. of shares		No. of shares	
	'000	\$'000	'000	\$'000
Issued and fully paid ordinary shares:				
At 1 January and 31 December	324,710	49,082	324,710	49,082

The holders of ordinary shares (excluding treasury shares) are entitled to receive dividends as and when declared by the Company. All ordinary shares carry one vote per share without restrictions. The ordinary shares have no par value.

29. TREASURY SHARES

Group and Company

	2020		2019	
	No. of shares		No. of shares	
	'000	\$'000	′000	\$'000
At 1 January and 31 December	(2,322)	(566)	(2,322)	(566)

Treasury shares relate to ordinary shares of the Company that is held by the Company.

The Company did not acquire any treasury shares during the financial years ended 31 December 2020 and 2019.

30. CONTINGENT LIABILITIES

	Company		
	2020	2019	
	\$'000	\$'000	
Corporate guarantees given to banks for credit and guarantee facilities utilised	39,731	32,359	

The Company provided corporate guarantees to banks as securities for credit and guarantee facilities granted to subsidiaries.

31. EMPLOYEE BENEFITS

	Group		
	2020	2019	
	\$'000	\$'000	
Employee benefits expense (including directors)			
- Salaries and bonuses	18,296	20,651	
- Central Provident Fund	1,885	2,773	
- Others	988	1,228	
	21,169	24,652	
Less: Government grant income	(3,219)	(22)	
	17,950	24,630	

Included in employee benefits are government grants of \$1,876,000 (2019: Nil) and \$983,000 (2019: Nil) under the Jobs Support Scheme and Foreign Worker Levy rebates from the Singapore Government. The government grants are presented as a deduction against the employee benefits expense.

32. RELATED PARTY TRANSACTIONS

(a) Sale and purchase of goods and services

In addition to the related party information disclosed elsewhere in the financial statements, the following significant transactions between the Group and related parties who are not members of the Group took place at terms agreed between the parties during the financial year:

	Gro	up
	2020	2019
	\$'000	\$'000
From an associate:		
Accounting services income	(67)	(82)
Recovery of license and other fees paid to a related party	(122)	(85)
Management fees income	(94)	(94)
From joint ventures:		
Construction revenue	(77)	(5,067)
Accounting services income	(102)	(102)
Interest income on loans	(114)	(251)
Repayment of loans from a joint venture	_	(6,349)
License and other fees to a related party	480	405
Purchases from a related party	374	2,465
Management fee income from a related party	(119)	(105)
Rental expense paid to a director of the Company	94	91
Purchase of a property unit by a director of the Company	1,914	_

(b) Compensation of key management personnel

	Group		
	2020 2019		
	\$'000	\$'000	
Short-term employee benefits	2,576	2,642	
Central Provident Fund	127	136	
	2,703	2,778	
Comprise amounts paid/payable to:			
- Directors of the Company	1,127	1,222	
- Other key management personnel	1,576	1,556	
	2,703	2,778	

33. FINANCIAL RISK MANAGEMENT OBJECTIVES AND POLICIES

The Group and the Company are exposed to financial risks arising from its operations and the use of financial instruments. The key financial risks include credit risk, liquidity risk, interest rate risk and foreign currency risk. It is, and has been the Group's policy throughout the current and previous financial year, that no trading in derivatives for speculative purposes shall be undertaken. The Group and the Company do not apply hedge accounting.

The following sections provide details regarding the Group's and the Company's exposure to the abovementioned financial risks and the objectives, policies and processes for the management of these risks.

(a) Credit risk

Credit risk is the risk of loss that may arise on outstanding financial instruments should a counterparty default on its obligations. The Group's and the Company's exposure to credit risk arises primarily from trade and other receivables, contract assets and loans to a joint venture. For other financial assets (including cash and fixed deposits), the Group and the Company minimise credit risk by dealing with high credit rating counterparties.

The Group's objective is to seek continual revenue growth while minimising losses incurred due to increased credit risk exposure. The Group trades only with recognised and creditworthy third parties. It is the Group's policy that all customers who wish to trade on credit terms are subject to credit verification procedures and receivable balances are monitored on an ongoing basis.

The Group considers the probability of default upon initial recognition of asset and whether there has been a significant increase in credit risk on an ongoing basis throughout each reporting period.

The Group has determined the default event on a financial asset to be when the counterparty fails to make contractual payments, within 90 days when they fall due, which are derived based on the Group's historical information.

To assess whether there is a significant increase in credit risk, the Group compares the risk of a default occurring on the asset as at reporting date with the risk of default as at the date of initial recognition. The Group considers available reasonable and supportive forwarding-looking information which includes the following indicators:

- Internal credit rating
- External credit rating
- Actual or expected significant adverse changes in business, financial or economic conditions that are expected to cause a significant change to the debtor's ability to meet its obligations
- Actual or expected significant changes in the operating results of the debtor
- Significant increases in credit risk on other financial instruments of the same debtor
- Significant changes in the value of the collateral supporting the obligation or in the quality of third-party guarantees or credit enhancements
- Significant changes in the expected performance and behaviour of the debtor, including changes in the payment status of debtors in the group and changes in the operating results of the debtor

Regardless of the analysis above, a significant increase in credit risk is presumed if a debtor is more than 90 days past due in making contractual payment.

33. FINANCIAL RISK MANAGEMENT OBJECTIVES AND POLICIES (CONT'D)

(a) Credit risk (cont'd)

The Group determined that its financial assets are credit-impaired when:

- There is significant difficulty of the issuer or the debtor
- A breach of contract, such as a default or past due event
- It is becoming probable that the debtor will enter bankruptcy or other financial reorganisation
- There is a disappearance of an active market for that financial asset because of financial difficulty

The Group categorises a loan or receivable for potential write off when a debtor fails to make contractual payments more than 180 days past due. Financial assets are written off when there is no reasonable expectation of recovery, such as a debtor failing to engage in a repayment plan with the Group. Where loans and receivables have been written off, the Group continues to engage enforcement activity to attempt to recover the receivable due. Where recoveries are made, these are recognised in profit or loss.

The following are credit risk management practices and quantitative and qualitative information about amounts arising from expected credit losses for each class of financial assets.

(i) Debt securities and loans at amortised cost

The Group uses three categories of internal credit risk ratings for debt instruments and loans which reflect their credit risk and how the loss provision is determined for each of those categories. These internal credit risk ratings are determined through incorporating both qualitative and quantitative information, supplemented with information specific to the counterparty and other external information that could affect the counterparty's behaviour.

The Group computes expected credit loss for this group of financial assets using the probability of default approach. In calculating the expected credit loss rates, the Group considers implied probability of default from historical loss rates for each category of counterparty, and adjusts for forward looking macroeconomic data such as GDP growth and central bank base rates.

33. FINANCIAL RISK MANAGEMENT OBJECTIVES AND POLICIES (CONT'D)

(a) Credit risk (cont'd)

(i) Debt securities and loans at amortised cost (cont'd)

A summary of the Group's internal grading category in the computation of the Group's expected credit loss model for the debt instruments and loans is as follows:

Category	Definition of category	Basis for recognition of expected credit loss provision	Basis for calculating interest revenue
Grade I	Customers have a low risk of default and a strong capacity to meet contractual cash flows.	12-month expected credit losses	Gross carrying amount
Grade II	There is a significant increase in credit risk; as significant increase in credit risk is presumed if interest and/or principal repayments are 90 days past due.	Lifetime expected credit losses	Gross carrying amount
Grade III	Interest and/or principal repayments are 120 days past due.	Lifetime expected credit losses	Amortised cost of carrying amount (net of credit allowance)

There are no significant changes to estimation techniques or assumptions made during the reporting period.

The gross carrying amount of debt securities and loans at amortised cost, without taking into account of any collaterals held or other credit enhancements which represents the maximum exposure to loss, is as follows:

		Group		Company		
		2020 2019		2020	2019	
		\$'000	\$'000	\$ '000	\$ '000	
12-month ECL	Debt securities at amortised cost	6,747	3,954	142	90	
Lifetime ECL	Debt securities at amortised cost	124	124	_	_	
12-month ECL	Loans at amortised cost	8,643	8,530	4,749	6,653	
Lifetime ECL	Loans at amortised cost		_	8,224	5,280	
		15,514	12,608	13,115	12,023	

33. FINANCIAL RISK MANAGEMENT OBJECTIVES AND POLICIES (CONT'D)

(a) Credit risk (cont'd)

(i) Debt securities and loans at amortised cost (cont'd)

The movement in allowance for expected credit losses of debt securities and loans at amortised cost are as disclosed in Note 19 and Note 22.

(ii) Trade receivables and contract assets

The Group provides for lifetime expected credit losses for all trade receivables and contract assets using a provision matrix. The provision rates are determined based on the Group's historical observed default rates analysed in accordance to days past due by grouping of customers based on geographical region. The provision rates also incorporate forward looking information such as forecast of economic conditions where the gross domestic product will deteriorate over the next year, leading to an increased number of defaults.

Summarised below is information about the credit risk exposure on the Group's trade receivables and contract assets using provision matrix, grouped by geographical region:

				Past due		
	Contract assets	Current	Within 30 days	More than 30 to 90 days	More than 90 days	Total
	\$'000	\$'000	\$'000	\$'000	\$'000	\$'000
<u>Singapore</u>						
31 December 202 0						
Gross carrying amount	67,523	32,475	2,223	_	840	103,061
Loss allowance provision	539	251	122		102	1,014
31 December 2019						
Gross carrying amount	22,353	7,186	1,146	172	628	31,485
Loss allowance provision	47	_	2	3	62	114
Other geographical a	<u>reas</u>					
31 December 2020						
Gross carrying amount	20,571	2,929	1,111	1,078	2,307	27,996
Loss allowance provision	653	46	21	35	269	1,024
31 December 2019						
Gross carrying amount	20,149	6,049	1,284	1,074	1,589	30,145
Loss allowance provision	346		3	34	165	548
amount Loss allowance	346	6,049	3		165	548

Information regarding loss allowance movement of trade receivables and contract assets are disclosed in Note 17.

33. FINANCIAL RISK MANAGEMENT OBJECTIVES AND POLICIES (CONT'D)

(a) Credit risk (cont'd)

(ii) Trade receivables and contract assets (cont'd)

As at 31 December 2020 and 2019, management has identified a group of debtors to be credit impaired as they experienced significant financial difficulties. Hence, management has assessed the recoverability of the outstanding balances separately from the provision matrix above.

	2020		20	19
	Trade receivables	Contract assets	Trade receivables	Contract assets
Group	\$'000	\$'000	\$'000	\$'000
Gross carrying amount	5,268	4,748	2,585	3,587
Loss allowance provision	(5,268)	(4,748)	(2,585)	(3,587)
Carrying amount	_	_	_	_

Excessive risk concentration

Concentrations arise when a number of counterparties are engaged in similar business activities, or activities in the same geographical region, or have economic features that would cause their ability to meet contractual obligations to be similarly affected by changes in economic, political or other conditions. Concentrations indicate the relative sensitivity of the Group's performance to developments affecting a particular industry.

In order to avoid excessive concentrations of risk, the Group's policies and procedures include specific guidelines to focus on maintaining a diversified portfolio. Identified concentrations of credit risks are controlled and managed accordingly.

Exposure to credit risk

At the end of the reporting period, the Group's and the Company's maximum exposure to credit risk is represented by the carrying amount of each class of financial assets recognised in the statement of financial position.

Credit risk concentration profile

The Group determines concentrations of credit risk by monitoring the country profile of its trade receivables on an on-going basis. The credit risk concentration profile of the Group's trade receivables at the end of the reporting period is as follows:

	Group							
	20	20	20	19				
	\$'000 % of total		\$'000 % of total \$'000	\$'000 % of total \$'000	\$'000 % of total	\$'000	\$'000	% of total
By country:								
Singapore	35,063	83	9,064	48				
Malaysia	5,575	13	7,795	41				
Thailand	1,479	4	2,000	11				
	42,117	100	18,859	100				

33. FINANCIAL RISK MANAGEMENT OBJECTIVES AND POLICIES (CONT'D)

(b) Liquidity risk

Liquidity risk is the risk that the Group or the Company will encounter difficulty in meeting financial obligations due to shortage of funds. The Group's and the Company's exposure to liquidity risk arises primarily from mismatches of the maturities of financial assets and liabilities. The Group's and the Company's objective is to maintain a balance between continuity of funding and flexibility through the use of stand-by credit facilities.

The Group monitors its liquidity risk and maintains adequate liquid financial assets and stand-by credit facilities with different banks to finance the Group's operations and to mitigate the effects of fluctuations in cash flows.

Analysis of financial instruments by remaining contractual maturities

The table below summarises the maturity profile of the Group's and Company's financial assets and financial liabilities at the end of the reporting period based on contractual undiscounted repayment obligations.

Group	Within 1 year	1 - 5 years	After 5 years	Total
2020	\$'000	\$'000	\$'000	\$'000
Financial assets:				
Loans to a joint venture	_	8,936	_	8,936
Trade receivables (1)	38,642	_	_	38,642
Other receivables (2)	6,302	-	_	6,302
Pledged deposits	4,267	_	_	4,267
Cash and cash equivalents	53,566	_	_	53,566
Total undiscounted financial assets	102,777	8,936	_	111,713
Financial liabilities:				
Trade and other payables (1)	44,338	3,118	-	47,456
Other liabilities (3)	11,920	_	-	11,920
Derivatives	1,436	-	-	1,436
Lease liabilities	1,294	1,713	3,551	6,558
Loans and borrowings	6,484	148,393	8,928	163,805
Total undiscounted financial liabilities	65,472	153,224	12,479	231,175
Total net undiscounted financial assets/ (liabilities)	37,305	(144,288)	(12,479)	(119,462)

33. FINANCIAL RISK MANAGEMENT OBJECTIVES AND POLICIES (CONT'D)

(b) Liquidity risk (cont'd)

Group	Within 1 year	1 - 5 years	After 5 years	Total
2019	\$'000	\$'000	\$'000	\$'000
Financial assets:				
Loans to a joint venture	_	9,119	_	9,119
Trade receivables (1)	18,367	_	_	18,367
Other receivables (2)	2,018	_	_	2,018
Pledged deposits	4,833	_	_	4,833
Cash and cash equivalents	48,964	_	_	48,964
Total undiscounted financial assets	74,182	9,119	_	83,301
Financial liabilities:				
Trade and other payables (1)	38,722	2,066	_	40,788
Other liabilities	3,576	-	_	3,576
Derivatives	622	606	_	1,228
Lease liabilities	1,575	2,341	3,597	7,513
Loans and borrowings	7,560	106,821	8,922	123,303
Total undiscounted financial liabilities	52,055	111,834	12,519	176,408
Total net undiscounted financial assets/ (liabilities)	22,127	(102,715)	(12,519)	(93,107)

33. FINANCIAL RISK MANAGEMENT OBJECTIVES AND POLICIES (CONT'D)

(b) Liquidity risk (cont'd)

Company	Within 1 year	1 - 5 years	After 5 years	Total
	\$'000	\$'000	\$'000	\$'000
			·	·
2020				
Financial assets:				
Amounts due from subsidiaries	6,089	-	_	6,089
Other receivables (2)	142	_	_	142
Cash and cash equivalents	1,901	_	_	1,901
Total undiscounted financial assets	8,132	_	_	8,132
Financial liabilities:				
Amounts due to subsidiaries	9,113	_	_	9,113
Trade and other payables (1)	93	_	_	93
Other liabilities (3)	964	_	_	964
Lease liabilities	109	437	3,551	4,097
Loans and borrowings	765	3,660	8,929	13,354
Total undiscounted financial liabilities	11,044	4,097	12,480	27,621
Total net undiscounted financial liabilities	(2,912)	(4,097)	(12,480)	(19,489)
2019				
Financial assets:				
Amounts due from subsidiaries	6,909	_	_	6,909
Other receivables (2)	90	_	_	90
Cash and cash equivalents	482	_	_	482
Total undiscounted financial assets	7,481	_	_	7,481
Financial liabilities:				
Amounts due to subsidiaries	5,955	_	_	5,955
Trade and other payables (1)	127	_	_	127
Other liabilities	1,613	_	_	1,613
Lease liabilities	304	437	3,573	4,314
Loans and borrowings	723	4,427	8,922	14,072
Total undiscounted financial liabilities	8,722	4,864	12,495	26,081
Total net undiscounted financial liabilities	(1,241)	(4,864)	(12,495)	(18,600)
(1)				

⁽¹⁾ Excluding goods and services tax receivable and payable

⁽²⁾ Excluding prepayments

⁽³⁾ Excluding deferred grant income

33. FINANCIAL RISK MANAGEMENT OBJECTIVES AND POLICIES (CONT'D)

(b) Liquidity risk (cont'd)

The table below shows the contractual expiry by maturity of the Company's contingent liabilities. The maximum amount of the financial guarantee contracts are allocated to the earliest period in which the guarantee could be called. The Group does not provide financial guarantees for external parties.

Company	Within 1 year	1 - 5 years	After 5 years	Total
	\$'000	\$'000	\$'000	\$'000
2020				
Financial guarantees	6,401	31,858	1,472	39,731
2019				
Financial guarantees	17,709	14,650	_	32,359

(c) Interest rate risk

Interest rate risk is the risk that the fair value or future cash flows of the Group's and the Company's financial instruments will fluctuate because of changes in market interest rates. The Group's and the Company's exposure to interest rate risk arises primarily from their interest-bearing loans and borrowings.

The Group's policy is to obtain the most favourable interest rates available. Surplus funds are placed with reputable banks.

At the end of the reporting period, after taking into account the effect of an interest rate swap, approximately 43% (2019: 68%) of the Group's borrowings are at fixed rates of interest.

Sensitivity analysis for interest rate risk

At the end of the reporting period, if interest rates had been 10% (2019: 10%) lower/higher with all other variables held constant, the Group's loss before taxation would have been \$32,000 (2019: \$50,000) lower/higher, arising mainly as a result of lower/higher interest expense on floating rate loans and borrowings. The assumed movement in basis points for interest rate sensitivity analysis is based on the currently observable market environment, showing a significantly higher volatility as in prior years.

(d) Foreign currency risk

The Group has transactional currency exposures arising from its ordinary course of business that are denominated in a currency other than the respective functional currencies of Group entities, primarily SGD and Malaysian Ringgit (Ringgit). The foreign currency in which these transactions are denominated is mainly the United States Dollar ("USD").

33. FINANCIAL RISK MANAGEMENT OBJECTIVES AND POLICIES (CONT'D)

(d) Foreign currency risk (cont'd)

Sensitivity analysis for foreign currency risk

The following table demonstrates the sensitivity of the Group's profit before taxation to a reasonably possible change in the USD exchange rates (against SGD), with all other variables held constant:

	Group		
	2020	2019	
	\$'000	\$'000	
USD - strengthened 5% (2019: 5%)	99	(24)	
USD - weakened 5% (2019: 5%)	(99)	24	

34. CAPITAL MANAGEMENT

The primary objective of the Group's capital management is to ensure that it maintains a strong credit rating and healthy capital ratios in order to support its business and maximise shareholder value.

The Group manages its capital structure and makes adjustments to it, in light of changes in economic conditions. To maintain or adjust the capital structure, the Group may adjust the dividend payment to shareholders, return capital to shareholders or issue new shares. No changes were made to the objectives, policies or processes during the financial years ended 31 December 2020 and 2019. There is no external capital requirement imposed by a regulator or a prudential supervisor.

The Group monitors capital using a gearing ratio, which is net debt divided by total capital plus net debt. The Group includes within net debt, trade and other payables, other liabilities, lease liabilities and loans and borrowings, less cash and bank balances. Capital includes equity attributable to the equity holders of the Company.

	Group		
	2020 \$'000	2019 \$'000	
Trade and other payables (Note 25)	48,189	41,237	
Other liabilities (Note 26)	13,617	3,576	
Lease liabilities (Note 11)	4,353	5,225	
Loans and borrowings (Note 27)	152,445	113,428	
Less: Cash and bank balances (Note 24)	(57,833)	(53,797)	
Net debt	160,771	109,669	
Equity attributable to the owners of the Company, representing total capital	94,915	121,309	
Capital and net debt	255,686	230,978	
Gearing ratio	63%	47%	

35. FAIR VALUES OF FINANCIAL INSTRUMENTS

(a) Fair value hierarchy

The Group categorises fair value measurements using a fair value hierarchy that is dependent on the valuation inputs used as follows:

- Level 1 Quoted prices (unadjusted) in active market for identical assets or liabilities that the Group can access at the measurement date,
- Level 2 Inputs other that quoted prices included within Level 1 that are observable for the asset or liability, either directly or indirectly, and
- Level 3 Unobservable inputs for the asset or liability.

Fair value measurements that use inputs of different hierarchy levels are categorised in its entirety in the same level of the fair value hierarchy as the lowest level input that is significant to the entire measurement.

(b) Assets and liabilities measured at fair value

The following table shows an analysis of each class of assets and liabilities measured at fair value at the end of the reporting period:

	2020					
	\$'000					
	Fair value measu	urements at the	end of the reporting	g period using		
	Quoted prices in active markets for identical instruments	Significant observable inputs other than quoted prices	Significant unobservable inputs	Total		
Group	(Level 1)	(Level 2)	(Level 3)			
Assets measured at fair valu	ie					
Financial assets:						
Investment securities at fair value through profit or loss (Note 15)						
Unquoted equity securities	_	-	_	_		
Quoted equity securities	8	-	_	8		
	8	_	_	8		
Liabilities measured at fair v	/alue		,			
Financial liabilities:						
Derivatives (Note 23)						
Interest rate swap	_	(1,431)	_	(1,431)		



35. FAIR VALUES OF FINANCIAL INSTRUMENTS (CONT'D)

(b) Assets and liabilities measured at fair value (cont'd)

	2019 \$'000					
	Fair value measu	urements at the	end of the reporting	g period using		
	Quoted prices in active markets for identical instruments	Significant observable inputs other than quoted prices	Significant unobservable inputs	Total		
Group	(Level 1)	(Level 2)	(Level 3)			
Assets measured at fair value						
Financial assets:						
Investment securities at fair value through profit or loss (Note 15)						
Unquoted equity securities	_	_	_	_		
Quoted equity securities	8	_	_	8		
	8	_	_	8		
Liabilities measured at fair value						
Financial liabilities:						
Derivatives (Note 23)						
Interest rate swap		(1,206)	_	(1,206)		

(c) Level 2 fair value measurements

The following is a description of the valuation techniques and inputs used in the fair value measurement for assets and liabilities that are categorised within Level 2 of the fair value hierarchy:

Derivatives

Interest rate swap contracts are valued using a valuation technique with market observable inputs. The most frequently applied valuation techniques include swap models using present value calculations. The models incorporate various inputs including the credit quality of counterparties, interest rate curves and forward rate curves.

35. FAIR VALUES OF FINANCIAL INSTRUMENTS (CONT'D)

(d) Level 3 fair value measurements

The following table shows the information about fair value measurements using significant unobservable inputs (Level 3):

Description	Fair value \$'000	Valuation techniques	Unobservable inputs
31 December 2020 and 2019			
Recurring fair value measurements			
At fair value through profit or loss			
Unquoted equity securities (Note 15)	-	Income approach	Dividend yield: Nil %

(e) Assets and liabilities not measured at fair value, for which fair value is disclosed

Non-current trade payables (Note 25)

The carrying amounts of these financial liabilities are reasonable approximation of fair values estimated by discounting expected future cash flows, at the market rate of interest as at 31 December 2020 and 2019.

Current trade and other receivables and payables (Notes 17, 22 and 25), other liabilities (Note 26), cash and bank balances (Note 24) and amounts due from/(to) subsidiaries (Note 19)

The carrying amounts of these financial assets and liabilities are reasonable approximation of fair values due to their short-term nature.

Non-current loans to a joint venture (Note 18) and loans and borrowings (Note 27)

The carrying amount of these financial instruments are reasonable approximation of their fair values as they are floating rate instruments that re-priced to market interest rates on or near the end of the reporting period.

36. SEGMENT INFORMATION

Business information

For management purposes, the Group has four reportable segments organised based on their products and services as follows:

Specialised engineering

This segment is in the business of post-tensioning, installation of stay cable systems for structural engineering applications, piling and foundation systems, heavy lifting, bridge design and construction, maintenance, strengthening, retrofitting and prefabricated pre-finished volumetric construction systems.

General construction

This segment is in the business of design and build, general building construction, civil and structural engineering construction, and conservation and restoration of buildings.

Property development

This segment is in the business of property development, focusing on developing residential properties and mixed developments, and the provision of property management and consultancy services.

Green technology

This segment is in the business of system integration and distribution of renewable energy, and supply, installation and leasing of solar panels and grid connected systems.

Except as indicated above, no operating segments have been aggregated to form the above reportable operating segments.

Management monitors the operating results of its business units separately for the purpose of making decisions about resource allocation and performance assessment. Segment performance is evaluated based on operating profit or loss which in certain respects, as explained in the table below, is measured differently from operating profit or loss in the consolidated financial statements.

Segment revenue and expenses, assets and liabilities include items directly attributable to a segment, as well as those that can be allocated on a reasonable basis. Unallocated items comprise mainly corporate assets, liabilities and expenses.

36. SEGMENT INFORMATION (CONT'D)

Business information (cont'd)

Inter-segment transfers of revenue and expenses include transfers between business segments and are eliminated on consolidation. Transfer prices between business segments are set on an arm's length basis in a manner similar to transactions with third parties.

(a) Analysis by business segment

	Specialised engineering \$'000	General construction \$'000	Property development \$'000	Green technology \$'000	Total \$'000
31 December 2020	\$	Ψ 000	Ψ 000	\$ 555	Ψ 000
Revenue					
External revenue	90,455	22,375	2,584	6,087	121,501
Inter-segment revenue	3,747	2,732	_	142	6,621
Total revenue	94,202	25,107	2,584	6,229	128,122
Results:					
Interest income	157	16	159	_	332
Interest expense	354	_	3,377	52	3,783
Depreciation of property, plant and equipment	1,204	269	7	641	2,121
Depreciation of right-of-use assets	1,216	_	_	_	1,216
Share of results of associates	_	_	89	_	89
Share of results of joint ventures	_	189	(41)	_	148
Other non-cash items:					
Write back allowance for inventories obsolescence	(27)	_	_	_	(27)
Write back for impairment loss on properties held for sale	173	_	_	_	173
Amortisation of deferred income	_	_	_	(187)	(187)
Amortisation of capitalised contract costs	_	_	78	_	78
Accreted interest	51	_	_	105	156
Fair value loss on derivative	_	_	225	_	225
Loss provision on trade receivables and contract	E 1.47	17		E/	E 220
assets	5,147	(10.07.9)	(0.2EO)	56	5,220
Segment loss before taxation Income tax expense/(credit)	(6,740) 261	(10,968)	(8,250) (3,100)	(1,392)	(27,350) (2,839)
			(37.33)		(2/00//
Assets	7.4		0.517		0.500
Investments in joint venture Investments in associates	74 891	_	9,516	_	9,590 1,075
Additions to property, plant	071	_	184	_	1,075
and equipment	2,208	28	90	22	2,348
Segment assets	82,316	31,470	205,377	1,477	320,640
Segment liabilities	47,993	35,988	149,121	2,169	235,271

36. SEGMENT INFORMATION (CONT'D)

(a) Analysis by business segment (cont'd)

	Specialised engineering	General construction	Property development	Green technology	Total
	\$'000	\$'000	\$'000	\$'000	\$'000
31 December 2019					
Revenue					
External revenue	92,251	31,685	-	3,775	127,711
Inter-segment revenue	8,889	300	_	251	9,440
Total revenue	101,140	31,985	_	4,026	137,151
Results:					
Interest income	289	73	492	_	854
Interest expense	383	107	3,041	111	3,642
Depreciation of property, plant and equipment	1,600	645	1	634	2,880
Depreciation of right-of-use assets	694	_	_	_	694
Share of results of associates	72	_	272	_	344
Share of results of joint ventures	-	259	(397)	-	(138)
Other non-cash items:					
Write back allowance for inventories obsolescence	(11)	_	_	_	(11)
Write back for impairment loss on properties held for sale	(302)	_	_	_	(302)
Amortisation of deferred income	_	_	_	(180)	(180)
Accreted interest	116	107	_	_	223
Fair value loss on derivative	_	_	130	_	130
Loss provision on trade receivables and contract assets	4,973	_	_	_	4,973
Segment (loss)/profit before taxation	(2,432)	(4,414)	(2,554)	336	(9,064)
Income tax expense/(credit)	606		(13)		593
Assets					
Investments in joint ventures	_	_	10,431	_	10,431
Investments in associates	954	_	795	_	1,749
Additions to property, plant and equipment	1,516	99	3	12	1,630
Segment assets	84,434	21,435	166,225	13,699	285,793
Segment liabilities	41,977	23,590	101,897	3,623	171,087

NOTES TO THE FINANCIAL STATEMENTS

36. SEGMENT INFORMATION (CONT'D)

(a) Analysis by business segment (cont'd)

Reconciliations of reported segment revenue, loss before taxation, and other material items

taxation, and other material items		
	2020	2019
	\$'000	\$'000
Revenue		
Total revenue for reportable segments	128,122	137,151
Management fee from an associate	94	94
Elimination of intersegment revenue	(6,621)	(9,440)
	121,595	127,805
Loss before taxation		
Total loss before taxation for reportable segments	(27,350)	(9,064)
Management fee from an associate	94	94
Unallocated amounts:		
Other corporate income	386	1,949
Other corporate expenses	(4,528)	(6,611)
	(31,398)	(13,632)
Reconciliations of reported segment assets and liabilitie	es	
Assets		
Total assets for reportable segments	320,640	285,793
Other unallocated amounts	16,584	16,423
	337,224	302,216
Liabilities		
Total liabilities for reportable segments	235,271	171,087
Other unallocated amounts	11,947	12,611
	247,218	183,698

NOTES TO THE FINANCIAL STATEMENTS

36. SEGMENT INFORMATION (CONT'D)

(a) Analysis by business segment (cont'd)

		2020			2019	
Other material items	Reportable segment totals	Adjustments	Entity totals	Reportable segment totals	Adjustments	Entity totals
	\$'000	\$'000	\$'000	\$'000	\$'000	\$'000
Interest income	(332)	(66)	(398)	(854)	_	(854)
Interest expense	3,783	336	4,119	3,642	119	3,761
Write back for inventories obsolescence	(27)	_	(27)	(11)	_	(11)
(Write back)/ impairment loss on properties held for sale	173	-	173	(302)	-	(302)
Accreted interest	156	_	156	223	_	223
Fair value loss on derivative	225	_	225	130	_	130
Depreciation of property, plant and equipment	2,121	1,079	3,200	2,880	2,351	5,231
Depreciation of right- of-use assets	1,216	274	1,490	694	585	1,279
Loss provision on trade receivables, contract assets and other receivables	5,220	-	5,220	4,973	-	4,973
Additions to property, plant and equipment	2,348	18	2,366	1,630	33	1,663
Income tax expense	(2,839)	_	(2,839)	593	_	593

TO THE FINANCIAL STATEMENTS

36. SEGMENT INFORMATION (CONT'D)

(b) Analysis by geographical segment

	Revenue		Non-curre	nt assets
	2020	2019	2020	2019
	\$'000	\$'000	\$'000	\$'000
<u>Countries</u>				
Singapore	72,499	72,370	51,641	52,791
Malaysia	40,716	49,063	9,003	9,033
Thailand	8,380	6,372	1,693	719
Others	_	_	890	332
	121,595	127,805	63,227	62,875

<u>Information about a major customer</u>

During the financial year ended 31 December 2020, no customer contributed to more than 10% revenue to the Group. During the financial year ended 31 December 2019, revenue from one major customer amounted to \$13,828,000 arising from general construction works.

NOTES TO THE FINANCIAL STATEMENTS

37. IMPACT OF COVID-19

The global outbreak of Coronavirus Disease 2019 (COVID-19) has caused severe disruption to global economic activities, and resulted in border closures, production stoppages, workplace closures, movement controls and other measures imposed by the various governments. The impact of COVID-19 on the Group's financial performance for the financial year ended 31 December 2020 is set out below, as well as in the respective notes to the financial statements:

- i. The Group has assessed that the going concern basis of preparation for this set of financial statements remains appropriate.
- ii. The COVID-19 outbreak has resulted in temporary suspension of construction activities and workplace closures during the Circuit Breaker period in Singapore and the Movement Control Order in Malaysia. These have negatively impacted construction progress, resulting in a negative impact on the Group's financial performance for 2020.
- iii. During the year, the Group has received various government grants in response to COVID-19 outbreak, which includes Jobs Support Scheme and Foreign Worker Levy rebate. The effects of the government grants received are disclosed in Note 31.
- iv. The Group has considered the market conditions (including the impact of COVID-19) as at the balance sheet date, in making estimates and judgements on the revenue recognition on construction contracts, provision for expected credit losses of trade receivables and contract assets, and estimation of net realisable value of development properties as at 31 December 2020. The significant estimates and judgement applied are disclosed in Note 3.

As the global COVID-19 situation remains very fluid as at the date these financial statements were authorised for issuance, the Group cannot reasonably ascertain the full extent of the probable impact of the COVID-19 disruption on its future operating and financial performance. The Group will continue to assess the impact of COVID-19 on its business performance and financial position.

38. AUTHORISATION OF FINANCIAL STATEMENTS

The financial statements for the year ended 31 December 2020 were authorised for issue in accordance with a resolution of the directors on 31 March 2021.

CORPORATE GOVERNANCE

The Directors and management of BBR Holdings (S) Ltd (the "Company") are committed to maintaining a high standard of corporate governance to protect the interests of shareholders as well as strengthen investors' confidence. The Company confirms that it has adhered to the principles and guidelines of the Code of Corporate Governance 2018 ("2018 Code") for the financial year ended 31 December 2020. Deviations from the 2018 Code, if any, have been explained appropriately in this report.

BOARD MATTERS

The Board's Conduct of Affairs

Principle 1: The Company is headed by an effective Board which is collectively responsible, and works with Management, for the long-term success of the company.

The Board of Directors comprises seven directors and two alternate directors, namely:

Executive : Mr. Tan Kheng Hwee Andrew

Mr. Voon Yok Lin

Mr. Voon Chet Chie (alternate to Mr. Voon Yok Lin)

Non-Executive : Mr. Bruno Sergio Valsangiacomo

Mr. Marcel Poser

Mr. Romano William Fanconi (alternate to Mr. Marcel Poser)

Independent : Prof. Yong Kwet Yew

Ms. Luk Ka Lai Carrie Mr. Soh Gim Teik

The Board has overall responsibility for the long-term success of the Company and its value creation. Apart from its statutory responsibilities, the Board is responsible for overseeing and supervising the management and corporate affairs of the Group. Board members are expected to act in good faith and exercise independent judgement in the best interests of the Group. All Directors have objectively discharged their fiduciaries duties and responsibilities in every circumstance in the best interests of the Company and hold management accountable for performance.

The principal functions of the Board are:

- set the strategic direction of the Group and ensure the necessary financial and human resources are in place for the Group to meet its objectives;
- establish a framework of prudent and effective controls so as to safeguard the shareholders' interests and the Company's assets;
- review and approve financial performance of the Group including its half-yearly and full year financial results announcements;
- review and assess the adequacy and effectiveness of the Group's internal controls, including financial, operational, compliance and information controls, the effectiveness of its internal audit, risk management and compliance functions, and the adequacy of the resources allocated to these functions;
- identify key stakeholder groups and set the values and standards so as to ensure that obligations to these stakeholders and shareholders are met;
- consider sustainability issues, e.g. environmental and social factors, as part of its strategic formation;
- to approve annual plan and budgets, key operational matters, major funding proposals, investment and divestment proposals, corporate and financial restructuring, material acquisitions and disposal of assets, convening of shareholders' meetings, review and approve interested person transactions, recommend dividend payments, and share buybacks, where applicable;
- review and ensure that the appropriate policies and practices on corporate governance are in place;
- review and monitor Group policies and practices on compliance with legal and regulatory requirements;
- assess annually the effectiveness of the Board and the Board Committee, and contributions of each director;
- oversee the design and operation of the Company's remuneration policy and compensation framework;
- develop a succession plan for directors and key management personnel of the Company, including the Chief Executive officer ("CEO"), through the Nominating Committee.

Under the terms of reference of the Board of Directors, a Director shall avoid any conflict of interest to the fullest extent possible, and declare any actual and potential conflicts of interest. He/she should not vote on any matter in which he/she has any direct or indirect interest and should recuse himself/herself from the portion of the meeting where there is a potential conflict. In addition, his/her presence should not be counted towards the quorum of any meeting for any resolution where he/she is recused or refrained from voting.

The Group has in place a Code of Conduct and all employees are to demonstrate integrity and professionalism in the workplace. All staff are also required to declare any conflict of interest that he/she may have with the Group.

Every new Director will receive appropriate induction and in-depth briefings by senior management on the Group's structure, business units, operations, and policies when he/she is first appointed to the Board. This is to ensure that each incoming Director is familiar with the Company's business and governance practice.

Upon appointment of each director, the Company will provide a formal letter to the director, setting out the director's duties and obligations.

During the year, the Directors were kept informed of and updated on the following:

- developments in accounting standards and code of corporate governance;
- Group strategies and industry trends and developments in the construction and property development;
 and
- relevant new legislation, regulations and changing commercial risks.

The updates and briefings were facilitated via attendance at conferences and seminars conducted by The Singapore Exchange Securities Trading Limited ("SGX-ST"), other external trainers, circulation of memoranda by Ernst & Young LLP, company secretary, and the Company, including briefings at Board and committee meetings.

Directors are encouraged to attend training courses and conferences conducted by professional organisations or institutions to keep abreast of changes in laws, regulations and financial reporting standards, at the Company's expense.

The approval of the Board is required for certain material transactions, which include the following:

- policy or strategic matters affecting the Group;
- major investment proposals or divestitures;
- reorganisation or substantial transactions which have a material impact on the Group;
- periodic announcements of financial results and annual reports;
- declaration of dividends to shareholders;
- approve the organisational structure of the Company and its key management positions;
- the compensation packages and incentive payment structure for key management positions in consultation with the Remuneration Committee;
- share buyback;
- recommendations for any issuance of shares and subdivision of shares;
- borrowing of funds;
- provision of any corporate guarantees by the Company; and
- any change to the terms of reference of any Board Committees.

All the directors have objectively discharged their duties and responsibilities in every circumstance as fiduciaries in the interests of the Company. To facilitate effective management, the Board has delegated the authority to make certain decisions to the various Board Committees, namely the Audit Committee, Remuneration Committee, Nominating Committee, Investment Committee, and Risk Management Committee. The effectiveness of each Board Committee is also closely monitored. The Board accepts that while these Board Committees have the authority to examine particular issues and will report back to the Board with their decision and/or recommendations, it has not abdicated its ultimate responsibilities. The composition of each Board Committee, the terms of reference for the respective Board Committees and their activities are disclosed in the following paragraphs.

Board and Board Committee meetings have been held regularly and as required by the particular circumstances in each financial year. The Company's Constitution has provided for meetings of Directors and Board Committees to be conducted by means of telephone and video-conference and other methods of simultaneous communication by electronic, telegraphic or other similar means, where applicable, by which the foreign directors who reside overseas could participate in the meetings. Where appropriate, decisions may be taken by way of Directors' circulating resolutions in writing.

The number of meetings held in 2020 and the attendance of each Board member at these meetings was as follows:

Name of Director	Board	Audit Committee	Remuneration Committee	Nominating Committee	
Number of meetings held	5	4	1	2	
Number of meetings attended:					
Mr. Tan Kheng Hwee Andrew	5	4*	1*	N.A.	
Mr. Voon Yok Lin/Voon Chet Chie	5	N.A.	N.A.	N.A.	
Mr. Bruno Sergio Valsangiacomo	4	N.A.	1	N.A.	
Mr. Marcel Poser/Romano William Fanconi	5	N.A.	N.A.	N.A.	
Prof. Yong Kwet Yew	5	4	1	2	
Ms. Luk Ka Lai Carrie	5	4	1	2	
Mr. Soh Gim Teik	5	4	N.A.	2	

^{*} Attendance by invitation

The Nominating Committee has considered each Director's other board representations and principal commitments and is satisfied that each Director is able to carry out and has been adequately carrying out their duties as a Director of the Company and that each Director has given sufficient time and attention to the affairs of the Company and the Group.

The Nominating Committee also determined that each Director has attended and actively participated in the discussions and deliberations of the Board and, where they hold Board Committee membership, of the Board Committees.

Management assists in the preparation of the formal papers for the Board and Board Committee meetings and such papers are circulated in advance of the meetings so as to provide complete, adequate and timely information prior to the meetings. The Management makes available to the Board quarterly management accounts, including explanations for variances between projected and actual results, annual budget reports, and yearly review of business segments and prospects.

In between Board meetings, the Board receives updates on important matters affecting the business from the CEO. The CEO is always available to answer questions from the Directors. In order to ensure that the Board is able to fulfil its responsibilities, the Management is required to provide timely information on matters that require the Board's decision and reports on material operational and financial matters of the Group on an ongoing basis. The Directors also have unrestricted access to the Company's records and information.

Management is invited to attend relevant discussions at Board and Board Committee meetings, where applicable, to address any queries which the Board may have. The Board has separate and independent access to the management, the company secretary and internal and external auditors on all matters whenever they deem necessary.

Where decisions to be taken require expert opinion or specialised knowledge, the Directors, as a group or individually, may seek independent professional advice as and when necessary at the Company's expense. The appointment of such independent professional advisory is subject to approval by the Board.

The role of the company secretary is defined and includes responsibility for ensuring that board procedures are followed and that relevant statutes, applicable rules and regulations are complied with. The company secretary or a representative from the company secretary's office attends all meetings of the Board and Board Committees as well as general meetings. The Board decides on the appointment and removal of the company secretary.

BOARD COMPOSITION AND GUIDANCE

Principle 2: The Board has an appropriate level of independence and diversity of thought and background in its composition to enable it to make decisions in the best interests of the company.

The Company endeavours to maintain a strong and independent element on the Board. The Board comprises five Non-Executive Directors and two Executive Directors with Non-Executive Directors making up a majority of the Board. There are three Independent Directors in the Board including the Chairman of the Board and Independent Directors make up at least one-third of the Board.

The independence of each Independent Director is reviewed annually by the Nominating Committee.

The Company has adopted guidelines set out in the 2018 Code in determining independence of directors. An "independent" director is one who is independent in conduct, character and judgement, and has no relationship with the company, its related corporations, its substantial shareholders or its officers that could interfere, or be reasonably perceived to interfere, with the exercise of the director's independent business judgement in the best interests of the company.

The Nominating Committee and the Board have confirmed the independence of the Company's Independent Directors taking into consideration the following:

- (a) none of the Independent Directors was employed by the Company or any of its related corporations for the current or any of the past three (3) financial years; and
- (b) none of the Independent Directors have an immediate family member who is, or has been in any of the past three (3) financial years, employed by the Company or any of its related corporations and whose remuneration is determined by the remuneration committee.

The independence of each Independent Director is reviewed and determined by the Nominating Committee annually with reference to Mainboard Rule 210(5)(d)(i) and (iii) of the SGX-ST Listing Rules and also based on guidelines set out in the 2018 Code and the individual Director's declaration.

The Board recognises that Independent Directors may over time develop significant insights into the Group's business and operations, and can continue to objectively provide significant and valuable contribution to the Board as a whole. The Board will conduct a rigorous review of the continuing contribution and independence of Independent Directors that have been in office for more than nine (9) years.

The Nominating Committee takes the view that a Director's independence cannot be determined solely and arbitrarily on the basis of the length of tenure. The experience, expertise, professionalism, integrity, objectivity and independent judgement in engaging and challenging the management in the interests of the Company and other stakeholders, performing director's duties in good faith, are more critical measures in ascertaining a Director's independence than the number of years served on the Board.

The Nominating Committee (saved for Prof. Yong Kwet Yew) has assessed and evaluated the performance and contribution of Prof. Yong Kwet Yew and noted that even though Prof. Yong has served more than nine (9) years, his independence as a Director is not affected as he continues to demonstrate his independent leadership and guidance through active participation and objective questioning on matters discussed during the Board and Committee meetings, has led discussions and offered independent views on critical areas of the Group's business and governance issues, for example:

- (a) Key management succession identifying key management personnel, including CEO's succession.
- (b) Strategic development / long term plan of the industry, which can be a different perspective from that of the CEO and/or management.
- (c) Business landscape review and the way forward views which may not, at the first instance, necessarily, be the same as the CEO's and/or management; and
- (d) Liaising with the Non-Executive Directors and representing the majority shareholders on many issues and each time demonstrated his independence in the discussions.

Prof Yong, had on a number of occasions gave independent, valuable and constructive feedbacks pertaining to the risk profile of projects which the management were keen to pursue, thus providing important counterchecks for the management. As a reputable professional in the engineering and construction field, Prof. Yong knows the Group's business and industry very well. He provides excellent advice on the Group's businesses and corporate governance due to his vast experience in other organization and government agencies. As Chairman of the Board, he engages well with shareholders at annual general meetings.

The Nominating Committee (saved for Ms. Luk Ka Lai Carrie) has assessed and evaluated the performance and contribution of Ms. Luk Ka Lai Carrie and noted that even though Ms. Luk has served more than nine (9) years, she has continuously exercised independent judgement for the benefits and best interests of the Company and its stakeholders. She is an effective chairperson of the Audit Committee, very knowledgeable in finance, accounting, legal and governance matters and has many years of working experience relating to the business aspects of the construction and engineering industry. She had independently enquired on key control issues, offered critical insights and independent views during the Board and Committee meetings.

The following selective examples demonstrate her independence:

- (a) As chairperson of the AC, she had independently enquired on key control and performance issues on several occasions and advised the CEO and management to address the issues.
- (b) She has offered critical insight to risks in investment proposed by the management which includes property development and acquisition of companies, and in a few instances, has requested the management to improve the terms of joint venture agreement before final approval, sometimes after a few iterations.
- (c) Key management succession offered important independent views on suitability of candidates for leadership succession and key management personnel including CEO's succession.
- (d) She has offered independent views on long term strategy or plan of the Company.

The Nominating Committee (saved for Mr. Soh Gim Teik) has assessed and evaluated the performance and contribution of Mr. Soh Gim Teik and noted that even though Mr Soh has served more than nine (9) years, he has exercised sound independent business judgement and highlighted potential issues on investment terms, provides comments on internal control issues and areas where improvements are needed. He is very knowledgeable in finance, accounting and governance matters. He had demonstrated a high level of independence in discharging his duties, for example,

- (a) As chairman of the Investment Committee, he had highlighted to the management on potential issues of certain joint venture terms.
- (b) At the meetings of the Audit Committee and the Board, he does not hesitate to comment on internal control issues which require improvement.
- (c) He has offered independent views on long term strategy or plan of the Company.

The Independent Directors communicate regularly to discuss matters relating to the Group's financial performance, corporate governance initiatives, board processes as well as succession planning and leadership development.

Each Independent Director is required to complete a Director's Independence Declaration annually to confirm his/her independence based on the guidelines as set out in the 2018 Code. The Directors must also confirm whether they consider themselves independent despite not having any relationship identified in the 2018 Code.

Based on the declaration and review by the Nominating Committee, all the three (3) Independent Directors have no business relationship with the Company and the Group and have not been directly or indirectly interested in the shares of the Company and the Group. In situations where there may be a potential conflict of interest or lack of impartiality, the respective Independent Directors will recuse themselves completely.

The Nominating Committee and the Board concur that all the three (3) Independent Directors are independent notwithstanding the length of tenure of their service as they have continually demonstrated independence in the conduct, character and judgement, through, inter alia, their contributions to Board discussions and deliberations and the ability and preparedness to exercise independent business judgement and/or decisions for to the best interest of the Company and its stakeholders, without undue reliance, influence or consideration of the interested parties such as the CEO, other directors, controlling shareholders and/or their associates. They have demonstrated strong independent conduct, character, and judgement over the years in discharging their duties and responsibilities as independent directors of the Company with the utmost commitment in upholding the interest of the non-controlling shareholders and other stakeholders. In addition, they have expressed individual viewpoints, debated issues and objectively scrutinized and challenged management. They have sought clarification and amplification as they deemed necessary, including through direct access to the management.

The Board is of the view that the Independent Directors have over the years developed significant insights in the Group's business and operations, and can continue to provide significant and valuable contribution objectively to the Board as a whole. The Board will nevertheless on a continual basis, review the need for progressive refreshing of its Board.

After taking into account these factors, the views of the Nominating Committee and having weighed the need for Board's refreshment against tenure, the Board has considered and determined that Prof. Yong Kwet Yew, Ms. Luk Ka Lai Carrie and Mr. Soh Gim Teik continue to be regarded as Independent Directors of the Company, notwithstanding that they have served on the Board beyond nine years.

The Company recognises and embraces the importance and benefits of having a diverse Board to enhance its performance and has adopted a Board Diversity Policy. The Company believes that diversity is an important attribute of a well-functioning and effective Board and will enhance the decision-making of the Board by utilising the variety of skills, industry and business experiences, gender, age, ethnicity and culture, geographical background and nationalities, tenure of service, and other distinguishing qualities of the members of the Board. All director appointments will be based on merit, having due regards to the overall balance and effectiveness of the Board.

The Board has evaluated its size, composition and skills of its members to ensure an appropriate balance and diversity of skills, experience and knowledge.

The Board comprises members possess a wealth of experience ranging from accounting and finance, engineering, industry knowledge, management and strategic planning who, as a group, provide core competencies necessary to meet the demands facing the Company and the industry and provide leadership of the Company. Key information regarding the directors is set out under the section entitled "Board of Directors" in this Annual Report.

The Board is satisfied that the current size of the Board is appropriate for effective decision-making, given the size, scope and nature of the operations of the Company. It will continue to review the size and composition of the Board for effectiveness.

During Board and Board Committee meetings, our Non-Executive Directors have participated constructively in the mapping of strategic plans and reviewed critically the performance of the CEO and management in meeting goals and objectives. They have informal meetings without the presence of the CEO and management to discuss the performance of the Company and the Group.

Rule 210(5)(d)(iii) of the Mainboard Listing Manual

Rule 210(5)(d)(iii) of the Mainboard Listing Manual which will take effect from 1 January 2022 and provides that a director will not be independent if he has been a director for an aggregate period of more than nine years and his continued appointment as an independent director has to be sought and approved in separate resolutions by (a) all shareholders, and (b) shareholders excluding directors and the chief executive officer, and their respective associates. As part of the Board renewal process, Mr. Soh Gim Teik will be stepping down from the Board at the AGM. The Board proposed to seek the requisite approvals from shareholders for the continued appointment of Prof Yong Kwet Yew and Ms Luk Ka Lai Carrie at the AGM. In view of the uncertain economic conditions and challenging business environment attributable to the ongoing Covid-19 pandemic, an orderly renewal and transition of directors will be in the best interests of the Company.

CHAIRMAN AND CHIEF EXECUTIVE OFFICER

Principle 3: There is a clear division of responsibilities between the leadership of the Board and Management, and no one individual has unfettered powers of decision-making.

The clear division of responsibilities between the Independent Chairman and the Chief Executive Officer ensures a proper balance of power and authority of the Group.

Prof. Yong Kwet Yew has been the Chairman of the Board since 28 April 2008.

The Chairman's role includes the following:

- scheduling meetings that enable the Board to perform its duties responsibly while not interfering with the flow of the Company's operations;
- preparing agendas for meetings in consultation with the CEO;
- exercise control over quality, quantity and timeliness of the flow of information between management and the Board;
- assist in ensuring compliance with Company's guidelines on corporate governance;
- facilitating the effective contribution of the non-executive directors;
- ensuring effective communication with shareholders;
- encourage constructive relations within the Board and between the Board and Management; and
- promote high standards of corporate governance.

Mr. Tan Kheng Hwee Andrew, the Group CEO, and Mr. Voon Yok Lin are Executive Directors of the Company. Together with the management, they are responsible for the daily operations and administration of the Group.

The Board is of the view that power is not unduly concentrated in the hands of one individual nor is there any unfettered powers of decision-making that may compromise accountability and independent decision-making as all decisions and policy changes are conducted through the respective Board Committees, which are chaired by Independent Directors.

The Company has not appointed a lead independent director because the Chairman and the CEO are separate persons and they are not family members. The Chairman is also an Independent Director who is not part of the management team.

BOARD MEMBERSHIP

Principle 4: The Board has a formal and transparent process for the appointment and re-appointment of directors, taking into account the need for progressive renewal of the Board.

The Nominating Committee ("NC") comprises three Independent Directors, namely:

Prof. Yong Kwet Yew - Chairman Ms. Luk Ka Lai Carrie Mr. Soh Gim Teik

The NC was established for the purpose of ensuring that there is a formal and transparent process for all board appointments.

The terms of reference of the NC are:

- To review the structure, size and composition of the Board and Board Committees;
- To review the succession plans for the Board Chairman, Directors, CEO and other senior management;
- To consider, at the request of the Board or the Chairman, all appointments to the Board and upon the
 appointment of a new director, provide a formal appointment letter to the director, setting out the duties
 and obligations as a director;
- To provide advice and recommendations to the Board and the Chairman on renomination of directors to the Board having regard to the director's contribution and performance, for example, attendance, preparedness, participation and candour including, if applicable, as an independent director;
- To determine annually, or whenever necessary during the year, whether or not a director is independent, bearing in mind the circumstances set forth in the 2018 Code and any other salient factors;
- To develop a transparent process for evaluating the performance of the Board and the contributions from the Directors on a year to year basis; and
- To review the training and professional development programmes for the Board.

Selection, appointment and re-appointment of directors

In the search for new directors, the NC will identify the key attributes that an incoming director should have based on the requirements of the Group, its nature of business, attributes of the existing Board members and Board diversity. After the Board has endorsed the key attributes, the search for potential candidates begin by first tapping on existing directors' personal contacts and recommendations of business associates, followed by a shortlisting process by the NC. The NC interviews the shortlisted candidates, before making recommendations for further interview or approval by the Board. Should a controlling shareholder nominate a candidate as a non-executive and non-independent director, the NC will perform an independent assessment as to whether he/she has the appropriate attributes to be a director of a listed company prior to approval by the Board.

In re-appointment of directors as and when their tenure of appointment is due, the NC evaluates several criteria, including qualifications and independence of the director, and his/her contribution and performance to the effectiveness of the Board.

With respect to the re-nomination and re-election of Directors, all Directors of the Company are subject to renomination and re-election at regular intervals and at least once every three years.

The NC is also tasked with deciding whether or not a Director is able to and has been adequately carrying out his duties as a Director, particularly when he has multiple board representations, and to assess the maximum number of listed entity board representations which any one of the Directors may hold.

After conducting reviews, the NC is satisfied that sufficient time and attention are being given by the Directors to the affairs of the Group taking into consideration their attendance and active participation at Board meetings, and other activities besides Board meetings.

Details of the appointment of Directors, including date of initial appointment, date of last re-election, listed company directorships (other than BBR Holdings (S) Ltd) for both current and for the preceding five years, and principal appointments, are set out below:

Name of Director	Date of First Appointment	Date of Last Re-election	Present Principal Commitments ⁽³⁾ (including Listed Directorship)	Past Five Years Principal Commitments ⁽³⁾ (including Listed Directorship)
Mr. Tan Kheng Hwee Andrew	01/04/1994	29/04/2019	Principal Commitments BBR Holdings (S) Ltd and its group of companies	-
Mr. Voon Yok Lin	21/06/2017	23/06/2020	Principal Commitments BBR Construction Systems (M) Sdn Bhd – Managing Director Strengthened Soil Wall (M) Sdn Bhd – Director	Principal Commitments Voon Yok Lin Holdings Sdn Bhd - Director
Mr. Bruno Sergio Valsangiacomo	11/02/1997	29/04/2019	Principal Commitments Switzerland FFC Fincoord Finance Coordinators Ltd Chairman Proceq SA - Chairman Stahlton AG – Vice-Chairman BBR Holding AG - Chairman Tectus SA - Chairman Stahlton Bauteile AG – Vice-Chairman Virtually Live (Switzerland) GmbH - Director Brain Forum – Board member Screening Eagle Technologies AG - Chairman United Kingdom Virtually Live Holding (UK) Ltd. – Board member Vesalius Holding Ltd. – Board member Gibraltar Oximesa Holdings Ltd Director British Virgin Islands Voco Ltd Director Singapore Screening Eagle Dreamlab Pte Ltd – Director	Principal Commitments Switzerland FFC Fincoord Holding AG- Chairman
Mr. Marcel Poser	24/04/2015	23/06/2020	Principal Commitments Switzerland Proceq SA – Executive CO-Chairman BBR VT International Ltd – Chairman Tectus SA – CEO / Director BBR Holding AG – Director United States Proceq USA Inc. – Director Singapore Proceq Asia Pte Ltd – Director Screening Eagle Dreamlab Pte Ltd – Director	Principal Commitments Switzerland Vektor AG – Chairman GEHAG Real Estate AG – Chairman
Prof. Yong Kwet Yew	19/08/1997	29/04/2019	Principal Commitments National University of Singapore – Professor and Senior Vice President Listed Directorships Tritech Group Limited Boustead Projects Limited	-

Name of Director	Date of First Appointment	Date of Last Re-election	Present Principal Commitments ⁽³⁾ (including Listed Directorship)	Past Five Years Principal Commitments ⁽³⁾ (including Listed Directorship)
Ms. Luk Ka Lai Carrie	24/09/1997	23/06/2020	Principal Commitments Carrie Cheong & Ethel Low Consulting Pte Ltd – Director / CEO Carrie Cheong & Associates – Sole- proprietor	-
			<u>Listed Directorship</u> Tiong Woon Corporation Holding Ltd	
Mr. Soh Gim Teik	08/08/2008	23/04/2018	Principal Commitments Agency for Science, Technology and Research (A*Star) - Director Digiassets Exchange (Singapore) Pte Ltd - Director Farrer Park Hospital Pte Ltd - Chairman/ Director The Farrer Park Company Pte Ltd - Director EDBI Pte Ltd - Non-Executive Director Consortium For Clinical Research and Innovation Singapore Pte Ltd (formerly known as Singapore Clinical Research Institute Pte Ltd) - Director Science Centre Board - Deputy Chairman/Director Finix Corporate Advisory LLP - Partner Advisory Committee on Accounting Standards with Accountant-General's Office - Member Audit and Risk Committee of MOH Holdings Pte Ltd - Chairman	Principal Commitments National Healthcare Group Pte Ltd - Director Listed Directorships QAF Limited UMS Holdings Limited KS Energy Limited
			<u>Listed Directorships</u> Wilmar International Limited	
Mr. Romano William Fanconi ⁽¹⁾	24/04/2015	-	Principal Commitments Switzerland FFC Fincoord Finance Coordinators Ltd. – Managing Partner Tectus S.A. – Board member Proceq S.A. – Board member BBR Holding A.G. – Board member BBR VT International Ltd – Board member GEHAG Real Estate AG – Board member Vektor AG (in Liquidation) - Liquidator Virtually Live (Switzerland) GmbH - Director NeuroPro AG – Chairman	Principal Commitments Switzerland FFC Fincoord Holding AG - Board United States Proceq US Inc Director China Proceq Trading (Shanghai) Co. Ltd Supervisor
			<u>United Kingdom</u> Virtually Live Holding Ltd Director Vesalius Holdings Ltd - Director	<u>Island</u> Icelandic Water Holdings hf. – Board member
			<u>Canada</u> Contessa Development Inc. – Board member	Board member
			<u>Singapore</u> Proceq Asia Pte Ltd - Director	
Mr. Voon Chet Chie ⁽²⁾	21/06/2017	-	Principal Commitments BBR Construction Systems (M) Sdn Bhd - Director (Operation)	Principal Commitments Voon Yok Lin Holdings Sdn Bhd - Director

⁽¹⁾ Alternate director to Mr. Marcel Poser

⁽²⁾ Alternate director to Mr. Voon Yok Lin

Principal appointments includes all commitments which involve significant time commitment such as full-time occupation, consultancy work, committee work, non-listed company board representations and directorships, and involvement in non-profit organisations.



All retiring directors are subject to an assessment by their peers and NC on factors such as level of participation and effectiveness in meetings, depth of industry experience and business knowledge. Based on the assessment collated, the NC would recommend re-election of the retiring directors at each annual general meeting.

In accordance with Regulation 111 of the Constitution of the Company, the following Directors are due to retire at the Annual General Meeting ("AGM"):

Mr. Tan Kheng Hwee Andrew Mr. Bruno Sergio Valsangiacomo

Mr. Soh Gim Teik

As part of the Board renewal process, Mr. Soh Gim Teik will retire as Director at the forthcoming AGM and will not be seeking re-election. Hence the Directors seeking re-election at the AGM are Mr. Tan Kheng Hwee Andrew and Mr. Bruno Sergio Valsangiacomo.

The NC has recommended Mr. Tan Kheng Hwee Andrew and Mr. Bruno Sergio Valsangiacomo for re-election as Directors of the Company at the AGM. In making its recommendations, the NC evaluates their contributions and performance at the Board, board committees, participation and any special contributions.

If re-elected at the AGM, Mr. Tan Kheng Hwee Andrew will remain as an Executive Director and a member of the Investment Committee.

If re-elected at the AGM, Mr. Bruno Sergio Valsangiacomo will remain as a Non-Executive Director of the Company and a member of the Remuneration Committee.

Alternate Directors

Mr. Marcel Poser has appointed Mr. Romano William Fanconi as his alternate director on 24 April 2015 to facilitate full board attendance and representation by the controlling shareholder, BBR Holding AG, Switzerland at each Board meeting. Mr. Marcel Poser is a foreign Non-Executive Director and his alternate shall attend Board meetings should he be unable to do so. Mr. Romano William Fanconi was appointed after the NC and the Board had reviewed and concluded that he would similarly have qualified as a Non-Executive Director. He bears all the duties and responsibilities of a director.

Similarly, Mr. Voon Yok Lin has appointed his son, Mr. Voon Chet Chie as his alternate director on 21 June 2017 to facilitate board attendance at each board meeting. Mr. Voon Yok Lin is a foreign Executive Director and his alternate shall attend Board meetings should he be unable to do so. Mr. Voon Chet Chie has building and construction experience in both public and private sectors in Malaysia and is currently the Director (Operations) at BBR Construction Systems (M) Sdn Bhd tasked with overseeing the company's operation and technical functions, in addition to business improvement initiatives. With his qualification, experience and the industry knowledge that he possesses, the NC and the Board had approved his appointment as an alternate director.

The NC is responsible for reviewing the independence of each Director on an annual basis. The details of the review conducted is set out under Principle 2 of this report.

BOARD PERFORMANCE

Principle 5: The Board undertakes a formal annual assessment of its effectiveness as a whole, and that of each of its board committees and individual directors.

An annual board evaluation process has been implemented by the NC for assessing the effectiveness of the Board as a whole and that of each of its Board Committees, as well as the contribution by the Chairman and each individual director to the Board. The assessment parameters which had been approved by the Board include, among other things, Board's composition, performance, process and procedures, risk management and internal controls, individual director's competencies such as accounting or finance, business or management experience, industry knowledge, strategic planning experience, leadership and communication skills and customer-based experience or knowledge, contributions to the Board and long-term strategies of the Company. Changes, if any, to the assessment parameters are justified by the Board.

Based on the evaluation for 2020, the NC is satisfied that the Directors have shown commitment and devoted sufficient time in discharging their responsibilities adequately towards the Group, notwithstanding that some of the Board members have multiple board representations. Since multiple board representations do not hinder them from carrying out their duties as Directors of the Company, the Board has not set a maximum limit on the number of listed companies' board representations for its Directors.

No external consultant has been engaged to facilitate the annual board evaluation process. The Company Secretary facilitated the evaluation without engaging an external consultant.

The Board and the NC strive to ensure that Directors on the Board possess the experience and knowledge that are critical to the Group's business, and that each Director brings to the Board an independent and objective perspective to enable balanced and well-considered decisions to be made.

REMUNERATION MATTERS

Procedures for Developing Remuneration Policies

Principle 6: The Board has a formal and transparent procedure for developing policies on director and executive remuneration, and for fixing the remuneration packages of individual directors and key management personnel. No director is involved in deciding his or her own remuneration.

The Remuneration Committee ("RC") comprises three Non-Executive Directors, with two of its members, including the Chairman, being Independent Directors. They are:

Prof. Yong Kwet Yew - Chairman Mr. Bruno Sergio Valsangiacomo

Ms. Luk Ka Lai Carrie

The RC is responsible for ensuring a formal and transparent procedure for developing policy on executive remuneration, and for fixing the remuneration packages of individual Directors and key management personnel. No director is involved in deciding his own remuneration.

The duties and responsibilities of the RC include, among others:

- review and recommend to the board a framework of remuneration for the Board and key management personnel ("KMP");
- review the specific remuneration packages for each director and the CEO (or executive of equivalent rank if the CEO is not a director) as well as KMP. Remuneration includes, but not limited to director fees, salaries, allowances, bonus, options, share-based incentives and benefits in kind;
- review all aspects of remuneration, including the termination clause of the service contracts of the CEO and KMP to ensure that it is fair and reasonable and not overly generous; and
- review and recommend salary adjustments and bonuses of the CEO and KMP at each year-end.

Recommendations from the RC are submitted to the entire Board for endorsement.

The RC deems unnecessary to seek expert advice on remuneration to Directors. In its deliberations, the RC takes into consideration industry practices and norms in compensation, in addition to the Company's relative performance to the industry.

The Board has reviewed the composition of the RC which comprises entirely Non-Executive Directors to minimise the risk of any potential conflict of interest. Although Mr. Bruno Sergio Valsangiacomo, a member of the RC, is deemed to be a substantial shareholder of the Company, the Board is of the view that the risk for any potential conflict is minimal.

LEVEL AND MIX OF REMUNERATION

Principle 7: The level and structure of remuneration of the Board and key management personnel are appropriate and proportionate to the sustained performance and value creation of the company, taking into account the strategic objectives of the company.

The remuneration structure of the CEO and key executives comprises fixed and variable compensation components. The fixed compensation consists of basic salary and fixed allowances, and variable compensation, in the form of bonus and performance shares. The variable compensation is approved by the RC upon the achievement of individual and corporate performance conditions which are aligned with the interests of shareholders and other stakeholders and promotes long-term success of the Company and the Group.

No personnel is entitled to termination, retirement and post-employment benefits. The Company has not structured any contractual provisions in employee appointment letters to reclaim incentive components of remuneration in exceptional circumstances of misstatements of financial results or misconduct resulting in financial loss to the Company. If such events were to occur, it shall avail itself to existing legal remedies to recover excessive incentives paid.

The Independent Directors and Non-Executive Directors are paid directors' fees only, the value of which has taken into consideration the effort, time spent, scope and extent of responsibilities and benchmarked against market expectations. Accordingly, the RC views that directors' fees of the Non-Executive Directors are not over-compensated. The yearly fees are recommended by the RC, endorsed by the Board and will be subject to approval by members of the Company at annual general meetings. Travelling and accommodation expenses of overseas Non-Executive Directors to board and general meetings in Singapore are reimbursed by the Company.

The RC determined that the remuneration is appropriate to attract, retain and motivate the directors to provide good stewardship to the Company and KMP to successfully manage the Company for the long term.

DISCLOSURE ON REMUNERATION

Principle 8: The company is transparent on its remuneration policies, level and mix of remuneration, the procedure for setting remuneration, and the relationships between remuneration, performance and value creation.

Directors of the Company

The remuneration bands and components in percentage terms of the Directors' remuneration based on amounts received in financial year 2020 are as follows:

Name of Director	Basic salary	Variable performance bonus	Benefits- in-kind and others	Director's fee	Total
	%	%	%	%	%
Above \$500,000 and below \$750,000					
Mr. Tan Kheng Hwee Andrew	87	6	4	3	100
Below \$250,000					
Mr. Voon Yok Lin	79	7	4	10	100
Mr. Voon Chet Chie (1)	89	9	2	_	100
Mr. Bruno Sergio Valsangiacomo	_	_	_	100	100
Mr. Marcel Poser/					
Mr. Romano William Fanconi (2)	-	_	_	100	100
Prof. Yong Kwet Yew	-	_	_	100	100
Ms. Luk Ka Lai Carrie	-	_	_	100	100
Mr. Soh Gim Teik	_	_	_	100	100

alternate director to Mr. Voon Yok Lin

The Board is of the view that due to competitive reasons, the total remuneration of each director is not disclosed.

The Directors' fees for financial year 2019 amounted to \$290,000.00 were paid in financial year 2020 after approval by the members at the annual general meeting held on 23 June 2020.

alternate director to Mr. Marcel Poser

Key Management Personnel ("KMP")

Compensation of KMP consists of salary, bonus and performance share awards that are dependent on the performance of the Company, the Group and individual performance.

The remuneration bands and components in percentage terms of the top five KMP are as follows:

Remuneration Band	Number of key executives	Basic salary	Variable performance bonus	Benefits- in-kind and others	Total
		%	%	%	%
\$250,000 to below \$500,000	3	88	11	1	100
Below \$250,000	2	88	12	_	100

The Board is of the view that given the sensitive and confidential nature of employees' remuneration, detailed disclosure of the compensation for KMP is not in the best interests of the Company and the Group. Such disclosure would disadvantage the Group in relation to its competitors and may affect adversely the cohesion and spirit of teamwork prevailing among the employees of the Group.

The annual aggregate remuneration paid to the top five KMP (excluding the CEO) for the financial year 2020 is approximately \$\$1,488,000.

Immediate Family Members of Director, Chief Executive Officer or Substantial Shareholder

There was no employee who is an immediate family member of a Director, CEO or Substantial Shareholder of the Company and whose remuneration exceeds \$\$100,000 for the financial year ended 31 December 2020.

ACCOUNTABILITY AND AUDIT

Risk Management and Internal Controls

Principle 9: The Board is responsible for the governance of risk and ensures that Management maintains a sound system of risk management and internal controls, to safeguard the interests of the company and its shareholders.

In 2013, the Board established a Risk Management Committee ("RMC") which reports to the Audit Committee ("AC") to oversee all aspects of risk governance. The RMC has developed BBR's enterprise risk register, which involved identifying and evaluating key business risks, likely consequences should the event occur and mitigating controls in place to manage these risks. More importantly, the RMC's role is to constantly monitor identified risks and pre-empt new risks in a dynamic operating environment.

Members of the RMC comprise the management of the key operating units of the Group.

The Risk Management Report is on pages 137 to 142.

The Board and the AC are satisfied that there is adequate and effective material internal control in place for the Group to address financial, operational, compliance and information technology risks after considering the following:

- The Board, through the AC, is responsible for oversight of the risk management responsibilities, internal controls and governance processes delegated to management;
- Internal auditors ("IA") plans its internal audit schedules independently in consultation with the management on an annual basis and submits the internal audit plan to the AC for approval. The AC also meets with the IA at least once a year without the presence of the management to gather feedback on the management's level of cooperation and other matters that warrant the AC's attention. All internal audit reports are submitted to the AC for deliberation, with copies of these reports extended to the relevant senior management for prompt corrective actions as recommended. Furthermore, IA's summary of findings, recommendations and updates on management actions taken are discussed at the half-yearly AC meetings together with the external auditors;

- The AC reviews the audit plans of the external auditors of the Company and ensures the adequacy of controls for the accounting system. The AC held discussions with the management and the auditors on the observations of the auditors in the management letter. The AC was generally satisfied with the management's responses during the discussions and suggested improvements, where appropriate;
- The AC reviews the half-yearly and annual financial statements, the auditors' report on the annual financial statements of the Group and the Company and the significant matters together with the external auditors and management before their submission to the Board of Directors;
- The AC evaluates the effectiveness of the Group and the Company's material internal controls, including financial, operational, compliance and information technology controls and risk management via reviews carried out by the IA and observations of the external auditors;
- The AC reviews interested person transactions in accordance with the requirements of the SGX-ST Listing Manual;
- The AC and the Board are satisfied that policies and procedures for key business processes had been established. These include ISO procedures, financial policies, standard operating procedures, conflict of interest policy and a whistle blowing mechanism;
- For financial year 2020, the Board has received assurance from the CEO and Chief Financial Officer ("CFO") that, to the best of their knowledge, the financial records have been properly maintained and the financial statements give a true and fair view of the operations and finances of the Company and the Group;
- The Board has also received assurance from the CEO and the responsible KMP, that the risk management
 and internal control systems are adequate and effective, based on the established risk management and
 internal control systems, work performed by the internal and external auditors and reviews performed by
 Management; and
- All directors and executive officers have submitted undertakings that they have complied with Rule 720(1)
 of the SGX-ST Mainboard Listing Rules.

The system of internal controls maintained by the management is adequate and effective to meet the needs of the current business environment. However, the Board notes that the review of the Group's systems of internal control is a continuing process and there is always room for improvement having regard that no system of internal controls could provide absolute assurance against the occurrence of material errors, poor judgement in decision making, human error, natural disasters, losses, fraud or other irregularities. The system of internal controls adopted by the Group is therefore designed to manage rather than eliminate the risk of failure to achieve business objectives.

Based on (i) the established risk management framework; (ii) the internal control systems in place and (iii) the work performed by the internal and external auditors, the Board, with the concurrence of the AC, is of the opinion that the Group's internal controls, including financial, operational, compliance and information technology controls, and risk management systems were adequate and effective as at 31 December 2020.

AUDIT COMMITTEE

Principle 10: The Board has an Audit Committee ("AC") which discharges its duties objectively.

The AC comprises three Directors, all of whom are Independent Directors, namely: Ms. Luk Ka Lai Carrie - Chairperson Prof. Yong Kwet Yew Mr. Soh Gim Teik

Ms. Luk Ka Lai Carrie, the AC Chairperson and Mr. Soh Gim Teik are well qualified to discharge their duties, as they possess the necessary recent and relevant accounting and related financial management expertise and experience.

None of the AC members were ever previous partners of the Company's external auditor, Ernst & Young LLP, nor do they have any financial interest in the auditing entity.

The duties and responsibilities of the AC include those described in the Companies Act, Chapter 50 and the 2018 Code. The main responsibilities include:

 review the significant financial reporting issues and judgements so as to ensure the integrity of the financial statements of the company and any announcements relating to the company's financial performance;

- review at least annually the adequacy and effectiveness of the Company's internal controls and risk management systems;
- review the assurance from the CEO and the CFO on the financial records and financial statements;
- review and make recommendations to the Board on the proposals to the shareholders on the appointment, re-appointment and removal of the external auditors of the Company and the Group, including fixing their remuneration and terms of engagement;
- review the audit plan of the external and internal auditors;
- review the adequacy, effectiveness, independence, scope and results of the external and internal audit functions and ensure coordination between external and internal auditors and the management;
- oversee the establishment and operation of the whistleblowing process in the Company and review
 policies and arrangements for concerns about possible improprieties in financial reporting or other
 matters to be safely raised, independently investigated and appropriately followed up;
- review the Group's financial and operating results and accounting policies;
- review the consolidated financial statements of the Group before submission to the Board together with the external auditors' report on those financial statements;
- review the half-yearly and full-year announcements as well as the related press releases (if any) on the results and financial position of the Group before submission to the Board for approval for release to SGX-ST; and
- review interested person transactions to ensure that each has been conducted on an arm's length basis.

The AC has explicit authority to investigate any matter within its charter, full access to and co-operation of management and full discretion, to invite any Director or executive officer to attend its meetings, and reasonable resources to enable it to discharge its functions properly. The CEO and the CFO were invited to attend meetings of the AC to report and brief the Committee on the financial and operational performance of the Group and answer queries raised by the AC.

The AC has reviewed the half-yearly and full-year financial statements of the Group in conjunction with the report issued by external auditors before announcement on SGXNET. Since the cessation of quarterly reporting by the Company on SGXNET in 2020, the AC and the Board has continued to monitor the Group's quarterly results.

The following significant matters were highlighted by external auditors as key audit matters (KAMs) for the financial year ended 31 December 2020, which was discussed with management and reviewed by the AC.

Significant matters	How the AC reviewed the matter and what decision was made
Revenue recognition on construction contracts	The AC reviewed the approach and methodology applied to the revenue recognition on construction contracts where revenue is recognised over time based on the Percentage of Completion ("POC"). The AC considered the approach and methodology used to be appropriate for its nature of business and they are in line with prevailing accounting standards and business practices. The AC has also reviewed management's judgement and assumptions used in the determination of POC.
Provision for expected credit loss on trade receivables and contract assets	The AC reviewed the approach and methodology applied to the provision for credit loss on trade receivables and contract assets. This comprise recognising appropriate amounts of loss allowance, and the identification of credit impaired debtors on trade receivables and contract assets balances. The Group has established a provision matrix to calculate expected credit losses that is based on historical credit loss experience, adjusted for forward-looking factors specific to the debtors and the economic environment.
Recoverability of investments in development properties	The AC was in constant discussion with Management on the developments of the Group's property development project to understand the project's progress, sales and marketing strategies, sales results etc. The AC also reviewed the basis of capitalising of development costs and management's judgement and assumptions in the determination of the net realizable value of the development properties.

Details on the KAMs can be found in the Independent Auditor's Report on pages 25 to 27. Based on its review as well as discussion with Management and the external auditors, the AC is satisfied that the KAMs have been properly dealt with.

In the AC meetings held quarterly during the financial year, the AC has reviewed all interested person transactions entered into by the Group. From the review, the AC is satisfied that all such transactions have been conducted on an arm's length basis and has recommended to the Board for the approval of those transactions.

The AC has reviewed the work performed by the external auditors, Ernst & Young LLP, after taking into consideration the relevant guidelines issued to the Audit Committees by Singapore Exchange Trading Limited and/or the Singapore Accounting & Corporate Regulatory Authority.

After taking into consideration the adequacy of the resources and experience of Ernst & Young LLP (including the audit partner in charge of auditing the Company), the other audit engagements of Ernst & Young LLP, the number and experience of supervisory and professional staff assigned to review the Group as well as the Group's size and structure, the Audit Committee and the Board are of the view that Ernst & Young LLP has been able to assist the Company in meeting its audit obligations.

The Company engages Ernst & Young LLP for all its Singapore incorporated subsidiaries, associate and joint venture companies as well as significant foreign-incorporated subsidiaries.

Accordingly, the Company is in compliance with Rules 712 and 715 of the SGX-ST Mainboard Listing Rules.

In accordance with Rule 1207(6) of the SGX-ST Mainboard Listing Rules, the audit fees paid to Ernst & Young LLP for their audit and non-audit services for the financial year ended 31 December 2020 for the Group, including associates and joint ventures, amounted to \$\$219,000 and \$\$1,500 respectively.

The AC has conducted an annual review of non-audit services provided by the external auditors to the Group and is satisfied that the nature and extent of such services do not affect the independence of the external auditors.

The AC is satisfied with the independence and objectivity of the external auditors and recommends to the Board the nomination of the external auditors for re-appointment.

The AC meets the external auditors without the presence of the management annually. The external auditors have attended AC meetings held during the financial year to present their audit reports, where applicable.

The Company has in place a whistle-blowing framework which serves to encourage and provide a channel whereby employees may, in good faith and in confidence, raise concerns about possible improprieties in financial reporting and other concerns, to ensure independent investigation of such matters and appropriate follow-up action. There have been no reported incidents pertaining to whistle-blowing for the financial year 2020.

The Company has established an internal audit function that is independent of the activities it audits. The internal audit function is presently outsourced and conducted by One e-Risk Services Pte Ltd, a professional risk advisory company. Their appointment, removal, evaluation and compensation are approved by the AC. The Company has given the IA full access to its documents, records, premises and personnel in the course of their work.

The internal audit function is independent and reports directly to the AC. To ensure the adequacy of the internal audit function, the AC meets at least once a year to review the internal audit findings and to approve the annual internal audit plans. Annual reviews are conducted on the adequacy and effectiveness of the Company's risk management and internal control systems, which may include financial, operational, compliance and information technology controls. The members of the AC have unrestricted access to the IA on all matters whenever they deem necessary and have met the IA without the presence of the Management at least once annually.

The IA meets the standards set by recognised professional bodies, including the Standards for the Professional Practice of Internal Auditing set by The Institute of Internal Auditors.

The AC has reviewed the adequacy of the Company's internal audit functions and is satisfied that it is independent, effective, adequately resourced and has appropriate standing within the Company.

The AC will continue to review the adequacy of the internal audit function annually.

SHAREHOLDER RIGHTS AND ENGAGEMENT

Shareholder Rights and Conduct of General Meetings

Principle 11: The company treats all shareholders fairly and equitably in order to enable them to exercise shareholders' rights and have the opportunity to communicate their views on matters affecting the company. The company gives shareholders a balanced and understandable assessment of its performance, position and prospects.

The Directors and management are mindful of the obligation to provide shareholders with information on all major developments and other material information that affects the Group on a timely basis. The Company does not practice selective disclosure of material information.

Information is communicated to shareholders on a timely basis through:

- Annual reports and circulars that are prepared and issued to all shareholders;
- SGXNET announcements and press releases, where applicable;
- Half-yearly financial results and annual reports are broadcast via SGXNET within the prescribed period;
 Notices and explanatory notes of the general meetings; and
- the Company's website at http://www.bbr.com.sg

The Board provides shareholders with a balanced and understandable assessment of the Group's financial performance, position, and prospects through the announcement of half-yearly and annual financial results and press release (where appropriate) via SGXNET.

Shareholders can access both general information such as business activities, project history, as well as investor-related information on the Group via the Company's website.

Conduct of General Meetings

Prior to the onset of Covid-19 pandemic in early 2020, shareholders are notified of general meetings within the prescribed period before the scheduled date of such meetings via notices in annual reports or circulars, announcements on SGXNET and advertisements in the Business Times. Members are entitled to attend all general meetings so as to participate effectively and vote. They are also given the opportunity to share and communicate their views and seek clarification with the Board on issues relating to the Group's performance either formally at or informally after the meeting. Shareholders are informed of the rules, including voting procedures that govern general meetings of members at the commencement of each meeting.

The company tables separate resolutions at general meetings of shareholders on each substantially separate issue with provision of explanatory notes unless the issues are interdependent and linked so as to form one significant proposal. Where the resolutions are "bundled", the company explains the reasons and material implications in the notice of meeting. No such resolutions were tabled in the previous annual general meeting held

All resolutions tabled at general meetings are voted by poll in the presence of scrutineers from One e-Risk Services Pte Ltd. Results of the polling are made known to members before the meeting is concluded and announced on the SGXNET immediately after the meeting.

All Directors and the Chief Financial Officer will strive to attend general meetings to address any questions and concerns of the shareholders. The external auditors will also be present to address shareholders' queries about the conduct of audit, the preparation and content of the auditor's report.

The Company's constitution allows for absentia voting at general meetings of shareholders. Banking corporation or subsidiary of such corporation whose business includes the provision of nominee services and person that provide custodial services for securities and who holds shares of the Company in that capacity are entitled to appoint more than two proxies to attend, speak and vote at general meetings.

Conduct of 2020 AGM

In view of the Covid-19 pandemic, the AGM was held on 23 June 2020 pursuant to the Covid-19 (Temporary Measures) (Alternative Arrangements for Meetings for Companies, Variable Capital Companies, Business Trusts, Unit Trusts and Debenture Holders) Order 2020 (the "Order") which was gazetted on 13 April 2020. Shareholders were invited to participate in the virtual 2020 AGM by (a) observing and/or listening to the AGM proceedings via live audio-visual webcast or live audio-only stream; (b) submitting questions in advance of the 2020 AGM; and (c) appointing the Chairman of the Meeting as proxy to attend, speak and vote on their behalf at the 2020 AGM. The Chairman and CEO were present in person at the virtual 2020 AGM proceedings, while the rest of the Directors joined the 2020 AGM by way of video conference. We have disclosed, on our website and SGXNET, the names of the Directors and senior executives who attended the 2020 AGM held by way of electronic means as well as detailed records of the proceedings including responses to questions raised by shareholders in advance of the 2020 AGM.

The Company publishes the minutes of general meetings on its corporate website as well as through announcements via SGXNET. The minutes will include information of the Directors, management and, where relevant, the external auditor and advisors who attended the meeting, details of any questions raised by members and the answers given by the Board and/or management. The minutes of the previous AGM held on 23 June 2020 was announced and published on 26 June 2020.

Conduct of 2021 AGM

Due to prevailing Covid-19 restrictions, shareholders will not be able to attend our 2021 AGM in person. Instead, we will be holding our 2021 AGM by electronic means on 26 April 2021 and shareholders are invited to participate at our virtual 2021 AGM by (a) observing and/or listening to the 2021 AGM proceedings via live audio-visual webcast or live audio-only stream; (b) submitting questions in advance of, or "live" at, the 2021 AGM; and (c) appointing the Chairman of the Meeting as proxy to attend, speak and vote on their behalf at the 2021 AGM. Details of the steps for pre-registration, submission of questions and voting at the 2021 AGM by shareholders, including CPF and SRS investors, are set out in a separate announcement released on SGXNET on 6 April 2021. In view of the constantly evolving Covid-19 situation in Singapore, we may be required to change our arrangements for the AGM at short notice and shareholders should check SGXNET for the latest updates on the status of the 2021 AGM.

Dividend Policy

The Company does not have a fixed dividend policy in place. In determining the annual dividend payout, the Board will consider setting aside sufficient funds for investments, capital expenditure, equity contribution for property development projects, working capital and other requirements as the Board may deem fit for the best interests of the Company and the Group.

No dividend has been proposed for FY2020 in view of current challenging business environment.

ENGAGEMENT WITH SHAREHOLDERS

Principle 12: The company communicates regularly with its shareholders and facilitates the participation of shareholders during general meetings and other dialogues to allow shareholders to communicate their views on various matters affecting the company.

The annual general meetings and extraordinary general meetings are the principal forums for dialogue with shareholders and venues for shareholders to express their views on various matters affecting the Company and to stay informed of the Group's strategy and goals. Shareholders and members are encouraged to participate in the meetings by raising relevant questions or to seek clarification on the motions to be debated and decided upon. According to the Company's constitution, a member who is not a relevant intermediary, is entitled to attend, speak and vote at general meetings may either vote in person or appoint not more than two proxies to attend, speak and vote on his behalf. Member who is a relevant intermediary, either banking corporation, its wholly-owned subsidiary that provide nominee services or a person that provide custodial services for securities, may appoint more than two proxies to attend, speak and vote at the general meetings.

The chairpersons of the respective committees are present and available to address questions at general meetings. The external auditors are invited to general meetings, in particular, the annual general meetings, to assist the Directors in addressing any relevant queries by the members.

The Directors and management of the Company continue to place emphasis on its investor relations efforts to engage and strengthen relationships with shareholders. It believes that regular, timely, effective and fair communication with shareholders is part of good corporate governance practices.

The Investor Relations team communicates with financial analysts to update them on the latest corporate development and at the same time address their queries, if any. The CEO and CFO may hold analysts' briefings on the Company's financial results and business updates after they have been announced on SGXNET. Interviews with the appropriate media may be organised from time to time.

Shareholders with questions may contact the Company's investor relations which are managed by Waterbrooks Consultants Pte Ltd, through the Company's website at www.BBR.com.sg, from which Shareholders can access, provides all publicly announced financial information, corporate announcements, press releases and annual reports which shareholders can access at any time.

MANAGING STAKEHOLDERS RELATIONSHIP

Engagement with Stakeholders

Principle 13: The Board adopts an inclusive approach by considering and balancing the needs and interests of material stakeholders, as part of its overall responsibility to ensure that the best interests of the company are served.

The Group has regularly engaged its stakeholders through various mediums and channels to ensure that the business interests are aligned with those of the stakeholders, to understand and address the concerns so as to improve services and products' standards, as well as to sustain business operations for long term growth.

The stakeholders identified are those who have impacted by or who are able to impact the Group's business and operations, they are our future generation, employees, customers, suppliers and the community.

The Group has undertaken a process to determine the environmental, social and governance (ESG) issues which are important to these stakeholders. These issues form the materiality matrix upon which targets, performance and progress are reviewed by the Board annually.

Having identified the stakeholders and the material issues, the Company has mapped out the key areas of focus in relation to the management of the respective stakeholder relationships.

More information is available in the annual Sustainability Report, which will be published by the Company at a later date, a copy of which will be made available on the Company's website in due course.

ADDITIONAL INFORMATION

Dealings in the Company's Shares (Rule 1207(19) of the SGX-ST Listing Manual)

The Company has adopted policies in line with the requirements of the listing rules of SGX-ST on dealings in the Company's securities. The Company and all officers and employees of the Group are not allowed to deal in the Company's shares while in possession of unpublished material price-sensitive information and on short-term considerations, and during the period commencing two weeks before the announcement of the Company's Half-yearly financial statements and one month before the announcement of the Company's full year financial statements up till the date when the relevant announcements have been released.

Risk Management Policies and Processes (Rule 1207(4)(b)(iv) of the SGX-ST Listing Manual)

The Group's overall risk management policy aims to minimise potential adverse effects on the financial performance of the Group. The Group has adopted risk management policies and processes that seek to mitigate these risks in a cost-effective manner.

Information on risk management, policies and processes are disclosed in the financial statements as well as Risks Management Report on pages 137 to 142.

Material Contracts (Rule 1207(8) of the SGX-ST Listing Manual)

There were no material contracts entered into by the Company and its subsidiaries in financial year 2020, save as disclosed under "Interested Person Transactions" in this section and in the financial statements, which involved the interests of the CEO, any director or controlling shareholders of the Company.

Interested Person Transactions (Rule 907 of the SGX-ST Listing Manual)

No general mandate has been obtained for interested person transactions pursuant to Rule 920(1) of the SGX-ST Mainboard Listing Rules. The aggregate value of interested person's transactions carried out during the financial year ended 31 December 2020 by the Group was as follows:

Aggregate value of all interested person transactions during the financial year under review (excluding transactions less than \$100,000 and transactions conducted under shareholders' mandate pursuant to Rule 920)

Aggregate value of all interested person transactions conducted under shareholders' mandate pursuant to Rule 920 (excluding transactions less than \$100,000)

Name of interested person

	S\$'000	S\$'000
BBR VT International Ltd (A related corporation of BBR Holding AG, Switzerland, a controlling shareholder of the Company)	699	-
Tan Kheng Hwee Andrew (Director and Chief Executive Officer)	1,914#	-

The above interested persons' transactions were carried out on arm's-length basis.

As per SGXNet announcement dated 26 November 2020 entitled "Sale of Property Unit To Interested Person".

Sustainability Report (Rules 711A and 711B of the SGX-ST Mainboard Listing Rules)

The Board recognises the importance of sustainability in our Group's business operations and performance and oversees the overall strategic plan including considering sustainability and environmental issues as part of our strategic formulation. It is our belief that building a sustainable business is vital to our continued success and that we must be fully accountable for our impact on the environment, our customers, our people and our community as well as its financial performance.

Therefore, the Group has continuously sought to minimise the environmental impact of its activities by reducing carbon footprint through energy conservation. All our employees are urged to minimize paper wastage at work by adhering to our internal paper usage reduction guidelines. For example, double-sided printing is set as a default, lower grammage paper is used for daily printing, and blank sides of unneeded single-sided copies are used for printing drafts. In addition, the Board emphasises the need to provide and maintain a safe and healthy work environment for the Company's employees. Given the high risk nature of construction activities, we place greater emphasis on health and safety training, awareness, procedures and general education, and aim to develop a culture whereby safety is ingrained into each and every employee and subcontractor working with us.

Information on the Group's Corporate Social Responsibility policies and practices will be included in its Sustainability Report which will be released via SGXNET within 5 months of its financial year end.

Mr Tah Kheng Hwee Andrew and Mr Bruno Sergio Valsangiacomo are the Directors who are seeking re-election at the forthcoming Twenty-seventh Annual General Meeting of the Company to be convened on Monday, 26 April 2021 at 4.00 p.m. (the "Retiring Directors").

Pursuant to Rule 720(6) of the Listing Manual of the Singapore Exchange Securities Trading Limited, the information relating to the Retiring Directors, in accordance to Appendix 7.4.1 to the Listing Manual of the SGX-ST is set out below:

	Mr. Tan Kheng Hwee Andrew	Mr. Bruno Sergio Valsangiacomo
Date of Appointment	01/04/1994	11/02/1997
Date of last re-appointment (if applicable)	29/04/2019	29/04/2019
Age	66	65
Country of principal residence	Singapore	Switzerland
The Board's comments on this appointment (including rationale, selection criteria, and the search and nomination process)	The Board has considered the recommendation of the Nominating Committee and assessment of Mr Tan Kheng Hwee Andrew's qualification, expertise, experience and commitment in the discharge of his duties as a Director, inter alia, and is satisfied that he will continue to contribute to the Board.	The Board has considered the recommendation of the Nominating Committee and assessment of Mr Bruno Sergio Valsangiacomo's qualification, expertise, experience and commitment in the discharge of his duties as a Director, <i>inter alia</i> , and is satisfied that he will continue to contribute to the Board.
Whether appointment is executive, and if so, the area of responsibility	Executive He is responsible for the strategic management and business development of the Group.	Non-Executive
Job Title (e.g. Lead ID, AC Chairman, AC Member etc.)	Executive Director and Chief Executive Officer, Member of the Investment Committee	Non-Executive Director, Member of the Remuneration Committee
Professional qualifications	Mr Tan holds a Bachelor Degree of Engineering (Honours) from the then University of Singapore (now the National University of Singapore) and a Master of Science in Civil Engineering from the National University of Singapore. He is also a registered Professional Engineer with the Professional Engineers Board Singapore, and a senior member of the Institute of Engineers, Singapore	Mr Valsangiacomo holds a Bachelor of Business Administration from the School of Economics and Administration in Zurich.
Working experience and occupation(s) during the past 10 years	From 1994 to present: Executive Director of BBR Holdings (S) Ltd Additional appointment as Chief Executive Officer in 1997 For more information, please refer to page 10 of the Annual Report.	From 1997 to present: Non-executive Director of BBR Holdings (S) Ltd He is the Executive Chairman of Tectus S.A., BBR Holding AG, Screening Eagle Technologies S.A and FFC Fincoord Finance Coordinators Ltd., as well as a Board member of other TectusGroup. com associated companies. For more information, please refer to page 11 of the Annual Report.
Shareholding interest in the listed issuer and its subsidiaries	17,478,874 shares of the Company	85,632,978 shares of the Company

		Mr. Tan Kheng Hwee Andrew	Mr. Bruno Sergio Valsangiacomo
imm with exist the i share issue	relationship (including ediate family relationships) any existing director, ing executive officer, ssuer and/or substantial eholder of the listed er or of any of its principal idiaries	No	Yes, related to BBR Holding AG
	flict of interest (including competing business)	No	No
out i 720(ertaking (in the format set n Appendix 7.7) under Rule 1) has been submitted to isted issuer	Yes	Yes
inclu	er Principal Commitments ding directorships (for the 5 years)	Please refer to page 118 of the Annual Report	Please refer to page 118 of the Annual Report
chie		ncerning an appointment of director, chief anager or other officer of equivalent rank.	
(a)	Whether at any time during the last 10 years, an application or a petition under any bankruptcy law of any jurisdiction was filed against him or against a partnership of which he was a partner at the time when he was a partner or at any time within 2 years from the date he ceased to be a partner?	No	No
(b)	Whether at any time during the last 10 years, an application or a petition under any law of any jurisdiction was filed against an entity (not being a partnership) of which he was a director or an equivalent person or a key executive, at the time when he was a director or an equivalent person or a key executive of that entity or at any time within 2 years from the date he ceased to be a director or an equivalent person or a key executive of that entity, for the winding up or dissolution of that entity or, where that entity is the trustee of a business trust, on the ground of insolvency?	No	No

		Mr. Tan Kheng Hwee Andrew	Mr. Bruno Sergio Valsangiacomo
(c)	Whether there is any unsatisfied judgment against him?	No	No
(d)	Whether he has ever been convicted of any offence, in Singapore or elsewhere, involving fraud or dishonesty which is punishable with imprisonment, or has been the subject of any criminal proceedings (including any pending criminal proceedings of which he is aware) for such purpose?	No	No
(e)	Whether he has ever been convicted of any offence, in Singapore or elsewhere, involving a breach of any law or regulatory requirement that relates to the securities or future industry in Singapore or elsewhere, or has been the subject of any criminal proceedings (including any pending criminal proceedings of which he is aware) for such breach?	No	No

		Mr. Tan Kheng Hwee Andrew	Mr. Bruno Sergio Valsangiacomo
(f)	Whether at any time during the last 10 years, judgment has been entered against him in any civil proceedings in Singapore or elsewhere involving a breach of any law or regulatory requirement that relates to the securities or futures industry in Singapore or elsewhere, or a finding of fraud, misrepresentation or dishonesty on his part, or he has been the subject of any civil proceedings (including any pending civil proceedings of which he is aware) involving an allegation of fraud, misrepresentation of dishonesty on his part?	No	No
(g)	Whether he has ever been convicted in Singapore or elsewhere of any offences in connection with the formation or management of any entity or business trust?	No	No
(h)	Whether he has ever been disqualified from acting as a director or an equivalent person of any entity (including the trustee of a business trust), or from taking part directly or indirectly in the management of any entity or business trust)?	No	No

			Mr. Tan Kheng Hwee Andrew	Mr. Bruno Sergio Valsangiacomo
(i)	Whether he has ever been the subject of any order, judgment or ruling or any court, tribunal or governmental body, permanently or temporarily enjoining him from engaging in any type of business practice or activity?		No	No
(j)	Whether he has ever, to his knowledge, been concerned with the management or conduct, in Singapore or elsewhere, of the affairs of:-		No	No
	(i)	Any corporation which has been investigated for a breach of any law or regulatory requirement governing corporations in Singapore or elsewhere; or	No	No
	(ii)	Any entity (not being a corporation) which has been investigated for a breach of any law or regulatory requirement governing such entities in Singapore or elsewhere; or	No	No
	(iii)	Any business trust which has been investigated for a breach of any law or regulatory requirement governing business trusts in Singapore or elsewhere; or	No	No

			Mr. Tan Kheng Hwee Andrew	Mr. Bruno Sergio Valsangiacomo
	(iv)	Any entity or business trust which has been investigated for a breach of any law or regulatory requirement that relates to the securities or futures industry in Singapore or elsewhere,	No	No
	any or a peri cond	onnection with matter occurring rising during that od when he was so cerned with the entity usiness trust?		
(k)	Whether he has been the subject of any current or past investigation or disciplinary proceedings, or has been reprimanded or issued any warning, by the Monetary Authority of Singapore or any other regulatory authority, exchange, professional body or government agency, whether in Singapore or elsewhere?		No	No

RISK MANAGEMENT REPORT

The Board of Directors is responsible for overseeing the risk governance framework of BBR so as to ensure that management maintains a sound system of risk management to safeguard shareholders' interest and the company's key assets. To this end, it has established a Risk Management Committee in 2013 to oversee risk governance.

BBR's Enterprise Risk Management (ERM) framework is an integral part of its business decision-making process and by identifying potential risks which may affect its business, and putting in place measures to mitigate the likelihood of these risks occurring, the ERM framework provides better assurance that its business objectives, as well as BBR's long term and short term objectives can be achieved.

BBR's ERM framework is a platform with consistent risk management procedures and methodologies applied across the whole organization. Risks are also managed to be within the Group's risk profile as determined by the Board of Directors. The ERM framework delineates risk preventive measures, risk detective measures and risk corrective action for risks identified by the Group in the context of its operational and business environment. Preventive measures reduce or eliminate the likelihood of a risk event occurring. Detective measures identify risk events that have occurred or are impending. Corrective actions reduce or eliminate the consequences of a risk event that has occurred. More priority is put into identifying and preventing risk events from occurring than in corrective action for events that occur; as prevention is far more cost efficient than correction.

BBR's ERM framework improves the Group's operational efficiency, enhances its business strategising and creates value for shareholders in the following ways:

- 1. By identifying and managing risks via a suite of mitigating controls, else the occurrence leads to severe consequences, the ERM framework avoids surprises which materially impact the Group's business performance;
- 2. By assigning clear risk roles and responsibilities to staff for better accountability, and by having clear risk reporting channels, the Group is able to ensure better corporate governance and transparency. In addition, staff are encouraged to pro-actively escalate knowledge of risks as they occur as opposed to waiting for annual updates of BBR's risk register; and
- 3. By having an organisation-wide platform for managing risks, ERM empowers personnel to take ownership of relevant risks identified in their departments and at construction sites, and ensure that the appropriate controls are rigidly implemented to mitigate the occurrence and impact of these risks, thus ultimately facilitating the achievement of corporate objectives.

ENTERPRISE RISK MANAGEMENT PROCESS

The ERM process begins with BBR's individual business units defining the operating environment, followed by identification of associated risks and establishing likely consequences should the event occurs. The process also involves identifying existing mitigating controls and their design effectiveness. BBR's operating environment is defined in the context of the Group's strategic objectives i.e. its Vision, Mission, key business objectives, and what it considers as key assets which need to be protected. The risks identified are grouped into the following four categories:

- Strategic Risk
- Operational Risk
- Financial Risk
- Compliance Risk

Next, an Enterprise Risk Assessment methodology is used to rate the risks. This involves risks analysis to determine the level of risk exposure to enable the prioritisation of risk and calibrate the amount of management focus and effort required. Each risk is evaluated to determine the likelihood of occurrence and severity of each consequence for that risk after factoring the effectiveness of existing mitigating controls. All the components of the ERM framework are quantitative i.e. objective, measurable and able to be documented and rated for effectiveness. They are also amenable to mathematical manipulation and transformations.

Example: Overall Risk Rating = Consequence of the Event x Likelihood of Occurrence

RISK MANAGEMENT REPORT

The constant monitoring of identified risks and pre-empting new risks in a dynamic operating environment is crucial to the Group's risk management framework. BBR conducts a formal review of the ERM framework on a regular basis.

The following sections outline key risks within the Group's ERM framework that may impact the financial status and operational effectiveness of BBR's businesses.

STRATEGIC RISKS

Competition risk

Singapore is a key market for BBR's businesses. The availability of public sector as well as private sector construction projects constantly attracts new players resulting in keener competition and lower margins. In recent years, the Group sees increased competition from overseas players from countries such as People's Republic of China, Japan and South Korea. The Group monitors the competitive landscape by conducting periodic market scans and also measures the effectiveness of marketing initiatives target to increase brand awareness and grow its customer base. The Group also explores partnership and collaboration with overseas players instead of direct competition with them.

For BBR's property development business, a crucial factor is the availability of sites that are suitable for development, design and construction. The business development team's role is to identify potential sites and conduct due diligence on its suitability before it is proposed to the management for investment consideration. The availability of capital for funding the acquisition of suitable plots of land is a strategic business risk which must be addressed prior to investment commitment.

The Group also mitigates competition risk by exploring business opportunities in the region.

Political and regulatory risks

All projects are assigned a risk quotient for political and regulatory risk. As the Group operates in a few countries outside of Singapore, the risk exposure in each country is varied. The exposure to changing government policies and regulations within the local and global market environment entails a continual review of business plans. Preventive measures include performing due diligence prior to investments and identifying established local and global partners that are able to identify and mitigate any potential regulatory shifts. Preventive measures include maintaining close working relationships with business partners and authorities to keep abreast of developments, policy and regulatory changes in the construction and property development industries.

Changes to government policies

The Group operates amid a backdrop of government legislation, regulations and policies governing, among other things, employment of foreign workers, licensing of builders, approval and execution of plans and building works, workplace safety and health in Singapore and Malaysia. Of late, the Singapore government has legislated the adoption of more productive construction methods, such as, Prefabricated Prefinished Volumetric Construction (PPVC) for certain public sector projects and selected government land sales sites.

To keep abreast of changing policies, the business development team holds regular dialogues with the regulatory authorities and participates in industry workgroups to lobby and give feedback on potential regulatory changes. In order to uphold our first-mover advantage in PPVC, besides constantly upgrading BBR's steel modular system with the latest know-how, project execution methodology has to be proficient. We would also send our project staff regularly for training to keep them updated on changes in government regulations or policies in Singapore and other relevant countries, as well as on new safety and building standards imposed by the regulatory authorities.

Sales of development properties are affected by cooling measures imposed by the government from time to time. As such, we are continually keeping abreast of property market developments so as to enable us to better manage our property development business.

RISK MANAGEMENT REPORT

OPERATIONAL RISKS

Contractual risks and management

The Group has established a Tender Committee to evaluate the risks associated with contractual issues and tender compliances. The objective of the evaluation is to minimise contractual risks of the Group. Prior to the submission of tenders, additional clarification is sought from clients/consultants and queries received by the management are discussed and appropriate replies to the clients/consultants are prepared accordingly.

All agreed contractual matters are incorporated in the contracts for completeness and accuracy after discussions. However, in the event that clarifications sought by the management is not complete by the deadline stipulated for the tender, the management will enclose a qualification to that particular effect in the tender submission and these are further discussed at the tender interview with the clients/ consultants.

Technical risks and management

The Group's technical risks exposure is minimal as it has highly qualified technical personnel and it also engages external technical consultants to look into all aspects of technical matters. Projects that involve higher risks and which can be quantified will be factored into during the tender stage. Clarification will be sought from the clients/ consultants for matters that are not clear and proper records and documentation, where applicable, are prepared.

Partnership alliances to undertake projects jointly

The Group may enter into joint ventures to further its business plans. Disagreements regarding the conduct of business or operations, inconsistent economic or business goals, dispute as to the scope of responsibilities and obligations and differing financial capacities among partners may adversely affect the performance of the joint ventures. Further, amid deteriorating economic and/or financial conditions, joint venture partners may be unable to fulfil their respective contractual obligations, such as capital calls, as well as experience a decline in their creditworthiness.

The Group has addressed these risks by providing for executive committees ("Exco") to be set up in joint ventures and appointing its own personnel to participate actively in the progress of the project via the Exco. Key policy matters are defined and agreed upfront in contractual documents, stipulating detriments of defaulting parties for specific events. Prior to forming an alliance, there will be due diligence performed on the potential partners.

Performance, quality, cost overruns and liquidated damages for project delays

Ease of project execution is affected by factors such as, fluctuations in costs of materials, equipment and labour, control of materials usage and costs, proficiency of project staff and workers, changes in project design and specifications, accidents at work-sites, environmental impacts, delays in approval from the relevant authorities, stop-work orders by authorities, cost overruns and unfavourable weather conditions. Performance and quality of the projects delivered depends very much on the ability to develop and construct sites according to construction schedule, design and specifications. Projects may also be slapped with liquidated damages if delays due to factors attributable to the Group occur, leading to non-completion within the construction period.

Initiatives by the Group to mitigate the above risks include periodic project milestone monitoring and regular budget review and update meetings involving project execution teams and management. Quality certifications such as ISO 9001 are in place as part of project and quality management across the Group. Construction budgets may also include buffers in anticipation of cost overruns. To better equip personnel with skillsets to perform their functional roles, raise competencies and productivity levels during project executions, staff undergo relevant professional as well as technical training courses. The Group also conducts regular checks on the quality of work done for its projects.

BBR's centralised procurement facilitates the consolidation of purchases across projects to achieve economies of scale. The purchasing department is also tasked with pre-qualifying vendors for different work heads, followed by annual evaluation of each vendor's performance. Vendors who do not measure up are dropped from the pre-approved list. To ease the effect of cost fluctuations, contract terms may include a price fluctuation clause for key construction materials, such as rebar and concrete.



RISK MANAGEMENT REPORT

ISO 9001 accreditations govern project and quality management across the Group. Delay events are formally notified in writing on a timely basis to clients to minimise liquidated damages, while extension of time applications are judiciously pursued with proper documentation of delay events, site minutes of meeting, photographs and project correspondences.

Performance by subcontractors

The Group engages third-party contractors to provide various services for every project, to the extent that the end product is substantially dependent on the performance of these subcontractors. These subcontractors may default or fall back on scheduled progress or quality standards may be below par. If their services are discontinued, alternative subcontractors are appointed and more often than not, at higher costs and longer completion duration, for which such additional costs cannot be recovered from the defaulting contractor.

BBR minimises this risk by assessing all subcontractors' quality of work after each project and maintains a list of pre-approved subcontractors for each work head. Subcontractors are awarded not purely on price, but assessed on quality of services and the company's financial strength. Other insurances include retention sums and submission of performance bonds to BBR.

Shipment and transportation of PPVC modules

Deploying the PPVC system enables BBR to achieve labour productivity and operational efficiency via off-site prefabrication of steel units, complete with internal finishes, fixtures and fittings at holding yards, which are then transported to construction sites for installation and assembly to form modular apartments. There could be delays by the logistics firm due to insufficient base cargo to justify shipments, or adverse weather conditions at sea. During transportation of the finished heavy and bulky modules to the project site, accidents may happen en route, causing not only delays and damages to the modules, but to third parties too.

BBR mitigates this risk by only engaging experienced logistics vendors with good track record, as well as ensuring contract terms contain provisions for fair compensation to BBR in the event of shipment delays and damages to goods. Adequate insurance coverage is fundamental to hedge against all forms of damages consequent to accidents.

Quality control of PPVC modules

As a manufacturer of PPVC modules, quality control of the modules is of utmost importance. The Group has stringent quality assurance and quality control requirements at each stage of works and close supervision at the factory where the modules are constructed off-site. Selection of sub-contractors is also based on quality and price rather than solely on price. Materials used are tested if necessary to ensure that they meet the project requirement and quality standards.

Labour shortage

The Group is highly dependent on foreign workers to carry out construction activities at its projects and is therefore vulnerable to the dearth of workers and increasing levy costs of employment. Labour policies by the Singapore and Malaysia governments have restricted the supply of foreign workers, leading to higher costs of employing workers via less competitive sources of supply and having to manage diminished accountability from these outsourced labourers.

BBR has responded to the government's push for productivity by investing in PPVC, Building Information Modelling (BIM) software and application, and other automation, thereby reducing our reliance on labour.

Epidemic and pandemic risks

The Covid-19 pandemic has caused a severe disruption to global economic activity and the impact on economies across the world has been broad and significant, affecting different sectors to varying degrees. Even with vaccines being distributed, the effects of the pandemic are expected to linger on for years.

In Singapore, the construction sector is one of the hardest hit sectors. Supply chains across the world have been disrupted due to measures implemented by the authorities to fight the virus. This has resulted in a

RISK MANAGEMENT REPORT

shortage of construction materials, which in turn caused a delay in the completion of construction projects. In addition, foreign worker dormitories in Singapore were earlier significantly affected by Covid-19, leading to a shortage of manpower. The Singapore government has also implemented tighter restrictions, which further impacts the availability of manpower. While Singapore has entered Phase 3 of re-opening in December 2020 and construction work has started to resume progressively, manpower constraints and shortage of raw materials remain. In response to the crisis, the Singapore government has introduced various support measures to alleviate the impact of Covid-19. Where applicable, the Group has tapped onto support schemes to ease the impact from Covid-19. With the disruption of supplies and labour, and given that the Singapore government is running down its various support scheme this year, costs is expected to rise. Going forward, the extent of the impact is largely dependent on the trajectory of the pandemic and its recovery, bearing in mind the uncertainty surrounding the likelihood of a second wave. Nevertheless, the Group has complied with the Safe Management Measures required by the Ministry of Manpower and Building and Construction Authority ("BCA") and has resumed activities at all of the Group's project sites. To tide through this crisis, the Group will continue to focus on preserving cash by reducing operating expenses where applicable and deferring all non-essential expenditures.

FINANCIAL RISKS

Credit risks

The Group's exposure to credit risk arises primarily from trade receivables, contract assets including retention receivables and loans to a joint venture. The Group's receivable balances are monitored closely on an ongoing basis to ensure the exposure to bad debts is not significant. Additionally, the Group conducts business only with recognised and creditworthy third parties. It is the Group's policy that all customers who wish to trade on credit terms are subject to credit verification procedures. With the current Covid-19 pandemic crisis, many companies are facing unprecedented challenges. Construction sector is among one of the hardest-hit sector. With the government subsidies and temporary relief to financially distressed businesses to protect them against their creditors, the true measure of financial distress that the global pandemic has had on Singapore companies has yet to be determined. Even though Singapore has entered Phase 3 of re-opening in December 2020, globally the Covid-19 pandemic situation remains volatile and its effects are rapidly evolving. The Group will take extra steps to monitor its debtors' collection vigilantly to minimise its credit exposure. In addition, as the Group is looking for more projects in the region, the Group will adopt more stringent review of credit standing of the customers and review of payment terms and retention sum. All these will have to be balanced against the Group's objective to seek continual revenue growth while minimising losses incurred due to increased credit risk exposure.

Foreign exchange risks

The Group is subject to foreign exchange risks as a result of transactions denominated in currencies other than the respective functional currencies of its companies. In particular, the business of PPVC entails engaging overseas fabricators to supply modules and ocean freight forwarders to provide shipping services. The transactions may be denominated in currencies other than the Singapore Dollar, giving rise to foreign exchange differences as a result of movements in exchange rates for mainly the United States Dollars against the Singapore Dollar. The Group closely monitors for fluctuations and may enter into forward currency contracts to partially hedge its USD purchases.

In addition to transactional exposure, the Group is exposed to currency translation risk, mainly in Malaysian Ringgit and Thai Baht, from net investments in its foreign subsidiaries, BBR Construction Systems (M) Sdn Bhd and Siam BBR Systems Co., Ltd.

Capital management

BBR recognises the importance of prudent capital management to support the Group's overall business operations and strategic investments. To remain competitive, BBR must have adequate financing on terms acceptable to the Group to continually invest in capital equipment, facilities and technological improvements for its businesses, aside from sufficient working capital facilities to finance the completion of its projects. A common condition for project awards is the procurement of a performance bond by an acceptable financial institution to guarantee the Group's contractual performance in the project.

Prudent capital management is particularly pertinent for PPVC because there is a longer time gap between the payment for cost of supplies and collection from our client. Unlike general construction and specialised engineering projects where claims are progressively paid by the client for work performed, payments for PPVC is due only when the completed module is installed at the site.



RISK MANAGEMENT REPORT

Financial institutions grant facilities to companies based on its financial performance and other factors that are beyond its control, such as general economic and political conditions. Hence, the importance of open communications with BBR's relationship managers at major banks so as to maintain available lines of credit facilities. By aligning the Group's capital management strategy with its short and mid-term goals, investment and expansion plans need not be curtailed in the event financing is unsuccessful or withdrawn. Also, the Group negotiates with banks to establish loan covenants, where required, with ample headroom and monitors the outcome on a quarterly basis.

Tariff for Production of Solar Energy

For the Group's green technology segment, it is involved in projects to supply, install and lease solar panels and grid connected systems to customers on a long-term basis. Power purchase agreements ("PPAs") are entered into for up to 25 years where the selling price of solar energy is pegged to the prevailing Singapore electricity tariff set by the Energy Market Authority ("EMA") and there may be no floor price set. As a key component in determining the cost of electricity is fuel cost, the income stream derived from the PPAs over the lease period would be affected by movements in oil prices, resulting in EMA adjusting the electricity tariff.

SGX launched the electricity futures market on 1 April 2015, which is a platform for the electricity industry to partially hedge its risks by allowing the trading of standardised contracts of electricity products up to 2 years into the future at specified prices. Industry players are able to derive more certainty on cash flows by hedging against any low spot prices or cover unplanned or maintenance outages of its panel installations, thereby protecting its revenues. However, BBR has not hedged income receivable from its solar leasing contracts because current revenue derived is relatively low and the cost of hedging does not merit the benefits.

COMPLIANCE RISKS

Workplace Safety and Health

Accidents at work sites may disrupt operations as a result of partial or full stop-work orders, fines, claims from injured parties for damages, and any claims which may not be covered by the Group's insurance policies. If an offence is committed under the Workplace Safety and Health Act, BBR and/or its officers may be liable to fines or imprisonment, as well as demerit points imposed by the Ministry of Manpower ("MOM") on the company. If the company continues to breach workplace safety and health rules, applications for new and renewal of work passes for foreign employees will be rejected by MOM.

BBR has placed great emphasis on workplace safety and health by establishing safety programmes, standard operating procedures and protocols for staff. These safety measures have been extended to subcontractors who are obliged to conform to these practices or face fines for breaches. Apart from appointment of qualified Safety Officers who performs regular site safety inspections, safe practices are reinforced by conducting mandatory safety induction sessions for site staff to familiarise themselves with safety policies and behavioural safety approach is being promoted to all staff and workers, and thus taking ownership for personal safety.

Safe Management Measures at Workplace

The Group has adopted the safe management measures implemented by the government authorities during the Covid-19 pandemic to curb the spread of Covid-19. This includes staggered working hours, split team and work from home arrangements. Social gatherings are discouraged and meal breaks are also staggered to minimise interaction among the staff. All staff have to wear masks at the workplace and they are constantly being reminded to observe good personal hygiene. Disinfecting agents are installed at all human traffic stoppage points within the workplace, such as entrances, reception areas, lift lobbies etc. and there is regular cleaning of common areas, particularly areas with high human contacts. Access at the workplace (including project sites) is controlled and limited to employees and authorised visitors. SafeEntry visitor management system is used to record the entry of all personnel (including employees and visitors) entering the workplace and will have to duly check-in and check-out to facilitate contract tracing. Body temperature is also screened before entering the workplace and is regularly checked at least twice daily. Safe Management Officers who are trained are appointed within the workplace to assist in the implementation, coordination and monitoring of the system of Safe Management Measures at the workplace. Being in the construction sector, the Group has duly complied with the criteria of Covid-Safe Workforce, Covid-Safe Worksite and Covid-Safe Worker Accommodation and Transport. The Group is continually monitoring its project sites to ensure that all Covid-19 safe management regulatory requirements imposed by the authorities from time to time are being complied with.

STATISTICS OF SHAREHOLDINGS

AS AT 12 MARCH 2021

Issued and fully paid capital: \$\$49,082,199Number of ordinary shares (excluding treasury shares): 322,388,218Number of treasury shares: 2,322,200Class of shares: Ordinary

Voting rights 1 vote for each ordinary share held

(excluding treasury shares)

DISTRIBUTION OF SHAREHOLDINGS

	NO. OF			
SIZE OF SHAREHOLDINGS	SHAREHOLDERS	%	NO. OF SHARES	%
1 – 99	38	0.52	1,301	0.00
100 - 1,000	1,984	27.23	1,230,716	0.38
1,001 - 10,000	3,576	49.09	17,098,431	5.30
10,001 - 1,000,000	1,666	22.87	78,845,275	24.46
1,000,001 AND ABOVE	21	0.29	225,212,495	69.86
TOTAL	7,258	100.00	322,388,218	100.00

TWENTY LARGEST SHAREHOLDERS

NO.	NAME	NO. OF SHARES	% (1)
1	BBR HOLDING AG	85,632,978	26.56
2	DBS NOMINEES (PRIVATE) LIMITED	22,830,474	7.08
3	CITIBANK NOMINEES SINGAPORE PTE LTD	21,244,600	6.59
4	DB NOMINEES (SINGAPORE) PTE LTD	17,389,900	5.39
5	UOB KAY HIAN PRIVATE LIMITED	13,468,100	4.18
6	KHOO YOK KEE OR CHIU HONG KEONG	9,230,000	2.86
7	ABN AMRO CLEARING BANK N.V.	8,369,200	2.60
8	ONG KIAN KOK	7,801,600	2.42
9	RAFFLES NOMINEES (PTE.) LIMITED	7,560,200	2.35
10	UNITED OVERSEAS BANK NOMINEES (PRIVATE) LIMITED	6,061,000	1.88
11	NG SENG HUA	5,031,200	1.56
12	SIA KONG WAH @ SING KONG YOW	4,090,000	1.27
13	PHILLIP SECURITIES PTE LTD	3,035,900	0.94
14	DUNCAN PRODUCTS PTE LTD	2,700,073	0.84
15	JONATHAN CHADWICK	2,000,000	0.62
16	TAN BAN PIN	1,761,500	0.55
17	TIONG WOON CRANE & TRANSPORT (PTE) LTD	1,696,788	0.53
18	TYT BUILDERS PTE LTD	1,560,182	0.48
19	OCBC NOMINEES SINGAPORE PRIVATE LIMITED	1,528,300	0.47
20	NG HWEE KOON	1,203,500	0.37
	TOTAL	224,195,495	69.54

TREASURY SHARES

As at 12 March 2021, 2,322,200 ordinary shares are held as treasury shares, representing 0.72% of the total number of issued shares excluding treasury shares.

Note:

⁽¹⁾ Percentage is calculated based on 322,388,218 ordinary shares (excluding treasury shares) as at 12 March 2021.



STATISTICS OF SHAREHOLDINGS

AS AT 12 MARCH 2021

Number of shares held

Name of Substantial Shareholders	Direct Interest	Deemed Interest	Total Interest
BBR Holding AG, Switzerland	85,632,978	-	85,632,978
Tectus S.A (1)	-	85,632,978	85,632,978
Claudia Valsangiacomo-Brandestini (2)	-	85,632,978	85,632,978
Bruno Sergio Valsangiacomo (3)	_	85,632,978	85,632,978
Vesna Eckert- Brandestini (2)	_	85,632,978	85,632,978
Nick Brandestini (2)	_	85,632,978	85,632,978
Tan Kheng Hwee Andrew (4)	17,250,474	228,400	17,478,874
Voon Yok Lin (5)	16,690,000	-	16,690,000
Chiu Hong Keong or Khoo Yok Kee (6)	26,160,700	40,000	26,200,700

Notes:

- (1) Tectus S.A. is deemed to have interests in the Company's shares held by BBR Holding AG, Switzerland by virtue of its holding in aggregate not less than 20% of the voting shares of BBR Holding AG, Switzerland.
- Mrs Claudia Valsangiacomo-Brandestini, Ms Vesna Eckert-Brandestini and Mr Nick Brandestini are each deemed to have an interest in the Company's shares held by BBR Holding AG, Switzerland by virtue of each of them holding not less than 20% of the voting shares of Tectus S.A..
- (3) Mr Bruno Sergio Valsangiacomo is deemed to have an interest in the Company's shares held by BBR Holding AG, Switzerland by virtue of him together with his wife, Mrs Claudia Valsangiacomo-Brandestini, holding in aggregate not less than 20% of the voting shares of Tectus S.A..
- (4) The shares of Mr Tan Kheng Hwee Andrew are held in the name of DBS Nominees Pte Ltd. He is deemed to have an interest in the Company's shares held by his wife, Ms Koh Peck Poh, Phyllis.
- The shares of Mr Voon Yok Lin are held in the name of Citibank Nominees Singapore Pte Ltd.
- (6) Mr Chiu Hong Keong or Ms Khoo Yok Kee are deemed to have an interest in the shares held by their son, Mr Chiu Wei Wen.

PUBLIC SHAREHOLDING

As at 12 March 2021, based on the registers of shareholders and to the best knowledge of the Company, approximately 54.69% of the Company's shares were held in the hands of the public. The Company has complied with the Mainboard Rule 723 of the Listing Manual of the Singapore Exchange Securities Trading Limited.

NOTICE OF ANNUAL GENERAL MEETING

HOLDINGS (S) LTD

(Incorporated in the Republic of Singapore) UEN 199304349M

NOTICE IS HEREBY GIVEN that the Twenty-Seventh Annual General Meeting of BBR HOLDINGS (S) LTD (the "Company") will be convened and held by way of electronic means on Monday, 26 April 2021 at 4.00 p.m. for the following purposes:

AS ORDINARY BUSINESSES

To receive and adopt the Directors' Statement and the audited Financial Statements of the (Resolution 1) Company for the year ended 31 December 2020 together with the Auditor's Report thereto.

To re-elect the following Directors retiring pursuant to Regulation 111 of the Company's

(Resolution 2) (a) Mr. Tan Kheng Hwee Andrew [see explanatory note (a)]

(b) Mr. Bruno Sergio Valsangiacomo [see explanatory note (b)] (Resolution 3)

To record the retirement of Mr Soh Gim Teik, who is retiring by rotation in accordance with Regulation 111 of the Company's Constitution, who has decided not to seek re-election. [see (Resolution 4) explanatory note (c)]

To approve payment of \$255,000.00 as Directors' fees for the year ended 31 December 2020 (2019: \$290,000.00). 4.

5. To re-appoint Ernst & Young LLP as Auditor of the Company and to authorise the Directors to (Resolution 6) fix the auditor's remuneration.

To transact any other ordinary business that may properly be transacted at an annual general meeting.

AS SPECIAL BUSINESSES

To consider and if thought fit, to pass with or without modifications, the following resolution as an Ordinary Resolution:

Proposed Authority to Allot and Issue Shares

"THAT pursuant to Section 161 of the Companies Act, Chapter 50 of Singapore (the "**Companies Act**") and the Mainboard Listing Rules of the Singapore Exchange Securities Trading Limited ("**SGX-ST**") as may for the time being be applicable, authority be and is hereby given to the Directors to:

- allot and issue shares in the share capital of the Company ("Shares") whether by way of rights, bonus or otherwise;
 - make or grant offers, agreements or options (collectively, "Instruments") that might or would require Shares to be issued or other transferable rights to subscribe for or purchase shares including but not limited to the creation and issue of warrants, debentures or other instruments convertible into Shares; and/or
 - issue additional Instruments arising from adjustments made to the number of Instruments previously issued in the event of rights, bonus or capitalization issues, at any time upon such terms and conditions and for such purposes and to such persons as the Directors may, in their absolute discretion, deem fit; and
- issue Shares in pursuance of any Instrument made or granted by the Directors while such authority was in force (notwithstanding that the authority conferred by the members may have ceased to be in force);

Provided that

- the aggregate number of Shares to be issued pursuant to this Resolution (including Shares to be issued in pursuance of Instruments made or granted pursuant to this Resolution):
 - shall not exceed 50% of the total number of issued Shares (excluding treasury shares and subsidiary holdings) in the share capital of the Company (as calculated in accordance with sub-paragraph (2) below); and
 - the aggregate number of Shares to be issued other than on a pro rata basis to the shareholders of the Company does not exceed 20% of the total number of issued Shares (excluding treasury shares and subsidiary holdings) in the share capital of the Company (as calculated in accordance with sub-paragraph (2) below); (B)
- (subject to such manner of calculation as may be prescribed by the SGX-ST) for the purpose of determining the aggregate number of Shares that may be issued under subparagraph (1) above, the aggregate number of issued Shares (excluding treasury shares and subsidiary holdings) shall be based on the aggregate number of issued Shares (excluding treasury shares and subsidiary holdings) in the share capital of the Company at the time of the president of the Posphitics of the Shares (excluding treasury shares and subsidiary holdings) in the share capital of the Company at (2)the time of the passing of this Resolution, after adjusting for:

(Resolution 5)

(Resolution 7)

NOTICE OF ANNUAL GENERAL MEETING

- (A)new Shares arising from the conversion or exercise of convertible securities; or
- new Shares arising from the exercise of share option or the vesting of share awards, provided the options or awards were granted in compliance with the Mainboard Listing Rules of the SGX-ST; and
- (C) any subsequent bonus issue, consolidation or subdivision of Shares, where applicable.

provided further that adjustments in accordance with sub-paragraphs (A) and (B) above are only to be made in respect of new Shares arising from convertible securities, share options or share awards which were issued and outstanding or subsisting at the time of the passing of this Resolution;

- in exercising the authority conferred by this Resolution, the Company shall comply with the provisions of the Mainboard Listing Rules of the SGX-ST for the time being in force (unless such compliance has been waived by the SGX-ST) and the Constitution for the time being of the Company; and
- unless revoked or varied by the Company in general meeting, the authority conferred on the Directors of the Company pursuant to this Resolution may be exercised by the Directors of the Company at any time and from time to time during the period commencing from the date of passing of this Resolution and expiring on the earliest of: (A) the date on which the next annual general meeting of the Company is held; or
 - (B) the date by which the next annual general meeting of the Company is required by law to be held." [see explanatory note (d)]
- To consider and if thought fit, to pass with or without modifications, the following resolution as an Ordinary Resolution:

time up to the Maximum Price (as hereinafter defined), whether by way of:

<u>Proposed Renewal of the Share Purchase Mandate</u>

"THAT:

- for the purposes of Sections 76C and 76E of the Companies Act, Chapter 50 of Singapore, as amended or modified from time to time (the "**Companies Act**"), the exercise by the Directors of the Company of all the powers of the Company to purchase or otherwise acquire issued and fully paid ordinary shares in the share capital of the Company (the "**Shares**") not exceeding in aggregate the Prescribed Limit (as hereinafter defined), at such price or prices as may be determined by the Directors of the Company from time to the Maximum Price (as hereinafter defined), whether have active
 - market purchases (each a "Market Purchase") on the Singapore Exchange Securities Trading Limited ("SGX-ST"); and/or
 - off-market purchases (each an "Off-Market Purchase") effected otherwise than on the SGX-ST in accordance with any equal access scheme(s) as may be determined or formulated by the Directors of the Company as they consider fit, which scheme(s) shall satisfy all the conditions prescribed by the Companies Act,

and otherwise in accordance with all other laws, regulations and listing rules of the SGX-ST as may for the time being be applicable, be and is hereby authorised and approved generally and unconditionally (the "**Share Purchase Mandate**");

- unless varied or revoked by the Company in general meeting, the authority conferred on the Directors of the Company pursuant to the Share Purchase Mandate in paragraph (a) of this Resolution may be exercised by the Directors of the Company at any time and from time to time during the period commencing from the date of the passing of this Resolution and expiring on the earliest of:
 - the date on which the next annual general meeting of the Company is held;
 - (ii) the date by which the next annual general meeting of the Company is required by law to be held; or
 - the date on which purchases or acquisitions of Shares are carried out to the full extent mandated;
- (c)in this Resolution:

"subsidiary holdings" has the meaning ascribed to it in the Listing Manual of the SGX-

- "**Prescribed Limit**" means 10% of the total number of issued Shares of the Company (excluding any Shares which are held as treasury shares and subsidiary holdings) as at the date of the passing of this Resolution; and
- "Maximum Price", in relation to a Share to be purchased or acquired, means an amount (excluding brokerage, stamp duties, applicable goods and services tax and other related expenses) not exceeding:
- in the case of a Market Purchase, 105% of the Average Closing Price (as hereinafter
- in the case of an Off-Market Purchase, 120% of the Average Closing Price (as hereinafter defined),

where:

(Resolution 8)

NOTICE OF ANNUAL GENERAL MEETING

"Average Closing Price" means the average of the Closing Market Prices of the Shares over the last five Market Days on the SGX-ST, on which transactions in the Shares were recorded, immediately preceding the day of the Market Purchase or, as the case may be, the date of the making of the offer pursuant to the Off-Market Purchase, and deemed to be adjusted for any corporate action that occurs during such five-Market Day period and the day of the Market Purchase or, as the case may be, the date of the making of the offer pursuant to the Off-Market Purchase;

"Closing Market Price" means the last dealt price for a Share transacted through the SGX-ST's trading system as shown in any publication of the SGX-ST or other sources;

"day of the making of the offer" means the day on which the Company announces its intention to make an offer for the purchase or acquisition of Shares from shareholders of the Company, stating the purchase price (which shall not be more than the Maximum Price calculated on the foregoing basis) for each Share and the relevant terms of the equal access scheme for effecting the Off-Market Purchase; and

"Market Day" means a day on which the SGX-ST is open for trading in securities; and

(d) the Directors of the Company be and are hereby authorised to complete and do all such acts and things (including executing such documents as may be required) as they may consider expedient or necessary to give effect to the transactions contemplated by this Resolution."

All capitalised terms used in this Notice which are not defined herein shall, unless the context otherwise requires, have the same meanings ascribed to them in the Appendix to the Notice of Annual General Meeting (the "**Appendix**") (including supplements and modifications thereto). Shareholders should refer to the Appendix for information relating to the proposed renewal of the Share Purchase Mandate. [see explanatory note (e)]

9. To consider and if thought fit, to pass with or without modifications, the following resolution as an Ordinary Resolution:

Approval for the continued appointment of Prof. Yong Kwet Yew, as an Independent Non-Executive Director, for purposes of Rule 210(5)(d)(iii)(A) of the Mainboard Listing Rules of the SGX-ST

"THAT contingent upon the passing of Resolution 10 and in accordance with Rule 210(5)(d) (iii)(A) of the Mainboard Listing Rules of the SGX-ST, which will take effect on 1 January 2022:

- (a) members to approve the continued appointment of Prof. Yong Kwet Yew as an Independent Non-Executive Director with effect from 1 January 2022; and
- (b) such appointment as an Independent Non-Executive Director shall continue in force until the earlier of (i) the retirement or resignation of Prof. Yong Kwet Yew as a Director; or (ii) the conclusion of the third annual general meeting of the Company following the passing of this Resolution. [see explanatory note (f) and to note that Prof. Yong does not intend to seek re-election when he is due for retirement at the twenty-eighth annual general meeting of the Company.]
- To consider and if thought fit, to pass with or without modifications, the following resolution as an Ordinary Resolution:

Approval for the continued appointment of Prof. Yong Kwet Yew, as an Independent Non-Executive Director, for purposes of Rule 210(5)(d)(iii)(B) of the Mainboard Listing Rules of the SGX-ST

"THAT contingent upon the passing of Resolution 9 and in accordance with Rule 210(5)(d)(iii)(B) of the Mainboard Listing Rules of the SGX-ST which will take effect on 1 January 2022:

- (a) members (excluding the Directors and Chief Executive Officer ("CEO") of the Company, and associates of such Directors and CEO) to approve the continued appointment of Prof. Yong Kwet Yew, as an Independent Non-Executive Director with effect from 1 January 2022; and
- (b) such appointment as an Independent Non-Executive Director shall continue in force until the earlier of (i) the retirement or resignation of Prof. Yong Kwet Yew as a Director; or (ii) the conclusion of the third annual general meeting of the Company following the passing of this Resolution. [see explanatory note (f)]
- 11. To consider and if thought fit, to pass with or without modifications, the following resolution as an Ordinary Resolution:

Approval for the continued appointment of Ms. Luk Ka Lai Carrie (Mrs. Carrie Cheong), as an Independent Non-Executive Director, for the purposes of Rule 210(5)(d)(iii)(A) of the Mainboard Listing Rules of the SGX-ST

"THAT contingent upon the passing of Resolution 12 and in accordance with Rule 210(5)(d) (iii)(A) of the Mainboard Listing Rules of the SGX-ST, which will take effect on 1 January 2022:

 (a) members to approve the continued appointment of Ms. Luk Ka Lai Carrie (Mrs. Carrie Cheong), as an Independent Non-Executive Director with effect from 1 January 2022; and (Resolution 9)

(Resolution 10)

(Resolution 11)

NOTICE OF ANNUAL GENERAL MEETING

- (b) such appointment as an Independent Non-Executive Director shall continue in force until the earlier of (i) the retirement or resignation of Ms. Luk Ka Lai Carrie (Mrs. Carrie Cheong) as a Director; or (ii) the conclusion of the third annual general meeting of the Company following the passing of this Resolution. [see explanatory note (f) and to note that Ms. Luk does not intend to seek re-election when she is due for retirement at the twenty-ninth annual general meeting of the Company]
- 12. To consider and if thought fit, to pass with or without modifications, the following resolution as an Ordinary Resolution:

Approval for the continued appointment of Ms. Luk Ka Lai Carrie (Mrs. Carrie Cheong), as an Independent Non-Executive Director, for purposes of Rule 210(5)(d)(iii)(B) of the Mainboard Listing Rules of the SGX-ST

210(5)(d)(iii)

(Resolution 12)

- "THAT contingent upon the passing of Resolution 11 and in accordance with Rule 210(5)(d)(iii) (B) of the Mainboard Listing Rules of the SGX-ST which will take effect on 1 January 2022:
- (a) members (excluding the Directors and CEO of the Company, and associates of such Directors and CEO) to approve the continued appointment of Ms. Luk Ka Lai Carrie (Mrs. Carrie Cheong), as an Independent Non-Executive Director with effect from 1 January 2022; and
- (b) such appointment as an Independent Non-Executive Director shall continue in force until the earlier of (i) the retirement or resignation of Ms. Luk Ka Lai Carrie (Mrs. Carrie Cheong) as a Director; or (ii) the conclusion of the third annual general meeting of the Company following the passing of this Resolution. [see explanatory note (f)]

BY ORDER OF THE BOARD

Chiang Chai Foong Company Secretary

Singapore, 6 April 2021

Explanatory Notes

- (a) Ordinary Resolution 2 Mr. Tan Kheng Hwee Andrew is an Executive Director, Chief Executive Officer of the Company and a member of the Investment Committee. Detailed information about Mr. Tan Kheng Hwee Andrew can be found in the "Board of Directors" section of the Company's Annual Report as well as the section titled "Additional Information on Directors Seeking Re-election" appended to this Notice of Annual General Meeting for additional information. Mr. Tan Kheng Hwee Andrew will, upon re-election as a Director of the Company, remain as an Executive Director, Chief Executive Officer of the Company and a member of the Investment Committee.
- (b) Ordinary Resolution 3 Mr. Bruno Sergio Valsangiacomo is a Non-Executive Director and a member of the Remuneration Committee. Detailed information about Mr. Bruno Sergio Valsangiacomo can be found in the "Board of Directors" section of the Company's Annual Report as well as the section titled "Additional Information on Directors Seeking Re-election" appended to this Notice of Annual General Meeting for additional information. Mr. Bruno Sergio Valsangiacomo will, upon re-election as a Director of the Company, remain as a Non-Executive Director and a member of the Remuneration Committee.
- Ordinary Resolution 4 Mr. Soh Gim Teik is an Independent Non-Executive Director, Chairman of the Investment Committee, a member of the Audit Committee and the Nominating Committee. As part of the refreshment of the Board and in anticipation of Rule 210(5)(d)(iii) of the Mainboard Listing Rules of the SGX-ST that will take effect on 1 January 2022, Mr. Soh has decided not to seek re-election at the forthcoming Twenty-seventh Annual General Meeting (the "AGM"). The Board and the Company would like to record a sincere appreciation to Mr. Soh for his contribution and guidance during his tenure as an Independent Non-Executive Director of the Company, Chairman of the Investment Committee, a member of the Audit Committee and the Nominating Committee since his appointment on 8 August 2008.
- Ordinary Resolution 7 if passed, will empower the Directors of the Company to issue shares and convertible securities in the Company up to a number not exceeding fifty percent (50%) of the total number of issued shares of the Company (excluding treasury shares and subsidiary holdings), of which up to twenty percent (20%) may be issued other than on a pro rata basis to the shareholders. For the purpose of determining the aggregate number of shares and convertible securities that may be issued, the aggregate number of issued shares is based on the aggregate number of issued shares (excluding treasury shares and subsidiary holdings) of the Company at the date of passing of the Resolution after adjusting for new issuance of shares, and subsequent consolidation or subdivision of shares, where applicable.
- (e) Ordinary Resolution 8 if passed, will empower the Directors to exercise all powers of the Company to purchase or otherwise acquire (whether by way of market purchases or off-market purchases) up to 10 percent (10%) of the total number of issued shares (excluding treasury shares and subsidiary holdings) in the share capital of the Company (the "Shares") on the terms of the mandate (the "Share Purchase Mandate") set out in the Appendix. The authority conferred by this Resolution will continue in force until the next annual general meeting of the Company or the date by which the next annual general meeting of the Company is required by law to be held or the date on which purchases or acquisitions of Shares are carried out to the full extent mandated, whichever is the earlier, unless previously revoked or varied at a general meeting.
 - The Company intends to use the Group's internal resources, or external loans and borrowings or a combination of both to finance its purchases or acquisitions of Shares pursuant to the Share Purchase Mandate. The amount of funding required for the Company to purchase or acquire the Shares under the Share Purchase Mandate will depend on, inter alia, the aggregate number of Shares purchased or acquired and the consideration paid at the relevant time.
 - For illustrative purposes only, the financial effects of purchases or acquisitions of Shares under the Share Purchase Mandate on the audited financial statements of the Company and the Group for the financial year ended 31 December 2020, based on certain stated assumptions, are set out in section 2.7 of the Appendix.
- (f) Ordinary Resolutions 9, 10, 11 and 12 these Resolutions are proposed in anticipation of Rule 210(5)(d)(iii) of the Mainboard Listing Rules of the SGX-ST which will take effect from 1 January 2022.

NOTICE OF ANNUAL GENERAL MEETING

Rule 210(5)(d)(iii) of the Mainboard Listing Rules of the SGX-ST provides that with effect from 1 January 2022, a director will not be independent if he/she has been a director on the board for an aggregate period of more than nine (9) years and his/her continued appointment as an independent director has not been sought and approved in separate resolutions by (i) shareholders and (ii) shareholders excluding those who also serve as the directors or chief executive officer, and their respective associates (who must not accept appointment as proxies unless specific instructions as to voting are given).

Prof. Yong Kwet Yew and Ms. Luk Ka Lai (Mrs. Carrie Cheong) are Independent Non-Executive Directors. They have served for more than nine (9) years and will cease to be regarded as independent on 1 January 2022 when Rule 210(5)(d)(iii) of the Listing Manual of the SGX-ST comes into effect, unless their continued appointment as independent directors from 1 January 2022 is approved under the two-tier voting process as mentioned above. In anticipation of Rule 210(5)(d)(iii) of the Mainboard Listing Rules of the SGX-ST coming into effect from 1 January 2022, the Company is proposing to seek the requisite approvals from shareholders for their continued appointment as Independent Non-Executive Directors with effect from 1 January 2022 by passing Resolutions 9 and 10 (in the case of Prof. Yong) and Resolutions 11 and 12 (in the case of Ms. Luk).

For Resolution 9 and Resolution 11, the resolutions shall be passed by a majority of shareholders voting on the respective resolutions. For resolution 10 and Resolution 12, the resolutions shall be passed by a majority of shareholders (excluding those who are serve as the directors or chief executive officer, and their respective associates) voting on the respective resolutions, but subject to Resolution 9 and Resolution 11 respectively, being passed.

If both Resolution 9 and Resolution 10 are passed, the appointment of Prof. Yong as an independent director shall continue from 1 January 2022 upon the commencement of Mainboard Listing Rule 210(5)(d)(iii) taking effect, until the earlier of (i) his retirement or resignation as a Director; or (ii) the conclusion of the third annual general meeting of the Company following the passing of the respective Resolutions. If either Resolution 9 or Resolution 10 is not approved, Prof. Yong shall continue in office as an Independent Non-Executive Director up to and including 31 December 2021, and shall thereafter be redesignated as a Non-Executive and Non-Independent Director as of and with effect from 1 January 2022. Prof. Yong does not intend to seek re-election when he is due for retirement at the twenty-eighth annual general meeting of the Company.

If both Resolution 11 and Resolution 12 are passed, the appointment of Ms. Luk Ka Lai (Mrs. Carrie Cheong) as an independent director shall continue from 1 January 2022 upon the commencement of Mainboard Listing Rule 210(5)(d)(iii) taking effect, until the earlier of (i) her retirement or resignation as a Director; or (ii) the conclusion of the third annual general meeting of the Company following the passing of the respective Resolutions. If either Resolution 11 or Resolution 12 is not approved, Ms. Luk shall continue in office as an Independent Non-Executive Director up to and including 31 December 2021, and shall thereafter be re-designated as a Non-Executive and Non-Independent Director as of and with effect from 1 January 2022 until her retirement or resignation as a Director. Ms. Luk does not intend to seek re-election when she is due for retirement at the twenty-ninth annual general meeting of the Company.

Upon such re-designation, the Board and the Nominating Committee will, guided by the criteria in the Mainboard Listing Rules of the SGX-ST and the Code of Corporate Governance (the "**Code**"), review the composition of the Board as well as the Audit Committee, Remuneration Committee and Nominating Committee, so as to ensure that the composition of the Board and of such committees complies with the requirements of the Mainboard Listing Rules of the SGX-ST and the Code. An announcement will be made at the appropriate time.

The Board seeks to strike an appropriate balance between tenure of service, continuity of experience and refreshment of the Board, as the COVID-19 pandemic has greatly impacted the industry in which the Company is operating. The refreshment process of the Board will take some time and would not happen overnight in order to maintain stability to the Board during this challenging period. The Company benefits from Prof. Yong Kwet Yew, a reputable professional in the engineering field, and Ms. Luk Ka Lai (Mrs. Carrie Cheong), who is very experienced and knowledgeable in finance, accounting, legal and governance matters relevant to the business aspect of the Company.

The Nominating Committee (saved for the director concern) and the Board have determined that Prof. Yong Kwet Yew and Ms. Luk Ka Lai (Mrs. Carrie Cheong) have continually demonstrated independence in conduct, character and judgement in Board discussions and deliberations. They have, over the years, discharged their duties and responsibilities as Independent Non-Executive Directors of the Company with the utmost commitment in upholding the interests of the shareholders and other stakeholders. Both Prof. Yong Kwet Yew and Ms. Luk Ka Lai (Mrs. Carrie Cheong) fulfills the definition of Independent Non-Executive Director set out in the Mainboard Listing Rules of the SGX-ST and the Code of Corporate Governance. Most importantly, the Board trusts that they will be able to continue to discharge their respective duties independently with integrity and competency.

IMPORTANT NOTES FOR MEMBERS

1. The AGM will be held by electronic means pursuant to the COVID-19 (Temporary Measures) (Alternative Arrangements for Meetings for Companies, Variable Capital Companies, Business Trusts, Unit Trusts and Debenture Holders) Order 2020 (the "Order"). The Order provide company with option to conduct general meetings by electronic means even where the company is permitted under the COVID-19 safe distancing regulations to hold physical meetings, to help minimize physical interactions and COVID-19 transmission risks.

Documents relating to the business of the AGM

Printed copies of this Notice of AGM, the Proxy Form and the Annual Report for financial year ended 31 December 2020 (the "Annual Report 2020") will NOT be sent to members. All documents (including the Annual Report 2020, the Appendix to Notice of AGM in relation to the renewal of share purchase mandate, the Proxy Form and this Notice of AGM) have been, or will be, published on the SGX website at https://www.sgx.com/securities/company-announcements and the Company's website at https://bbr.listedcompany.com/agm.html.

3. No physical attendance

Due to the current COVID-19 situation in Singapore, the AGM will be held way of electronic means and members will not be able to attend the AGM in person. The proceedings of the AGM will be broadcasted via live audio-visual webcast or live audio-only stream. Members and investors holding shares in the Company through the Central Provident Fund ("CPF") or Supplementary Retirement Scheme ("SRS") ("CPF/SRS investors") who wish to follow the proceedings must pre-register at https://bbragm.listedcompany.com/agm-2021 ("Pre-registration Website") by 4.00 p.m. on Friday, 23 April 2021 ("Registration Deadline").

Upon successful registration, members and CPF/SRS investors will receive an email confirmation with access link, ID and password details to access the live webcast and audio-only stream of the AGM proceedings. Members and CPF/SRS investors who do not receive any email by **6.00 p.m. on Saturday, 24 April 2021**, but have registered by the Registration Deadline, should contact the Company by email to agm2021@bbr.com.sg.

NOTICE OF ANNUAL GENERAL MEETING

Investors who hold shares through relevant intermediaries as defined in Section 181 of the Companies Act ("Investors") (other than CPF/SRS investors) will not be able to pre-register at the Pre-registration Website for the "live" broadcast of the AGM. An Investor (other than CPF/SRS investors) who wishes to participate in the "live" broadcast of the AGM should instead approach his/her relevant intermediary as soon as possible in order for the relevant intermediary to make the necessary arrangements to pre-register. The relevant intermediary is required to submit a consolidated list of participants (setting out in respect of each participant, his/her name, email address and identification number) to the Company's registered office at 50 Changi South Street 1, BBR Building, Singapore 486126 or via email to agm2021@bbr.com.sg no later than 4.00 p.m. on Friday, 23 April 2021.

4. Submission of questions

Members and Investors will not be able to ask questions during the live broadcast of the AGM. Members and CPF/SRS Investors may submit questions related to the resolutions to be tabled for approval at the AGM via the pre-registration website before 12.00 noon on Wednesday, 21 April 2021 (the "Submission Deadline").

The Company will endeavour to address substantial and relevant questions received (as may be determined by the Company in its sole discretion) prior to, or at, the AGM. The minutes of the AGM will be published on the SGX website and the Company's website within one month after conclusion of the AGM.

Investors (other than CPF/SRS Investors) will not be able to submit questions relating to the business of the AGM via the above means. Instead, they should approach their relevant intermediaries as soon as possible in order for the relevant intermediaries to make the necessary arrangements for them to submit questions in advance of the AGM before the Submission Deadline.

5. Voting by proxy

Due to the current COVID-19 situation in Singapore, members will not be able to attend the AGM in person. Members (whether individual or body corporate) must appoint the Chairman of the AGM as their proxy to exercise their voting right at the AGM. The Chairman of the AGM, as proxy, need not be a member of the Company. The proxy form may be accessed at the SGX website at https://www.sgx.com/securities/company-announcements and on the Company's website at https://www.sgx.com/securities/company-announcements and on the Company's website at https://bbr.listedcompany.com/agm.html. Where a member (whether individual or corporate) appoints the Chairman of the AGM as proxy, he/she/it must give specific instructions as to voting, or abstentions from voting, in respect of a resolution in the proxy form, failing which the appointment of the Chairman of the AGM as proxy for that resolution will be treated as invalid.

The duly completed Proxy Form must be submitted to the Company in the following manner by **4.00 p.m. on Friday, 23 April 2021**, not less than seventy-two (72) hours before the time appointed for holding the AGM:

- if submitted by post, must be deposited at the registered office of the Company at 50 Changi South Street 1, BBR Building, Singapore 486126; or
- (ii) if submitted electronically, be sent by email to agm2021@bbr.com.sg.

A member who wishes to submit the Proxy Form must complete with specific voting instructions and sign the Proxy Form, before submitting it by post to the address provided above, or before scanning and sending it by electronic means to the email address provided above.

In view of the current COVID-19 situation and the related safe distancing measures which may make it difficult for members to submit completed proxy forms by post, members are strongly encouraged to submit completed Proxy Forms electronically via email.

The proxy form is not valid for use by Investors and shall be ineffective for all intents and purposes if used or purported to be used by them. An Investor who wishes to vote should instead approach his/her relevant intermediary as soon as possible to specify his/her voting instructions. CPF/SRS Investors who wish to appoint the Chairman of the AGM as proxy should approach their respective CPF Agent Banks or SRS Operators to submit their voting instructions by **5.00 p.m. on Wednesday, 14 April 2021**, being at least seven (7) working days before the date of the AGM.

Personal Data Privacy:

By (a) submitting an instrument appointing the Chairman of the AGM as proxy to attend, speak and vote at the AGM and/or any adjournment thereof, or (b) completing the pre-registration in accordance with this Notice of AGM, or (c) submitting any question prior to the AGM in accordance with this Notice of AGM, a member of the Company consents to the collection, use and disclosure of the member's personal data by the Company (and/or its agents or service providers) for the purpose of the processing, administration and analysis by the Company (and/or its agents or service providers) of proxy forms appointing the Chairman of the AGM as proxy for the AGM (including any adjournment thereof); the processing of the pre-registration for purposes of granting access to members or their representative to attend the live webcast of the AGM proceedings and providing technical assistance where necessary; addressing relevant and substantial questions from members received before the date of AGM and if necessary, following up with the relevant members in relation to such questions; the preparation and compilation of the attendance lists, proxy lists, minutes and other documents relating to the AGM (including any adjournment thereof); and in order for the Company (and/or its agents or service providers) to comply with any applicable laws, listing rules, regulations and/or guidelines (collectively, the "**Purposes**").

In the case of a member who is a relevant intermediary, by submitting an instrument containing personal data of individuals (including the consolidated list of Investors set out in Note 3 of this Notice of AGM), such member (i) warrants that it has obtained the prior consent of such individuals for the collection, use and disclosure by the Company (and/or its agents or service providers) of the personal data of such individuals in connection with their participation in the broadcast of the AGM (including any adjournment thereof) and the preparation and compilation of the attendance lists, minutes and other documents relating to the AGM (including any adjournment thereof), and in order for the Company (and/or its agents or service providers) to comply with any applicable laws, listing rules, regulations and/or guidelines, and (ii) agrees that the member will indemnify the Company in respect of any penalties, liabilities, claims, demands, losses and damages as a result of the member's breach of warranty.

As the COVID-19 situation is still evolving, the Company will closely monitor the situation and reserves the right to take further measures or implement other arrangements for the AGM as appropriate based on the evolving COVID-19 situation or pursuant to any applicable laws, regulations, directives or guidelines from government agencies or regulatory authorities. Members are advised to regularly check the SGX website and the Company's website for latest updates on the status of the AGM.



(Incorporated in the Republic of Singapore) UEN: 199304349M

PROXY FORM

IMPORTANT: PLEASE READ THE NOTES OVERLEAF

*I/We

- The Twenty-Seventh Annual General Meeting of the Company ("AGM") is being convened, and will be held by way of electronic means pursuant to the COVID-19 (Temporary Measures) (Alternative Arrangements for Meetings for Companies, Variable Capital Companies, Business Trusts, Unit Trusts and Debenture Holders) Order
- The Notice of AGM and this Proxy Form are accessible at the Company's website at https://bbr.listedcompany.com/agm.html and on the SGX website at https://bbr.listedcompany.com/agm.html and https://bbr.listedcompany.com/agm.html and <a
- 3.
- www.sgx.com/securities/company-announcements

 Alternative arrangements relating to, among others, attendance at the AGM via electronic means (including arrangements by which the AGM can be electronically accessed via live audio-visual webcast or live audio-only stream), submission of questions in advance and/or voting by proxy at the AGM are set out in the Notice of AGM and the Company's announcement dated 6 April 2021 which have been uploaded together with the Notice of AGM on SGXNET on the same day.

 To minimise physical interactions and COVID-19 transmission risks, members will not be able to attend the AGM in person. Members will also not be able to vote online on the resolutions to be tabled for approval at the AGM. If a member (whether individual or corporate) wishes to exercise his/her/its voting rights at the AGM, he/she/it must appoint the Chairman of the AGM as his/her/its proxy to attend, speak and vote on his/her/its behalf at the AGM. In appointing the Chairman of the AGM as proxy, a member must give specific instructions as to voting, or abstentions from voting, in the proxy form, failing which the appointment will be treated as invalid.

 This Proxy Form is not valid for use by investors holding shares in the Company through relevant intermediaries (as defined in Section 181 of the Companies Act, Chapter 50 of Singapore) ("Investors") (including investors holding through Central Provident Fund ("CPF") and Supplementary Retirement Scheme ("SRS") ("CPF/SRS" investors") and shall be ineffective for all intents and purposes if used or purported to be used by them. An Investor who wishes to vote should instead approach his/her/its relevant intermediary as soon as possible to specify voting instructions. A CPF/SRS investor who wishes to vote should approach his/her CPF Agent Bank or SRS Operator at least 7 working days before the date of the AGM to submit his/her/its vote.

 By submitting this Proxy Form, the member accepts and agrees to the personal data privacy terms set out in the Notice of AGM dated

Please read the notes overleaf which contain instructions on, amongst others, the appointment of the Chairman of the AGM as a member's proxy to attend, speak and vote on his/her/its behalf at the AGM.

(Name) NRIC No./Passport No./UEN:

of(Ad	dress)				
being *my/o of ele- follow	a *member/members of BBR HOLDINGS (S) LTD (" Company "), ur proxy to attend, speak and vote for *me/us on *my/our behalf, a ctronic means on Monday, 26 April 2021 at 4.00 p.m. (Singapore ing manner:	hereby appoint that the AGM of the time) and at any	ne Chair Compai adjourn	man c ny to b iment	of the AGM as be held by way thereof in the
No.	Ordinary Resolution relating to	For #	Again	st #	Abstain #
1.	Adoption of audited Financial Statements ended 31 December 2020, Directors' Statement and Auditor's Report				
2.	Re-election of Mr. Tan Kheng Hwee Andrew as a Director				
3.	Re-election of Mr. Bruno Sergio Valsangiacomo as a Director				
4.	Retirement of Mr. Soh Gim Teik as a Director of the Company				
5.	Approval of Directors' Fees				
6.	Re-appointment of Auditor and authorise Directors to fix the Auditor's remuneration				
7.	Authority to allot and issue shares pursuant to the Share Issue Mandate				
8.	Renewal of the Share Purchase Mandate				
9.	Approval for the continued appointment of Prof. Yong Kwet Yew, as an Independent Non-Executive Director with effect from 1 January 2022, for purposes of Rule 210(5)(d)(iii)(A) of the Mainboard Listing Rules of the SGX-ST				
10.	Approval for the continued appointment of Prof. Yong Kwet Yew, as an Independent Non-Executive Director with effect from 1 January 2022, for purposes of Rule 210(5)(d)(iii)(B) of the Mainboard Listing Rules of the SGX-ST				
11.	Approval for the continued appointment of Ms Luk Ka Lai Carrie (Mrs Carrie Cheong), as an Independent Non-Executive Directo with effect from 1 January 2022, for purposes of Rule 210(5)(d)((A) of the Mainboard Listing Rules of the SGX-ST	r			
12.	Approval for the continued appointment of Ms Luk Ka Lai Carrie (Mrs Carrie Cheong), as an Independent Non-Executive Directo with effect from 1 January 2022, for purposes of Rule 210(5)(d)((B) of the Mainboard Listing Rules of the SGX-ST	e r iii)			
	lete where applicable				
# Vo inc the the	ting will be conducted by poll. If you wish to exercise all your votes "Falicate with a "X" within the box provided in respect to the resolution. Alter box in respect of that resolution. In the absence of specific directions in a Chairman of the AGM as your proxy for that resolution will be treated as	or" or " Against " or rnatively, please indi respect of a specific s invalid.	" Abstail cate the resolution	n " a re. numbe on, the	solution, please r of votes within appointment of
Dated	this day of 2021				
		Total Num	ber of S	hares	Held in
		CDP Register			
_	rised persons of Corporate Shareholder	Register of Mem	bers		

Notes:

- Members should insert the total number of shares held.
- 1.1 If the member has shares entered in the Depository Register (as defined in section 81SF of the Securities and Futures Act, Chapter 289 of Singapore), please insert that number of shares.
- 1.2 If the member has shares registered in the Register of Members, please insert that number of shares.
- 1.3 If the member has shares entered in the Depository Register and shares registered in the Register of Members, please insert the aggregate number of shares entered in the Depository Register and registered in the Register of Members.
- 1.4 If no number of shares is inserted, the Proxy Form shall be deemed to relate to all the shares held by the member.
- 2. To minimise physical interactions and COVID-19 transmission risks, members will not be able to attend the AGM in person. Members will also not be able to vote online on the resolutions to be tabled for approval at the AGM. A member (whether individual or body corporate) must appoint the Chairman of the AGM as his/her/its proxy to exercise his/her/its voting rights at the AGM. The Chairman of the AGM, as proxy, need not be a member of the Company. This Proxy Form may be accessed at the Company's website at https://bbr.listedcompany.com/agm.html and on the SGXNET. Where a member (whether individual or corporate) appoints the Chairman of the AGM as his/her/its proxy, he/she/it must give specific instructions as to voting, or abstentions from voting, in respect of a resolution in the Proxy Form, failing which the appointment of the Chairman of the AGM as proxy for that resolution will be treated as invalid.
- 3. This Proxy Form is not valid for use by Investors and shall be ineffective for all intents and purposes if used or purported to be used by them. An Investor who wishes to vote should instead approach his/her relevant intermediary as soon as possible to specify his/her voting instructions. A CPF/SRS investor who wishes to vote should approach his/her CPF Agent Bank or SRS Operator at least 7 working days before the date of the AGM to submit his/her/its vote.
- 4. This Proxy Form must be under the hand of the appointor or his attorney duly authorised in writing. Where the Proxy Form is executed by a corporation, it must be executed either under its seal or under the hand of an officer or attorney duly authorised.

Please fold here

AFFIX STAMP

Company Secretary BBR HOLDINGS (S) LTD

50 CHANGI SOUTH STREET 1
BBR BUILDING
SINGAPORE 486126

Please fold here

- 5. Where the Proxy Form is executed by an attorney on behalf of the appointor, the letter or power of attorney or a duly certified copy thereof shall be lodged with the Proxy Form, failing which the Proxy Form may be treated as invalid.
- 6. The duly executed Proxy Forms must be submitted to the Company in the following manner, not less than seventy-two (72) hours before the time appointed for holding the AGM:
 - (a) if sent by post, must be deposited at the office of the Company at 50 Changi South Street 1, BBR Building, Singapore 486126; or
 - b) if submitted by electronic means, must be sent by email to agm2021@bbr.com.sg.
 - A member who wishes to submit the Proxy Form must complete with specific voting instructions and sign the Proxy Form, before submitting it by post to the address provided above, or before scanning and sending it by email to the email address provided above. In view of the current COVID-19 situation, members are strongly encouraged to submit completed Proxy Forms electronically via
 - In view of the current COVID-19 situation, members are strongly encouraged to submit completed Proxy Forms electronically via email.
- 7. The Company shall be entitled to reject the Proxy Form if it is incomplete, improperly completed, illegible or where the true intentions of the appointor are not ascertainable from the instructions of the appointor specified in the Proxy Form.
- 8. In the case of a member whose shares are entered in the Depository Register, the Company may reject any Proxy Form lodged if such member is not shown to have shares entered in the Depository Register as at seventy-two (72) hours before the time appointed for the holding of the AGM, as certified by The Central Depository (Pte) Limited to the Company.

Personal Data Privacy

By submitting the Proxy Form, the member is deemed to have accepted and agreed to the personal data privacy terms as set out in the Notice of Twenty-Seventh Annual General Meeting dated 6 April 2021.

[&]quot;Personal data" in the Proxy Form has the same meaning as "personal data" in the Personal Data Protection Act 2012.

BBR HOLDINGS (S) LTD Reg. No.: 199304349M

50 Changi South Street 1 BBR Building Singapore 486126 Tel: 6546 2280 Fax: 6546 2268 www.bbr.com.sg