


MACQUARIE ASEAN CONFERENCE

23 August 2017



DISCLAIMER

This presentation has been prepared by Bowsprit Capital Corporation Limited, in its capacity as the manager of First Real Estate Investment Trust ("First REIT" and as manager of First REIT, the "Manager").

Investors have no right to request the Manager to redeem their Units while the Units are listed. It is intended that Unitholders may only deal in their Units through trading on the SGX-ST. Listing of the Units on the SGX-ST does not guarantee a liquid market for the Units.

The value of units in First REIT ("Units") and the income from them may fall as well as rise. Units are not obligations of, deposits in, or guaranteed by, the Manager or any of its affiliates. An investment in Units is subject to investment risks, including the possible loss of the principal amount invested.

This presentation may contain forward-looking statements that involve assumptions, risks and uncertainties based on the Manager's current view of future events. Actual future performance, outcomes and results may differ materially from those expressed in forward-looking statements as a result of risks, uncertainties and assumptions — representative examples include, without limitation, general economic and industry conditions, interest rate trends, cost of capital, capital availability, shifts in expected levels of property rental income, change in operating expenses, property expenses and government and public policy changes and continued availability of financing in the amounts and the terms necessary to support future business. You are cautioned not to place undue reliance on these forward-looking statements, which are based on the Manager's current view of future events.

The past performance of First REIT is not necessarily indicative of the future performance of First REIT.



FINANCIAL RESULTS



KEY HIGHLIGHTS

NEWLY-ACQUIRED PROPERTIES BOOST INCOME STREAMS, GROWTH PIPELINE REMAINS STRONG

- Successfully completed the acquisition of Siloam Hospitals Labuan Bajo on 30 December 2016 at a purchase consideration of \$\\$20.0 million
- Portfolio size of 18 properties across Indonesia, Singapore & South Korea, with total assets-undermanagement at \$\$1.27 billion
- Financial Performance

	2Q 2017	2Q 2016	Y-O-Y	1H 2017	1H 2016	Y-O-Y
Gross Revenue (S\$'m)	27.5	26.6	3.3%	54.6	53.1	2.9%
Net Property Income (S\$'m)	27.2	26.3	3.2%	54.0	52.5	2.8%
Distributable Income (S\$'m)	16.6	16.2	2.5%	33.2	32.4	2.5%
DPU (cents)	2.14	2.11	1.4%	4.28	4.22	1.4%

- Annualised DPU of 8.63 cents translates to distribution yield of 6.5%¹
- Maintained gearing below 45% despite significant growth in portfolio value, distributable amount and DPU
- Announced proposed acquisition of Buton Property Siloam Hospitals Buton and Lippo Plaza Buton on 20 July 2017 at a proposed purchase consideration of \$\$28.50 million



KEY FINANCIAL HIGHLIGHTS

Acquired 9 hospitals, 1 integrated hospital & mall and 1 integrated hospital & hotel in the last 7 years

Indonesia: 2010MRCCCSHLC

Singapore: Mar 2011

 Divestment of Adam Road property

South Korea: Aug 2011Sarang Hospital

Indonesia: 2012MD Property

SHMK

Indonesia: 2013

SHBLSHTS

Indonesia: 2014SHPW

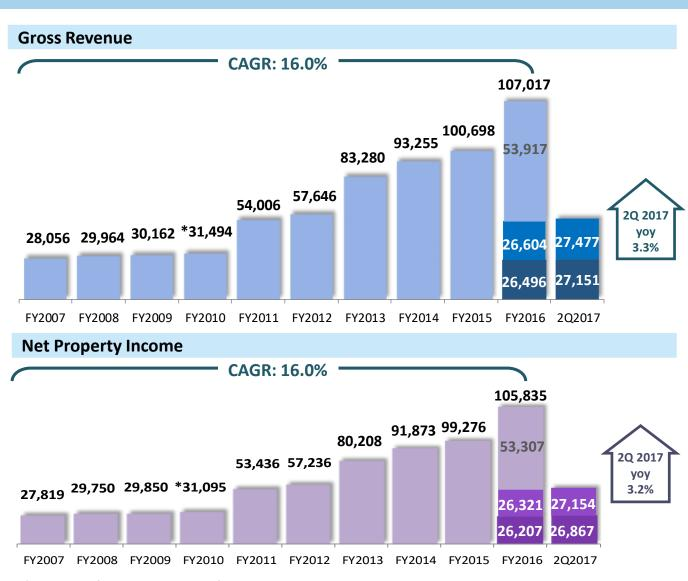
SS

Indonesia: 2015

Siloam Hospitals Kupang
 & Lippo Plaza Kupang

Indonesia: 2016
• SHLB

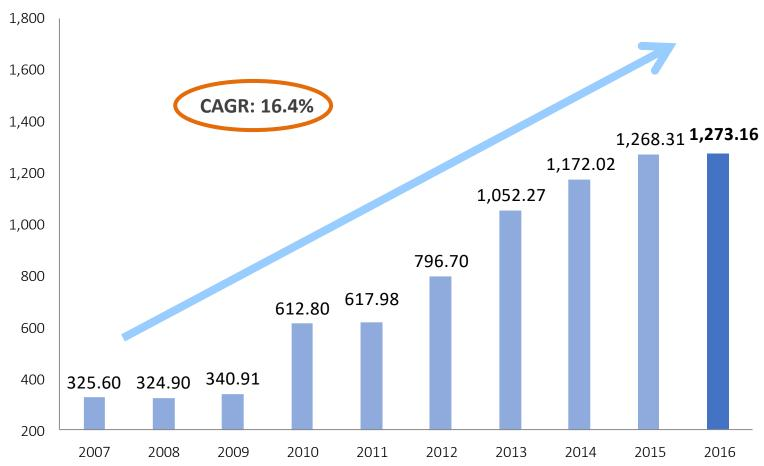




^{*}Includes deferred rental income from Adam Road property as at 31 December 2010, which was divested on 25 March 2011

CONSISTENT GROWTH IN ASSET SIZE

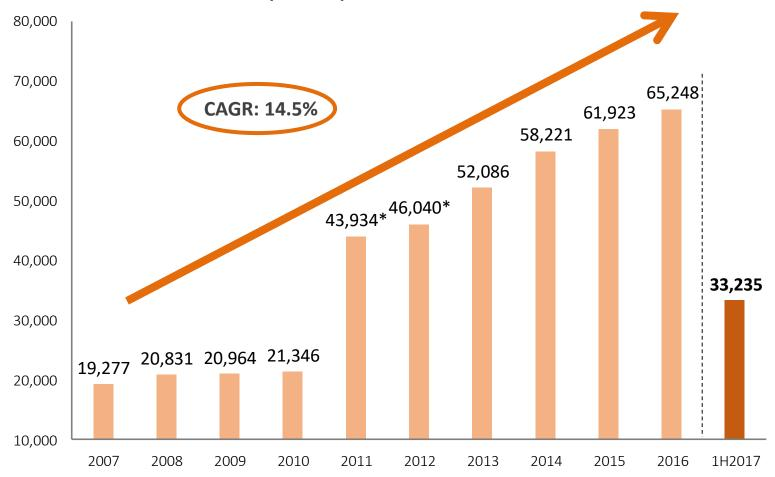
ASSETS-UNDER-MANAGEMENT (S\$'million)





DISTRIBUTION INCOME ON THE UPTREND

DISTRIBUTABLE AMOUNT (\$\$'000)





^{*} Includes other gain distribution

DPU AND PRICE COMPARISON



STEADY GROWTH IN QUARTERLY DPU & DISTRIBUTABLE AMOUNT



<u>Note</u>

(1) The other gain distribution is the gain on divestment of the Adam Road property recognised in 1Q 2011, and was paid in 3Q 2011, 4Q 2011, 1Q 2012 and 2Q 2012.



STRONG CASH DISTRIBUTION MODEL

First REIT has maintained a payout policy of 100% of distributable income since listing in Dec 2006

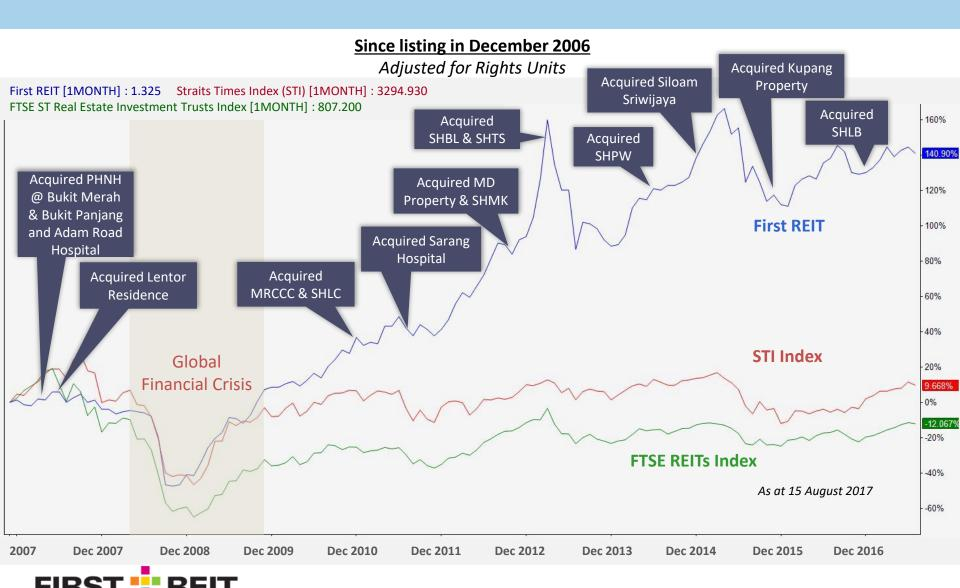
Period	1 April 2017 to 30 June 2017
Distribution Per Unit	2.14¢
- Taxable	0.08¢
- Tax-Exempt	1.17¢
- Capital	0.89¢

Distribution Time Table	
Last trading day quoted on a "cum" distribution basis	20 July 2017
Ex-dividend date	21 July 2017 at 9.00 am
Book Closure Date	25 July 2017 at 5.00 pm
Distribution Payment Date	28 August 2017

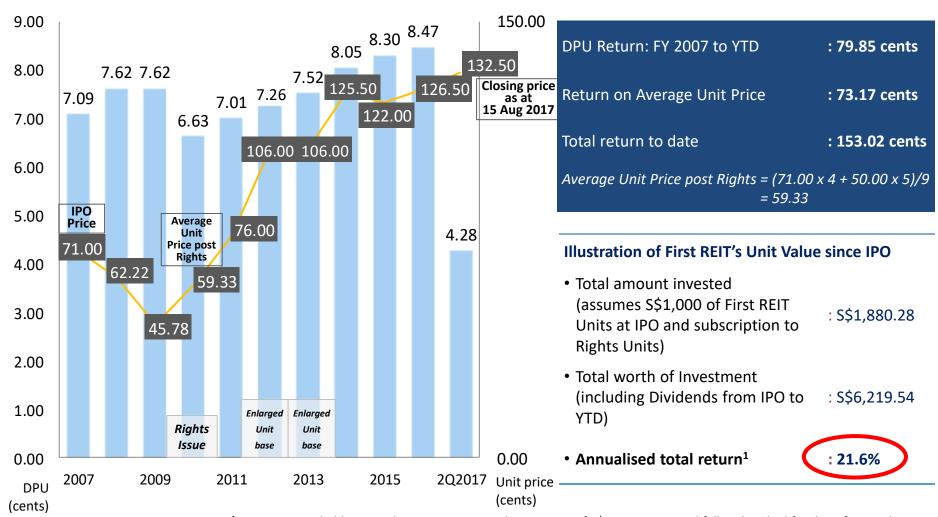


FIRST REIT VS BENCHMARK INDICES

FIRST REAL ESTATE INVESTMENT TRUST



% OF TOTAL RETURN: YTD & ANNUALISED



Assumes Unitholder owned First REIT Units at the IPO price of \$\$0.71 per unit and fully subscribed for the 5-for-4 Rights Issue at \$\$0.50 per unit in 2010. The annualised total return will vary for investors who purchased Units in the secondary market at a market price that differs from the IPO price of \$\$0.71 per unit and/or who did not fully subscribe for the 5-for-4 rights issue in 2010.

CAPITAL MANAGEMENT



MAJORITY OF S\$ LOANS ON FIXED RATE BASIS

TO MITIGATE THE IMPACT OF INTEREST RATE FLUCTUATIONS, 90.9% OF FIRST REIT'S DEBT IS ON A FIXED RATE BASIS

	As at 30 Jun 2017	As at 31 Dec 2016 ⁽¹⁾
Total Debt ⁽²⁾	S\$416.1 million	S\$417.0 million
Gearing Ratio	31.0%	31.1%

⁽¹⁾ On July 2016, First REIT's S\$60 million subordinated perpetual securities was successfully issued. This lowered our gearing ratio from 34.4% (as at 30 June 2016) to 30.0%, thereby increasing our debt headroom for future acquisition opportunities. With the recent acquisition of SHLB, our gearing increased to 31.1% as at 31 Dec 2016.

Debt Maturity Profile



Legend

- Term Loan Facility (47.6%)
- Fixed Rate Loan (28.4%)
- Fixed Rate Bond (24.0%)

Notes

- Term loan amount of \$\$160.0 million is hedged using interest rate swap.
- As announced on 4 August 2017, First REIT has secured a \$\$50 million revolving credit facility and has extended the maturity of term loans totalling \$\$122 million to 31 January 2019.



⁽²⁾ Before transaction costs

PORTFOLIO HIGHLIGHTS



CURRENT PORTFOLIO: 18 PROPERTIES ACROSS 3 REGIONS



FIRST REAL ESTATE INVESTMENT TRUST

S\$1,273 m¹ 314

Total Assets-Under-Management

2021

Nearest date of rental renewals

314,311 sqm

Total GFA of Properties

100%

Occupancy

Total Committed

4,712

Maximum number of beds/saleable rooms

10-15 years

Long Lease terms with step up escalation

































¹ Total Assets-Under-Management as at 31 December 2016

PORTFOLIO VALUATION SINCE IPO

FIRST REAL ESTATE INVESTMENT TRUST

	Valuation since IPO (S\$m)											
Property	2006	2007	2008	2009	2010	2011	2012	2013	2014	2015	2016	%
Indonesia	2000	2007	2000	2003	2010	2011	2012	2013	2017	2013	2010	70
Siloam Hospitals Lippo Village	132.5	139.0	138.5	146.8	147.3	153.8	158.1	158.2	162.1	161.4	161.7	12.7%
Siloam Hospitals Kebon Jeruk	71.2	75.1	74.1	81.2	82.0	85.9	88.4	90.3	91.9	94.7	96.0	7.5%
Siloam Hospitals Surabaya	23.6	25.8	26.2	27.4	29.7	30.9	31.7	32.6	33.2	33.3	30.2	2.4%
Imperial Aryaduta Hotel & Country Club	29.8	31.8	32.2	30.9	34.1	35.5	36.4	38.7	42.1	41.9	41.8	3.3%
Mochtar Riady Comprehensive Cancer Centre	-	-	-	-	216.0	217.5	223.3	240.1	253.2	264.3	252.8	19.9%
Siloam Hospitals Lippo Cikarang	-	-	-	-	41.3	41.3	42.9	45.4	46.0	46.7	48.7	3.8%
Siloam Hospitals Manado & Hotel Aryaduta Manado	-	-	-	-	-	-	96.5	100.2	104.2	104.7	104.3	8.2%
Siloam Hospitals Makassar	-	-	-	-	-	-	66.8	70.5	72.3	73.4	73.7	5.8%
Siloam Hospitals Bali	-	-	-	-	-	-	-	117.1	121.6	124.8	124.7	9.8%
Siloam Hospitals TB Simatupang	-	-	-	-	-	-	-	112.1	116.5	119.7	119.4	9.4%
Siloam Hospitals Purwakarta	-	-	-	-	-	-	-	-	38.1	39.1	41.0	3.2%
Siloam Sriwijaya	-	-	-	-	-	-	-	-	43.8	42.1	42.7	3.4%
Siloam Hospitals Kupang & Lippo Plaza Kupang	-	-	-	-	-	-	-	-	-	75.4	69.5	5.5%
Siloam Hospitals Labuan Bajo	-	-	-	-	-	-	-	-	-	-	20.6 ⁽¹⁾	1.6%
Subtota	/ <u>257.1</u>	271.7	271.0	<u>286.3</u>	<u>550.4</u>	<u>564.9</u>	<u>744.1</u>	1,005.2	1,125.0	1,221.5	<u>1,227.1</u>	96.4%
Singapore												
Pacific Healthcare Nursing Home @ Bukit Merah	-	12.6	12.0	11.4	11.1	11.0	10.8	10.7	10.5	10.3	10.0	0.8%
Pacific Healthcare Nursing Home II @ Bukit Panjang	-	11.5	11.4	11.1	11.0	11.0	10.7	10.8	10.6	10.3	10.0	0.8%
The Lentor Residence	-	13.1	13.0	12.5	12.1	14.0	16.8	17.6	17.6	17.3	16.8	1.3%
Subtota	<i>l</i> -	<u>37.2</u>	<u>36.4</u>	<u>35.0</u>	<u>34.2</u>	<u>36.0</u>	38.3	<u>39.1</u>	<u>38.7</u>	<u>37.9</u>	<u>36.8</u>	<u>2.9%</u>
South Korea												
Sarang Hospital	-	-	-	-	-	17.1 ⁽²⁾	14.3 ⁽²⁾	8.0 ⁽²⁾	8.3 ⁽²⁾	8.9 ⁽²⁾	9.3 ⁽²⁾	0.7%
FIRST REIT Grand Tota	<u>257.1</u>	<u>308.9</u>	<u>307.4</u>	<u>321.3</u>	<u>584.6</u>	<u>618.0</u>	<u>796.7</u>	<u>1,052.3</u>	<u>1,172.0</u>	<u>1,268.3</u>	<u>1,273.2</u>	100%

⁽¹⁾ Based on the valuation by KJPP Rinaldi, Alberth, Baroto & Partners, appraised as at 19 October 2016

⁽²⁾ Based on the exchange rate of US\$1=S\$1.2940 (as at 28 Dec 2011), US\$1=S\$1.2224 (as at 31 Dec 2012), US\$1=S\$1.2645 (as at 31 Dec 2013), US\$1=S\$1.3214 (as at 31 Dec 2014), US\$1=S\$1.4136 (as at 31 Dec 2015), US\$1=S\$1.4467 (as at 31 Dec 2016)

LEASE STRUCTURE ENSURES CONSISTENT RETURNS

Stable, long-term master leases: 10 – 15 years per property

Indonesia properties' rental: Forex volatility is mitigated by pegging base rent to **SGD**

Singapore properties' rental: SGD

South Korea property rental: **USD**

Resilient rental structure in place

Indonesia

- Fixed base rental
- Annual base rental escalation (2x percentage increase of Singapore CPI, capped at 2%)
- Additional variable rental growth component as a function of total gross revenue of Indonesian assets

Singapore | South Korea

- Fixed base rental
- Annual increment of 2%

Triple-Net Leases

During the term of each of the Master Lease Agreements, the Master Lessee will bear all operating costs relating to the Properties, including:

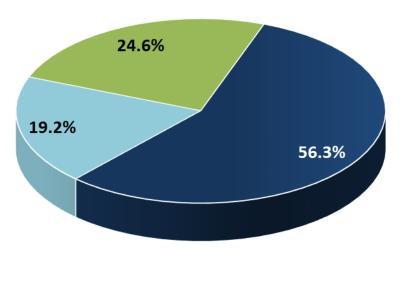
- Maintenance
- Certain taxes
- Insurance



EARLIEST LEASE RENEWALS IN 2021

Master Lease	Expiry
Sarang Hospital	Aug 2021
Siloam Hospitals Lippo Village	Dec 2021
Siloam Hospitals Kebon Jeruk	Dec 2021
Siloam Hospitals Surabaya	Dec 2021
Imperial Aryaduta Hotel & Country Club	Dec 2021
Mochtar Riady Comprehensive Cancer Centre	Dec 2025
Siloam Hospitals Lippo Cikarang	Dec 2025
Pacific Healthcare Nursing Home @ Bukit Merah	Apr 2027
Pacific Healthcare Nursing Home II @ Bukit Panjang	Apr 2027
The Lentor Residence	Jun 2027
Siloam Hospitals Manado & Hotel Aryaduta Manado	Nov 2027
Siloam Hospitals Makassar	Nov 2027
Siloam Hospitals Bali	May 2028
Siloam Hospitals TB Simatupang	May 2028
Siloam Hospitals Purwakarta	May 2029
Siloam Sriwijaya	Dec 2029
Siloam Hospitals Kupang & Lippo Plaza Kupang	Dec 2030
Siloam Hospitals Labuan Bajo	Dec 2031

Lease expiry profile as % of GFA (as at 30 June 2017)



More than 10 yearsWithin 10 yearsNext 3-5 years



RECENT TRANSACTIONS



LATEST ACQUISITION: SILOAM HOSPITALS LABUAN BAJO







Property Type	Hospital	Master Lessees	PT Lippo Karawaci Tbk and PT Lintas Buana Jaya ¹		
Purchase Consideration	S\$20.0 million	Base Rent	Initial base rent of S\$1.85 million per annum 9.25% gross yield		
Valuations	S\$20.50 million by Rengganis ² S\$20.58 million by Alberth ³	Base Rent Escalation	Takes effect from the sixth year and for subsequent years of the SHLB Master Lease at a rate equal to 2x percentage increase of Singapore CPI, capped at 2% For each five-year period after the initial five-year period, the increase is subject to a further cap of 5%.		
Discount to Valuation	2.82% (based on higher of 2 valuations)	Variable Rent	Takes effect from the sixth year and for subsequent years of the SHLB Master Lease based on SHLB Gross Operating Revenue growth		
Financing	Drawdown of committed debt and internal cash	Lease Term	15 years with option to renew for a further 15 years		
Property Title	roperty Title HGB (Right to Build) title certificate expiring on 11 May 2046				



¹ PT Lintas Buana Jaya is a wholly owned subsidiary of PT Siloam International Hospitals Tbk

² KJPP Rengganis, Hamid & Rekan in strategic alliance with CBRE Pte. Ltd., appraised as at 19 October 2016

³ KJPP Rinaldi, Alberth, Baroto & Partners., appraised as at 19 October 2016

PROPERTY DETAILS: SILOAM HOSPITALS LABUAN BAJO

Established	2015	Land Area	2,837 sqm
Hospital Beds	153	Gross Floor Area	7,604 sqm
Property Classification	Hospital	Centre of Excellence	Emergency Medicine, Internal Medicine and Neuroscience









- ▶ SHLB is a newly-built three-storey hospital building which commenced operations in mid-January 2016
- ▶ Some medical facilities available include emergency rooms, operating theatres, delivery rooms, outpatient clinics, inpatient services, isolation rooms, intensive care unit, neonatal intensive care unit, X-ray machines, ultrasonography and 3-dimension echocardiography
- Various medical services offered include mammography, cardiology, dentistry, dermatology, general surgery, haemodialysis, internal medicine, paediatrics, obstetrics and gynaecology, medical rehabilitation and physiotherapy, radiology and trauma



PROPOSED ACQUISITION



PROPOSED ACQUISITION: SILOAM HOSPITALS BUTON & LIPPO PLAZA BUTON







Property Type	Hospital & Mall	Master Lessees	PT Lippo Karawaci Tbk and PT Bina Bahtera Sejati¹ (Lessees of SHBN)		
			PT Andromeda Sakti² (Lessee of LPB)		
Purchase Consideration	S\$28.50 million	Base Rent	SHBN – Initial base rent of S\$1,600,000 per annum LPB – Initial base rent of S\$1,242,000 per annum 9.97% rental yield		
Valuations	S\$28.50 million by Rengganis ³ S\$29.20 million by Alberth ⁴	Base Rent Escalation	Takes effect from the sixth year and for subsequent years of both master leases at a rate equal to 2x percentage increase of Singapore CPI, capped at 2% For each five-year period after the initial five-year period, the increase is subject to a further cap of 5%.		
Discount to Valuation	2.40% (based on higher of 2 valuations)	Variable Rent Takes effect from the sixth year and for subsequent years of to Master Lease based on SHBN Gross Operating Revenue growth			
Financing	Drawdown of committed debt and internal cash	Lease Term	15 years with option to renew for a further 15 years		
Property Title	BOT Agreement expiring on 15 Jun	e 2044			



- ¹ PT Bina Bahtera Sejati is a wholly owned subsidiary of PT Siloam International Hospitals Tbk
- ² PT Andromeda Sakti is the vendor and wholly owned subsidiary of PT Lippo Karawaci Tbk
- ³ KJPP Rengganis, Hamid & Rekan in strategic alliance with CBRE Pte. Ltd., appraised as at 1 May 2017
- ⁴ KJPP Rinaldi, Alberth, Baroto & Partners., appraised as at 1 May 2017

BUTON PROPERTY: PROPERTY DETAILS

Jalan Sultan Hasanuddin No. 50,52,54,58, Bau Bau, Sulawesi Tenggara, Indonesia

Established	2016	Land Area	21,874 sqm
Hospital Beds	160	Gross Floor Area	21,934 sqm
Property Classification	Hospital & Mall	Centre of Excellence	Emergency & Trauma (Hospital Only)









- ▶ SHBN is a newly-built three-storey standalone hospital with maximum capacity of 160 beds that commenced operations in April 2016.
- ▶ LPB is a single storey newly built standalone retail mall, which commenced operations in December 2015 and provides complementary amenities to patients and visitors of SHBN.
- ▶ Some medical facilities available include operating theatres, fast response ambulance services, delivery rooms, outpatient clinics, inpatient services, intensive care unit (ICU), Neonatal ICU, X-ray machine, 16-slice CT Scanner, haemodialysis, and ultrasonography amongst others.
- ▶ Various medical services offered include Neurology, General Surgery, Internal Medicine, Paediatrics, Obstetrics & Gynaecology, Radiology, ENT Specialities and Ophthalmology amongst others.



OUR GROWTH STRATEGY



ACQUISITION OF YIELD-ACCRETIVE ASSETS

First REIT's potential pipeline for future acquisitions and AEIs

Strong sponsor in Indonesia with healthy pipeline

- ▶ Right of First Refusal to LK's healthcare properties
- LK has 31 hospitals under Siloam Hospitals network
- ▶ More than 40 hospitals in the pipeline
- ▶ Nationally and internationally accredited
- ▶ Other pipeline properties:
 - Siloam Hospitals Bandung, West Java
 - Siloam Hospitals Panakkukang Makassar, South Sulawesi
 - Siloam Hospitals Pluit, North Jakarta¹
 - Siloam Hospitals Cempaka Putih, Central Jakarta¹
 - Siloam Hospitals Medan, North Sumatra¹

Asset Enhancement Initiatives (AEIs)

- Ongoing
 - Siloam Hospitals Surabaya Asset Swap
- ▶ Potential
 - Siloam Hospitals Kebon Jeruk (SHKJ), West Jakarta
 - Imperial Aryaduta Hotel & Country Club (IAHCC), Tangerang

Singapore & Other Markets

Indonesia

- Nursing homes
- Other quality and yield-accretive healthcare-related assets in Asia

Pipeline Properties (Completed)

Siloam Hospitals Buton Siloam Hospitals Yogyakarta Siloam Hospitals Bogor¹







South East Sulawesi 160 beds

Central Java 220 beds

West Java 200 beds

Pipeline Properties (Under Development)

Siloam Hospitals Sorong

Siloam Hospitals Lubuk Linggau¹ Siloam Hospitals Jember







West Papua

South Sumatra

East Java



Notes

¹ These pipeline properties are owned by third parties but managed and operated by Siloam Hospitals Group.

OPTIONS FOR FUTURE DEBT & EQUITY

Debt

- Secured Term Loans
- Medium Term Notes (MTN)
- Bonds



Equity

- Private Placement
- Payment to Vendor
- Perpetual Securities
- Distribution Reinvestment Plan



THANK YOU

Q&A



PROPERTY DETAILS





Siloam Hospitals Labuan Bajo



Siloam Hospitals Kupang & Lippo Plaza Kupang



Siloam Sriwijaya

Туре	Hospital	Integrated Hospital & Mall	Hospital
Centre of Excellence	Emergency Medicine, Internal Medicine and Neuroscience	Emergency & Trauma, Obstetrics, Gynaecology and Paediatrics	Emergency & Trauma, Gastroenterology
Land Area	2,837 sqm	66,060 sqm	
Gross Floor Area	7,604 sqm	55,368 sqm	15,709 sqm ⁽²⁾
Purchase Price	S\$20.0 m	S\$70.0 m	S\$39.16 m
Appraised Value	S\$20.6 m ⁽¹⁾	S\$69.5 m	S\$42.7 m
Max no. of Beds / Saleable rooms	153	416	357
Year of Building Completion	2015	2014	2012
Lease Commencement Date	30 Dec 2016	14 Dec 2015	29 Dec 2014
Lease Terms	15 years with option to renew for 15 years	15 years with option to renew for 15 years	15 years with option to renew for 15 years
Lease Expiry Date	29 Dec 2031	13 Dec 2030	28 Dec 2029



 $^{^{(1)}}$ Appraised by KJPP Rinaldi, Alberth, Baroto & Partners, as at 19 October 2016

⁽²⁾ The strata floor area of Siloam Sriwijaya is 15,709 sqm



Siloam Hospitals Purwakarta



Siloam Hospitals Bali



Siloam Hospitals TB Simatupang

Туре	Hospital	Hospital	Hospital
Centre of Excellence	Emergency & Trauma	Cardiology, Emergency & Trauma, Orthopaedics	Cardiology, Emergency & Trauma, Neuroscience, Oncology
Land Area	7,990 sqm	9,025 sqm	2,489 sqm
Gross Floor Area	8,254 sqm	20,958 sqm	18,605 sqm
Purchase Price	S\$31.0 m	S\$97.3 m	\$\$93.1 m
Appraised Value	S\$41.0 m	S\$124.7 m	S\$119.4 m
Max no. of Beds / Saleable rooms	202	281	269
Year of Building Completion	2005 & 2008	2012	2013
Lease Commencement Date	28 May 2014	13 May 2013	22 May 2013
Lease Terms	15 years with option to renew for 15 years	15 years with option to renew for 15 years	15 years with option to renew for 15 years
Lease Expiry Date	27 May 2029	12 May 2028	21 May 2028





Siloam Hospitals Manado & Hotel Aryaduta Manado



Siloam Hospitals Makassar



Mochtar Riady Comprehensive Cancer Centre



Siloam Hospitals Lippo Cikarang

	cancer centre			
Туре	Integrated Hospital & Hotel	Hospital	Hospital	Hospital
Centre of Excellence	Emergency & Trauma	Cardiology, Emergency & Trauma, Endocrinology	Emergency & Trauma, Gastroenterology, Oncology	Emergency & Trauma, Internal Medicine, Urology
Land Area	5,518 sqm	3,963 sqm	4,145 sqm	9,900 sqm
Gross Floor Area	36,051 sqm	14,307 sqm	37,933 sqm	11,125 sqm
Purchase Price	S\$83.6 m	S\$59.3 m	S\$170.5 m	S\$35.0 m
Appraised Value	S\$104.3 m	S\$73.7 m	S\$252.8 m	S\$48.7 m
Max no. of Beds / Saleable rooms	238 beds / 200 rooms	360	334	114
Year of Building Completion	2011	2012	2010	2002
Lease Commencement Date	30 Nov 2012	30 Nov 2012	30 Dec 2010	31 Dec 2010
Lease Terms	15 years with option to renew for 15 years	15 years with option to renew for 15 years	15 years with option to renew for 15 years	15 years with option to renew for 15 years
Lease Expiry Date	29 Nov 2027	29 Nov 2027	29 Dec 2025	30 Dec 2025











Siloam Hospitals Lippo Village

Siloam Hospitals Kebon Jeruk

Siloam Hospitals Surabaya

Imperial Aryaduta Hotel & Country Club

Туре	Hospital	Hospital	Hospital	Hotel & Country Club
Centre of Excellence	Cardiology, Emergency & Trauma, Neuroscience, Orthopaedics	Cardiology, Emergency & Trauma, Orthopaedics, Urology	Cardiology, Emergency & Trauma	
Land Area	17,442 sqm	11,420 sqm	4,306 sqm	54,410 sqm
Gross Floor Area	27,284 sqm	18,316 sqm	9,227 sqm	17,427 sqm
Purchase Price	S\$94.3 m	S\$50.6 m	S\$16.8 m	S\$21.2 m
Appraised Value	S\$161.7 m	S\$96.0 m	S\$30.2 m	S\$41.8 m
Max no. of Beds / Saleable rooms	274	215	160	190
Year of Building Completion	1995	1991	1977	1994
Lease Commencement Date	11 Dec 2006	11 Dec 2006	11 Dec 2006	11 Dec 2006
Lease Terms	15 years with option to renew for 15 years	15 years with option to renew for 15 years	15 years with option to renew for 15 years	15 years with option to renew for 15 years
Lease Expiry Date	10 Dec 2021	10 Dec 2021	10 Dec 2021	10 Dec 2021



FIRST REIT PROPERTY: SINGAPORE & SOUTH KOREA



Pacific Healthcare Nursing Home @ Bukit Merah



Pacific Healthcare Nursing Home II @ Bukit Panjang



The Lentor Residence



Sarang Hospital

Туре	Nursing Home	Nursing Home	Nursing Home	Hospital
Land Area	1,984 sqm	2,000 sqm	2,486 sqm	2,142 sqm
Gross Floor Area	3,593 sqm	3,563 sqm	4,005 sqm	4,982 sqm
Purchase Price	S\$11.8 m	S\$11.5 m	S\$12.8 m	US\$13.0 m
Appraised Value	S\$10.0 m	S\$10.0 m	S\$16.8 m	US\$6.4 m
Max no. of Beds / Saleable rooms	259	265	208	217
Year of Building Completion	2004	2006	1999 & 2013 (new extension building)	2010
Lease Commencement Date	11 Apr 2007	11 Apr 2007	8 Jun 2007	5 Aug 2011
Lease Terms	10 years with option to renew for 10 years (Tenant has exercised the option)	10 years with option to renew for 10 years (Tenant has exercised the option)	10 years with option to renew for 10 years (Tenant has exercised the option)	10 years with option to renew for 10 years
Lease Expiry Date	10 Apr 2027	10 Apr 2027	7 Jun 2027	4 Aug 2021

