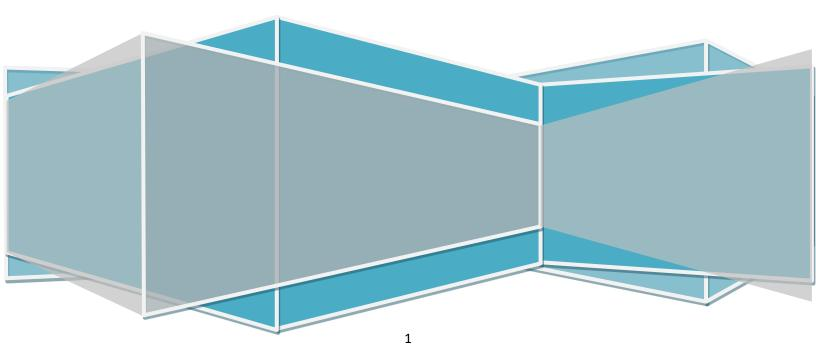
**MSM INTERNATIONAL LIMITED** 

# SUSTAINABILITY REPORT

2019



# **TABLE OF CONTENT**

ORGANISATIONAL PROFILE	3
ABOUT THIS REPORT	3
BOARD'S STATEMENT	4
POLICY, PRACTICES AND PERFORMANCE REPORTING	4
SUSTAINABILITY REPORTING PROCESSES	4
STAKEHOLDER ENGAGEMENT	5
MATERIALITY ASSESSMENT	6
ECONOMIC	6
ECONOMIC PERFORMANCE	6
PROCUREMENT PRACTICES	6
ENVIRONMENTAL	7
CONSERVATION OF ENERGY	7
ENVIRONMENTAL COMPLIANCE	7
SOCIAL	
OCCUPATIONAL HEALTH AND SAFETY	8
EMPLOYMENT AND TURNOVER	8
DIVERSITY AND EQUAL OPPORTUNITY	9
TRAINING AND EDUCATION	10
GOVERNANCE	10
CORPORATE GOVERNANCE	.10
RISK MANAGEMENT	10
BUSINESS ETHICS	11
WHISTLE BLOWING POLICY	11

## **ORGANISATIONAL PROFILE**

MSM International Limited ("MSM" or the "Company") was listed on the SGX Catalist in 2010. MSM and its subsidiaries (collectively, the "MSM Group" or the "Group") is an integrated metal engineering company, offering a comprehensive suite of services spanning design, product development, prototyping, tool & die fabrication, production and assembly. MSM's business activities can be broadly categorised into four core business segments. These include (1) OEM contract manufacturing; (2) Kitchen appliances, equipment and related services; (3) Cleanroom and laboratories and (4) Oil and Gas (40 % interest in Marc Conleth Industries Sdn Bhd following the divestment of 60% interest in Marc Conleth Industries Sdn Bhd round protect and prot

# **ABOUT THIS REPORT**

This is MSM's second sustainability report ("Sustainability Report") and is meant for our employees, business partners, all other stakeholders and the interested public. This report is prepared in compliance with the requirements of Rules 711A and 711B of the Listing Manual Section B: Rules of Catalist of the Singapore Exchange Securities Trading Limited ("SGX-ST") ("Catalist Rules"), and references to the Global Reporting Initiative (GRI) Standards. This report highlights the key economic, environmental, social and governance (EESG) related initiatives carried throughout a 12-month period, from 1 April 2018 to 31 March 2019 ("FY2019").

The Company has chosen the GRI Standards as it represents the global best practices for reporting on EESG topics. This Sustainability Report is also prepared in accordance with GRI Principles for defining report content, including:

- **Stakeholder Engagement** : responding to stakeholder expectations and interests;
- **Sustainability Context**: presenting performance in the wider context of sustainability;
- Materiality: focusing on issues that impact business growth and are of utmost importance to stakeholders; and
- Completeness: including all information that is of significant EESG impact to enable stakeholders to assess the Company's performance.

This Sustainability Report is in line with the Group's continued commitment to address issues relating to sustainability across the various EESG related factors. We hope to share more in our subsequent reports.

## **BOARD'S STATEMENT**

The Board of Directors ("Board") acknowledges the importance of embedding sustainability into the operations of the Group in order to fulfill the expectation and requirement of its stakeholders and to provide better understanding on the Group's business approaches in managing EESG risk and opportunities. The Board oversees the management and monitoring of these factors and takes them into consideration in the determination of the Group's strategic direction and policies.

We welcome feedback from our stakeholders with regards to our sustainability efforts as this enables us to improve our policies, systems and results. Please send your comments and suggestions to email address: <u>msm@reporting.com</u>.

# POLICY, PRACTICES AND PERFORMANCE REPORTING

SUSTAINABILITY REPORTING PROCESS



#### **STAKEHOLDER ENGAGEMENT**

An important starting point in our sustainability journey is to identify our stakeholders and material aspects relevant to our business. The interests and requirements of key stakeholders are also taken into account when formulating corporate strategies. These key stakeholders include, but are not limited to employees, suppliers & service providers, investors & shareholders, customers, and regulators.

We adopt both formal and informal channels of communication to understand the needs of key stakeholders and incorporate these into our corporate strategies to achieve mutually beneficial relationships. The following sets out our engagement platforms with our stakeholders:



#### **MATERIALITY ASSESSMENT**

The identification of material EESG factors are directed by the senior management of the Company in consultation with the Board, focusing on those that materially impact our business, strategy, business model and key stakeholders. The material EESG factors first identified in FY 2018 were reassessed through our continuous stakeholder engagement process to ensure the reported topics remain relevant and material. We will continue to evaluate our material EESG factors on an annual basis.

The following sections discuss the material EESG factors identified.

### **ECONOMIC**

#### **ECONOMIC PERFORMANCE**

The Group firmly believes that focus on financial sustainability is critical and we aim to maximise returns for long-term profitability, thereby creating sustainable shareholder value. The Group's basic principle is that long-term profitability and shareholders' value is ensured by taking into account the interests of stakeholders, such as shareholders, employees, suppliers and society as a whole. Looking ahead, the Group will continue to seek out opportunities to expand business in all segments both locally and abroad, via the development of new products, service expansion as a one-stop solutions provider, strategic investments and acquisitions.

For more detailed information regarding our FY2019 financial results, please refer to the following sections in our Annual Report 2019:

- ➢ Financial and Operation Review, pages 3 − 4
- ➢ Financial Statements, pages 42 − 111.

#### **PROCUREMENT PRACTICES**

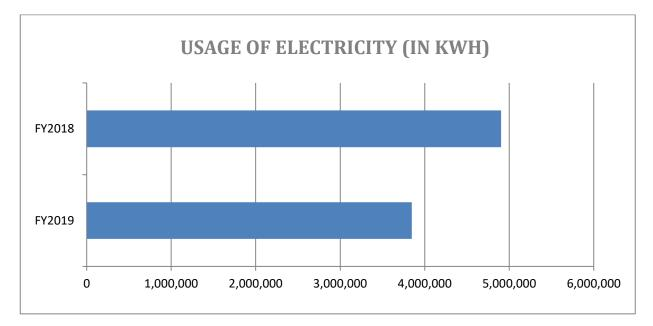
We endeavor to create a positive impact by supporting procurement of products and services from locally established business entities. Our procurement process is conducted through evaluation of suppliers in terms of pricing, reliability, credibility and other related requirements prior to awarding a contract. We apply the same practices of procurement by giving priority to locally produced items which are priced competitively, to ensure efficient and effective procurement of all goods that are required for the operations of the Group.

For FY2019, 93% (FY2018: 90%) of our purchases have been sourced from local suppliers. By supporting local organizations through our supply chain management, we have directly contributed to the growth of the local economy and indirectly attracted investments into the country. We hope to maintain our level of purchases of 90% or more from local suppliers and continuously support our local businesses in future by including more local criteria in our procurement practices.

# **ENVIRONMENTAL**

#### **CONSERVATION OF ENERGY**

The Group believes that the efficient use of natural resources such as energy will contribute positively to sustainable growth for the Group in the long term. The Group made efforts to create awareness and encourage employee to adopt energy saving habits in office to reduce electricity consumption.



Based on the illustrations, there was decrease in energy consumption from FY2018 to FY2019. The reduce in the consumption for energy was largely due to the reporting period for FY2018 is 15 months and FY2019 is 12 months as well as decrease in headcount. Nevertheless, we are committed to continuously optimize and aim to achieve more efficient usage of energy by upgrading to less energy consuming devices .

#### **ENVIRONMENTAL COMPLIANCE**

It is a continuous challenge to successfully manage environmental issues. Sustainable and responsible practices have been incorporated into our business model and implemented throughout the Group. Our products and services meet relevant safety and environmental requirements demanded by our customers and the regulatory bodies.

There was no incidence of non-compliance with laws and regulations resulting in significant fines or sanctions in FY2019 and FY2018. We endeavor to maintain this track record.

# SOCIAL

#### **OCCUPATIONAL HEALTH AND SAFETY**

We do our utmost to safeguard employees' health and safety against any potential workplace hazards. We are also committed to comply with applicable regulatory requirements to prevent injuries and illnesses at work place. Regular reviews are carried out to evaluate adequacy of existing safety standards and practices. All employees are periodically briefed on the relevant health and safety measures and the practical precautions to be taken. Personal Protective Equipment (PPE) is also provided when employees are carrying out their duties. All work-related injury, regardless of its severity, is to be recorded and corrective action plans are to be implemented to prevent recurrence.

For FY2019 and FY2018, there was no incident of reportable accident and no penalty or fine imposed by the relevant authorities for non-conformance to regulatory requirements. We endeavor to maintain this track record.

#### **EMPLOYMENT AND TURNOVER**

The Group offers a range of benefits to its employees, which varies by region and includes some or all of the following – annual leave, sick leave, maternity leave, personal accident insurance, healthcare, and bonuses. All employees receive a regular appraisal on work performed and to promote closer working relationships and better understandings among the employees, social activities are organised, such as Company Annual Dinner and birthday celebrations for employees.

	FY2018 New Employee Hires (Number)	FY2018 Employee Hire (%)	FY2019 New Employee Hires (Number)	FY2019 Employee Hire (%)
By Gender				
Male	26	62%	65	82%
Female	16	38%	14	18%
By Age				
Under 30 years old	32	76%	54	68%
30 - 50 years old	8	19%	25	32%
Over 50 years old	2	5%	-	-

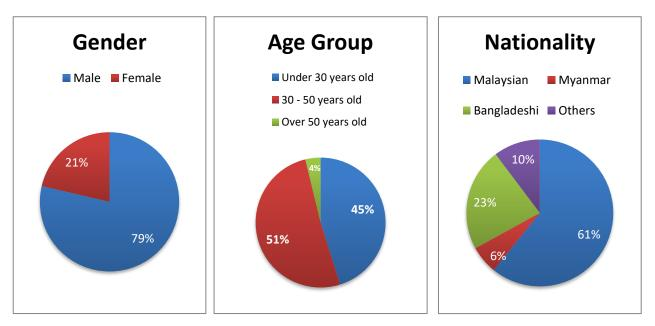
	FY2018 Employee Turnover (Number)	FY2018 Employee Turnover (%)	FY2019 Employee Turnover (Number)	FY2019 Employee Turnover (%)
By Gender				
Male	159	80%	122	87%
Female	41	20%	19	13%
By Age				
Under 30 years old	134	67%	86	61%
30 - 50 years old	61	30%	52	37%
Over 50 years old	5	3%	3	2%

We are pleased to continue attracting a diverse range of talents from different gender and age group, in line with our belief that the Group will benefit from diversity of knowledge and experience.

#### **DIVERSITY AND EQUAL OPPORTUNITY**

The Group is committed in ensuring fairness in career opportunities. The Group adopts a nondiscriminatory policy for hiring and promoting employees. We do not discriminate one's race, age, gender, religion, ethnicity, disability or nationality and we aim to have zero record of discrimination. We encourage our employees to grow with the Group. All employees received evaluation for work performed to promote learning and embrace opportunities for career development through informal/ verbal feedback from immediate superiors.

As at 31 March 2019, we had a workforce of 370 employees in MSM Group (As at 31 March 2018: 409). Our 370 headcounts were distributed as follows:



The Group targets to maintain its current employment diversity and equality.

#### TRAINING AND EDUCATION

The Group understands that there is a continuous need to upgrade staff skills and knowledge. This is beneficial to the staff's development and also to the Company. Thus, staffs are encouraged to go for courses and seminars to upgrade themselves and improve their skills. Staffs are also sent by the Company, to attend courses to obtain skills or certifications that are necessary in the course of their work, example of courses include welding training conducted internally and first aid training conducted by third party. In FY2019, the Group had spent an average of 3.5 hours (FY2018: 8 hours) to train our employees.

We will continue to provide trainings to our employees for their development annually. We target to spend an average of 5 hours to train our employees.

## **GOVERNANCE**

#### **GORPORATE GOVERNANCE**

The Board and the Management of MSM are committed to the best practices in corporate governance to ensure sustainability of the Group's operations. We believe that our constant drive for corporate excellence will allow us to establish a more transparent, accountable and equitable system, thereby increasing the value of the Company and its value to our shareholders. Please refer to the Annual Report FY2019 pages 11 to 32 for details of the Group's Corporate Governance Report.

We will continue to comply with the Code of Corporate Governance and meet all requirements that are expected of us by our stakeholders.

#### **RISK MANAGEMENT**

The Board is committed to ensuring that the Group has an effective and practical enterprise risk management framework in place to safeguard Shareholders' interests, and the sustainability of the Group as well as provide a basis to make informed decisions having regard to the risk exposure and risk appetite of the Group. For detailed disclosure on our risk management, please refer to page 22 of our Annual Report FY2019.

We aim to review the risk management framework regularly to ensure all relevant risks are identified, communicated and addressed timely.

#### **BUSINESS ETHICS**

The Group does not engage in bribery or any form of financial crime. Employees are reminded never to offer, promise or give bribes in connection with our business and must never ask for or accept bribes.

For FY2019 and FY2018, there have been no reported incidents of bribery or any form of financial crime. We endeavor to maintain this track record.

#### **WHISTLE BLOWING POLICY**

Our whistle blowing policy provides a mechanism for employees and external parties to report concerns over alleged wrongful acts.

For FY2019 and FY2018, there were no whistle blowing cases during the reporting period. We endeavor to maintain this track record.