



Singapore Residential Property Market Overview



Key Indicators	Q3 2023	Q2 2023	Change (%)	Remarks
Private Residential Market Price index	196.0	194.4	0.8	Lower than the average quarter increase of 2.1% in 2022
Rental index	164.5	163.2	0.8	111016a36 01 2.1 /0 111 2022
Pipeline supply* Unsold units (excl. ECs)	36,949 16,747	44,157 17,484	(16.3) (4.2)	
HDB Residential Market Price index	178.5	176.2	1.3	Lower than the average quarter increase of 2.5% in 2022



^{*} Total supply of uncompleted private residential units (excluding ECs) in the pipeline with planning approvals

Source: Real estate statistics from URA, HDB

A Wholly-Owned Subsidiary of SGX Mainboard Listed, APAC Realty Ltd

Singapore Residential Property Market Overview



Market Transaction	Q3 2023	Q3 2022	Change	9M 2023	9M 2022	Change
Volume	(units)	(units)	(%)	(units)	(units)	(%)
New Homes						
Private	1,946	2,187	(11.0)	5,329	6,409	(16.9)
ECs	420	28	1400	<u>683</u>	<u>352</u>	94.0
	2,366	2,215	6.8	<u>6,012</u>	<u>6,761</u>	(11.1)
Resale						
Private	3,255	3,961	(17.8)	9,381	11,893	(21.1)
HDB	6,695	7,546	(11.3)	<u>20,188</u>	21,299	(5.2)
7-6-6-6-6	9,950	<u>11,507</u>	(13.5)	<u>29,569</u>	33,192	(10.9)
Rental		7				33
Private	23,974	26,155	(8.3)	64,369	70,465	(8.7)
HDB	9,852	<u>8,192</u>	20.3	<u>29,351</u>	27,690	6.0
	33,826	34,347	(1.5)	<u>93,720</u>	<u>98,155</u>	(4.5)
Total residential transactions	46,142	48,069	(4.0)	129,301	138,108	(6.4)



Source: Real estate statistics from URA and HDB

Singapore Residential Property Market Overview



Summary

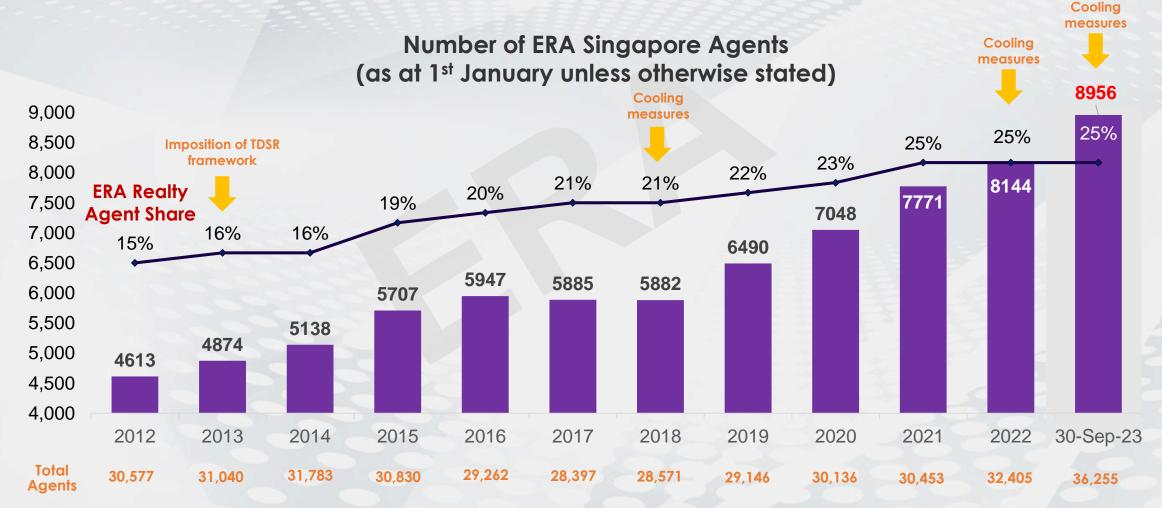
- Overall private housing prices increased by 0.8% in Q3 2023. In the 9 months of 2023, prices have increased by 3.9%.
- HDB resale prices continue to increase but at a slower pace. In the 9 months of 2023, prices have increased by 3.8%.
- Transaction volume for new homes (excl. ECs), private resale and rental, and HDB resale have all declined as compared to 9M 2022.
- HDB rental market reported an increase of **20%** in transaction volume for Q3 2023 as compared to Q3 2022. The increase is lower at 6% for the 9 months of 2023, as compared to the same period of 2022.





Largest International Real Estate Agency In Singapore





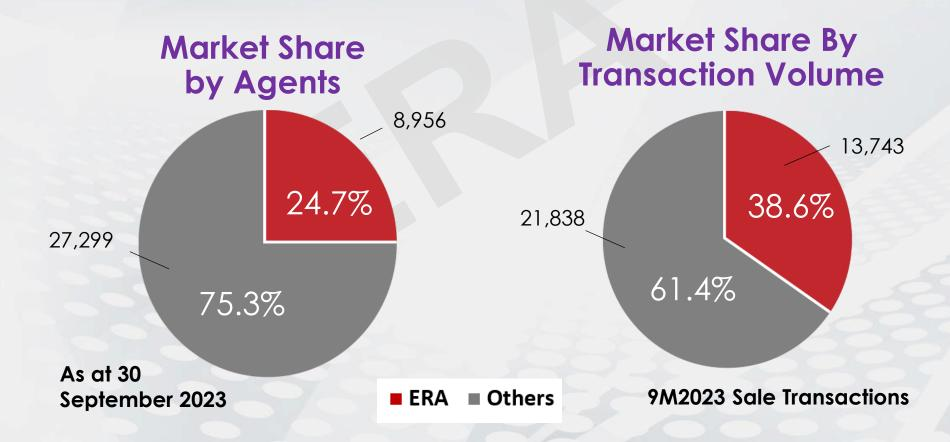






ERA Sales Performance Surpass Number of Salespersons

- 1 in 4 agents in Singapore is an ERA salesperson
- 2 in 5 home sales transactions closed by ERA salesperson





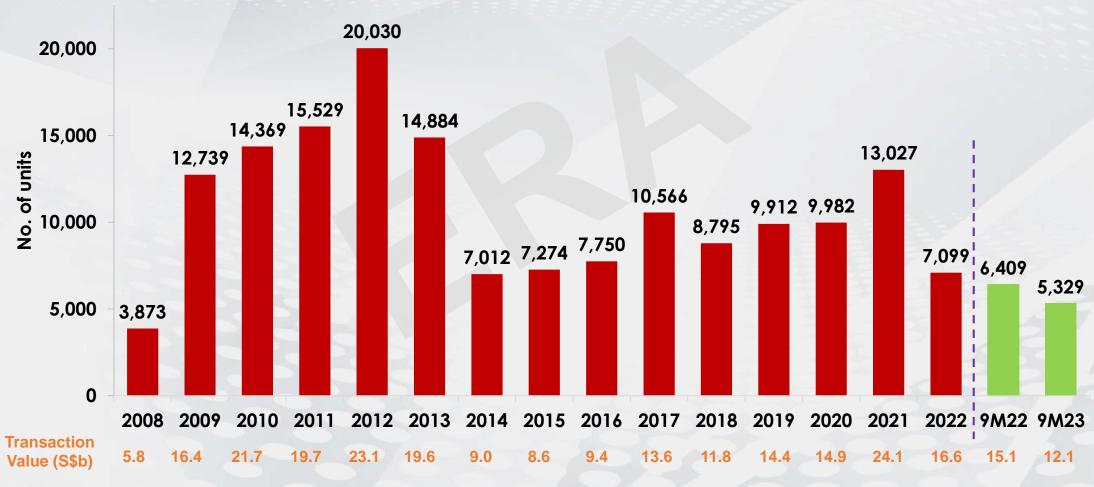
Source: ERA Research, CEA





Private Primary Residential Market (exclude ECs)







Source: ERA Research, URA









Source: ERA Research, URA

Private Residential Leasing Market







Source: ERA Research, URA

HDB Resale Market





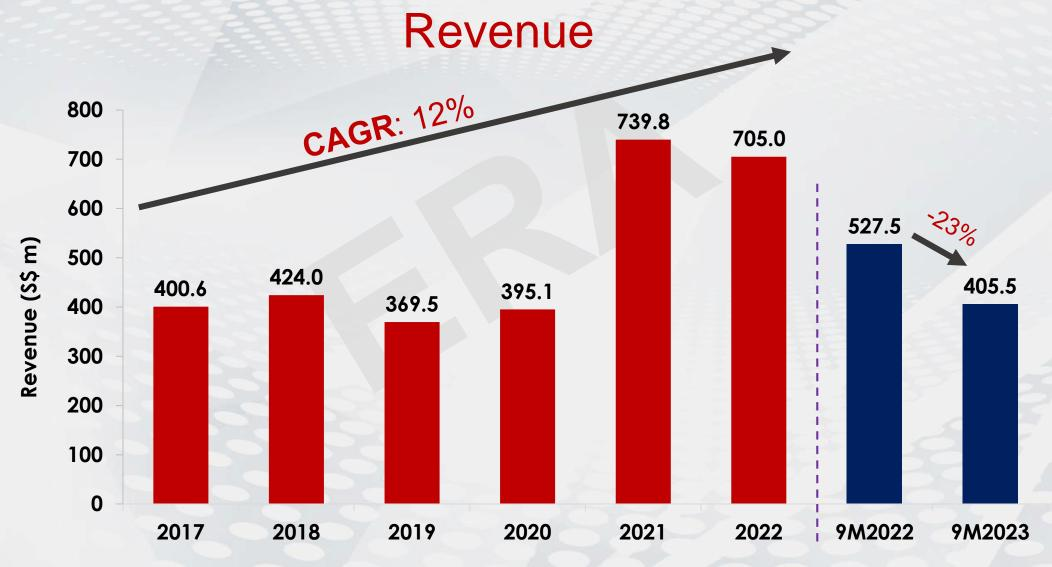


Source: ERA Research, HDB



Financial Highlights



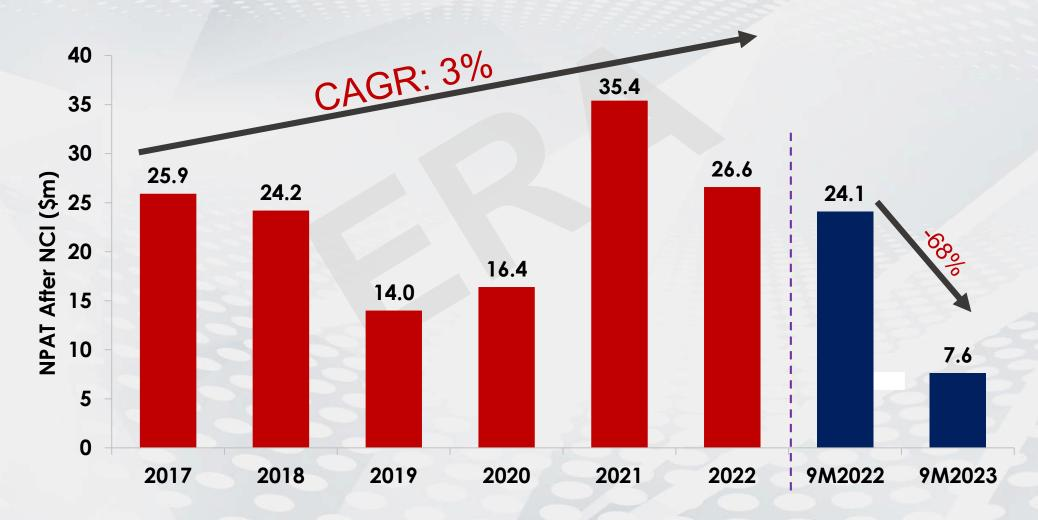




Financial Highlights



Net Profit After Tax attributable to Owners of the Company







Projects Launched in 2023



Project Name	Total Units	Date of launch
Sceneca Residence	268	Jan-23
Gems Ville	24	Feb-23
Terra Hill	270	Feb-23
The Botany at Dairy Farm	386	Mar-23
Tembusu Grand	638	Apr-23
Blossoms By The Park	275	Apr-23
The Continuum	816	May-23
The Reserve Residences	732	May-23
The Myst	408	Jul-23
Pinetree Hill	520	Jul-23
Lentor Hills Residences	598	Jul-23
Grand Dunman	1008	Jul-23

Project Name	Total Units	Date of launch	
Altura	360	Aug-23	
The LakeGarden Residences	306	Aug-23	
Orchard Sophia	78	Aug-23	
TMW Maxwell	324	Aug-23	
The Arden	105	Aug-23	
The Shorefront	22	Sep-23	
18 Projects Launched to-date: 7,138 units			

Hillock Green	474	Q4' 23	
J'Den	368	Q4' 23	
Watten House	180	Q4' 23	
3 Projects to launch in Q4: 1,022 units			



Project Pipeline for 2024



PROJECT NAME	TOTAL UNITS	DEVELOPER
Marina View Residences	683	ЮІ
The Arcady at Boon Keng	172	KSH led consortium
The Hill @ One-North	144	Kingsford Development
Lentoria	265	TID
Lumina Grand	496	CDL
Sora	440	CEL / Singhaiyi / TK 189
Skywaters Residences	215	Perennial Holdings
Newport Residences	246	CDL
34 Gilstead Road	56	Kheng Leong
TBC (Former Central Mall/Sq)	ТВС	CDL
TBC (Keppel Bay Plot 6)	86	Keppel Land
21 Anderson	56	Kheng Leong
TBC (Former Peace Centre)	240	Singhaiyi / CEL / KSH

PROJECT NAME	TOTAL UNITS	DEVELOPER
TBC (Bukit Timah Link GLS)	160	Bukit Sembawang
Kassia	276	Hong Leong
Hillhaven	341	Far East / Sekisui House
TBC (Former Haig Road flats)	35	Nanshan Group
The Hillshore	TBC	Fraxtor Cap / Hong How
TBC (Lentor Gardens GLS)	533	GuocoLand/Hong Leong
TBC (Marina Gardens Lane GLS)	790	Kingsford Development
TBC (Plantation Close GLS)	495	CDL
TBC (Tampines Avenue 11 GLS)	1190	UOL/SG Land/Cap Land
TBC (Jalan Tembusu GLS)	840	Sim Lian Group
TBC (Former Kew Lodge)	ТВС	Aurum Land
TBC (Former Meyer Park)	TBC	UOL / Singapore Land
TBC (Tampines Avenue 11 GLS) TBC (Jalan Tembusu GLS) TBC (Former Kew Lodge)	1190 840 TBC TBC	UOL/SG Land/Cap Lan Sim Lian Group Aurum Land

25 Projects To be Launched: >8,000 units





References used in this presentation, where applicable

1H, 2H means where applicable, the periods from 1 January to 30 June; and 1 July to 31 December respectively

Q1, Q2, Q3, Q4 means where applicable, the periods from 1 January to 31 March; 1 April to 30 June; 1 July to 30 September; 1 October to 31 December respectively

Q3 2023 means the period of 3 months from 1 July 2023 to 30 September 2023

9M 2023 means the period of 9 months from 1 January 2023 to 30 September 2023

EC means Executive Condominium

URA means Urban Redevelopment Authority

HDB means Housing Development Board

MND means Ministry of National Development

BTO means Build-To-Order new HDB flat

ST, BT means The Straits Times; The Business Times respectively

GLS means Government Land Sales



TBC means To Be Confirmed





The information contained in this presentation has been compiled from sources believed to be reliable. Whilst every effort has been made to ensure the accuracy of this document, no warranty is given or implied. This presentation has been prepared without taking into account the personal objectives, financial situation or needs of any particular party.

This presentation may contain forward-looking statements which are subject to risks and uncertainties that could cause actual results to differ materially from such statements. Such risks and uncertainties include those arising from industry and economic conditions, competition, and legal, governmental and regulatory changes. Any forward-looking statements reflect the current views of Management on future trends and developments.



