# ASIAMEDIC LIMITED

(Incorporated in the Republic of Singapore) Company Registration No.: 197401556E

# SUSTAINABILITY REPORT for the financial year ("FY") ended 31 December 2023 ("FY2023")

# 1. Board Statement

The Board of Directors ("**Board**") of AsiaMedic Limited ("**Company**" or "**AsiaMedic**") reaffirms our commitment to sustainability with the publication of this sustainability report ("**Report**") on insights of our strategies and initiatives in our sustainability journey under the sustainability pillars of economic, environmental, social, and governance (collectively referred to as "**Sustainability Factors**").

The Board is committed to achieving a balance between growth, profit, the environment, the development of our people, governance, and well-being of our communities to secure long-term and sustainable growth for the Company and its subsidiaries (collectively referred to as the "**Group**" or "**We**"). In line with our commitment, the Board considered sustainability issues as part of its strategic formulation, determine the key Sustainability Factors and overseen the management and monitoring of the key Sustainability Factors.

The needs of our key stakeholders, comprising communities, customers, employees, regulators, shareholders and suppliers, are an integral consideration in our sustainability framework. To fulfil our key stakeholders' needs, we work closely with them, and their input drives our focus on our key Sustainability Factors. We will continue to monitor, review and update our key Sustainability Factors regularly, taking into account the feedback that we receive from our stakeholders, organisational and external developments.

# 2. Sustainability Performance at a Glance

Sustainability pillar	Performance indicator	Sustainability performance	
		FY2023	FY2022
Economic	Net profit (S\$ million)	1.9	2.2
Environmental	Total greenhouse gas ("GHG") emissions 346 285 (tonnes CO <sub>2</sub> e)		285
GHG emissions intensity (Scope 2) (tonnes CO <sub>2</sub> e / revenue S\$'000)		0.018	0.021
Social Number of non-compliance incidents of health and safety of products and services <sup>1</sup>		-	-
	Employee turnover rate (%) <sup>2</sup>		23.5
Number of recordable work-related injuries		-	1
	Number of reported incidents of unlawful discrimination against employees <sup>3</sup>	-	-
Number of substantiated complains concerning breaches of data privacy and losses of persor data <sup>4</sup>		-	-

A summary of our key sustainability performance in FY2023 is as follows:

<sup>&</sup>lt;sup>1</sup> Refers to an incident whereby the relevant authority has completed an investigation which resulted in a penalty to a company.

<sup>&</sup>lt;sup>2</sup> Turnover is computed based on confirmed full-time employees.

<sup>&</sup>lt;sup>3</sup> Unlawful discrimination refers to an incident whereby the relevant authority has commenced investigation and resulted in a penalty to a company.

<sup>&</sup>lt;sup>4</sup> A substantiated complaint refers to a complaint that has been investigated by the Personal Data Protection Commission and violation of regulations has been established.

Sustainability pillar	ty Performance indicator Sustainability performance		-
pinai		FY2023	FY2022
Governance	Number of incidents of serious offences <sup>5</sup>	=	-

### 3. Our Business

We are a one-stop outpatient wellness, medical diagnostic imaging, family clinic and medical aesthetics service provider in Singapore.

Detailed information on our businesses and performance for FY2023 can be found in our Annual Report for FY2023 issued on 12 April 2024 (the "**Annual Report**" or "**AR**"), a copy of which has been disseminated on the SGXNet.

#### 4. Reporting Period and Scope

This Report provides an overview of our sustainability performance for FY2023 (the "**Reporting Period**"). It covers: (i) wellness assessment centre; (ii) diagnostic imaging centre; (iii) aesthetic clinic; and (iv) international clinic business units of the Group which contributed 100% (FY2022: 100%) of the Group's total revenue for the Reporting Period.

#### 5. Sustainability Reporting Framework

This Report is prepared in accordance with Rules 711A and 711B of the Listing Manual Section B: Rules of Catalist of the Singapore Exchange Securities Trading Limited ("**SGX-ST**") and with reference to the Global Reporting Initiative ("**GRI**") Standards for the Reporting Period. We choose to report using the GRI framework as it is an internationally recognised reporting standard that covers a comprehensive range of sustainability disclosures. The GRI content index can be found in Section 14 of this Report.

As part of our continual efforts to align our sustainability reporting with relevant market standards, we mapped our sustainability efforts to the 2030 Agenda for Sustainable Development which is adopted by all United Nations Member States in 2015 ("**UN Sustainability Agenda**"). The UN Sustainability Agenda provides a shared blueprint for peace and prosperity for people and the planet, now and into the future. The 17 Sustainable Development Goals ("**SDGs**") form an urgent call for action by all countries - developed and developing - in a global partnership. We incorporated the SDGs, where appropriate, as a supporting framework to shape and guide our sustainability strategy.

Our climate-related disclosures are prepared based on the 11 recommendations of Task Force on Climate-related Financial Disclosures ("**TCFD**").

We relied on internal data monitoring and verification to ensure accuracy for this Report. Internal review on the sustainability reporting process has been incorporated as part of our internal audit review cycle and we will work towards external assurance for our future sustainability reports.

# 6. Feedback

We welcome feedback from all stakeholders on this Report. You may send related questions, comments, suggestions or feedback to our investor relations email account at finance@asiamedic.com.sg.

#### 7. Sustainability Governance Structure

The Board oversees and manages the direction, approach and performance of sustainability of AsiaMedic. The Chief Executive Officer ("**CEO**") leads an executive level Sustainability Committee ("**SC**") in monitoring and managing our sustainability practices while keeping the Board updated of the material developments. Members of the SC comprise selected Heads of Department from the key business units and corporate functions in consolidating necessary performance data for this Report. As part of our


<sup>&</sup>lt;sup>5</sup> A serious offence is defined as one that involves fraud or dishonesty involving an amount not less than SGD 100,000 and is punishable by imprisonment for a term of not less than two years, which is being or has been committed against the Company by officers or employees of a company.

continual efforts to upgrade the knowledge of our directors on sustainability reporting and to meet the requirement of listing rule 720 (6) of SGX-ST, we confirm that all our five directors attended the approved sustainability training courses.

Our sustainability governance structure and the responsibilities of component parties are detailed as follows:

	Board
•	Ultimately accountable for the oversight of key sustainability factors of the Group, including climate- related risks and opportunities Reviews and approves sustainability strategy and targets, policies, and sustainability report (including materiality assessment process and outcome) Ensures the integration of sustainability and climate-related risks and opportunities within the Group's enterprise risk management (" <b>ERM</b> ") framework Monitors implementation of sustainability strategies, policies and performance against targets Reviews the adequacy of the Group's internal controls systems and processes Oversees the conduct of assurance activities pertaining to the Company's sustainability reporting processes
	SC (Executive level)
•	Develops sustainability strategy and policies and recommends revisions to the Board

- Ensures the implementation of sustainability strategy is aligned across business segments and geographical locations
- Evaluates overall sustainability risks and opportunities, including a focus on climate-related issues
- Undertakes materiality assessment and review sustainability report prior to approval by the Board
   Aligns practices on the ground with the organisation-wide sustainability agenda and strategy
- Monitors sustainability activities and performance against targets



As we are still refining our sustainability related metric measuring, tracking and target setting mechanism, we will link SC's remuneration to sustainability performance when the mechanism is more mature and stable.

**Corporate Functions** 

# 8. Stakeholder Engagement

**Business Units** 

Through an internal stakeholder mapping exercise, we identified key stakeholder groups which we prioritise our engagements with. These include entities or individuals that have an effect on or are affected by the Group and our activities.

Our efforts on sustainability are focused on creating sustainable value for our key stakeholders, which comprise communities, customers, employees, regulators, shareholders and suppliers. As a Group, we actively engage with all our key stakeholders. Regular engagements are held through both formal and informal communication channels.

We actively engage our key stakeholders through the following channels:

Stakeholder	Engagement channel	Frequency	Key concern
Communities	<ul> <li>Sustainability report</li> </ul>	Ongoing	<ul> <li>Corporate social</li> </ul>
			responsibilities
			<ul> <li>Environmental initiatives</li> </ul>
Customers	<ul> <li>Patient consultations</li> </ul>	As and when	<ul> <li>Service standards</li> </ul>
	Feedback forms	required	<ul> <li>Value proposition</li> </ul>
	<ul> <li>Customer hotline</li> </ul>		<ul> <li>Data protection</li> </ul>

Stakeholder	Engagement channel	Frequency	Key concern
	<ul> <li>Social media</li> <li>Emails</li> <li>Corporate website</li> </ul>		
Employees	<ul> <li>Induction and orientation programmes</li> <li>On-the-job training</li> <li>Town hall meetings</li> <li>Meetings</li> <li>Annual appraisal</li> <li>Continuous dialogue</li> <li>Exit interviews</li> </ul>	As and when required	<ul> <li>Data protection</li> <li>Employee compensation and benefit</li> <li>Equal employment opportunity</li> <li>Career development and training opportunities</li> <li>Job security</li> <li>Workplace health and safety</li> </ul>
Regulators	<ul> <li>Emails</li> <li>Telecommunication</li> <li>Site visits</li> </ul>	As and when required	<ul> <li>Corporate governance</li> <li>Regulatory compliance</li> <li>Workplace health and safety</li> </ul>
Shareholders	<ul> <li>Financial statements and relevant results</li> </ul>	Half -yearly	<ul><li>Financial results</li><li>Market valuation</li></ul>
	<ul> <li>Annual general meeting</li> </ul>	Annually	<ul> <li>Corporate governance</li> </ul>
	<ul> <li>Corporate announcements/ Press releases</li> </ul>	As and when required	<ul> <li>Sustainable business performance</li> </ul>
	<ul> <li>Corporate website</li> </ul>	As and when required	
Suppliers	<ul> <li>Meetings</li> <li>Emails</li> <li>Telecommunication</li> </ul>	As and when required	<ul> <li>Information update and feedback on their products and services</li> <li>Orders volatility</li> </ul>

Through the above channels, we seek to understand the views of our key stakeholders, communicate effectively with them and respond to their concerns.

# 9. Policy, Practice and Performance Reporting

A sustainability policy ("**SR Policy**") covering our sustainability strategies, reporting structure, materiality assessment and processes in identifying and monitoring key Sustainability Factors is in place. This SR Policy serves as a point of reference in the conduct of our sustainability reporting. Under this SR Policy, we will continue to monitor, review and update our key Sustainability Factors from time to time, taking into account the feedback that we receive from our engagement with our stakeholders, organisational and external developments.

# 9.1 Sustainability Reporting Processes

A sustainability report is published annually in accordance with our SR Policy. Under our SR policy, our sustainability process begins with an understanding of the Group's context. This is followed by the ongoing identification and assessment of the Group's sustainability-related impacts. The most significant impacts are prioritised for reporting, and the result of this process is a list of key Sustainability Factors disclosed in this Report.

Process	Process description
Context	Understand the Group's context by considering its activities, business relationships,
	stakeholders, and sustainability context of all the entities it controls or has an interest
	in, including minority interests.
Identification	Identify actual and potential impacts on the economy, environment, people and their
	human rights.
Rating	Assess the pervasiveness of Sustainability Factors across the Group and cluster
	similar Sustainability Factors.
Prioritisation	Prioritise the impacts based on their significance to determine the key Sustainability
	Factors for reporting.

Process involved are as follows:

Process	Process description	
Validate	Sustainability factors will be internally validated by leadership.	
Review	In each reporting period, review the key Sustainability Factors from the previous reporting period to account for changes in impacts which can result from feedback received from engagement with stakeholders, organisational and external developments.	

#### 9.2 Materiality Assessment

We consistently refine our management approach to effectively respond to the dynamic shifts within the business landscape. Aligned with the GRI standards, a cornerstone of our commitment is the undertaking of annual materiality assessment to ensure ongoing relevance and materiality of sustainability issues are addressed and disclosed within this Report.

The scope of materiality assessment encompasses both positive and negative, actual and potential impacts that may arise, and are based on: (i) the likelihood of occurrence; and (ii) their significance on the economy, environment, social aspects and contribution to sustainable development.

# 9.3 Performance Tracking and Reporting

We track the progress of our material factors by identifying, monitoring and measuring the relevant data points. In addition, we set performance targets that are aligned with our business strategies to ensure that we remain focused in our path to sustainability. We aim to consistently enhance our performance-monitoring and data collection processes.

# 10. Key Sustainability Factors

In FY2023, a stakeholder engagement session<sup>6</sup> and materiality assessment were conducted to understand the concerns and expectations of our key stakeholders. Through this session and assessment, factors with significant impacts to the sustainability of our business were updated. In this Report, we report on our progress in managing these factors and set related targets to improve our performance.

Procented below is a list of key Sust	ainability Eastars applies bla to the Group:
Fresented below is a list of key Sust	ainability Factors applicable to the Group:

S/N	Key Sustainability Factors	SDGs	Key Stakeholders		
Econ	Economic				
1	Customer Satisfaction	Decent work and economic growth	<ul> <li>Customers</li> </ul>		
2	Economic Performance	Decent work and economic growth	<ul> <li>Shareholders</li> </ul>		
			<ul> <li>Employees</li> </ul>		
Envir	<u>ronmental</u>		_		
3	Energy Consumption and	Affordable and clean energy	<ul> <li>Communities</li> </ul>		
	GHG Emissions Management				
4	Waste Management	Responsible consumption and	<ul> <li>Communities</li> </ul>		
		production	<ul> <li>Regulators</li> </ul>		
<u>Socia</u>	<u>al</u>				
5	Customer Privacy	Peace, justice and strong institutions	<ul> <li>Customers</li> </ul>		
6	Employee Recruitment,	Decent work and economic growth	<ul> <li>Employees</li> </ul>		
	Retention and Development				
7	Safe Working Environment	Good health and well being	<ul> <li>Employees</li> </ul>		
8	Diversity and Equality	Reduced inequalities	<ul> <li>Employees</li> </ul>		
Gove	Governance				
9	Corporate Governance	Peace, justice and strong institutions	<ul> <li>Shareholders</li> </ul>		
			<ul> <li>Regulators</li> </ul>		

# 10.1 Customer Satisfaction

<sup>&</sup>lt;sup>6</sup> The Company engaged its customers, suppliers and employees for the materiality assessment performed.

As a healthcare service provider, we are responsible for providing top-quality service and care which is safe with no unintended or unexpected harm, effective based on scientific knowledge, and customer-centred based on their values, preferences and expressed needs.

The main customers of our businesses include:

- Outpatient wellness: corporates/companies who provide health screening benefits to their employees, government agencies for whom we undertake certain school/community health screening and health coaching activities on their behalf, and individual private patients;
- Medical diagnostic imaging: medical clinics, medical practitioners and hospitals who refer their patients to us;
- Medical aesthetics: individual private patients; and
- General practice: treatment for common medical conditions to acute chronic illness.

We continuously reviewed our service levels as well as our operational processes for better efficiency and cost management. While we recognise that delivering quality healthcare services while controlling costs is challenging, we are committed to deliver quality professional services and care at competitive prices as this is a value driver in healthcare delivery. We ensure our service standards such as our ability to reschedule patients' appointments, capacity of our machines, reducing waiting time of patients, faster turnaround time, ability to provide multiple modalities and disciplines, and the quality of our consultations and services are continually met. Our reputation as a respected and trusted provider of quality services and care at competitive prices will help us to attract and retain customers.

#### Providing the best service and care to our customers

At AsiaMedic, we pride ourselves on providing our customers with the best service and care. We are heartened that we received compliments from our appreciative patients, including those which were published in the media such as the following:

# Bouquets: Caring staff helped overcome MRI claustrophobia

For two years, I could not go through a magnetic resonance imaging (MRI) scan because of my claustrophobia. Recently, I finally did so with the help of staff at the AsiaMedic Imaging Centre at Shaw House.

Everyone was friendly and greeted me with a smile. As for the scan itself, Ms Wendy took excellent care of me. She knew I was nervous, and rehearsed the procedure with me several times. She even stood beside me, held my hands and massaged my legs throughout the whole session.

I would also like to thank Ms Mandy and Ms Liana for their excellent service. I appreciate their care and kindness.

#### J.S. Sunil Kumar

Source: The Straits Times, January 2023

For FY2023, we have zero incident of non-compliance with the prevailing regulatory requirements (FY2022: zero).

#### **10.2 Economic Performance**

Our economic performance will impact the level of direct economic value generated and distributed such as employees' wages and benefits, shareholders' dividends, and payments to the government.

We face stiff competition in the markets we operate in. The Group's wellness and medical diagnostic imaging businesses continue to encounter competition largely on pricing while the Group's family clinic (catering mainly to the expatriate community) and medical aesthetics clinic operate in a fragmented market.

Competition is especially acute for our wellness and diagnostic imaging business and intensified over the years. We compete locally for patients from the private sector such as medical practitioners who established their own medical diagnostic imaging facilities as well as the public sector such as government hospitals and polyclinics. Competition is localised as patients generally do not travel beyond their comfort zone for medical consultation and treatment.

We recognise that competing primarily based on pricing is unhealthy and will result in value destruction. Accordingly, we strive to provide high-quality healthcare services to prevent further margin erosion. Please refer to section 10.1 of this Report for further details on the customer satisfaction.

Despite the tough competition, we are committed to create sustainable value for our stakeholders. In FY2023, we recorded a net profit of S\$1.9 million (FY2022: S\$2.2 million) and generated net cash from operations of S\$2.8 million (FY2022: S\$1.2 million). Details of our economic performance can be found in pages 46 and 50 of our Annual Report.

# 10.3 Energy Consumption and GHG Emissions Management

The Group acknowledges that our energy consumption and the resultant GHG emissions contribute to climate change. Accordingly, we are committed to reduce our carbon footprint whilst open to capitalise on opportunities that may arise as we transit to become a low-carbon organisation.

We aim to reduce our environmental footprints and at the same time, establish operational resilience to deliver long-term and sustainable value to our key stakeholders. We adopt a balanced approach in managing and minimising the impacts arising from our business operations effectively.

#### Decarbonisation Approach

In order to achieve our decarbonisation goals, we set up a seven-step continuous circular process for our decarbonisation efforts as follows:

Step	Process	Description
1	Establish baseline	Define boundary, emission profiling and set baseline
2	Identify opportunities and set targets	Identify opportunities to decarbonise and set targets for GHG emissions
3	Develop roadmap	Evaluate opportunities based on cost-benefit considerations and develop roadmap
4	Report Incorporate decarbonisation strategy and performance in sustainability report	
5	Execution Execute decarbonisation strategy	
6	Assurance	Conduct assurance on reporting process and/or performance
7	Refinement and improvements	Re-establish and improve

To run our operations, we rely mainly on electricity to run our imaging machines and for office essentials such as lighting, office equipment and air-conditioning (Scope 2 GHG emissions). We do not generate material direct Scope 1 GHG emissions from our operations.


We track and monitor our Scope 2 and certain categories of Scope 3 GHG emissions closely and are developing mechanism to track our other categories of our scope 3 GHG emissions, where relevant and practicable.

We developed a climate change transition plan and will refine and improve our climate change transition plan as we progressively implement the plan, by considering changes in business operations, environment and market trends. Progress updates and performance will be provided in our sustainability reports with assurance on the reporting process covered by an internal review.

#### Climate Change Transition Plan

Our climate change transition plan steers us on our decarbonisation journey. Under this strategy, we commit to reduce our absolute Scope 2 GHG emissions by 30% by 2035, with 2022 as our base year and the reporting boundary set in sustainability report FY2022 ("**SR22 Reporting Boundary**"). Our climate transition strategy is focused on two strategic levers of reduce and neutralise as follows:

# **Climate Change Transition Plan**



Details of our strategic levers are as follows:

Lever	Reduce Neutralise	
Description	<ul> <li>Reduce absolute GHG emissions first within our operations and followed by our supply chain</li> <li>Replace existing energy source with low or zero-carbon sources to reduce GHG emissions</li> </ul>	
Focus area	<ul> <li>Energy efficiency</li> <li>Machinery &amp; Equipment</li> <li>Lighting</li> <li>Cooling</li> <li>Electric vehicles</li> <li>Clean energy</li> </ul>	<ul> <li>Renewable energy certificates ("REC")</li> <li>Carbon credits</li> </ul>

We track and review spending on energy consumption regularly to control usage and take corrective actions when unusual consumption patterns are observed. We continuously strive to improve our energy use and efficiency through the following initiatives and aspirations:

Lever	Key initiative	Description
Reduce	Reduction in energy consumption through efficient machinery and equipment	<ul> <li>Our initiatives on this front include:</li> <li>Maintaining machinery and equipment in good working condition to optimise energy efficiency;</li> <li>Routine maintenance of air-conditioning systems to reduce air flow resistance; and</li> <li>Adopting green work practices such as switching off appliances when not in use and enabling power saving modes.</li> </ul>
	Reduction in energy consumption through energy efficient lighting	<ul> <li>Our initiatives on this front include:</li> <li>Using motion sensors in lighting systems where practicable; and</li> <li>Optimising electricity efficiency by adopting energy-saving light emitting diode lightings and installing motion sensors in lighting systems where practicable.</li> </ul>
	Reduction through switching to renewable energy source	We constantly explore opportunities to use clean and/or renewable energy available in the locations that we operate in.
Neutralise	<ul><li>REC</li><li>Carbon credits</li></ul>	We plan to explore the use of REC and carbon credits to offset unavoidable residual GHG emissions when the relevant markets mature.

We are committed to responsible usage of energy in order to reduce GHG emissions and preserve the environment in which we operate in. The conservation of energy reduces operational cost hence enhances returns to our shareholders. We are dependent on energy resources mainly for electricity, which is utilised for lighting, office equipment and cooling.

Key statistics on electricity consumption and GHG emissions during the Reporting Period are as follows:

Performance indicator	Unit of measurement	FY2023	FY2022		
Energy consumption <sup>7</sup>					
Electricity consumption	kWh	830,232	707,054		
Electricity consumption intensity	kWh / revenue S\$'000	0.044	0.053		
GHG emissions					
Total indirect GHG emissions (Scope 2) <sup>8</sup>	tonnes CO2e	346	285		
GHG emissions intensity (Scope 2)	tonnes CO2e /	0.018	0.021		
	revenue S\$'000				

The reduction in Scope 2 GHG emissions intensity was primarily due to an increase in our revenue and Scope 2 GHG emissions spread over a larger revenue base.

During the Reporting Period, we started tracking our Scope 3 emissions<sup>9</sup> arising from, purchased goods and services (category 1) and employee commuting (category 7):

Category	Coverage	Unit of	FY2023
		measurement	
Category 1: Purchased goods and services	Potable water	Cubic metre	0.918
Category 7: Employee commuting	Transportation of employees between their homes and their worksites	tonnes CO2e	42.983

### 10.4 Waste Management

We believe that responsible waste management is critical to preserve the environment in which we operate in. Accordingly, we are committed to improve the management of waste generated in our operations.

Due to the nature of our business, the waste generated during the course of our business are subjected to stringent environmental regulations and require proper disposal. Internal policies and procedures established to ensure that regulatory requirements, such as guidelines on proper management of needle-sticks, bandages or other dressings, syringes and protective equipment (collectively referred to as "**Medical Waste**"), are in place and complied with.

During the Reporting Period, 100% of the Group's Medical Waste was disposed by waster collectors licensed by the National Environmental Agency (FY2022: 100%).

# 10.5 Customer Privacy

In the course of providing our medical services, our patients trust us to collect, use and disclose their personal data appropriately. We are fully committed to safeguard the privacy and confidentiality of such data including (but not limited to) how we handle, store and manage personal information of our customers, as well as transmit personal, confidential and proprietary information, such as customers' credit card details, over public networks in the course of our operations.

We are required to abide by the Personal Data Protection Act, which comprises various rules governing collection, use, disclosure and care of personal information. We adopt the following measures to protect personal information:

 <sup>&</sup>lt;sup>7</sup> Petrol consumption and the corresponding GHG emission (Scope 1) is not disclosed as they are not material.
 <sup>8</sup> GHG emissions from electricity purchased (Scope 2) are calculated based on the emissions factors published by the relevant authority.

<sup>&</sup>lt;sup>9</sup> FY2022 data is not available as it was not tracked previously.

- Set up internal rules requiring our employees to maintain strict confidentiality of medical and personal data collected, used and disclosed in the course of our operations;
- Publish the email address of our data protection officer on our Company's website to provide an avenue for reporting data breaches and answering of enquiries;
- Implement appropriate information security and technical measures (such as firewalls and secure network protocols) to protect the personal data against loss; misuse; destruction; unauthorised alteration/modification, access, disclosure; or similar risks; and
- Put in place reasonable and appropriate organisational structure and measures to maintain the confidentiality and integrity of our patients' personal data. The data will only be shared with authorised persons on a 'need to know' basis.

During the Reporting Period, there were no reported substantiated complaints concerning breaches of data privacy and losses of personal data (FY2022: nil).

#### 10.6 Employee Recruitment, Retention and Development

Our employees are our most valued asset as they are central to the services that we provide to our customers. Our ongoing ability to recruit, retain, and develop qualified healthcare employees is therefore critical to us. There is an exceptionally high demand in Singapore's healthcare industry for professional workers. Our continued ability to compete effectively depends on our ability to attract new talent, and to retain and motivate existing talent. We may not be able to hire and retain a sufficient number of healthcare workers, and we expect that our costs for the salaries and benefits of healthcare workers will continue to increase for the foreseeable future because of the industry's competitive demand for their services.

We adopt the following practices to attract, retain and develop our employees:

- Compensation and rewards system We provide competitive packages based on merit and competency;
- Working environment We provide our employees with an environment which is receptive, friendly and conducive for our employees to work in;
- Work-life integration We provide work opportunities to employees whose family/life circumstances only allow them to take up part-time permanent employment;
- Training We recognise the importance of investing in our employees and we are committed to
  ensuring that our employees can realise their potential through a variety of training opportunities
  such as formal external seminars, conferences and on-the-job training; and
- Constant dialogue We hold regular dialogue and conversations with our employees, both individually and collectively, to engage them on their concerns and needs.

Key statistics on new hires and turnover<sup>2</sup> of our full-time employees are as follows:

Performance indicator	FY2023		FY2	2022
	Number of new hires	New hires rate	Number of new hires	New hires rate
Overall				
New hires rate	42	27.1%	39	29.7%
Gender				
Male	12	7.7%	7	5.3%
Female	30	19.4%	32	24.4%
Age				
Age under 30	10	6.5%	7	5.3%
Age 30 – 50	29	18.7%	30	22.9%
Age above 50	3	1.9%	2	1.5%

#### New hires

### Turnover

Performance indicator	FY2023		FY	2022
	Number of	Turnover rate	Number of	Turnover rate
	turnovers		turnovers	
Overall				
Turnover rate	19	13.7%	29	23.5%
Gender				
Male	4	2.9%	6	4.9%
Female	15	10.8%	23	18.6%
Age				
Age under 30	3	2.1%	4	3.2%
Age 30 – 50	14	10.1%	24	19.5%
Age above 50	2	1.5%	1	0.8%

We place a high priority on developing the talents of our employees as we believe that well-trained employees are vital to the long-term success of our business. To address skill gaps and help our employees achieve their career development goals, we regularly assess employees' training needs, and review our existing training initiatives for continued relevance.

Our training and development programmes mainly focus on learning and development related to job requirements which include the following:

- Basic cardiac life support and automated external defibrillator ("AED");
- Cardiopulmonary resuscitation and AED;
- Radiation protection awareness;
- Basic ionising radiation safety; and
- Customer service excellence training.

Key statistics on training hours are as follows:

Performance indicator	FY2023	FY2022
Overall	·	
Total training hours	480	220
Average training hours per employee	3.3	1.8
Gender (Male)		
Total training hours	104	68
Average training hours per employee	3.5	3.4
Gender (Female)		
Total training hours	376	152
Average training hours per employee	3.2	1.4
Management	·	
Total training hours	8	48
Average training hours per employee	1.3	8.0
Non-management	·	
Total training hours	472	172
Average training hours per employee	3.4	1.4

Our employees' well-being is of vital to us. We provide employee benefits for our employees and they which include medical insurance coverage, medical and dental benefit, and monetary gifts for celebrations or condolence gifts.

To promote a high-performance culture, an employee performance appraisal programme is in place to ensure that conversations setting expectations, are conducted. We perform a year-end performance review for our employees, providing them with the opportunity to self-assess, provide feedback, and engage in competency discussions. We are guided by our procedures and guidance on merit-based employee promotions, and salary revisions are subject to the performance of the entity they work for

and their individual performance, so as to motivate them in seeking continuous self-improvement and personal development.

Key statistics on the performance review are provided below:

Performance indicator	FY2023	FY2022
Overall	100%	100%
Employee category		
Management	100%	100%
Non-management	100%	100%
Gender		
Male	100%	100%
Female	100%	100%

#### 10.7 Safe Working Environment

A work environment that improves the well-being of employees and allows them to work safely without fear of getting injured could build loyalty amongst employees and support the sustainability of the Group. Accordingly, we place heavy emphasis on creating a workplace that allows employees to perform and develop in a safe and healthy environment. We take workplace health and safety seriously and aim to create and maintain a zero-accident workplace environment for our employees. To achieve this, we implemented the following key measures:

- A set of safety rules and regulations is in place;
- Fire-fighting equipment and measures are installed and implemented. Fire drills and equipment tests are also performed regularly; and
- Workplace accidents are tracked and monitored regularly.

Key statistics on our work-related injuries and ill health cases are as follows:

Performance indicator	FY2023	FY2022
Number of fatalities	-	-
Number of high-consequence work-related injuries	-	-
Number of recordable work-related injuries	-	1
Number of recordable work-related ill health cases	-	-

#### 10.8 Diversity and Equality

We continuously aim to provide and foster a fair and non-discriminatory working environment for our employees that respects social and cultural diversity, regardless of gender, age and educational background.

As at 31 December 2023, the total number of full-time employees in the Group is 138 (31 December 2022: 134) and part-time employees is 8 (31 December 2022: 2). They are all based in Singapore.

#### Gender Diversity (%)

On gender diversity, the percentage of female to total number of full-time employees is 80% (FY2022: 83%). We also view diversity at the Board level as an essential element in supporting sustainable development and 2 (FY2022: 2) female Executive Directors out of 5 (FY2022: 5) Directors, equivalent to 40% (FY2022: 40%) of female representation on the Board as at 31 December 2023.

#### Age diversity (%)

In relation to age diversity, matured workers are valued for their experience, knowledge and skill. As at 31 December 2023, 17% of our workforce is above 50 years old (31 December 2022: 25%).

Key statistics on age diversity of our full-time employees are as follows:

Performance	As at 31 December 2023			As at 31 December 2022		er 2022
indicator	Below 30	30 – 50	Above 50	Below 30	30 – 50	Above 50
Overall	29%	54%	17%	24%	51%	25%
Employee category						
Management	-%	67%	33%	-%	67%	33%
Non-management	31%	50%	19%	26%	51%	23%

# Educational background diversity (%)

On diversity in educational background, we seek to create an inclusive environment for employees from different educational background. Our workforce is predominantly tertiary educated and such employees contribute to 66% of our total workforce as at 31 December 2023 (FY2022: 67%). We invest continuously in our employees through the provision of training programmes.

Performance indicator	31 December 2023		31 December 2022	
	Tertiary Non-tertiary		Tertiary	Non-tertiary
Percentage of employees by educational diversity	66%	34%	67%	33%

To promote equal opportunity, we instituted various human resource related processes such as the following:

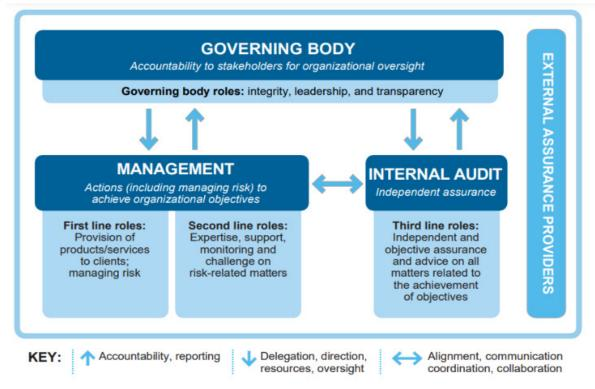
- Employee recruitment advertisements do not state age, race, gender or religious preferences as employment requirements;
- Regular performance reviews are conducted to allow for regular feedback opportunities and to
  motivate our employees to seek continuous self-improvement and personal development; and
- To promote equal opportunities in the workplace, we provide opportunities for promising employees to attend relevant training programmes regardless of their background.

For FY2023, we have zero (0) reported incident of unlawful discrimination against employees<sup>3</sup>. (FY 2022: nil incident).

# 10.9 Corporate Governance

As the business landscape gets increasingly volatile, complex and fraught with uncertainties, it is essential to have in place a robust corporate governance framework to ensure the sustainability of the Group.

Accordingly, we align our corporate governance framework on internal controls and risk management with the Three Lines Model published by the Institute of Internal Auditors ("**IIA**") as illustrated below:



Source: Three Lines Model issued by the IIA

Our risk management and internal control systems are designed to provide reasonable assurance of the achievement of objectives and form an integral part of our business decision-making process in delivering value for our stakeholders.

We also continue to be highly committed to the best practices of corporate governance which ensures a company's long-term sustainability, by adhering to the Singapore's Code of Corporate Governance. Please refer to pages 13 to 36 of the Annual Report for a detailed discussion of our Corporate Governance practices.

Ethics and integrity are also of critical importance to us and we do not tolerate towards any form of bribery, corruption, fraud, money laundering and other financial crimes. We strictly respect all prevailing anti-corruption legislations in all the countries that we operate in. We are also aware that regulatory compliance is critical to protecting our brand and business, as well as fostering trust amongst our stakeholders.

As such, our employees are expected to conduct themselves in an honest, professional way in their daily roles and responsibilities and in dealing with both internal and external stakeholders. To guide our employees, we established internal controls and written policies in the areas of employee code of conduct, conflict of interest, whistleblowing and anti-corruption. These policies are also communicated to new employees. Our whistle-blowing policy allows staff and other parties to report any matters that may be suspicious or concerns regarding business matters, from accounting, financial reporting, auditing, internal controls to business operations. The whistle-blowing policy also provides procedures and practices to ensure concerns are investigated independently and followed up with the appropriate response. All employees may report any irregularities anonymously or otherwise with confidence that they shall face no reprisal.

A set of guidelines for our employees is in place concerning the receiving and giving of gifts, entertainment, sponsorships and charitable contributions in the course of business. In addition, our

Finance departments have strict oversight of payments and receipts with appropriate controls and procedures in place to monitor and prevent any irregular forms of payments and receipts.

In FY2023, there was no reported incident of serious offence (FY2022: none). We also have no reported incident of non-compliance with the relevant legal and regulatory requirements (FY2022: none).

# **11. TARGETS AND PROGRESS**

To measure our ongoing sustainability performance and drive continuous improvement, we developed a set of targets related to our key Sustainability Factors. Our progress against these targets is reviewed and reported on an annual basis as follows:

Legend	Progress tracking
000	New target
000	Target achieved
••0	On track to meet target
•00	Not on track, requires review

S/N	Key Sustainability Factor	Target <sup>10</sup>	Current year performance
Ecor	nomic_		
1	Customer Satisfaction	Short-term Maintain zero non-compliance incident of health and safety of products and services	•••
2	Economic Performance	Ongoing and long-term Creating sustainable value for our stakeholders subject to market conditions	•••

<sup>&</sup>lt;sup>10</sup> Time horizons for target setting are: (1) short-term: before FY2025; (2) medium-term: FY2025 – FY2035; (3) long-term: after FY2035; and (4) ongoing: continuous time horizon.

S/N	Key Sustainability Factor	Target <sup>10</sup>	Current year performance			
Envir	ronmental					
3	Energy Consumption and GHG Emissions Management	<ul> <li><u>Short term</u></li> <li>Maintain or reduce Scope 2 GHG emissions intensity by FY2025 with FY2022 as our baseline</li> <li><u>Medium term</u></li> <li>Reduce absolute Scope 2 GHG emissions by 30% and by FY2035, with FY2022 as our baseline</li> </ul>	000			
4	Waste Management	Ongoing and long-term Maintain the proportion of our clinical waste to be disposed by licensed waste collectors at 100%	•••			
<u>Socia</u>						
5	Customer Privacy	Ongoing and long-term Maintain zero reported substantiated complaint concerning breaches of data privacy and losses of personal data	•••			
6	Employee Recruitment, Retention and Development	Ongoing and long-term Maintain or improve our employee turnover rate, subject to market conditions	•••			
7	Safe Working Environment	Ongoing and long-term Achieve zero incidents of work-related injury in FY2023	•••			
8	Diversity and Equality	Ongoing and long-term Maintain zero incidents of unlawful discrimination against employees	•••			
	Governance					
9	Corporate Governance	Ongoing and long-term Maintain zero incidents of non- compliance with the relevant legal and regulatory requirements	•••			

# 12. Supporting the SDGs

The UN Sustainability Agenda provides a shared blueprint for peace and prosperity for people and the planet, now and into the future. At its core are the 17 SDGs, which form an urgent call for action by all countries - developed and developing - in a global partnership. We believe that everyone plays an important part in advancing sustainable development and we identified a number of SDGs which we can contribute to sustainability development through our business practices, products and services. The SDGs that we focus on and the related Sustainability Factors are as follows:

SDG		Our effort
3 GOOD HEALTH AND WELL-BEING	Ensure healthy lives and promote well-being for all at all ages	Safe Working Environment We implement measures to ensure a safe and secure working environment for our employees.
4 QUALITY EDUCATION	Ensure inclusive and equitable quality education and promote lifelong learning opportunities for all	Employee Recruitment, Retention and Development We invest in training, education and development of our people to enhance our business competencies.

	SDG	Our effort	
7 AFFORDABLE AND CLEAN ENERGY	Ensure access to affordable, reliable, sustainable and modern energy for all	Energy Consumption and GHG Emissions <u>Management</u> We implement measures to reduce our energy consumption as not only does it help to improve energy efficiency and reduce GHG emissions, it also helps us to reduce costs incurred to support our business operations.	
8 DECENT WORK AND ECONOMIC GROWTH	Promote sustained, inclusive and sustainable economic growth, full and productive employment and decent work for all	Customer SatisfactionWe place an emphasis on customer satisfaction as we understand that a high level of customer satisfaction is essential to the continued success of our business. This also helps to contribute to economic growth as well as the protection and creation of jobsEconomic Performance We contribute to economic growth through creating long-term value for our stakeholders.	
10 REDUCED INEQUALITIES	Reduce inequality within and among countries	Diversity and Equality We create a diverse and inclusive workplace that will bring new perspectives to our business and strengthen our ability to overcome new challenges.	
12 RESPONSIBLE CONSUMPTION AND PRODUCTION	Ensure sustainable consumption and production patterns	Waste Management We implement measures and initiatives to help prevent and reduce waste that is generated from our business operations.	
16 PEACE, JUSTICE AND STRONG INSTITUTIONS	Promote peaceful and inclusive societies for sustainable development, provide access to justice for all and build effective, accountable and inclusive institutions at all levels	<u>Corporate Governance</u> We maintain a high standard of corporate governance to safeguard our shareholders' interest, maximise long- term shareholders' value and carry out business with integrity by avoiding corruption in any form. <u>Customer Privacy</u> We maintain commercially reasonable physical, electronic and procedural safeguards to protect personal data in accordance with the requirements of data protection legislation.	

# 13. Supporting the TCFD

We are committed to support the recommendations by the TCFD and disclosed our climate-related financial disclosures in the following key areas as recommended by the TCFD:

# Governance

a. Describe the board's oversight of climate-related risks and opportunities.

The Board oversees the management and monitoring of our Sustainability Factors and consider climate-related issues in determining the Group's strategic direction and policies.

b. Describe management's role in assessing and managing climate-related risks and opportunities.

Our sustainability strategy is developed and directed by the SC in consultation with the Board. The SC is led by the CEO and comprises selected Heads of Department from the key business units and corporate functions. The Board advises the SC in reviewing our sustainability progress. The responsibilities of the SC include considering climate-related issues in the development of sustainability strategy, target setting, as well as collection, monitoring and reporting of performance data. **Strategy** 

a. Describe the climate-related risks and opportunities the organisation has identified over the short, medium, and long term.

b. Describe the impact of climate-related risks and opportunities on the organisation's businesses, strategy, and financial planning.

The climate-related risks and opportunities identified by the Group during a climate-related risk assessment exercise includes the following:

- Enhanced emissions-reporting obligations With rising concerns over the effects of climate change, key stakeholders such as the communities, customers, employees, regulators and shareholders may demand more climate-related information and detailed disclosure. Failure to comply with the relevant climate reporting requirements may lead to adverse impacts on the Group's reputation and financial performance. On the other hand, enhanced GHG emissions-reporting obligations raise climate awareness amongst our employees and with more defined job responsibilities and training, the Group will be in a better position to use energy resources responsibly and meet the rising needs and expectations of regulators and our shareholders on the environment;
- Changes in customer preferences- With rising concerns over the effects of climate change, shifting consumer preferences for sustainable products that are less carbon intensive may arise especially amongst younger consumers. A failure to adapt to shifting consumer preferences may adversely affect customer satisfaction, demand of our existing product offerings and the Group's financial performance. Nevertheless, this encourages us to constantly source for sustainable and eco-friendly health products and supplements to renew and invigorate interests of new and younger customers; and
- Increased severity of extreme weather events Adverse changes in climate patterns such as rising temperatures and extreme weather events (such as floods and droughts) may disrupt supply chains and consequentially procurement delays and leads to general price increases and when vendors pass on regulatory costs such as carbon tax to the Group. As a result, the Group may face adverse impacts on financial performance. Conversely, this risk presented an opportunity for the Group to review and assess its value chain to reduce operating costs.

The Group's assessment on potential implications of the above climate-related risks was undertaken based a range of climate scenarios using the representative concentration pathway ("**RCP**") adopted by the Intergovernmental Panel on Climate Change ("**IPCC**").

Scenario	Description
IPCC RCP 2.6/1.5°C	This scenario is in line with Paris Agreement to limit global warming to below 2°C by 2100 as a result of efficiency enhancements and behaviour changes as the key mitigation strategy.
IPCC RCP 8.5/4°C	The 'business-as-usual' scenario assumes that GHG emissions continue to rise with significant increases in global temperatures, as no concerted efforts are made to reduce GHG emissions.

We selected 1.5°C and > 4 °C warming scenarios for the purpose of our inaugural qualitative climate scenario analysis. The impact of the climate-related risks is analysed on group-wide activities in the short term (before FY2025), medium term (FY2025 – FY2035) and long term (after FY2035) as follows:

# Warming scenario 1: 1.5°C warming (RCP 2.6)

Risk	Significance of financial impact <sup>11</sup>		
	Short term	Medium term	Long term
Key transition risk identified			
Enhanced GHG emissions-reporting obligations	•	•	•
Changes in customer preferences	•	•	•
Key physical risk identified			
Increased severity of extreme weather events	•	•	•

Warming scenario 2: > 4°C warming (RCP 8.5)

<sup>&</sup>lt;sup>11</sup> Significance of financial impact is determined based on the risk appetite established in accordance with the Group's ERM framework.

Risk	Significance of financial impact		
	Short term	Medium term	Long term
Key transition risk identified			
Enhanced GHG emissions-reporting obligations	NA <sup>12</sup>	NA <sup>12</sup>	•
Changes in customer preferences	NA <sup>12</sup>	NA <sup>12</sup>	•
Key physical risk identified			
Increased severity of extreme weather events	NA <sup>12</sup>	NA <sup>12</sup>	•

#### Legend

Minor 
Moderate 
Major

In terms of our business strategy and financial planning based on the scenarios above, we will continue to formulate adaptation and mitigation plans and explore allocating resources towards transitioning to low-carbon practices. We strive to minimise the climate risks associated with our business and will seize opportunities in an effective manner such as expanding collaboration and partnership with key stakeholders to innovate and develop low carbon goods and services for the market.

c. Describe the resilience of the organisation's strategy, taking into consideration different climaterelated scenarios, including a 2°C or lower scenario.

The resilience of an organisation's strategy is dependent on its ability to adapt and thrive in the face of changing circumstances and emerging risks. The climate scenario analysis is crucial in providing insights on the potential extent of the climate-related risk exposure to our businesses as well as the potential opportunities.

Through our climate scenario analysis, we concluded that unmitigated climate risks (under warming scenario > 4°C warming) may result in a severe financial impact by FY2035. Under the warming scenario 1.5, the vast majority of the impact will be attributable to transition risks from the cost increase from enhanced GHG emissions-reporting obligations. To address the risks and capitalise on opportunities associated with climate change, we will continuously build on our strategy to remain resilient as we progress in our sustainability journey.

#### **Risk management**

a. Describe the organisation's processes for identifying and assessing climate-related risks

b. Describe the organisation's processes for managing climate-related risks.

c. Describe how processes for identifying, assessing, and managing climate-related risks are integrated into the organisation's overall risk management.

An ERM framework is in place to guide the Group in the identification, analysis and evaluation of risks, implementation of risk treatment plans and continuous monitoring of risks.

The Group's climate related risks and opportunities are identified and assessed during an ERM exercise. The climate-related risks and their related opportunities and treatment plans are also reviewed and updated during the ERM exercise and are presented to the Audit and Risk Management Committee along with the other key risks of the Group. We also manage our climate-related risks by monitoring the trend of climate-related performance indicators.

<sup>&</sup>lt;sup>12</sup> Not applicable as this scenario is unlikely in the short and medium-term.

#### **Metrics and targets**

a. Disclose the metrics used by the organisation to assess climate-related risks and opportunities in line with its strategy and risk management process.

We track, measure and report on our environmental performance, including energy, GHG emissions and waste management and disclose related metrics in our sustainability report. Monitoring and reporting these metrics help us in identifying areas with key climate-related risks and enabling us to be more targeted in our efforts.

*b. Disclose Scope 1, Scope 2 and, if appropriate, Scope 3 GHG emissions and the related risks.* To support the climate change agenda, we disclose our Scope 2<sup>7</sup> GHG emissions in this Report and set climate-related targets such as those related to GHG emission and waste management

We recognised the importance of monitoring our indirect Scope 3 GHG emissions and since started tracking and disclosing indirect Scope 3 GHG emissions from purchased goods and services (category 1) and employee commuting (category 7) in FY2023. We aim to review our Scope 3 GHG emissions to better track and disclose our material Scope 3 GHG emissions and expand the reporting coverage of our Scope 3 GHG emissions on categories relevant to the Group and where data is available.

c. Describe the targets used by the organisation to manage climate-related risks and opportunities and performance against targets.

As a commitment towards mitigating climate change, we set climate-related targets related to waste management, GHG emissions. For further details, please refer to the section '11 Targets and Progress'.

# 14. GRI CONTENT INDEX

Statement of	AsiaMedic Limited has reported with reference to the GRI Standards for the period
use	from 1 January to 31 December 2023.
GRI 1 used	GRI 1: Foundation 2021

GRI Standard	Disclosure	Location and Omissions	
General Disclosures			
GRI 2: General	2-1 Organisational details	AR 2 – 3, AR 11 – 12, AR 51	
Disclosures 2021	2-2 Entities included in the organisation's sustainability reporting	AR 11, 2	
	2-3 Reporting period, frequency and contact point	AR 12, 2	
	2-4 Restatements of information	None	
	2-5 External assurance	2	
	2-6 Activities, value chain and other business relationships	AR 2 – 3, AR 7 – 8, 2	
	2-7 Employees	12	
	2-8 Workers who are not employees	We have approximately 90	
	2-6 Workers who are not employees	casual workers who were not employees as at 31 December 2023. They were mainly health screening assistants.	
	2-9 Governance structure and composition	AR 4 – 6, AR 17 – 21, 2 – 3	
	2-10 Nomination and selection of the highest governance body	AR 20 – 21	
	2-11 Chair of the highest governance body	AR 4, AR 19, 2 – 3	
	2-12 Role of the highest governance body in	AR 13 – 14, AR 34, 1 – 3	
	overseeing the management of impacts		
	2-13 Delegation of responsibility for managing impacts	AR 14, 1 – 3	
	2-14 Role of the highest governance body in	2-3	
	sustainability reporting 2-15 Conflicts of interest	AD 20 20 14 15	
		AR 29 – 30, 14 – 15	
	2-16 Communication of critical concerns	AR 28, AR 30 – 31, 14 – 15 AR 18 – 19, 2 – 3	
	2-17 Collective knowledge of the highest governance body		
	2-18 Evaluation of the performance of the highest governance body	AR 22 – 24	
	2-19 Remuneration policies	AR 22 – 25	
	2-20 Process to determine remuneration	AR 22 – 25	
	2-21 Annual total compensation ratio	Information is not provided due to confidentiality constraints	
	2-22 Statement on sustainable development strategy	1	
	2-23 Policy commitments	4 – 5, 9 – 10, 13 – 15	
2-24 Embedding policy commitments		4 – 5, 9 – 10, 13 – 15	
	2-25 Processes to remediate negative impacts	AR 28, AR 30 – 31, 13 – 15	
	2-26 Mechanisms for seeking advice and raising concerns	AR 28, AR 30 – 31, 13 – 15	
	2-27 Compliance with laws and regulations	13 – 15, AR 26 – 28	
	2-28 Membership associations	None	
	2-29 Approach to stakeholder engagement	3-5	
	2-30 Collective bargaining agreements	None of our employees are covered by collective	
		bargaining agreements.	
Material Topics			
GRI 3: Material	3-1 Process to determine material topics	3-5	
Topics 2021	3-2 List of material topics	5	

GRI Standard	Disclosure	Location and Omissions	
Griffoldidard	3-3 Management of material topics	6 – 15	
Sustainable Busin		0 10	
GRI 201:		17 – 19	
Economic	opportunities due to climate change		
Performance	201-3 Defined benefit plan obligations and other	AR 83	
2016	retirement plans	/ 11 00	
Corporate Govern			
GRI 205: Anti-	205-1 Operations assessed for risks related to	13 – 15	
corruption 2016	corruption		
	205-2 Communication and training about anti-	13 – 15	
	corruption policies and procedures		
	205-3 Confirmed incidents of corruption and	13 – 15	
	actions taken		
Energy and GHG	Emissions Management		
GRI 302: Energy	302-1 Energy consumption within the	9	
2016	organisation		
	302-2 Energy consumption outside of the	9	
	organization		
	302-3 Energy intensity	9	
	302-4 Reduction of energy consumption	7 – 9	
	302-5 Reductions in energy requirements of	7 – 9	
	products and services	-	
GRI 305:	305-1 Direct (Scope 1) GHG emissions	9	
Emissions 2016	305-2 Energy indirect (Scope 2) GHG	9	
	emissions		
	305-3 Other indirect (Scope 3) GHG emissions	9	
	305-4 GHG emissions intensity	9	
	305-5 Reduction of GHG emissions		
	305-6 Emissions of ozone-depleting substances	Disclosure is not applicable as we do not emit a material amount of	
	(ODS)	these emissions through our	
		products, services and operations	
	305-7 Nitrogen oxides (NOx), sulfur oxides	Disclosure is not applicable as we	
	(SOx), and other significant air emissions	do not emit a material amount of	
		these emissions through our	
Waste Manageme	ant	products, services and operations	
GRI 306: Waste	306-1 Waste generation and significant waste-	9	
2020	related impacts	5	
2020	306-2 Management of significant waste-related	9	
	impacts	°	
Employee Retention			
GRI 401:	401-1 New employee hires and employee	10 – 11	
Employment	turnover		
2016	401-2 Benefits provided to full-time employees	10 – 12	
	that are not provided to temporary or part-time		
	employees		
Employee Health and Safety			
GRI 403:	403-1 Occupational health and safety	12	
Occupational	management system		
Health and	403-2 Hazard identification, risk assessment,	12	
Safety 2018	and incident investigation		
	403-8 Workers covered by an occupational	12	
	health and safety management system	10	
	403-9 Work-related injuries	12	
Development	403-10 Work-related ill health	12	
Development and Training			

GRI Standard	Disclosure	Location and Omissions
GRI 404:	404-1 Average hours of training per year per	11 – 12
Training and	employee	
Education 2016	404-2 Programs for upgrading employee skills	11 – 12
	and transition assistance programs	
	404-3 Percentage of employees receiving	11 – 12
	regular performance and career development	
	reviews	
Diversity and Equa	ality	
GRI 405:	405-1 Diversity of governance bodies and	12 – 13
Diversity and	employees	
Equal		
Opportunity		
2016		
GRI 406: Non-	406-1 Incidents of discrimination and corrective	13
discrimination	actions taken	
2016		

This report has been reviewed by the Company's Sponsor, Xandar Capital Pte Ltd. It has not been examined or approved by the SGX-ST and the SGX-ST assumes no responsibility for the contents of this announcement, including the correctness of any of the statements or opinions made or reports contained in this announcement. The contact person for the Sponsor is Ms Pauline Sim (Registered Professional) at 3 Shenton Way, #24-02 Shenton House, Singapore 068805. Telephone number: (65) 6319 4954.