

# EXPANDING OUR REACH

ANNUAL REPORT 2019



## **Table of Contents**

**01**CORPORATE PROFILE

**02**JUMBO GROUP OF RESTAURANTS

**04**OUR PRESENCE

**06** 2019 AT A GLANCE

**07**AWARDS AND ACCOLADES

**08**CHAIRMAN'S MESSAGE

**10**GROUP CEO'S STATEMENT

13 FINANCIAL REVIEW

15
BOARD OF DIRECTORS AND
KEY MANAGEMENT

**20**CORPORATE SOCIAL RESPONSIBILITY
SUSTAINABILITY REPORT

**21**CORPORATE GOVERNANCE REPORT AND FINANCIAL CONTENTS

This annual report has been prepared by the Company and has been reviewed by the Company's sponsor, United Overseas Bank Limited (the "Sponsor"), for compliance with Rules 226(2)(b) and 753(2) of the Singapore Exchange Securities Trading Limited (the "SGXST") Listing Manual Section B: Rules of Catalist.

This annual report has not been examined or approved by the SGX-ST. The SGX-ST assumes no responsibility for the contents of this annual report, including the correctness of any of the statements or opinions made or reports contained in this annual report.

The contact person for the Sponsor is Mr. Chia Beng Kwan, Senior Director, Equity Capital Markets, who can be contacted at 80 Raffles Place, #03-03 UOB Plaza 1, Singapore 048624, telephone: +65 6533 9898.







## **Corporate Profile**

JUMBO Group Limited ("JUMBO", or the "Company" and together with its subsidiaries and subsidiary entities, the "Group") is one of Singapore's leading multi-dining concept F&B establishments. It has a portfolio of six restaurant brands - JUMBO Seafood, NG AH SIO Bak Kut Teh, Zui Teochew Cuisine, Chao Ting, JUMBO Kitchen and XINYAO Hainanese Chicken Rice. It also operates two Tsui Wah Hong Kong-style "Cha Chaan Teng" brand as a franchisee and manages one Singapore Seafood Republic outlet in Singapore.

Fulfilling its philosophy of "Bonding People Through Food", JUMBO has 38 F&B outlets (including those of its associated companies and those under licensing arrangements) in 15 cities in Asia. It has presence in Singapore, Shanghai, Beijing, Xi'an, Fuzhou, Taipei, Taichung, Hsinchu, Taoyuan, Seoul, Ilsan, Ho Chi Minh, Bangkok, Tokyo and Osaka.

JUMBO also provides catering services for customers in Singapore, and sells packaged sauces and spice mixes for some of its signature dishes in its outlets, selected stores, supermarkets, travel agencies and online via the JUMBO eShop.

It has a Central Kitchen in Singapore to maintain stringent quality standards and the consistency in the taste of its signature dishes, increase productivity and lower costs. JUMBO's Research and Development Kitchen facilitates the creation of new dishes and improvement of food preparation processes.

It has received many awards, accolades and notable mentions in prestigious publications for the high quality of food and service offered under its F&B brands.

Some of the Group's recent awards and accolades include the FLA Awards 2019 – International Franchisor of the Year and Franchisor of the Year for JUMBO Seafood, Promising Franchisor of the Year and Customer Excellence for NG AH SIO Bak Kut Teh, Excellent Service Award (since 2008), 5S Excellence Award by Restaurant Association of Singapore 2018, Asia Enterprise BRAND Awards 2018 – Gastronomy Excellence BRAND Award, TripAdvisor Certificate of Excellence 2017, Diners' Choice 2018 – Best Seafood Platinum Winner, SIAS 17th Investors' Choice Awards 2016 – Winner of Most Transparent Company Award for New Issues and the Singapore Business Awards 2016 – The Enterprise Award.


In 2019, JUMBO Seafood outlet at Gallery was recommended as a "Must-Try Restaurant 2019" by Meituan-Dianping (美团点评) and the brand also attained the Superbrands Award (Singapore's Choice). The NG AH SIO Bak Kut Teh flagship outlet at Rangoon Road was conferred the "Local Delights Award (新加坡风味)" at the Ctrip Food Awards 美食林2016/2017. JUMBO Seafood East Coast flagship restaurant had also received a recommendation from Wine & Dine's Singapore Top Restaurants Guide 2018/2019.

## **JUMBO Group of Restaurants**



## The Big Name in Seafood

- **0** jumboseafood
- jumboseafoodsg
- www.jumboseafood.com.sg





## Authentic Teochew Cuisine

- O zuiteochewcuisine
- zuiteochewcuisine
- www.zui-teochewcuisine.com





# Taste of Heritage

- **0** ngahsiobakkutteh
- o ngahsio\_bkt
- www.ngahsio.com





Teochew Pao Fan

## Teochew Gourmet Bowl

- **0** zuiteochewcuisine
- zuiteochewcuisine
- www.zui-teochewcuisine.com





## JUMBO Kitchen


www.jumbogroup.sg/ jumbo-kitchen





## XINYAO Hainanese Chicken Rice

www.jumbogroup.sg/Xinyao-Hainanese-Chicken-Rice





#### **Singapore**

#### **JUMBO SEAFOOD**

- · East Coast Seafood Centre
- · Riverside Point
- The Riverwalk
- Dempsey Hill
- ION Orchard
- · Jewel Changi Airport

#### **NG AH SIO BAK KUT TEH**

- · Rangoon Road
- · Chui Huay Lim Club
- The Shoppes at Marina Bay Sands
- Resorts World Sentosa

#### **CHUI HUAY LIM TEOCHEW CUISINE**

· Chui Huay Lim Club

#### **ZUI YU XUAN TEOCHEW CUISINE**

· Far East Square

#### **CHAO TING**

· Far East Square

#### SINGAPORE SEAFOOD REPUBLIC

Resorts World Sentosa

#### **TSUI WAH "CHA CHAAN TENG"**

- · Clarke Quay
- The Heeren

#### Shanghai

#### **JUMBO SEAFOOD**

- iAPM
- IFC Mall
- · L'Avenue Mall

#### **JUMBO KITCHEN**

Raffles City

#### NG AH SIO BAK KUT TEH

One ITC Mall

## XINYAO HAINANESE CHICKEN RICE

One ITC Mall

#### **Beijing**

#### **JUMBO SEAFOOD**

SKP Mall

#### Xi'an

#### **JUMBO SEAFOOD**

SKP Mall

#### **Fuzhou**

#### **JUMBO SEAFOOD**

· Dongbai Centre

#### **Taipei**

#### **JUMBO SEAFOOD**

· Shin Kong Mitsukoshi Xinyi Place

#### NG AH SIO BAK KUT TEH

- · Shin Kong Mitsukoshi Xinyi Place
- Shin Kong Mitsukoshi Nanxi

#### **Taichung**

#### **JUMBO SEAFOOD**

 Shin Kong Mitsukoshi Zhonggang

#### Hsinchu

#### NG AH SIO BAK KUT TEH

 Far Eastern Big City Shopping Mall

#### **Taoyuan**

#### **NG AH SIO BAK KUT TEH**

· Metro Walk

#### Ho Chi Minh

#### **JUMBO SEAFOOD**

· Dong Khoi

#### **Bangkok**

#### JUMBO SEAFOOD

ICONSIAM

#### Seoul

#### **JUMBO SEAFOOD**

· Dogok Academy Plaza

#### Ilsan

#### **JUMBO SEAFOOD**

Didim Town

#### Tokyo

#### SINGAPORE SEAFOOD REPUBLIC

- Shinagawa
- Ginza

#### Osaka

#### SINGAPORE SEAFOOD REPUBLIC

Umeda

# 2019 at a Glance

2019 marked the continual expansion of the
Group's operations, with a total of 12 F&B outlet openings
across Asia. JUMBO now has 38 outlets (including those of its
associated companies and those under licensing arrangements) in our
F&B network; spanning across 15 Asian cities including Singapore, Shanghai,
Xi'an, Beijing, Fuzhou, Bangkok, Ho Chi Minh, Seoul, Ilsan, Taipei, Taichung, Hsinchu,
Taoyuan, Tokyo and Osaka.

April 2019 was an exciting month with 4 successive openings in Singapore and Taipei. The Group opened its sixth JUMBO Seafood restaurant in Singapore at the iconic Jewel Changi Airport and expanded its portfolio of dining concepts with the opening of Zui Yu Xuan Teochew Cuisine and new casual Teochew dining concept, Chao Ting. Both dining concepts pay tribute to the timeless culinary heritage of one of Singapore's founding Chinese dialect groups and are located at Far East Square, a district steeped in rich Singapore's Chinese history. In the same month, a NG AH SIO Bak Kut Teh ("NASBKT") outlet opened its doors at Shin Kong Mitsukoshi Nanxi in Taipei.

JUMBO continued expanding its footprint with a new NASBKT outlet in Big City Mall, a popular retail and lifestyle destination location at the heart of Hsinchu City in June 2019, increasing the number of outlets to a total of 3 since its maiden entry in 2018. July 2019 saw the successful opening of the first JUMBO Seafood franchised outlet in the upscale neighbourhood of Gangnam district in Seoul. The launch created a buzz in South Korea's food scene with local Korean consumers raring to experience the very best of Singapore's seafood cuisine. In September 2019, a second Tsui Wah "Cha Chaan Teng" restaurant opened at The Heeren along Orchard Road.

With the successive openings of franchised restaurants in Asia, JUMBO further expanded its brands' presence in October 2019 with the opening of a second JUMBO Seafood restaurant in Ilsan and a NASBKT outlet at Metro Walk Shopping Center, Taoyuan. The Group also entered the casual dining scene in Shanghai with JUMBO Kitchen, a new dining concept offering affordable Singapore-style seafood cuisine, while paying homage to the original JUMBO Seafood with familiar signature offerings such as Chilli Crab and Cereal Prawns.

The year concluded with the first NASBKT outlet and a new dining concept, XINYAO Hainanese Chicken Rice in Shanghai in December 2019. Both outlets are located at the grand luxury mall at One ITC, a high-profile, mixed-use destination.

2019 was a defining year for JUMBO and has set the foundation and tone for 2020. With full commitment and dedication from the JUMBO family, the Group's regional expansion plans are set to realise steady growth in the years to come.

### **Awards and Accolades**



#### FRANCHISING AND LICENSING AWARDS 2019

International Franchisor of the Year

JUMBO Seafood

#### Franchisor of the Year

JUMBO Seafood

#### Promising Franchisor of the Year

NG AH SIO Bak Kut Teh

#### Customer Service Excellence

JUMBO Seafood NG AH SIO Bak Kut Teh



















## Chairman's Message



"JUMBO has the essential elements to succeed as a focused F&B company. We have the financial ability to invest in growth, underpinned by a strong cash position. Our regional workforce is highly-trained, experienced, talented and engaged."

#### Dear Shareholders.

Y2019 was a momentous year for JUMBO Group. We opened a total of 10 new outlets. We added two new JUMBO Seafood outlets, each located at ION Orchard and Jewel Changi Airport, a decade after the last JUMBO Seafood outlet was opened in Singapore. We introduced Zui Yu Xuan Teochew Cuisine and Chao Ting at Far East Square, and a second Tsui Wah "Cha Chaan Teng" at The Heeren in Orchard Road. We grew our NG AH SIO Bak Kut Teh footprint in Taiwan with two more outlets, each located in Taipei and Hsinchu. JUMBO Seafood is also now available in 3 more cities – Fuzhou, Bangkok and Seoul.

Despite the pace of expansion, we demonstrated resilience in our operations and financial performance. This was made possible by optimising our cost and manpower management to reduce operating expenses, while at the same time delivering our brand promise of providing high quality food and excellent customer service.

We also had the honour of being mentioned at Prime Minister Lee's 2019 National Day Rally speech. We are humbled and thankful for the mention, and will continue to strive towards business excellence with a renewed vigour.



JUMBO has already begun work for the next year. In the first quarter of FY2020 alone, we opened 4 new outlets abroad. We added two new brands to our portfolio, JUMBO Kitchen and XINYAO Hainanese Chicken Rice, opened our first NG AH SIO Bak Kut Teh in Shanghai, launched a second JUMBO Seafood outlet in South Korea and further increased the number of NG AH SIO Bak Kut Teh outlets in Taiwan to 4. We also plan to increase our franchised JUMBO Seafood restaurants in Thailand, Vietnam and the People's Republic of China. We are constantly on the lookout for opportunities to grow our network of F&B outlets and business in the region.

While we forge ahead with our overseas expansion, the Group expects the Singapore operations to continue to be the foundation of earnings growth and looks towards strengthening its foothold locally.

JUMBO remains steadfast in our core values as we spread our wings, introducing Singapore's local delicacies to a broader base of customers. Nevertheless, we are aware of the investments and costs that our expansion strategy entails and will continue to manage our expenses prudently, and seek to improve operational workflow within existing outlets to achieve optimal operating and cost efficiencies.

We will continue to set high standards for the quality of the Singapore heritage food that we serve, and believe in the relentless improvement in our food, and our business. Our mission in bringing Singapore cuisine to the world would require us to deliver sustainably good performance across our portfolio. Indeed, we are truly excited and energised about our ability in making this a reality.

JUMBO has the essential elements to succeed as a focused F&B company. We have the financial ability to invest in growth, underpinned by a strong cash position. Our regional workforce is highly-trained, experienced, talented and engaged. More importantly, we also enjoy regional scale across major geographies in North Asia and Southeast Asia.

As the Group continues to build momentum in its growth and expansion plan, we will remain mindful of the stakeholders involved and the importance of business sustainability. As such, we will continue to adopt sustainable business strategies to create positive value for all. The Group is also conscious of the headwinds it faces in the environment it operates in and will strive to navigate through these challenges. In the year ahead, we will invest to ensure the competitiveness of our brands through brand-building activities across our portfolio.

On behalf of everyone at JUMBO, we thank all our shareholders, business partners, customers and our dedicated team for the ongoing support and confidence in our future. I am confident that we will make further progress in the upcoming year.

#### **Tan Cher Liang**

Independent Chairman

## **Group CEO's Statement**



"Despite continued headwinds such as operating cost pressures and competition in the environment that the Group operates in, we are confident that JUMBO's business will continue to remain stable in the coming year."

#### Dear Shareholders.

Y2019 was a busy and fruitful year for JUMBO. We opened a total of 10 new outlets in 6 cities. There were five new JUMBO Seafood restaurants across Asia, two new NG AH SIO Bak Kut Teh outlets, one new Tsui Wah "Cha Chaan Teng", one Zui Yu Xuan Teochew Cuisine restaurant, and one Chao Ting outlet. Subsequent to FY2019, we also launched 2 new brands in Shanghai - JUMBO Kitchen and XINYAO Hainanese Chicken Rice.

We are pleased to deliver a commendable set of financial results in line with the growth in our portfolio. While the Group continues to extend its geographical presence, we are guided by the principle of sustainable growth, and recognise the need to prudently balance the costs with our expansion plans.

#### **Financial Highlights**

In FY2019, we turned in a revenue of \$153.6 million, compared to \$153.7 million in the previous corresponding year ("FY2018"). The marginal decrease was mainly due to a reduction in revenue from our restaurants in the People's Republic of China ("PRC"), which was mitigated by the increase in revenue from our Singapore operations.

Our cost of sales, which comprises raw materials and consumables used, decreased by approximately \$1.4 million or 2.5% to \$55.7 million, largely due to better cost control measures.

Our operating expenses in FY2019, which include employee benefits, operating lease expenses, utilities, depreciation, and marketing expenses, were comparable to that of FY2018. As a result of the above, profit attributable to owners of the Company increased by 5.9%, from \$11.0 million in FY2018 to \$11.7 million in FY2019.

#### **Year in Review**

For FY2019, we have maintained strong bottom-line figures which reflects our ability to balance growth and operational costs.

Revenue from our Singapore operations grew by \$4.0 million to \$126.4 million in FY2019. This was mainly attributable to our new JUMBO Seafood restaurants – one at Jewel Changi Airport and the other at ION Orchard – and the opening of Zui Yu Xuan Teochew Cuisine restaurant and Chao Ting outlet.

Amidst a very challenging and competitive market, our PRC operations suffered a drop in revenue by \$4.1 million to \$27.2 million in FY2019. We are introducing new dining concepts to target new consumer segments to remain relevant. At the same time, we are also reviewing JUMBO Seafood's competitiveness and attractiveness to improve overall performance in the PRC market.

We also made inroads to other parts of Asia, most notably in Thailand and South Korea, where both markets were new geographical locations for us. The NG AH SIO Bak Kut Teh brand had also spread its footprint across Taiwan, where three additional outlets were opened in April, June, and October 2019 respectively.

#### **Dividends**

The board of directors of JUMBO is pleased to propose a tax exempt (one-tier) final cash dividend of 0.7 cents for approval at our upcoming annual general meeting. Including an interim dividend of 0.5 cents, this will bring the full-year dividends to 1.2 cents per share, which amounts to 66.0% of the Group's profit attributable to owners of the Company.



## **Group CEO's Statement**

#### **Going forward**

Despite continued headwinds such as operating cost pressures and competition in the environment that the Group operates in, we are confident that JUMBO's business will continue to remain stable in the coming year.

Our Singapore operations are expected to be the bedrock of our earnings growth, and we will work towards reinforcing our foothold through the expansion of our various dining brands and options locally and overseas.

We also hope to build on our growth momentum in our expansion plans, be it through acquisitions, joint ventures or strategic alliances with partners who can strengthen JUMBO's market position and value add to our existing business.

We are truly excited with the Group's future and plans. In December 2019, we introduced the NG AH SIO Bak Kut Teh brand to the PRC and launched XINYAO Hainanese Chicken Rice. We intend to add more outlets in Taiwan and new JUMBO Seafood franchise restaurants in Thailand, Vietnam and the PRC in the next 12 months.

In tandem with our expansion plans, the Group intends to also focus on improving the performance of outlets by refreshing its marketing strategies, operation workflows and dining offerings.

#### **Acknowledgement**

FY2019 has been another exciting year of growth for JUMBO and I would like to take this opportunity to extend my heartfelt gratitude to all our loyal customers, shareholders and business partners for your unwavering support.

I would also like to express my appreciation to all our employees and management team for their devotion and commitment.

#### **Ang Kiam Meng**

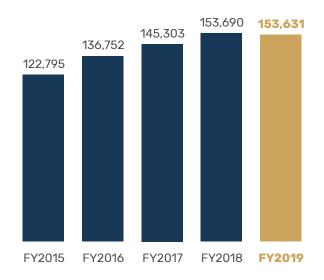
Executive Director and Group CEO

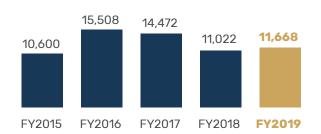


## **Financial Review**

#### **REVENUE (\$'000)** AUDITED

#### **NET PROFIT ATTRIBUTABLE TO** OWNERS OF THE COMPANY (\$'000) **AUDITED**







\$'000	FY2015	FY2016	FY2017	FY2018	FY2019
Revenue	122,795	136,752	145,303	153,690	153,631
Profit before tax	15,141	18,438	17,819	13,493	13,951
Profit for the year	13,322	15,708	15,040	10,617	10,855
Net profit attributable to:					
Owners of the Company	10,600	15,508	14,472	11,022	11,668
Fellow co-operative venturers	2,152	-	-	-	-
Non-controlling interests	570	200	568	(405)	(813)
	13,322	15,708	15,040	10,617	10,855
Basic and diluted earnings per share (cents)	1.7	2.4	2.3	1.7	1.8

#### **REVIEW OF THE GROUP'S PERFORMANCE**

#### Revenue

Revenue decreased marginally by 0.1% or \$0.1 million, from \$153.7 million in FY2018 to \$153.6 million in FY2019. Despite an estimated loss of revenue of \$1.2 million due to a 4-week renovation at the Jumbo Seafood Gallery outlet, revenue from our Singapore operations increased by \$4.0 million largely due to 2 new Jumbo Seafood restaurants, a new Zui Yu Xuan Teochew Cuisine restaurant and a new Chao Ting Teochew Pao Fan outlet. However, this was offset by a decrease in revenue of \$4.1 million from our restaurants in the People's Republic of China ("PRC").

#### Cost of sales

Cost of sales which comprised raw materials and consumables used decreased by 2.5% or \$1.4 million, from \$57.1 million in FY2018 to \$55.7 million in FY2019, due to better cost control.

#### **Gross profit**

Gross profit increased by 1.4% or \$1.3 million, from \$96.6 million in FY2018 to \$97.9 million in FY2019, due to the lower cost of sales. Gross profit margins were 62.8% in FY2018 and 63.8% in FY2019.

#### Other income

Other income decreased by 11.3% or \$0.3 million, from \$2.7 million in FY2018 to \$2.4 million in FY2019. This was mainly due to lower payment from government credit schemes, an absence of write back of impairment loss of associate and higher fair value loss on investments at fair value through profit or loss; and partially offset by higher interest income and government grants.

#### **Employee benefits expense**

Employee benefits expense decreased by 0.6% or \$0.3 million, from \$47.5 million in FY2018 to \$47.2 million in FY2019 despite the increase in the number of restaurants mainly due to better manpower productivity.

#### Operating lease expenses

Operating lease expenses decreased by 1.3% or \$0.2 million, from \$14.3 million in FY2018 to \$14.1 million in FY2019, mainly due to closure of restaurants in FY2019.

#### **Utilities expenses**

Utilities expenses increased by 6.6% or \$0.2 million, from \$3.7 million in FY2018 to \$3.9 million in FY2019, in line with the increase in the number of restaurants in Singapore.

#### **Depreciation expense**

Depreciation expense increased by 12.5% or \$0.6 million, from \$4.8 million in FY2018 to \$5.4 million in FY2019, mainly due to the increase in the number of restaurants in Singapore.

#### Other operating expenses

Other operating expenses decreased by 3.1% or \$0.5 million, from \$15.4 million in FY2018 to \$14.9 million in FY2019, mainly due to decrease in marketing expenses and cleaning supplies and services.

#### Share of results of associates

The loss in the share of results of associates increased by \$0.7 million from \$0.1 million in FY2018 to \$0.8 million in FY2019 was largely due to gestation period of a new restaurant in South Korea and underperforming Jumbo Seafood restaurants in Taiwan.

#### Income tax expense

Income tax expense increased by 7.6% or \$0.2 million, from \$2.9 million in FY2018 to \$3.1 million in FY2019, mainly due to higher taxable profits in our Singapore operations.

#### Profit after tax

Profit after tax increased by 2.2% or \$0.2 million, from \$10.6 million in FY2018 to \$10.8 million in FY2019.

#### Profit attributable to owners of the Company

Profit attributable to owners of the Company increased by 5.9% or \$0.7 million, from \$11.0 million in FY2018 to \$11.7 million in FY2019.

#### REVIEW OF THE GROUP'S FINANCIAL POSITION

#### **Current assets**

The Group's current assets increased by \$2.5 million, from \$60.3 million as at 30 September 2018 to \$62.8 million as at 30 September 2019, mainly due to the increase in trade and other receivables of \$2.4 million.

#### Non-current assets

The Group's non-current assets decreased by \$0.2 million, from \$27.7 million as at 30 September 2018 to \$27.5 million as at 30 September 2019, mainly due to impairment in investments at fair value through profit or loss of \$0.5 million and a decrease in investment in associates due to dividend received of \$0.4 million and share of loss of associates of \$0.3 million. The decrease is offset by an increase in property, plant and equipment of \$1.0 million for the new restaurants in Singapore.

#### **Current liabilities**

The Group's current liabilities decreased by \$0.2 million from \$18.2 million as at 30 September 2018 to \$18.0 million as at 30 September 2019 mainly due to the decrease in trade and other payables by \$0.3 million, partially offset by increase in income tax payable \$0.2 million.

#### Non-current liability

The Group's non-current liability in relation to deferred tax liability increased by \$0.1 million from \$0.3 million as at 30 September 2018 to \$0.4 million as at 30 September 2019.

## REVIEW OF THE GROUP'S CASH FLOW STATEMENT

The Group generated net cash from operating activities before movements in working capital of \$20.0 million in FY2019. Net cash used in working capital amounted to \$2.9 million due to an increase in trade and other receivables of \$2.4 million, an increase in inventories of \$0.2 million and a decrease in trade and other payables of \$0.3 million. The Group paid income tax of \$2.9 million. As a result, net cash generated from operating activities was \$14.6 million in FY2019. Net cash used in investing activities amounted to \$6.9 million in FY2019 and was mainly for the acquisition of property, plant and equipment of \$6.2 million for our new restaurants/outlet in Singapore, investment in an associate of \$0.6 million and repurchase of shares amounting to \$0.5 million, partially offset by dividend income from associates of \$0.4 million. Net cash used in financing activities for FY2019 amounting to \$7.7 million was due to payment of dividends to owners of the Company. As a result, cash and cash equivalents remained at \$46.6 million as at 30 September 2019 and 30 September 2018.

## **Board of Directors and Key Management**



Mr. Tan Cher Liang Independent Chairman

Mr. Tan Cher Liang is our Independent Non-Executive Chairman. He joined our Company as Lead Independent Director on 22 October 2015 and was re-designated as Independent Chairman on 1 February 2017. Mr. Tan has more than 40 years of experience in corporate audits, general management and business advisory.

Currently, he also serves on the Boards of various public and private companies in Singapore including being an Independent Non-Executive Chairman of Vibrant Group Limited, and an Independent Director of Ezra Holdings Limited, Kingsmen Creatives Ltd and Wilton Resources Corporation Limited. He is also a Trustee of Kwan Im Thong Hood Cho Temple and a Director of D S Lee Foundation, EtonHouse Community Fund Ltd and Children's Charities Association.

Mr. Tan is a qualified financial professional from the Association of Chartered Certified Accountants of the United Kingdom. Mr. Tan was awarded the Public Service Medal in 1996.



Mr. Ang Kiam Meng
Group CEO and Executive Director

Mr. Ang Kiam Meng is our Group CEO and Executive Director and was appointed to our Board on 4 February 2015. Mr. Ang has been serving with our Group for over 25 years. Mr. Ang is responsible for the overall management, operations, strategic planning, and business development of our Group. He has been, and continues to be, instrumental to our Group's continued success and growth. He is responsible for, inter alia, setting and executing our Group's vision, mission, core values and goals, driving the operational efficiency of our Group's work processes, monitoring the development and performance of our Group's business, and identifying new opportunities for our Group's expansion domestically and internationally.

Prior to joining our Group, Mr. Ang worked with Singapore Technologies Electronics Limited (formerly known as Singapore Electronic & Engineering Limited) from 1986 to 1993, holding various positions such as Software Engineer and Product Manager. Mr. Ang currently also serves as Chairman of the Technology Committee and Council Member of the Singapore Chinese Chamber of Commerce & Industry, as well as Executive Committee Member of the Restaurant Association of Singapore. Mr. Ang is currently a board director of the Chinese Development Assistance Council.

Mr. Ang obtained a Graduate Diploma in Business Administration from the Singapore Institute of Management in 1991 and graduated with a Bachelor of Arts (majoring in Computer Science) from the University of Texas at Austin (USA) in 1985.

## **Board of Directors and Key Management**



Mdm. Tan Yong Chuan, Jacqueline

**Executive Director** 

Mdm. Tan Yong Chuan, Jacqueline is our Executive Director and was appointed to our Board on 4 February 2015. Mdm. Tan has been serving with our Group for over 25 years. Mdm. Tan has been, and continues to be, crucial to the operations of our Group, overseeing the procurement and purchasing function, merchandising and pricing strategies of our Group, and monitoring the key performance indicators for our Group, such as customer engagement and reviews. Mdm. Tan is also responsible for strategising and implementing key improvements to our Group's various processes, to continually raise our Group's standards of quality and service. Part of her portfolio includes overseeing our Group's business development and expansion activities.

Prior to joining our Group, from 1985 to 1987 and from 1989 to 1990, Mdm. Tan worked at Boulevard Hotel Singapore, a member of the Goodwood Group, holding various positions, including Personnel Manager. From 1988 to 1989, Mdm. Tan worked in the administrative department of NHS Scotland. Mdm. Tan is currently a director on the Board of Trustees of NuLife Care and Counselling Services.

Mdm. Tan obtained a Graduate Diploma in Personnel Management from the Singapore Institute of Management in 1987, and graduated with a Bachelor of Business Administration from the National University of Singapore in 1984.



Mrs. Christina Kong Chwee Huan

**Executive Director** 

Mrs. Christina Kong Chwee Huan is our Executive Director and was appointed to our Board on 22 October 2015. She oversees our Group's human resource and training and development divisions, a role which she has undertaken since joining our Group as Manager of Human Resource and Corporate Affairs in 2008. She also supervises our Group's various training and development programs, strategising to ensure our Group's human resource requirements are met, and manages the employee compensation, benefits and human resource issues of our Group. Mrs. Kong has been, and continues to be, instrumental in the continued refinement and development of our Group's human resource and training and development divisions. Our Group was accredited by both the Singapore Workforce Development Agency and Singapore's Institute of Technical Education as an approved training organisation in 2008.

Mrs. Kong began her career as a purchasing executive with our Group from 1993 to 1994. Between 1995 and 2000, she provided educational services, before joining the Ministry of Education as a teacher from 2001 to 2007. Mrs. Kong is currently a member of the Singapore Quality Awards Management Committee with Enterprise Singapore.

Mrs. Kong obtained a Postgraduate Diploma in Education from the Nanyang Technological University in 2004 and graduated with a Bachelor of Science from the University of Birmingham (United Kingdom) in 1991. She also obtained a Human Resource Graduate Certification from the Singapore Management University in 2014.



**Dr. Lim Boh Soon** *Independent Director* 

Dr. Lim Boh Soon was appointed our Independent Director on 22 October 2015.

Dr. Lim has more than 25 years of experience in the banking and finance industry in Asia. He is currently a director of Arise Asset Management Pte. Ltd and an independent director of Tomi Environmental Solutions Inc. Prior to that, Dr. Lim was the first non-Muslim CEO of Kuwait Finance House (Singapore) Pte. Ltd. from 2007 to 2009, and the first foreign CEO of Vietcombank Fund Management Company in Vietnam from 2005 to 2007. Dr. Lim was a Group Corporate Director of Autron Corporation Limited from 2002 to 2006 (concurrently when he was CEO of Vietcombank Fund Management Company). From 1996 to 1999, Dr. Lim co-headed UBS Capital Asia Pacific (S) Limited and was also a member of its Regional Investment Committee that managed the Swiss Bank proprietary large PE funds. Prior to that, he also served in senior management positions for several large regional and global companies, including the Singapore Technologies Group and Rothschild Ventures Asia.

Dr. Lim obtained a Bachelor of Science with First Class Honours and a Doctor of Philosophy in Mechanical Engineering from the University of Strathclyde, United Kingdom, in 1981 and 1985 respectively. He also received a Graduate Diploma in Marketing Management from the Singapore Institute of Management, and a Diploma in Marketing from the Chartered Institute of Management, United Kingdom, in 1991. Dr. Lim is a Fellow of the Singapore Institute of Directors.



Mr. Richard Tan Kheng Swee

Independent Director

Mr. Richard Tan Kheng Swee was appointed our Independent Director on 22 October 2015.

He has more than a decade of experience in legal practice as a corporate and commercial lawyer and is currently a Partner of RHTLaw Taylor Wessing LLP, a Singapore law firm. His practice includes advising and representing companies in a wide range of commercial transactions in relation to asset acquisitions, initial public offerings and other fund-raising exercises, mergers and acquisitions, restructuring exercises, corporate advisory and compliance involving both listed and private companies. Prior to Mr. Tan's current appointments, he previously managed and practised in a small-mid Singapore law practice as well as a mid-sized Australian law practice in New South Wales. Mr. Tan currently serves as an Independent Director of Sysma Holdings Limited which is listed on Catalist.

Mr. Tan obtained a Bachelor of Laws (Honours) from the National University of Singapore and a Bachelor of Science (Honours) from the University of Melbourne, Australia. He is practising as an Advocate & Solicitor of the Supreme Court of Singapore, a Barrister & Solicitor of the Supreme Court of Victoria, Australia and a Solicitor of the High Court of Australia.

## **Board of Directors and Key Management**



**Mr. Ron Sim Chye Hock** 

Non-Executive Director

Mr. Ron Sim is the Chairman and Chief Executive Officer of V3 Group Limited and is responsible for the formulation of the strategic direction of the group. As a brand creator and developer, V3 Group Limited is an Asian luxury group in the lifestyle and wellness markets (OSIM, TWG Tea, ONI Global, Futuristic), targeting a broad and affluent consumer demographic.

Mr. Sim began in 1979 with a trading company selling general household items and later branched into home healthcare products. Mr. Sim then expanded his business under the OSIM brand overseas, to Hong Kong in 1986 and Taiwan in 1987. By early 1990s, he had grown the OSIM brand into an Asian household name. Under his leadership, OSIM was listed on the Main Board of the SGX- ST in July 2000. Today, V3 Group Limited operates a wide point-of-sales network, through the 3 specialty retail brands of OSIM, TWG Tea and GNC, with more than 700 outlets in 100 cities, across 22 countries in Asia, Oceania, the Middle East, Europe and North America. The group continuously innovates, accelerating growth within its existing brands and utilizing its expertise to penetrate new markets and acquire new brands and businesses.

Mr. Sim currently serves as Vice Chairman, Non-Executive Director of Perennial Real Estate Holdings Limited, which is listed on the Main Board of the SGX-ST. Over the years, Mr. Sim has won several awards and has been recognized for these personal achievements through the Ernst & Young 'Entrepreneur of The Year 2003', the Business Times 'Businessman of the Year 2003' award and the Singapore Corporate Awards (2012) 'Best CEO Award'.



Ms. Sim Yu Juan Rachel

Alternate Director to Mr. Ron Sim

Ms. Rachel Sim was appointed as the Alternate Director to Mr. Ron Sim in February 2019.

Ms. Sim currently heads the global marketing team of TWG Company and has helped raise its international brand profile through strategic partnerships and continues to drive the company's global marketing strategy with her team. She joined the marketing team in September 2014 as a marketing executive focusing on developing partnership and advertising campaigns.

Between November 2012 and September 2014, Ms. Sim was part of the local sales team of TWG Tea Company managing corporate accounts and was part of the regional sales team (North Asia) assisting with opening of new stores in Taiwan and China including overseeing sales in the Hong Kong market and continues to support the growing North Asia team through her current role.



Mr. Tay Peng Huat
Chief Financial Officer

Mr. Tay Peng Huat was appointed our Chief Financial Officer in December 2014. He is responsible for the overall finance functions and accounting matters of our Group, including implementation of internal controls within our Group, monitoring and reporting on our Group's financial performance and overseeing the preparation of accounts and financial statements of our Group.

Mr. Tay has over 30 years of experience in finance and accounting. Prior to joining our Group, from 2002 to 2013, Mr. Tay held the post of Chief Financial Officer at Beyonics Technology Limited (a company which was listed on the Main Board of the SGX-ST until February 2012). Mr. Tay began his career with Ernst & Young Singapore in 1988 and was an Audit Manager when he left in 1996. From 1996 to 2000, he served as the Group Financial Controller of Electronic Resources Limited (now known as Ingram Micro Asia Limited). Between 2000 and 2002, he held various senior positions in finance and accounting, including Deputy General Manager and Chief Financial Officer of p3.com Pte Ltd (a subsidiary of Pan Pacific Public Company Ltd), Chief Financial Officer at Ezyhealth Asia Pacific Ltd (now known as Wilmar International Ltd), a company listed on the Main Board of the SGX-ST, and Finance Director of Synnex Information Technologies Inc. for its Asia Pacific operations.

Mr. Tay graduated with a Bachelor of Accountancy from the National University of Singapore in 1988. He is a Fellow Chartered Accountant of Singapore with the Institute of Singapore Chartered Accountants.

## **Corporate Social Responsibility**

JUMBO believes that Corporate Social Responsibility ("CSR") is vital to both its business and society. We hold firm to the belief that companies who do well should also strive to do good, which is why we established JUMBO Care, our CSR programme. We are pleased to announce that JUMBO contributed to over 15 activities whilst working with 7 local organisations in 2019. JUMBO will continue to do its part as a corporate citizen and will strive towards strengthening the local community.

In 2019, JUMBO supported activities and initiatives by Nulife and Cheng Hong Welfare Service Society. Nulife aims to provide care and counselling services to the local community, which includes suicide intervention, elderly befriender services and single parent support, while Cheng Hong Welfare Service Society provides eldercare programmes, which includes providing pro bono traditional Chinese medicine services and afterlife memorial services.

JUMBO contributed actively towards the local education scene. Apart from donating to Hwa Chong Junior College, JUMBO also provides bursaries to our employees' children. We believe in providing equal opportunities to all, especially education opportunities to youths.

JUMBO is also a fervent supporter of cultural and heritage programmes in Singapore. Singapore's rich and multicultural heritage has garnered international recognition and plays a key role in building our national, community and personal identities. In line with that spirit, JUMBO supported cultural and heritage activities conducted by Teochew Poit Ip Huay Kwan and Nam Hwa Opera Limited in 2019.

JUMBO believes in good corporate citizenship. In 2019, JUMBO participated in activities held by the Singapore Chinese Chamber of Commerce & Industry, such as the SAF Day Combined Rededication Ceremony and National Day Dinner, thereby strengthening support for the local community by Chinese businesses. JUMBO also donated to Joo Chiat Community Club's 2019 National Day activities and the National Day Heartlands Celebration 2019. In addition, we also donated to the Singapore Badminton Association, in support of local athletes and the nation's efforts towards nurturing future athletes.

## **Sustainability Report**

JUMBO will be publishing its standalone FY2019 Sustainability Report (the "Report") by February, disclosing the sustainability practices and performance of JUMBO from 1st October 2018 to 30th September 2019. The Report covers the listed entity, JUMBO Group Limited, JUMBO Seafood outlet at East Coast Park, as well as its central kitchen operations and all its restaurant outlets directly managed under JUMBO Group of Restaurants Pte Ltd in Singapore.


JUMBO recognises the importance of environmental, social and governance ("ESG") considerations in creating value for our business and our stakeholders. The Report will share information on Jumbo's

sustainability governance structure, stakeholder engagement as well as materiality processes and results. The Report demonstrates Jumbo's commitment to improving its sustainability efforts through disclosing how it measures the performance, manages and monitors key sustainability risks and opportunities, as well as the goals set for the forthcoming year.

In FY2019, JUMBO continued to emphasize on the 4 sustainability focus areas identified in the previous report, namely, focusing

on customers, empowering our people, ensuring good governance, contributing to the community. These 4 pillars complement each other to create positive value for our stakeholders and society at large.

The Report is prepared with reference to the GRI Standards and is aligned with the reporting requirements of SGX Listing Rules 711A and 711B. The Report will be publicly accessible through Jumbo's company website as well as SGX's website.



## **Corporate Governance Report** and Financial Contents

22

**CORPORATE GOVERNANCE REPORT** 

38

**DIRECTORS' STATEMENT** 

41

INDEPENDENT AUDITOR'S REPORT

44

STATEMENTS OF FINANCIAL POSITION

45

CONSOLIDATED STATEMENT OF PROFIT OR LOSS AND OTHER COMPREHENSIVE INCOME

46

STATEMENTS OF CHANGES IN EQUITY

47

CONSOLIDATED STATEMENT OF CASH FLOWS

48

**NOTES TO FINANCIAL STATEMENTS** 

94

STATISTICS OF SHAREHOLDINGS

96

NOTICE OF ANNUAL GENERAL MEETING

99

ADDITIONAL INFORMATION ON DIRECTORS SEEKING RE-ELECTION

**PROXY FORM** 



JUMBO is committed to achieving a high standard of corporate governance, and to complying with the Code of Corporate Governance 2012 (the "Code"). The Company believes that good corporate governance provides the framework for an ethical and accountable corporate environment, which will maximise long-term Shareholders' value and protect the interests of Shareholders. This report describes the Group's main corporate governance practices with specific references to the principles of the Code.

The Company also refers to the disclosure guide ("Disclosure Guide") issued by the Singapore Exchange Securities Trading Limited (the "SGX-ST") in January 2015 and has incorporated answers to the questions set out in the Disclosure Guide in this report.

The Group has complied substantially with the principles and guidelines of the Code. Where there are deviations from the recommendations of the Code, reasons and explanations in relation to the Company's practices are provided, where appropriate.

The new Code of Corporate Governance 2018 was issued on 6 August 2018 (the "Revised Code"), and will only take effect for annual reports covering financial years commencing from 1 January 2019. As such, the Revised Code will not affect the Company's latest financial year ended 30 September 2019, and accordingly, the Group will only make reference to the Code in reviewing and implementing its corporate governance structures and practices.

#### **BOARD MATTERS**

#### The Board's Conduct of Affairs

Principle 1: Every company should be headed by an effective board to lead and control the company. The board is collectively responsible for the long-term success of the company. The board works with management to achieve this objective and management remains accountable to the board.

The principal role of the Board is to:

- set and direct strategic plans and performance objectives of the Group, including considering sustainability issues;
- review the performance of the Company's management ("Management");
- establish a proper risk management system to ensure that key potential risks faced by the Group are properly identified and managed;
- conduct periodic reviews of the Group's internal controls, financial performance, compliance practices and resource allocation;
- approve financial plans, annual budgets and proposals for acquisitions, investments and disposals;
- ensure the Group's compliance with good corporate governance practices;
- approve the nominations of Directors and appointment of key management personnel; and
- set the Group's values and standards, and ensure that obligations to Shareholders and other stakeholders are understood and met.

#### Delegation by the Board

Board Committees, namely the Nominating Committee (the "NC"), the Remuneration Committee (the "RC"), the Audit Committee (the "AC") and the Investment Committee (the "IC"), have been constituted to assist the Board in the discharge of specific responsibilities. The duties, authorities and accountabilities of each committee are set out in their respective written terms of reference. The Board Committees report their activities regularly to the Board and minutes of the Board Committee meetings are also regularly provided to the Board. The effectiveness of each Board Committee is also constantly monitored to ensure their continued relevance. Further information on the roles and responsibilities of the NC, the RC, the AC and the IC are provided below.

#### Board Approval

Matters which specifically require the Board's approval are:

- annual budget;
- corporate strategy and business plans;
- major funding proposals and investments;
- the appointment and remuneration packages of the Directors and the Management;
- the Group's quarterly and full-year financial results announcements;
- annual report and accounts for each financial year;
- material acquisitions and disposals of assets;
- share issuances, interim dividends and other returns to Shareholders; and
- matters involving a conflict of interest for a substantial Shareholder or a Director.

While matters relating to the Group's strategies and policies require the Board's direction and approval, the Management is responsible for the day-to-day operations and administration of the Group.

#### Board and Board Committee Meetings

The schedule of all Board and Board Committee meetings and the annual general meeting ("AGM") for each financial year is planned well in advance, in consultation with the Directors. The Board meets at least 4 times a year at regular intervals and on an ad hoc basis, as and when circumstances require. Tele- and video-conferencing at Board and Board Committee meetings are allowed under the Company's constitution ("Constitution").

The number of Board and Board Committee meetings held for FY2019 as well as the attendance of each Director at these meetings is set out below:

	Board	Meeting	AC N	<b>l</b> leeting	NC Meeting		<b>RC Meeting</b>		IC Meeting	
Director	Held	Attended	Held	Attended	Held	Attended	Held	Attended	Held	Attended
Mr. Tan Cher Liang	4	4	4	4	2	2	1	1	1	1
Mr. Ang Kiam Meng	4	4	4	4*	2	2	1	1*	1	1
Mdm. Tan Yong Chuan, Jacqueline	4	4	4	4*	2	_	1	_	1	_
Mrs. Christina Kong Chwee Huan	4	4	4	4*	2	_	1	_	1	_
Dr. Lim Boh Soon	4	4	4	4	2	2	1	1	1	1
Mr. Richard Tan Kheng Swee	4	4	4	4	2	2	1	1	1	1
Mr. Ron Sim Chye Hock	4	1	4	1*	2	_	1	_	1	_
Ms. Sim Yu Juan Rachel	4	4	4	4*	2	_	1	_	1	_

<sup>\*</sup> Attendance by invitation

#### Board Orientation and Training

A formal letter of appointment is provided to every new Director, setting out his/her duties and obligations. A new Director will attend briefings organised by the Company to familiarise himself/herself with the Group's business, operations, structure and governance practices relating to, *inter alia*, disclosure of interests in the Company's securities, prohibition on dealings in the Company's securities and restrictions on the disclosure of price-sensitive information. For new Directors who do not have prior experience as a director of a public listed company in Singapore, they will also attend training courses organised by the Singapore Institute of Directors or other training institutions in areas such as accounting, legal and industry-specific knowledge, where appropriate, in connection with their duties.

All Directors are also briefed and provided with regular updates in areas such as corporate governance, commercial risks, changes to laws and regulations pertaining to the Group's business and operations, and changes in financial reporting standards, so as to enable them to properly discharge their duties as Board members.

Further, in order to provide the Independent Directors and Non-Executive Director with a better understanding of the Group's business and operations, the Company conducts visits to the Group's headquarters, including its central kitchen and its various F&B outlets. The Directors can also request for further briefings or information on any aspect of the Group's business or operations from the Management.

#### **Board Composition and Guidance**

Principle 2: There should be a strong and independent element on the board, which is able to exercise objective judgment on corporate affairs independently, in particular, from management and 10% shareholders<sup>1</sup>. No individual or small group of individuals should be allowed to dominate the board's decision making.

#### **Board Composition**

Currently, the Board comprises 7 Directors, 3 of whom are independent, which complies with the Code's guideline on the proportion of Independent Directors on the Board. The Board is constituted as follows:

Mr. Tan Cher Liang (Independent Chairman)

Mr. Ang Kiam Meng (Group CEO and Executive Director)

Mdm. Tan Yong Chuan, Jacqueline
Mrs. Christina Kong Chwee Huan
Dr. Lim Boh Soon
Mr. Richard Tan Kheng Swee
Mr. Ron Sim Chye Hock

(Executive Director)
(Executive Director)
(Independent Director)
(Independent Director)

Ms. Sim Yu Juan Rachel (Alternate Director to Mr. Ron Sim Chye Hock)

Ms. Sim Yu Juan Rachel was appointed as Alternate Director to Mr. Ron Sim Chye Hock on 15 February 2019.

As 3 out of 7 members of the Board are Independent Directors, there is a strong independent element on the Board and no individual or small group of individuals dominate the Board's decision-making process. In addition, the Board has an Independent Chairman, Mr. Tan Cher Liang.

Each year, the Board reviews its size and composition, taking into account, *inter alia*, the scope and nature of the Group's business and operations and the benefits of all aspects of diversity, including but not limited to gender, age, educational background and professional experience in order to provide the Board access to an appropriate range and balance of skills, experience and backgrounds. The Board is of the view that the Directors hold core competencies such as accounting, finance and legal expertise, business and management experience, industry knowledge, strategic planning experience and customer-based experience and knowledge.

The Independent Directors and Non-Executive Director contribute accounting and finance knowledge, legal expertise and business management experience to the Group, and provide the Executive Directors and the Management with diverse and objective perspectives on issues considered by the Board. The Independent Directors and Non-Executive Director also aid in developing the Group's strategic process, reviewing the performance of the Management in meeting agreed goals and objectives, and monitoring the reporting of performance and operations as an appropriate check and balance. The Independent Directors and Non-Executive Director meet regularly on their own without the presence of the Executive Directors and the Management and provide feedback to the Group CEO after such meetings.

In addition, the Board places emphasis on ensuring gender representation and diversity. At present, the Board has 2 female Executive Directors, namely Mdm. Tan Yong Chuan, Jacqueline and Mrs. Christina Kong Chwee Huan, and a female Alternate Director, Ms. Sim Yu Juan Rachel.

Hence, the Board believes that its current composition and size provides an appropriate balance of skills, experience, gender and knowledge, which facilitates effective decision-making.

#### Board Independence

The independence of each Director is reviewed by the NC on an annual basis. In determining whether a Director is independent, the NC has considered the guidelines in the Code.

Following its annual review, the Board and the NC are of the view that Mr. Tan Cher Liang, Dr. Lim Boh Soon and Mr. Richard Tan Kheng Swee are independent. The Independent Chairman and Independent Directors do not have any immediate family relationships with the other Directors, the Company, its related corporations, its 10% shareholders<sup>1</sup> and its officers that could interfere, or be reasonably perceived to interfere, with the exercise of their independent business judgment in the best interests of the Company.

The term "10% shareholder" shall refer to a person who has an interest or interests in one or more voting shares in the company and the total votes attached to that share, or those shares, is not less than 10% of the total votes attached to all the voting shares in the company. "Voting shares" exclude treasury shares.

The NC notes that under the Code, the independence of any Director who has served on the Board beyond 9 years from the date of first appointment should be subject to particularly rigorous review.

At present, there are no Independent Directors who has served beyond 9 years since the date of his first appointment.

#### **Chairman and Chief Executive Officer**

Principle 3: There should be a clear division of responsibilities between the leadership of the board and the executives responsible for managing the company 's business. No one individual should represent a considerable concentration of power.

The Company has a separate Chairman and Group CEO.

Mr. Tan Cher Liang is the Independent Chairman. He is responsible for the promotion of high standards of corporate governance and leads the Board to ensure its effectiveness on all aspects of its role. As part of his administrative duties, the Independent Chairman sets the Board meeting agenda in consultation with the senior Management and the company secretary, and ensures that adequate time is available for the discussion of all agenda items and that the Directors receive complete, adequate and timely information. He also encourages constructive relations within the Board and between the Board and the Management and facilitates effective contribution of the Independent Directors and Non-Executive Director. In addition, the Independent Chairman is responsible for ensuring effective communication with Shareholders. He will also take the lead in ensuring compliance with the Code.

Mr. Ang Kiam Meng is the Group CEO and Executive Director. He is responsible for the overall management, operations, strategic planning, and business development of the Group, and ensuring a cohesive working relationship among the Directors and timeliness of information flow between the Board and the Management.

The NC, the RC, the AC and the IC are all chaired by the Independent Directors.

#### **Board Membership**

Principle 4: There should be a formal and transparent process for the appointment and reappointment of directors to the board.

#### Nominating Committee

The NC is chaired by Dr. Lim Boh Soon and comprises Mr. Ang Kiam Meng, Mr. Tan Cher Liang, and Mr. Richard Tan Kheng Swee. A majority of the NC members, including the Chairman of the NC, are Independent Directors.

The NC holds at least 1 meeting in each financial year. The principal role of the NC in accordance with its written terms of reference is as follows:

- reviewing, assessing and recommending the appointment of new Directors and the re-appointment or re-election of Directors, taking into consideration each Director's contribution, performance and ability to commit sufficient time, resources and attention to the affairs of the Group, and each Director's respective commitment(s) outside the Group;
- determining annually, as and when circumstances require, whether or not a Director is independent;
- developing a process for evaluating the effectiveness of the Board as a whole and its committees, and for assessing the contribution of each Director to the effectiveness of the Board;
- reviewing the Board structure, size and composition having regard to the scope and nature of the operations, the requirements of the business, the diversity of skills, experience, gender, knowledge of the Group and core competencies of the Directors as a group, so as to ensure that the Board is able to function competently and efficiently;
- reviewing succession plans for the Directors, in particular, the Group CEO and the Independent Chairman;
- recommending to the Board the induction training programmes for new Directors and reviewing the training and professional development programmes for the Board; and
- determining and recommending to the Board the maximum number of listed company board representations which any Director may hold and disclosing this in the annual report.

The date of first appointment and date of last re-election of each Director is set out below. For the profiles of the Directors, please refer to the section entitled "Board of Directors and Key Management" of this annual report. In addition, information on each Director's shareholding in the Company, if any, is set out in the section entitled "Directors' Statement" of this annual report.

Name of Director	Date of first appointment	Date of last re-election			
Mr. Tan Cher Liang	22 October 2015	31 January 2019			
Mr. Ang Kiam Meng	4 February 2015	26 January 2017			
Mdm. Tan Yong Chuan, Jacqueline	4 February 2015	29 January 2018			
Mrs. Christina Kong Chwee Huan	22 October 2015	31 January 2019			
Dr. Lim Boh Soon	22 October 2015	29 January 2018			
Mr. Richard Tan Kheng Swee	22 October 2015	31 January 2019			
Mr. Ron Sim Chye Hock	12 May 2017	29 January 2018			
Ms. Sim Yu Juan Rachel	15 February 2019	_			

Mr. Ang Kiam Meng, Mdm. Tan Yong Chuan, Jacqueline, and Mrs. Christina Kong Chwee Huan do not have any other public listed company board representations or other principal commitments.

Mr. Tan Cher Liang is an independent non-executive chairman of Vibrant Group Limited, and an independent director of Kingsmen Creatives Limited, Wilton Resources Corporation Limited and Ezra Holdings Limited, which are public listed companies. Mr. Tan Cher Liang is also a Trustee of Kwan Im Thong Hood Cho Temple and a Director of D S Lee Foundation, EtonHouse Community Fund Ltd and Children's Charities Association.

Dr. Lim Boh Soon is an independent director of Tomi Environmental Solutions Inc and a director of Arise Asset Management Pte Ltd. In the preceding 3 years, he was an independent director of CSE Global Limited and AcrossAsia Limited; all of which are public listed companies. Dr. Lim was also an independent director of OUE Commercial REIT Management Pte Ltd, the manager of OUE Commercial Real Estate Investment Trust, which is publicly listed.

Mr. Richard Tan Kheng Swee is a partner of RHTLaw Taylor Wessing LLP, a Singapore law firm. He is also an independent director of Sysma Holdings Limited which is a public listed company. In the preceding 3 years, he was independent director of Mirach Energy Limited and 8Telecom International Holdings Co. Ltd; both of which are public listed companies.

Mr. Ron Sim Chye Hock is the chairman and chief executive officer of V3 Group Limited, a brand creator and developer and an Asian luxury group in the lifestyle and wellness markets. He is also the vice chairman, non-executive director of Perennial Real Estate Holdings Limited which is a public listed company.

Ms. Sim Yu Juan Rachel was appointed as Alternate Director to Mr. Ron Sim Chye Hock on 15 February 2019. She does not have any other public listed company board representation.

#### Directors' Commitments

The NC considers whether each Director is able to and has been adequately carrying out his duties as a Director of the Company, taking into consideration, *inter alia*, the Director's number of public listed company board representations and other principal commitments<sup>2</sup>. In addition, the NC will also take into consideration, *inter alia*, a qualitative assessment of each Director's contributions as well as any other relevant time commitments.

The Board noted that none of the Directors has directorships in more than 5 public listed companies and is of the view that at present, it would not be meaningful to define the maximum number of public listed company directorships which any Director may hold, and has instead tasked the NC to review if a Director with multiple board representations is devoting sufficient time and attention to the affairs of the Group. The NC is satisfied that sufficient time and attention is being given by each of the Directors to the affairs of the Group, notwithstanding that some of the Directors have multiple board representations.

The term "principal commitments" includes all commitments which involve significant time commitment such as full-time occupation, consultancy work, committee work, non-listed company board representations and directorships and involvement in non-profit organisations.

#### Process for Nomination and Selection of New Directors

The Company adopts a comprehensive and detailed process in the selection of new Directors. Candidates will be first sourced through an extensive network of contacts and selected based on, *inter alia*, the needs of the Group and the relevant expertise required. When necessary, the NC may seek the help of external consultant(s) in the search process. In selecting suitable candidates, the Board, in consultation with the NC, will consider the Group's strategic goals, business direction and needs. The Board will also consider gender diversity requirements in seeking any new appointment to the Board. The NC will conduct interviews with the candidates, and nominate the candidate deemed most suitable for appointment to the Board.

#### Process for Re-nomination and Re-election of Directors

In recommending a Director for re-election to the Board, the NC considers, *inter alia*, his/her performance and contributions to the Board (including attendance and participation at meetings, and time and effort accorded to the Group's business and affairs). All Directors submit themselves for re-nomination and re-election at regular intervals in accordance to the Constitution. Pursuant to Regulation 89 of the Constitution, one-third of the Board are to retire from office by rotation and be subject to re-election at the AGM. In addition, Regulation 88 of the Constitution provides that a newly appointed Director must retire and submit himself/herself for re-election at the next AGM following his/her appointment. Thereafter, he/she is subject to be re-elected by rotation in accordance to the Constitution.

Each member of the NC shall abstain from voting on any resolutions in respect of his re-nomination and re-election.

The NC has reviewed and recommended the re-nomination and re-election of Mr. Ang Kiam Meng, Dr. Lim Boh Soon and Mr. Ron Sim Chye Hock who will be retiring as Directors at the forthcoming AGM. Mr. Ang Kiam Meng, Dr. Lim Boh Soon and Mr. Ron Sim Chye Hock will be retiring pursuant to Regulation 89 of the Constitution. Save for Mr. Ron Sim Chye Hock, the Directors have offered themselves for re-election. The Board has accepted the recommendations of the NC. Mr. Ron Sim Chye Hock will not be seeking re-election and will retire as Director on 17 January 2020 at the close of the Company's AGM, and will cease to be a Non-Executive Director of the Company.

#### **Board Performance**

Principle 5: There should be a formal annual assessment of the effectiveness of the board as a whole and its board committees and the contribution by each director to the effectiveness of the board.

#### **Board Evaluation Process**

The NC assesses and discusses the performance of the Board as a whole and its Board Committees on an annual basis. Each Director completes a confidential questionnaire, and the responses are presented to the NC for review, following which the NC will recommend to the Board key areas for improvement and follow-up actions. No external facilitator has been engaged.

Each Director will evaluate the performance of the Board taking into account a set of performance criteria which includes, *inter alia*, Board composition and size, Shareholders' access to information, Board processes, Board effectiveness, Board standards of conduct and financial performance indicators. The Board is of the view that this set of performance criteria allows for appropriate comparison and addresses how the Directors have enhanced long-term Shareholders' value. For FY2019, the NC is of the view that the Board has fared well against the performance criteria and objectives and the NC is satisfied with the performance of the Board.

#### **Individual Director Evaluation**

The NC will assess each Director's contribution to the effectiveness of the Board. In evaluating the contribution by each Director, various factors will be taken into consideration, including individual performance of principal functions and fiduciary duties, attendance and participation in meetings and commitment of time to Director's duties. The NC will also consider other contributions by a Director such as providing objective perspectives on issues, facilitating business opportunities and strategic relationships, and the Director's accessibility to the Management outside of formal Board and/or Board Committee meetings. The performance of each Director will be taken into account in re-election.

#### **Access to Information**

Principle 6: In order to fulfil their responsibilities, directors should be provided with complete, adequate and timely information prior to board meetings and on an on-going basis so as to enable them to make informed decisions to discharge their duties and responsibilities.

The Company makes available to all Directors the Group's quarterly management accounts and other financial statements, budgets and forecasts, together with other relevant information. In addition, the Management will inform and/or update the Board of any significant issues and/or matters on a timely basis. The Directors can also seek detailed information from the Management regarding, *inter alia*, the Group's management accounts, where necessary. Detailed Board papers are provided to the Directors before the scheduled meetings so as to enable them to make informed decisions. In respect of budgets, any material variance between the projections and actual results is reviewed by the Board, with the Management providing explanations and further details as required.

At each quarterly Board meeting, the Executive Directors and the Management brief the Independent Directors and Non-Executive Director on the progress of the Group's business, finances and risks. The Independent Directors and Non-Executive Director are also briefed on key developments in the F&B industry both locally and overseas, where appropriate.

The Directors have also been provided with the contact details of the Management and the company secretary to facilitate separate and independent access. The company secretary or his/her representative(s) attends all Board and Board Committee meetings. Together with the Management, the company secretary is responsible for ensuring that appropriate Board procedures are followed and that the requirements of the Companies Act, Chapter 50 of Singapore and the provisions in the Listing Manual Section B: Rules of Catalist of the SGX-ST (the "Catalist Rules") are complied with. The appointment and removal of the company secretary is subject to the Board's approval as a whole.

The Directors may, in furtherance of their duties, take independent professional advice, if necessary, at the Company's expense.

#### **REMUNERATION MATTERS**

#### **Procedures for Developing Remuneration Policies**

Principle 7: There should be a formal and transparent procedure for developing policy on executive remuneration and for fixing the remuneration packages of individual directors. No director should be involved in deciding his own remuneration.

#### Level and Mix of Remuneration

Principle 8: The level and structure of remuneration should be aligned with the long-term interest and risk policies of the company, and should be appropriate to attract, retain and motivate (a) the directors to provide good stewardship of the company, and (b) key management personnel to successfully manage the company. However, companies should avoid paying more than is necessary for this purpose.

#### **Disclosure on Remuneration**

Principle 9: Every company should provide clear disclosure of its remuneration policies, level and mix of remuneration, and the procedure for setting remuneration. It should provide disclosure in relation to its remuneration policies to enable investors to understand the link between remuneration paid to directors and key management personnel, and performance.

#### Remuneration Committee

The RC is chaired by Mr. Richard Tan Kheng Swee and comprises Mr. Tan Cher Liang and Dr. Lim Boh Soon. All the RC members, including the Chairman, are Independent Directors. The RC holds at least 1 meeting in each financial year. The principal role of the RC, in accordance with its written terms of reference, is as follows:

 recommending to the Board a framework of remuneration for the Directors and key management personnel, and determine specific remuneration packages for each Executive Director;

- reviewing the remuneration of the employees related to the Directors and substantial Shareholders who hold managerial positions;
- reviewing and approving any bonuses, pay increments and/or promotions for the related employees who hold managerial positions;
- setting the remuneration guidelines and policies of the Group; and
- administering the Jumbo employee share option scheme (the "Share Option Scheme") and the Jumbo performance share plan (the "Performance Share Plan"). Details of the Share Option Scheme and the Performance Share Plan are contained in the Company's offer document dated 28 October 2015 ("Offer Document").

The Board considers that the members of the RC, who each have many years of experience in senior management positions and/or on the boards of various listed companies, collectively have strong management experience and expertise on remuneration issues. If necessary, the RC may seek expert advice inside and/or outside the Company on the remuneration of all Directors and the Management. For FY2019, the RC did not engage any remuneration consultants.

#### Procedures for Setting Remuneration

The Company has implemented formal and transparent procedures and policies in relation to executive remuneration and for determining the remuneration packages of individual Directors. The RC reviews and recommends to the Board a general framework of remuneration and specific remuneration packages for the Board and key management personnel, covering all aspects of remuneration including Directors' fees, salaries, allowances, bonuses, options, share-based incentives and awards, and benefits-in-kind. The RC's recommendations are submitted for endorsement by the entire Board. Each RC member does not participate in discussions, and abstains from decision-making, in relation to any remuneration, compensation, options or any form of benefits to be granted to him. No Director is involved in deciding his/her own remuneration.

The RC also reviews the Company's obligations, if any, arising in the event of termination of the Executive Directors' and/ or key management personnel's contracts of service, to ensure that the termination clauses of such contracts of service are fair and reasonable. Currently, save as required for compliance with the applicable laws of Singapore and the PRC, the Group has not set aside any amounts to provide for pension, retirement or similar benefits for the Group's employees.

#### Remuneration Policies

In order to maximise Shareholders' value and promote the long-term success of the Group, the Company seeks to attract, retain and motivate the Management and employees by offering competitive remuneration packages. The remuneration of the Management and employees is set based on, *inter alia*, each individual's scope of responsibilities, prevailing market conditions, and comparable industry benchmarks. The Company rewards the Management and employees based on achievement of individual performance objectives using indicators such as competencies, key result areas, performance ratings and the Group's financial performance. The Board is of the view that performance-based remuneration will motivate the Management and employees to achieve superior performance and promote the long-term growth of the Group.

Under the terms of the service agreements entered into with the Executive Directors, the Company is entitled to reclaim, in full or in part, any incentive bonus paid to the Executive Director, under circumstances of (i) misstatement of financial results, or (ii) misconduct of the Executive Director, resulting, directly or indirectly, in financial loss to the Company, as may be determined by the Board in its absolute discretion.

#### Executive Directors and Key Management's Remuneration

Each of the Executive Directors and key management personnel is entitled to, *inter alia*, a base salary and performance-related incentives linked to the financial performance of the Group and the individual's performance, which is assessed based on the respective key performance indicators allocated to them. The Executive Directors do not receive Directors' fees from the Company.

Each of the Executive Directors has entered into a service agreement with the Company, which takes effect upon the date of admission of the Company to Catalist. Under the terms of their service agreements, each of the Executive Directors is entitled to an incentive bonus based on, *inter alia*, the financial performance of the Group and his/her individual performance for that year. The terms of the Executive Directors' service agreements and their remuneration packages are subject to review by the RC. There are no excessive or onerous removal clauses in these service agreements. Further details of the service agreements with the Executive Directors are set out in the Company's Offer Document.

The following performance conditions have been selected to motivate the Executive Directors and key management personnel to work in alignment with the interests of all stakeholders:

Performance Conditions	Performance Criteria					
Qualitative	(a) Leadership					
	(b) People development					
	(c) Commitment					
	(d) Teamwork					
	(e) Current market and industry practices					
Quantitative	(a) Profit before tax					
	(a) Relative financial performance of the Group to its industry competitors					

For FY2019, the RC is of the view that the performance conditions were met by each of the Executive Directors and the key management personnel.

#### Independent Directors' and Non-Executive Director's Remuneration

The Independent Directors and Non-Executive Director have not entered into service agreements with the Company. Each Independent Director or Non-Executive Director receives a basic fee for serving on the Board. The fees are determined by the Board, taking into account the effort, time spent and responsibilities of the Independent Director or Non-Executive Director, and subject to approval of Shareholders at each AGM. The Board believes that the Independent Directors and Non-Executive Director have not been over-compensated to the extent that their independence is compromised.

#### Level and Mix of Remuneration

Details of the remuneration of the Directors and the Company's key management personnel for FY2019 are set out below:

#### (a) Directors

			Bonus/		Stock	Share	T	otal
Name of Director	Fees	Salary	Incentives	Benefits	Option	Award	Remu	neration
	%	%	%	%	%	%	%	Band (1)
<b>Executive Directors</b>								
Mr. Ang Kiam Meng	_	43	55	2	_	_	100	III
Mdm. Tan Yong Chuan, Jacqueline	_	52	39	9	_	_	100	II
Mrs. Christina Kong Chwee Huan	_	43	46	11	_	_	100	II
Independent Directors								
Mr. Tan Cher Liang	100	_	_	_	_	_	100	1
Dr. Lim Boh Soon	100	_	_	_	_	_	100	1
Mr. Richard Tan Kheng Swee	100	_	_	_	_	_	100	1
Non-Executive Director								
Mr. Ron Sim Chye Hock	100	_	_	_	_	_	100	I
Ms. Sim Yu Juan Rachel (2)	_	_	_	_	_	_	_	_

#### Note:

- (1) Band I: Remuneration of between \$0 and \$250,000 per annum
  Band II: Remuneration of between \$500,001 and \$750,000 per annum
  Band III: Remuneration of between \$1,000,001 and \$1,250,000 per annum
- (2) Ms. Sim Yu Juan Rachel is the Alternate Director to Mr. Ron Sim Chye Hock. She was not paid any directors' fee.

The Company has disclosed each Director's remuneration in bands of \$250,000 and provided a further detailed breakdown of the remuneration in percentage terms into fixed salary, variable or performance-related incentives/bonuses, benefits-in-kind, share-based incentives and awards. The Company is of the view that this is sufficient to provide Shareholders insight into the level of compensation of the Directors and the links between the Directors' remuneration and their performance. Further details regarding the remuneration of each Director are deemed, in light of the sensitivities of remuneration in a small and medium size enterprise environment, not to be in the best interests of the Company. Save as disclosed above, no other long-term incentives and no termination, retirement or post-employment benefits have been granted to the Directors or the Group CEO.

#### (b) Key Management Personnel

		Bonus/			Stock	Share	Total
Name of Key Management Personnel(1)	Fees	Salary	Incentives Benefits		Option Award Re		Remuneration
	%	%	%	%	%	%	%
Between \$250,001 and \$500,000 per annu	um						
Mr. Tay Peng Huat	_	56	35	9	_	_	100

#### Note:

(1) The Company only has 1 key management personnel who is not a Director or the Group CEO

The Company has disclosed its key management personnel's remuneration in bands of \$250,000 as well as a breakdown (in percentage terms) into fixed salary, variable or performance-related incentives/bonuses, benefits-in-kind, share-based incentives and awards. Save as disclosed above, there are no other long-term incentives and no termination, retirement or post-employment benefits granted to the key management personnel.

As the Company only has 1 key management personnel who is not a Director or the Group CEO, it is not in the best interests of the Company to disclose the aggregate remuneration paid to the top 5 key management personnel.

During FY2019, the following employees of the Group are immediate family members of a Director or the Group CEO:

Name of employees who are immediate family members	Relationship with the Directors or the Group CEO	Remuneration Band (1)
Mr. Ang Hon Nam	Father of Mr. Ang Kiam Meng and Mrs. Christina Kong Chwee Huan	II
Mr. Ang Kiam Lian	Brother of Mr. Ang Kiam Meng and Mrs. Christina Kong Chwee Huan	II
Mdm. Wendy Ang Chui Yong	Sister of Mr. Ang Kiam Meng and Mrs. Christina Kong Chwee Huan	II
Ms. Angie Ang Yun-Lin	Daughter of Mr. Ang Kiam Meng and Mdm. Tan Yong Chuan, Jacqueline	I
Ms. Ashley Ang Yun-Xuan	Daughter of Mr. Ang Kiam Meng and Mdm. Tan Yong Chuan, Jacqueline	I
Ms. Jewel Ang Yun-Ru	Daughter of Mr. Ang Kiam Meng and Mdm. Tan Yong Chuan, Jacqueline	I

#### Note:

(1) Band I: Remuneration of between \$50,001 and \$100,000 per annum Band II: Remuneration of between \$200,001 and \$250,000 per annum

Save as disclosed above, there are no other employees who are related to the Directors or the Group CEO, and whose remuneration exceeds \$50,000.

#### Employee Share Scheme(s)

The Company has adopted the Share Option Scheme and the Performance Share Plan. The Share Option Scheme and the Performance Share Plan will provide eligible participants with an opportunity to participate in the equity of the Company and to motivate them towards better performance through increased dedication and loyalty. The Share Option Scheme and the Performance Share Plan, which form an integral part and important component of the employee compensation plan, are designed to primarily reward and retain Directors and employees whose services are vital to the Group's well-being and success. As at the date of this annual report, no options have been granted under the Share Option Scheme since its commencement. Information on awards that have been granted under the Performance Share Plan is disclosed in the section entitled "Directors' Statement" and Note 21 in the notes to the financial statements of this annual report. No options or awards were granted to a parent company and its subsidiaries.

Further details of the Share Option Scheme and the Performance Share Plan are set out in the Company's Offer Document.

#### **ACCOUNTABILITY AND AUDIT**

#### **Accountability**

Principle 10: The board should present a balanced and understandable assessment of the company's performance, position and prospects.

In line with the Company's disclosure obligations under the Catalist Rules, the Board's policy is that Shareholders shall be informed of all major developments relating to the Group. Information is communicated to Shareholders on a timely basis through SGXNET and, if relevant, the press releases. The Board also provides Shareholders with a detailed explanation of the Group's financial performance, financial position and prospects on a quarterly basis.

The Management makes available to all Directors, the management accounts and other financial statements, together with all other relevant information of the Group's financial performance, financial position and prospects on a quarterly basis and as and when the Directors may require from time to time.

The Company Secretary ensures that the Board procedures are observed and the Company's Constitution as well as the relevant rules and regulations are complied with. All announcements and press releases are reviewed by the Company's Sponsor prior to their release on the SGXNET.

#### **Risk Management and Internal Controls**

Principle 11: The board is responsible for the governance of risk. The board should ensure that management maintains a sound system of risk management and internal controls to safeguard shareholders' interests and the company's assets, and should determine the nature and extent of the significant risks which the board is willing to take in achieving its strategic objectives.

The Board, with the assistance of the AC, has oversight of the Group's risk management framework and policies, including reviewing the Group's business and operational activities to identify areas of significant business risks, and recommending to the Board the appropriate strategy and resources required for managing risks that are consistent with the Group's risk appetite.

The Group has put in place appropriate risk management processes to evaluate the operating, investment and financial risks of the Group. The Management regularly reviews the Group's business and operational activities to identify areas of significant business risks as well as appropriate measures to control and mitigate these risks within the Group's policies and strategies. The Management reviews all significant control policies and procedures and highlights all significant matters to the Board and the AC.

The Board reviews the adequacy and effectiveness of the Group's risk management systems and internal controls framework, including financial, operational, compliance and information technology controls.

Material transactions are also subject to risk analysis by the AC and the Management, and measures to safeguard against significant risks are established prior to undertaking new projects. The AC, together with the Management, will continue to enhance and improve the existing risk management and internal control systems.

The internal and external auditors also assist in the risk management process by identifying certain areas of concern that are uncovered through financial/audit checks. The key risks facing the Group have been identified and appropriate measures are in place to mitigate such risks.

For FY2019, the Board has received assurance from the Group CEO and Executive Director, and the Chief Financial Officer that the financial records have been properly maintained, the financial statements give a true and fair view of the Group's operations and finances, and the Group's risk management and internal control systems are effective.

Based on the internal controls (including financial, operational, compliance and information technology controls) and risk management systems established and maintained by the Group, work performed by the internal and external auditors, information provided to the AC and the Board and reviews performed by the AC and the Board at least annually, the Board, with the concurrence of the AC, is of the opinion that for FY2019 the Group's internal controls, addressing financial, operational, compliance and information technology controls as well as risk management systems are adequate and effective.

The system of internal controls and risk management established by the Group provides reasonable, but not absolute, assurance that the Group will not be adversely affected by any event that can be reasonably foreseen as it strives to achieve its business objectives. The Board also notes that no system of internal controls and risk management can provide absolute assurance in this regard, or absolute assurance against the occurrence of material errors, poor judgment in decision-making, human error, losses, fraud or other irregularities.

#### **Audit Committee**

Principle 12: The board should establish an audit committee with written terms of reference which clearly set out its authority and duties.

The AC is chaired by Mr. Tan Cher Liang and comprises Dr. Lim Boh Soon and Mr. Richard Tan Kheng Swee. All the AC members, including the Chairman, are Independent Directors.

The members of the AC are appropriately qualified and possess the relevant accounting or related financial management expertise or experience to discharge their duties. The AC Chairman, Mr. Tan Cher Liang, is a qualified financial professional registered with the Association of Chartered Certified Accountants of the United Kingdom while Dr. Lim Boh Soon has over 25 years of experience in the banking and finance industry in Asia.

The AC holds at least 4 meetings in each financial year. The principal role of the AC in accordance with its written terms of reference is as follows:

- reviewing with the internal and external auditors, the audit plans, scope of work, their evaluation of the Group's system of internal controls, audit reports, their letter(s) to the Management and the Management's responses and the results of the audits compiled by the internal and external auditors, and reviewing at regular intervals with the Management the implementation by the Group of the internal control recommendations made by the internal and external auditors;
- reviewing the periodic consolidated financial statements and any formal announcements relating to the Group's
  financial performance before submission to the Board for approval, focusing in particular on changes in accounting
  policies and practices, major risk areas, significant adjustments resulting from the audit, compliance with accounting
  standards, compliance with the Catalist Rules and any other relevant statutory or regulatory requirements, concerns
  and issues arising from the audits including any matters which the auditors may wish to discuss in the absence of
  the Management, where necessary;
- reviewing the effectiveness and adequacy of the Group's risk management and internal controls systems, including financial, operational, compliance and information technology controls, discussing issues and concerns, if any, arising from the internal audits and reporting to the Board at least annually in connection therewith;
- reviewing and discussing with the external and/or internal auditors any suspected fraud, irregularity or infringement of any relevant laws, rules and regulations, which has or is likely to have a material impact on the Group's operating results or financial position and the Management's response;
- reviewing the adequacy and effectiveness of the Group's internal audit function;
- reviewing the assistance given by the Management to the internal and external auditors;
- reviewing the independence and objectivity of the internal and/or external auditors at least annually, considering
  the appointment or re-appointment of the internal and external auditors and matters relating to the resignation or
  dismissal of the auditors, and approving the remuneration and terms of engagement of the internal and external
  auditors;

- reviewing interested person transactions (if any) falling within the scope of the Catalist Rules;
- reviewing the procedures by which employees of the Group and any other persons may, in confidence, report to the Chairman of the AC regarding possible improprieties in matters of financial reporting or other matters and ensuring that there are arrangements in place for independent investigation and follow-up actions thereto;
- undertaking such other reviews and projects as may be requested by the Board, and reporting to the Board its findings from time to time on matters requiring the attention of the AC; and
- generally undertaking such other functions and duties as may be required by statute or the Catalist Rules, or by such amendments as may be made thereto from time to time.

The AC considered the report from the external auditors, including their findings on the significant risks and audit focus areas. Significant matters that were discussed with the Management and the external auditors have been included as Key Audit Matters ("KAM") in the audit report for FY2019 on page 41 of this annual report.

In assessing the KAM, the AC took into consideration the approach and methodology applied as well as the reasonableness of the estimates and key assumptions used. The AC concluded that the Management's accounting treatment and estimates in the KAM were appropriate.

In addition, the AC is tasked to commission independent investigations of any suspected fraud or irregularity, which has or is likely to have a material impact on the Group's operating results or financial position, and to review the findings of such investigations. The AC has reasonable resources to enable it to discharge its responsibilities properly. It has full access to, and the co-operation of, the Management and full discretion to invite any Director or key executive to attend its meetings.

The AC also meets with the internal auditors and external auditors without the Management, at least annually and whenever necessary to review the adequacy of audit arrangements, with emphasis on the scope and quality of audit and the independence and objectivity of the auditors.

The external auditors provides regular updates and briefings to the AC on changes to accounting standards and other financial issues to enable the AC to keep abreast of such changes and its corresponding impact on the financial statements.

No former partner or director of the Company's current auditing firm or auditing corporation is a member of the AC.

#### **External Auditors**

The AC undertook a review of the independence and objectivity of the external auditors through discussions with the external auditors as well as reviewing the non-audit fees paid to them. The AC received an audit report from the external auditors setting out the non-audit services provided and the fees charged for FY2019. A breakdown of the audit and non-audit fees paid to the Company's auditors is disclosed on page 89 of this annual report. The non-audit fees paid to the Company's auditors were in relation to tax services and other assurance services.

Having undertaken a review of the non-audit services provided during the year, the AC remains confident that the objectivity and independence of the external auditors are not in any way impaired by reason of the non-audit services which they provide to the Group. Moreover, the AC is satisfied that these services were provided efficiently by the external auditors as a result of their existing knowledge of the business.

The Company has complied with Rules 712 and 715 of the Catalist Rules in the appointment of its external auditors.

#### Whistle-blowing Policy

The Company has implemented a whistle-blowing policy, which provides the Group's employees and any other persons with well-defined and accessible channels through which they may, in confidence, raise concerns about possible improprieties in matters of financial reporting or other matters. Whistle-blowing concerns may be reported in person or in writing via electronic mail.

The Group is committed to a high standard of ethical conduct and adopts a zero tolerance approach to fraud. The Group will treat all information received confidentially and protect the identity and the interest of all whistle-blowers. Anonymous disclosures will be accepted and anonymity honoured.

### **Corporate Governance Report**

The AC reviews such policy to ensure that arrangements are in place for independent investigation of such matters and for appropriate follow-up action.

No whistle-blowing concerns were reported for FY2019.

#### **Internal Audit**

Principle 13: The Company should establish an effective internal audit function that is adequately resourced and independent of the activities it audits.

The Company has engaged KPMG Services Pte. Ltd. ("KPMG") as its internal auditors. KPMG has confirmed that it is a certified public accounting firm and a member of the Institute of Internal Auditors ("IIA"). In performing the internal audit, KPMG applied the Standards for the Professional Practice of Internal Auditing set by IIA.

The Board recognises that it is responsible for maintaining a sound system of internal controls to safeguard Shareholders' investments and the Group's business and assets. The AC approves the hiring, removal, evaluation and compensation of the internal auditors. The internal auditors reports directly to the Chairman of the AC on audit matters and to the Management on administrative matters, and has full access to the documents, records, properties and personnel (including the AC) of the Group. The audit plan is submitted to the AC for approval prior to commencement of the internal audit.

The AC reviews the adequacy and effectiveness of the internal audit function at least annually to, *inter alia*, ensure that (i) the internal audit function is adequately resourced and has appropriate standing within the Group; (ii) the majority of the identified risks are audited by cycle; (iii) the recommendations of the internal auditors are properly implemented; and (iv) the effectiveness and independence of the internal auditors.

#### SHAREHOLDER RIGHTS AND RESPONSIBILITIES

### **Shareholder Rights**

Principle 14: Companies should treat all shareholders fairly and equitably, and should recognise, protect and facilitate the exercise of shareholders' rights, and continually review and update such governance arrangements.

### **Communication with Shareholders**

Principle 15: Companies should actively engage their shareholders and put in place an investor relations policy to promote regular, effective and fair communication with shareholders.

#### **Conduct of Shareholder Meetings**

Principle 16: Companies should encourage greater shareholder participation at general meetings of shareholders, and allow shareholders the opportunity to communicate their views on various matters affecting the company.

The Board is mindful of the obligation to provide regular, effective and fair communication with Shareholders. Information is communicated to Shareholders on a timely basis. The Company does not practise selective disclosure. Information will be publicly released via SGXNET and/or the Company's corporate website before the Company meets with any group of investors or analysts. The Group's financial results and annual reports are announced or issued within the period specified under the Catalist Rules, and are also made available to the public via the Company's website.

The Board welcomes the views of Shareholders on matters affecting the Group, whether at Shareholders' meetings or on an ad-hoc basis. The Board will also engage in investor relation activities to allow the Company to engage Shareholders as and when it deems necessary and appropriate.

Shareholders are informed of Shareholders' meetings through notices published in the newspapers, reports and/or circulars provided to all Shareholders. Each item of special business included in the notices of Shareholders' meetings is accompanied, where appropriate, by an explanation for the proposed resolution. Separate resolutions are proposed for substantially separate issues at Shareholders' meetings for approval. "Bundling" of resolutions are done only where the resolutions are interdependent and linked so as to form one significant proposal and only where there are reasons and material implications involved. Shareholders in attendance at the meeting are informed of the rules of the general meeting, including voting procedures that govern the general meeting. All resolutions are to be voted by poll, following which the detailed results showing, *inter alia*, the number of votes cast for and against each resolution and the respective percentages will be announced.

### **Corporate Governance Report**

The Independent Chairman, the Group CEO and chairpersons of the AC, the NC, the RC and the IC will be available at Shareholders' meetings to answer queries. The external auditors will also be present at the AGM to assist the Directors in addressing any relevant queries by Shareholders regarding the conduct of audit and the preparation and content of the auditors' report. The AGM is the principal forum for dialogue with Shareholders.

The Company's investor relations team is led by the Chief Financial Officer who is responsible for integrating finance, accounting, corporate communications and legal compliance to enable effective communication between the Company and investors. The Company holds briefings to present its financial results for the media and analysts, when requested. Outside of the financial announcement periods, when necessary and appropriate, the Management will meet investors and analysts who wish to seek a better understanding of the Group's business and operations. This also enables the Company to solicit feedback from the investment community on a range of strategic and topical issues which provide valuable insights to the Company on investors' views. When opportunities arise, the Company conducts media interviews to give its Shareholders and the public a better perspective of the Group's business, operations and prospects.

Shareholders (other than a shareholder who is a relevant intermediary) may appoint 1 or 2 proxies to attend and vote at general meetings of the Company on their behalf. A Shareholder who is a relevant intermediary may appoint more than 2 proxies to attend and vote at the general meetings of the Company. Voting in absentia, including voting by mail, electronic mail or facsimile, may only be possible following careful study to ensure the integrity of the information and authentication of the identity of the member through the web is not compromised and is also subject to legislative amendment to recognise electronic voting.

The minutes of general meetings, which include substantial and relevant questions and comments from Shareholders and responses from the Board and the Management, are available to Shareholders upon written request.

The Company currently does not have a fixed dividend policy. The Board has proposed, for Shareholders' approval, a tax exempt (one-tier) final cash dividend of 0.7 cents. Including an interim dividend of 0.5 cents, this will bring the full year dividends to 1.2 cents per share. This will amount to approximately 66% of the Group's profit attributable to owners of the Company in FY2019. Any declaration and payment of dividends in the future will depend on, *inter alia*, the Group's operating results, financial conditions, cash flows, expected future earnings, capital expenditure programme(s) and investment plans, the terms of the borrowing arrangements (if any) and other factors deemed relevant by the Directors. There can be no assurance that dividends will be paid in the future or of the amount or timing of any dividends that will be paid in the future.

### **INVESTMENT COMMITTEE**

The IC is chaired by Dr. Lim Boh Soon and comprises Mr. Tan Cher Liang, Mr. Richard Tan Kheng Swee and Mr. Ang Kiam Meng. Save for Mr. Ang Kiam Meng, who is the Group CEO and Executive Director, the rest of the IC are Independent Directors. The principle role of the IC is to set overall investment guidelines for the Group and to assess, review and recommend investment opportunities. The IC held 1 meeting in FY2019.

#### **DEALINGS IN SECURITIES**

(Rule 1204(19) of the Catalist Rules)

The Company has adopted an internal compliance code on dealings in the Company's securities, pursuant to Rule 1204(19) of the Catalist Rules, which all Directors and officers of the Group have been notified of. The Company and all Directors and officers of the Group are prohibited from dealing in the Company's securities during the period commencing 2 weeks before the announcement of the Group's quarterly financial results, and the period commencing 1 month before the announcement of its full-year financial results.

All Directors and officers of the Group are expected to observe insider trading laws at all times. In particular, they are aware that dealing in the Company's securities, when they are in possession of unpublished material price-sensitive information in relation to those securities, is an offence. The Directors and officers of the Group are also discouraged from dealing in the Company's securities on short-term considerations.

### **Corporate Governance Report**

#### INTERESTED PERSON TRANSACTIONS

(Rules 907 and 1204(17) of the Catalist Rules)

The Group has adopted an internal policy in respect of any transaction with an interested party within the definition set out in Chapter 9 of the Catalist Rules and has in place procedures for review and approval of all interested person transactions. In the event that a potential conflict of interest arises, the Director concerned will not participate in discussions, abstain from decision-making, and refrain from exercising any influence over other members of the Board.

The Group does not have a general mandate for interested person transactions. There were no interested person transactions of \$100,000 or more in FY2019.

The Company has established procedures to ensure that all transactions with interested persons are reported in a timely manner to the AC and the transactions will not be prejudicial to the interest of the Group and its minority Shareholders. To ensure compliance with Chapter 9 of the Catalist Rules, the Board and the AC review, on a quarterly basis, interested person transactions entered into by the Group (if any).

### **MATERIAL CONTRACTS**

(Rule 1204(8) of the Catalist Rules)

Save for the service agreements between the Company and the Executive Directors, disclosures in the section entitled "Directors' Statement" of this annual report and the Financial Statements of the Group, there were no other material contracts of the Company and its subsidiaries involving the interests of the Group CEO, any Director or controlling Shareholder which is either subsisting at the end of FY2019 or, if not then subsisting, entered into since the end of FY2018.

#### **NON-SPONSOR FEES**

(Rule 1204(21) of the Catalist Rules)

There were no non-sponsor fees paid to the Company's sponsor, United Overseas Bank Limited, in FY2019.

### **USE OF PROCEEDS FROM INITIAL PUBLIC OFFERING**

(Rule 1204(22) of the Catalist Rules)

Pursuant to the Company's initial public offer ("IPO"), the Company received net proceeds from the IPO of approximately \$37.2 million (the "Net Proceeds"). As at the date of this annual report, the Net Proceeds have been utilised as follows:

	Allocation of Net Proceeds (as disclosed in the Offer Document)	Net Proceeds Utilised	Balance of Net Proceeds
Purpose	(\$'000)	(\$'000)	(\$'000)
Establish new outlets and refurbish existing outlets	12,000	(12,000)	_
Acquire new premises, equipment and machinery	11,500	(11,500)	-
Working capital and general corporate purposes (1)	13,700	(13,700)	_
	37,200	(37,200)	_

### Note:

(1) For the Group's operating expenses

#### SUSTAINABILITY REPORTING

The Company recognises the importance of sustainability and will be implementing the appropriate policies and programs. The Company will publish its sustainability report by 29 February 2020, in accordance with Practice Note 7F of the Catalist Rules.

### **Directors' Statement**

The directors present their statement together with the audited consolidated financial statements of the Group and statement of financial position and statement of changes in equity of the Company for the financial year ended 30 September 2019.

In the opinion of the directors, the consolidated financial statements of the Group and the statement of financial position and statement of changes in equity of the Company as set out on pages 44 to 93 are drawn up so as to give a true and fair view of the financial position of the Group and of the Company as at 30 September 2019, and the financial performance, changes in equity and cash flows of the Group and changes in equity of the Company for the financial year then ended and at the date of this statement, there are reasonable grounds to believe that the Company will be able to pay its debts when they fall due.

#### 1 DIRECTORS

The directors of the Company in office at the date of this statement are:

Tan Cher Liang
Ang Kiam Meng
Tan Yong Chuan, Jacqueline
Christina Ang Chwee Huan
Richard Tan Kheng Swee
Lim Boh Soon
Ron Sim Chye Hock

Sim Yu Juan Rachel (Appointed on 15 February 2019 as an alternate director to Ron Sim Chye Hock)

### 2 ARRANGEMENTS TO ENABLE DIRECTORS TO ACQUIRE BENEFITS BY MEANS OF THE ACQUISITION OF SHARES AND DEBENTURES

Neither at the end of the financial year nor at any time during the financial year did there subsist any arrangement whose object is to enable the directors of the Company to acquire benefits by means of the acquisition of shares or debentures in the Company or any other body corporate, except for the performance share plan mentioned in paragraph 4 of the Directors' Statement.

### 3 DIRECTORS' INTERESTS IN SHARES AND DEBENTURES

The directors of the Company holding office at the end of the financial year had no interests in the share capital and debentures of the Company and related corporations as recorded in the register of directors' shareholdings kept by the Company under Section 164 of the Singapore Companies Act except as follows:

	Shareholdings registered in the name of directors					
Name of directors and companies in which interests are held	At beginning of year/date of appointment	At end of year	At 21 October 2019			
<u>Jumbo Group Limited</u> (Ordinary shares)						
Ang Kiam Meng Tan Yong Chuan, Jacqueline Christina Ang Chwee Huan Ron Sim Chye Hock Sim Yu Juan Rachel	10,223,863 3,006,352 2,512,942 64,166,600 200,000	10,223,863 3,006,352 2,512,942 64,166,600 200,000	10,223,863 3,006,352 2,512,942 64,166,600 200,000			
JBO Holdings Pte Ltd (Ordinary shares)						
Ang Kiam Meng Tan Yong Chuan, Jacqueline Christina Ang Chwee Huan	88,134 27,248 8,544	88,134 27,248 8,544	88,134 27,248 8,544			

### **Directors' Statement**

### 4 SHARE OPTIONS AND PERFORMANCE SHARE PLAN

(a) Options to take up unissued shares

During the financial year, no options to take up unissued shares of the Company or any other corporation in the Group were granted.

(b) Options exercised

During the financial year, there were no shares of the Company or any other corporation in the Group issued by virtue of the exercise of an option to take up unissued shares.

(c) Unissued shares under option

At the end of the financial year, there were no unissued shares of the Company or any other corporation in the Group under option.

### Performance Share Plan

The Performance Share Plan, adopted by the Company at an extraordinary general meeting of the Company held on 19 October 2015, was implemented to increase the Company's flexibility and effectiveness in its continuing efforts to reward, retain and motivate eligible participants to achieve increased performance, and further strengthen the Company's competitiveness in attracting and retaining talent.

The proposed participation by the Company and grant of share awards ("Awards") to Mr. Ang Kiam Meng under the Performance Share Plan was approved by shareholders at an EGM held on 26 January 2017.

On 23 February 2017, the Company granted Awards comprising up to 500,000 shares to Mr. Ang Kiam Meng under the Performance Share Plan.

	Number of share	s comprised in Awar	ds under the Perform	ance Share Plan
		Aggregate	Aggregate issued and/ or transferred pursuant to the vesting of Awards since	
Name of participant	Aggregate granted during the financial year ended 30 September 2019	commencement of the Performance Share Plan to 30 September 2019	commencement of the Performance Share Plan to 30 September 2019	Aggregate not released as at 30 September 2019
Ang Kiam Meng <sup>(1)</sup>	_	500,000	(500,000)(2)	_

- (1) The Awards were granted to Mr. Ang Kiam Meng on 23 February 2017 with a vesting period of (a) within 2 months from 26 January 2017 for up to 150,000 shares; and (b) within 2 months from the date of issuance of the Group's audited financial statements for the financial year ended 30 September 2017 for up to 350,000 shares. The number of shares to be vested will be subject to the achievement of pre-determined performance targets over the performance period.
- (2) 150,000 and 350,000 shares were allotted and issued to Mr. Ang Kiam Meng on 23 March 2017 and 28 February 2018 respectively, pursuant to the vesting of the Awards.

Awards were also granted to associates of controlling shareholders and other employees of the Company and are disclosed in Note 21 of the notes to the financial statements. Save as disclosed above, there were no Awards granted to directors or controlling shareholders of the Company, from the commencement of the Performance Share Plan to the end of the financial year. In addition, no individual has been granted 5.0% or more of the total number of shares to be comprised in Awards available under the Performance Share Plan, from the commencement of the Performance Share Plan to the end of the financial year.

During the year, no shares granted under the Performance Share Plan were cancelled or lapsed.

### **Directors' Statement**

### 5 AUDIT COMMITTEE

The Audit Committee of the Company, consisting all independent and non-executive directors, is chaired by Mr Tan Cher Liang, and includes Mr Richard Tan Kheng Swee and Dr Lim Boh Soon. The Audit Committee has met four times since the last Annual General Meeting ("AGM") and has reviewed the following, where relevant, with the executive directors and external and internal auditors of the Company:

- (a) The audit plans, scope of work, evaluation of the adequacy of the internal controls, audit reports, management letters on internal controls and management response;
- (b) The adequacy and effectiveness of the Group's internal controls addressing financial, operational, compliance and information technology risks prior to the incorporation of such results in the annual report;
- (c) The statement of financial position and statement of changes in equity of the Company and the consolidated financial statements of the Group before their submission to the directors of the Company and external auditors' report on those financial statements;
- (d) The quarterly and annual announcements as well as the related press releases on the results and financial position of the Company and the Group;
- (e) The co-operation and assistance given by the management to the Group's external auditors;
- (f) Interested person transactions falling within the scope of Chapter 9 of the Listing Manual, Section B: Rules of Catalist of the Singapore Exchange Securities Trading Limited and other relevant statutory requirements and any potential conflicts of interests; and
- (g) The re-appointment of the external and internal auditors of the Group.

The Audit Committee has full access to and has the co-operation of the management and has been given the resources required for it to discharge its function properly. It also has full discretion to invite any director and executive officer to attend its meetings. The external and internal auditors have unrestricted access to the Audit Committee.

The Audit Committee has recommended to the directors the nomination of Deloitte & Touche LLP for re-appointment as external auditors of the Group at the forthcoming AGM of the Company.

### 6 AUDITORS

The auditors, Deloitte & Touche LLP, have expressed their willingness to accept re-appointment.

ON BEHALF OF THE DIRECTORS
Tan Cher Liang
Ang Kiam Meng
27 December 2019

### Independent Auditor's Report To the members of Jumbo Group Limited

#### **Report on the Audit of the Financial Statements**

### **Opinion**

We have audited the accompanying financial statements of Jumbo Group Limited (the "Company") and its subsidiaries (the "Group"), which comprise the consolidated statement of financial position of the Group and the statement of financial position of the Company as at 30 September 2019, and the consolidated statement of profit or loss and other comprehensive income, consolidated statement of changes in equity and consolidated statement of cash flows of the Group and the statement of changes in equity of the Company for the year then ended, and notes to the financial statements, including a summary of significant accounting policies, as set out on pages 44 to 93.

In our opinion, the accompanying consolidated financial statements of the Group and the statement of financial position and statement of changes in equity of the Company are properly drawn up in accordance with the provisions of the Companies Act, Chapter 50 ("the Act") and Singapore Financial Reporting Standards (International) ("SFRS(I)s") so as to give a true and fair view of the consolidated financial position of the Group and the financial position of the Company as at 30 September 2019 and of the consolidated financial performance, consolidated changes in equity and consolidated cash flows of the Group and of the changes in equity of the Company for the year ended on that date.

### **Basis for Opinion**

We conducted our audit in accordance with Singapore Standards on Auditing ("SSAs"). Our responsibilities under those standards are further described in the *Auditor's Responsibilities for the Audit of the Financial Statements* section of our report. We are independent of the Group in accordance with the Accounting and Corporate Regulatory Authority *Code of Professional Conduct and Ethics for Public Accountants and Accounting Entities* ("ACRA Code") together with ethical requirements that are relevant to our audit of the financial statements in Singapore, and we have fulfilled our other ethical responsibilities in accordance with these requirements and the ACRA Code. We believe that the audit evidence we have obtained is sufficient and appropriate to provide a basis for our opinion.

### **Key Audit Matters**

Key audit matters are those matters that, in our professional judgement, were of most significance in our audit of the financial statements of the current year. These matters were addressed in the context of our audit of the financial statements as a whole, and in forming our opinion thereon, and we do not provide a separate opinion on these matters.

#### **Key Audit Matter**

### Impairment of property, plant and equipment of non-performing outlets

At 30 September 2019, the carrying value of the Group's property, plant and equipment was \$21,764,000, which represents 24% of the Group's total assets. The Group operates outlets in Singapore and China.

The Group has certain outlets that incurred losses during the financial year ended 30 September 2019. Management performed impairment assessment on the property, plant and equipment of these outlets. Management determined the recoverable amounts of the property, plant and equipment of these outlets based on value in use calculations. This area was significant to our audit because the impairment assessment involved significant management judgement and required the management to make various assumptions in the underlying discounted cash flow forecasts.

The Group's disclosure on property, plant and equipment is set out in Note 15 to the financial statements.

#### How the matter was addressed in the audit

We performed procedures to evaluate the design and implementation of the relevant controls management has over the impairment review analysis.

We assessed the valuation method used by the management and evaluated the key assumptions used in the impairment assessment, in particular the sales growth rates and discount rate.

We tested the robustness of management's budgeting process by comparing the actual financial performance against previously forecasted results.

We compared the sales growth rates of the non-performing outlets to the industry growth rates. We also reviewed management's sensitivity analysis of the property, plant and equipment carrying amounts to changes in certain key assumption such as sales growth rates.

Based on the outcome of the impairment assessment, the recoverable amounts of the property, plant and equipment of these loss-making outlets based on value in use calculations were higher than the carrying amounts as at the end of the reporting period.

We found management's basis and estimates to be reasonable based on supportable information available and that the related disclosures in the financial statements to be adequate.

## Independent Auditor's Report To the members of Jumbo Group Limited

#### Information Other than the Financial Statements and Auditor's Report Thereon

Management is responsible for the other information. The other information comprises the information included in the Annual Report, but does not include the financial statements and our auditor's report thereon.

Our opinion on the financial statements does not cover the other information and we do not express any form of assurance conclusion thereon.

In connection with our audit of the financial statements, our responsibility is to read the other information and, in doing so, consider whether the other information is materially inconsistent with the financial statements or our knowledge obtained in the audit or otherwise appears to be materially misstated. If, based on the work we have performed, we conclude that there is a material misstatement of this other information, we are required to report that fact. We have nothing to report in this regard.

### Responsibilities of Management and Directors for the Financial Statements

Management is responsible for the preparation of financial statements that give a true and fair view in accordance with the provisions of the Act and SFRS(I)s, and for devising and maintaining a system of internal accounting controls sufficient to provide a reasonable assurance that assets are safeguarded against loss from unauthorised use or disposition; and transactions are properly authorised and that they are recorded as necessary to permit the preparation of true and fair view financial statements and to maintain accountability of assets.

In preparing the financial statements, management is responsible for assessing the Group's ability to continue as a going concern, disclosing, as applicable, matters related to going concern and using the going concern basis of accounting unless management either intends to liquidate the Group or to cease operations, or has no realistic alternative but to do so.

The directors' responsibilities include overseeing the Group's financial reporting process.

### Auditor's Responsibilities for the Audit of the Financial Statements

Our objectives are to obtain reasonable assurance about whether the financial statements as a whole are free from material misstatement, whether due to fraud or error, and to issue an auditor's report that includes our opinion. Reasonable assurance is a high level of assurance, but is not a guarantee that an audit conducted in accordance with SSAs will always detect a material misstatement when it exists. Misstatements can arise from fraud or error and are considered material if, individually or in the aggregate, they could reasonably be expected to influence the economic decisions of users taken on the basis of these financial statements.

As part of an audit in accordance with SSAs, we exercise professional judgement and maintain professional scepticism throughout the audit. We also:

- (a) Identify and assess the risks of material misstatement of the financial statements, whether due to fraud or error, design and perform audit procedures responsive to those risks, and obtain audit evidence that is sufficient and appropriate to provide a basis for our opinion. The risk of not detecting a material misstatement resulting from fraud is higher than for one resulting from error, as fraud may involve collusion, forgery, intentional omissions, misrepresentations, or the override of internal control.
- (b) Obtain an understanding of internal control relevant to the audit in order to design audit procedures that are appropriate in the circumstances, but not for the purpose of expressing an opinion on the effectiveness of the Group's internal control.
- (c) Evaluate the appropriateness of accounting policies used and the reasonableness of accounting estimates and related disclosures made by management.
- (d) Conclude on the appropriateness of management's use of the going concern basis of accounting and, based on the audit evidence obtained, whether a material uncertainty exists related to events or conditions that may cast significant doubt on the Group's ability to continue as a going concern. If we conclude that a material uncertainty exists, we are required to draw attention in our auditor's report to the related disclosures in the financial statements or, if such disclosures are inadequate, to modify our opinion. Our conclusions are based on the audit evidence obtained up to the date of our auditor's report. However, future events or conditions may cause the Group to cease to continue as a going concern.

### Independent Auditor's Report To the members of Jumbo Group Limited

### Auditor's Responsibilities for the Audit of the Financial Statements (cont'd)

- (e) Evaluate the overall presentation, structure and content of the financial statements, including the disclosures, and whether the financial statements represent the underlying transactions and events in a manner that achieves fair presentation.
- (f) Obtain sufficient appropriate audit evidence regarding the financial information of the entities or business activities within the Group to express an opinion on the consolidated financial statements. We are responsible for the direction, supervision and performance of the Group audit. We remain solely responsible for our audit opinion.

We communicate with the directors regarding, among other matters, the planned scope and timing of the audit and significant audit findings, including any significant deficiencies in internal control that we identify during our audit.

We also provide the directors with a statement that we have complied with relevant ethical requirements regarding independence, and to communicate with them all relationships and other matters that may reasonably be thought to bear on our independence, and where applicable, related safeguards.

From the matters communicated with the directors, we determine those matters that were of most significance in the audit of the financial statements of the current year and are therefore the key audit matters. We describe these matters in our auditor's report unless law or regulation precludes public disclosure about the matter or when, in extremely rare circumstances, we determine that a matter should not be communicated in our report because the adverse consequences of doing so would reasonably be expected to outweigh the public interest benefits of such communication.

### Report on Other Legal and Regulatory Requirements

In our opinion, the accounting and other records required by the Act to be kept by the Company and by those subsidiary corporations incorporated in Singapore of which we are the auditors have been properly kept in accordance with the provisions of the Act.

The engagement partner responsible for the audit resulting in this independent auditor's report is Mr Ng Meng Chuan.

Deloitte & Touche LLP Public Accountants and Chartered Accountants Singapore

27 December 2019

### **Statements of Financial Position**

As at 30 September 2019

	Note	30 September 2019	Group 30 September 2018	1 October 2017	30 September 2019	Company 30 September 2018	1 October 2017
		\$'000	\$'000	\$'000	\$'000	\$'000	\$'000
ASSETS							
Current assets							
Cash and cash equivalents	6	46,575	46,583	51,262	17,353	9,140	15,764
Trade and other receivables	7(a)	14,107	11,717	9,036	14	14	17
Due from subsidiaries	7(b)	_	_	_	21,913	30,965	27,709
Dividend receivable	7(b)	_	_	_	8,000	8,000	_
Short-term investments	8	432	436	426	_	_	_
Inventories	9	1,714	1,542	1,479	_	_	_
Total current assets		62,828	60,278	62,203	47,280	48,119	43,490
Non-current assets							
Investments in subsidiaries	10	_	_	_	5,424	5,424	5,424
Investments in associates	11	1,446	2,068	550	, <u> </u>	_	, <u> </u>
Other investment	12	75	75	75	_	_	_
Investments at fair value through							
profit or loss ("FVTPL")	13	3,201	3,708	_	_	_	_
Goodwill	14	782	782	782	_	_	_
Property, plant and equipment	15	21,764	20,811	19,382	_	_	_
Club memberships	16	238	238	238	_	_	_
Total non-current assets		27,506	27,682	21,027	5,424	5,424	5,424
Total assets		90,334	87,960	83,230	52,704	53,543	48,914
LIABILITIES AND EQUITY							
Current liabilities							
Trade and other payables	17	13,466	13,786	10,085	162	187	175
Provision for reinstatement costs	18	2,051	2,047	1,829	_	_	_
Income tax payable		2,470	2,318	2,535	_	_	_
Total current liabilities		17,987	18,151	14,449	162	187	175
Non-current liability							
Deferred tax liability	19	370	301	301	_	_	_
Total non-current liability		370	301	301	_	_	_
Capital and reserves							
Share capital	20	48,806	48,806	48,550	48,806	48,806	48,550
Treasury shares	21	(447)	-	-	(447)	-	-
Currency translation reserve		(521)	(352)	(110)	_	_	_
Merger reserve	22	(2,828)	(2,828)	(2,828)	_	_	_
Retained earnings		23,728	19,754	19,639	4,183	4,550	189
Equity attributable to owners			· · · · · · · · · · · · · · · · · · ·	,	,	· · · · · · · · · · · · · · · · · · ·	
of the Company		68,738	65,380	65,251	52,542	53,356	48,739
Non-controlling interests		3,239	4,128	3,229	_	_	_
Total equity		71,977	69,508	68,480	52,542	53,356	48,739
Total liabilities and equity		90,334	87,960	83,230	52,704	53,543	48,914

See accompanying notes to financial statements.

# Consolidated Statement of Profit or Loss and Other Comprehensive Income

Year ended 30 September 2019

		Gro	oup
	Note	2019	2018
		\$'000	\$'000
Revenue	23	153,631	153,690
Raw materials and consumables used		(55,518)	(57,161)
Change in inventories		(172)	63
Other income	24	2,380	2,682
Employee benefits expense		(47,196)	(47,504)
Operating lease expenses	29	(14,098)	(14,289)
Jtilities expenses		(3,913)	(3,670)
Depreciation expense	15	(5,438)	(4,833)
Other operating expenses	25	(14,901)	(15,370)
Share of results of associates	11	(824)	(115)
Profit before tax		13,951	13,493
ncome tax expense	26	(3,096)	(2,876)
Profit for the year	28	10,855	10,617
Other comprehensive loss:			
Items that may be reclassified subsequently to profit or loss			
Exchange differences arising on translation of foreign operations	-	(245)	(250)
Other comprehensive loss for the year, net of tax	-	(245)	(250)
Total comprehensive income for the year		10,610	10,367
Profit (loss) attributable to:			
Owners of the Company		11,668	11,022
Non-controlling interests		(813)	(405)
	-	10,855	10,617
otal comprehensive income (loss) attributable to:			
Owners of the Company		11,499	10,780
Non-controlling interests		(889)	(413)
-	-	10,610	10,367
Basic and diluted earnings per share (cents)	30	1.8	1.7
	-		

### **Statements of Changes in Equity**

Year ended 30 September 2019

	Share capital \$'000	Treasury shares \$'000	Currency translation reserve \$'000	Merger reserve \$'000	Retained earnings	Equity attributable to owners of the Company \$'000	Non- controlling interests \$'000	7 Total \$'000
Group								
Balance at 1 October 2017  Total comprehensive income for the year:  Profit for the year	48,550 -	-	(110) -	(2,828)	19,639 11,022	65,251 11,022	3,229 (405)	68,480 10,617
Other comprehensive loss for the year	_	_	(242)	_	_	(242)	(8)	(250)
Transactions with owners, recognised directly in equity: Issue of shares (Note 20)	256	_	_	_	_	256	_	256
Dividend paid to owners of the Company (Note 31) Capital contribution from non-controlling	_	-	-	-	(10,907)	(10,907)	_	(10,907)
interest in a subsidiary	_	_	_	_	_	_	1,312	1,312
Balance at 30 September 2018	48,806	_	(352)	(2,828)	19,754	65,380	4,128	69,508
Total comprehensive income for the year: Profit for the year Other comprehensive loss for the year	- -	- -	- (169)	- -	11,668 –	11,668 (169)	(813) (76)	10,855 (245)
Transactions with owners, recognised directly in equity:  Dividend paid to owners of the Company								
(Note 31)	-	(407)	_	_	(7,694)	(7,694)	_	(7,694)
Repurchase of treasury shares (Note 21) Reissue of treasury shares (Note 21)	_	(487) 40	_	_	_	(487) 40	_	(487) 40
Balance at 30 September 2019	48,806	(447)	(521)	(2,828)	23,728	68,738	3,239	71,977
				Share capital	Treasur shares	,	ined ings	Total
				\$'000	\$'000	\$'0	000	\$'000
Company								
Balance at 1 October 2017				48,550	_		189	48,739
Transactions with owners, recognised direct Issue of shares (Note 20) Dividend paid to owners of the Company		iity:		256	-	(10	– 907) (	256 (10,907)
Profit for the year, representing total compr		income for	the vear	_	_		268	15,268
Balance at 30 September 2018				48,806				53,356
Transactions with owners, recognised direct Repurchase of treasury shares (Note 21) Reissue of treasury shares (Note 21)	ctly in equ	uity:			(487) 40	4,	_ _ _	(487) 40

(7,694)

7,327

4,183

48,806

(447)

(7,694)

7,327

52,542

See accompanying notes to financial statements.

Dividend paid to owners of the Company (Note 31)

Balance at 30 September 2019

Profit for the year, representing total comprehensive income for the year

### **Consolidated Statement of Cash Flows**

Year ended 30 September 2019

	Gro	oup
	2019	2018
	\$'000	\$'000
Operating activities		
Profit before income tax	13,951	13,493
Adjustments for:		
Depreciation expense	5,438	4,833
Interest income	(342)	(42)
Dividend income from short-term investments	*	(7)
Loss on property, plant and equipment written off	288	85
Gain on disposal of property, plant and equipment	(23)	_
Fair value loss on investments at fair value through profit or loss	507	292
Write back of impairment loss on investment in associates	_	(500)
Write back of reinstatements costs	(219)	(
Fair value loss (gain) on short-term investments	4	(10)
Share-based payment expense (Note 21)	40	256
Unrealised foreign exchange gain	(459)	(214)
Share of results of associates	824	115
Operating cash flows before movements in working capital	20,009	18,301
Trade and other receivables	(2,390)	(2,681)
Inventories	(172)	(63)
Trade and other payables	(320)	3,701
Cash generated from operations	17,127	19,258
nterest income	342	19,236
ncome tax paid	(2,875)	(3,093)
et cash from operating activities	14,594	16,207
	14,594	10,207
vesting activities		
Acquisition of property, plant and equipment [Note (a)]	(6,128)	(6,220)
Acquisition of investment in associates	(577)	(1,353)
Acquisition of investments at fair value through profit or loss	_	(4,000)
Acquisition of treasury shares (Note 21)	(487)	_
Proceeds from disposal of property, plant and equipment	13	123
Proceeds from reduction of investments in associate	_	220
Reinstatement cost paid	(102)	(98)
Dividend income from short-term investments	*	7
Dividend income from associates	375	_
et cash used in investing activities	(6,906)	(11,321)
nancing activities		
Capital contribution from non-controlling interest in a subsidiary	_	1,312
Dividends paid (Note 31)	(7,694)	(10,907)
et cash used in financing activities	(7,694)	(9,595)
· ·		
et decrease in cash and cash equivalents	(6)	(4,709)
ash and cash equivalents at beginning of the year	46,583	51,262
fect of foreign exchange rate changes	(2)	30
ash and cash equivalents at end of the year (Note 6)	46,575	46,583
ote (a):		
urchase of property, plant and equipment	(6,821)	(6,536)
dd non-cash movement:	(-,)	(-,-56)
Provision for reinstatement costs (Note 18)	325	316
Other payables – work in progress	368	_
	(6,128)	(6,220)
	(0,120)	(0,220

<sup>\*</sup> Denotes less than a thousand.

See accompanying notes to financial statements.

As at 30 September 2019

#### 1 GENERAL

The Company (Registration No. 201503401Z) is incorporated in Singapore with its principal place of business and registered office at 4 Kaki Bukit Avenue 1, #03-08, Singapore 417939. The Company is listed on the Singapore Exchange Securities Trading Limited ("SGX-ST"). The financial statements are expressed in Singapore dollars.

The principal activity of the Company is that of investment holding.

The principal activities of the subsidiaries and associates are disclosed in Note 10 and Note 11 to the financial statements respectively.

The consolidated financial statements of the Group and the statement of financial position and statement of changes in equity of the Company for the year ended 30 September 2019 were authorised for issue by the Board of Directors on 27 December 2019.

For all periods up to and including the year ended 30 September 2018, the financial statements were prepared in accordance with the previous framework, Financial Reporting Standards in Singapore ("FRSs"). These financial statements for the year ended 30 September 2019 are the first set that the Group and the Company have prepared in accordance with Singapore Financial Reporting Standards (International) ("SFRS(I)"). Details of first-time adoption of SFRS(I) are included in Note 33.

#### 2 SUMMARY OF SIGNIFICANT ACCOUNTING POLICIES

BASIS OF ACCOUNTING - The financial statements have been prepared in accordance with the historical cost basis, except as disclosed in the accounting policies below, and are drawn up in accordance with the provisions of the Singapore Companies Act and Singapore Financial Reporting Standards (International) ("SFRS(I)").

Historical cost is generally based on the fair value of the consideration given in exchange for goods and services.

Fair value is the price that would be received to sell an asset or paid to transfer a liability in an orderly transaction between market participants at the measurement date, regardless of whether that price is directly observable or estimated using another valuation technique. In estimating the fair value of an asset or a liability, the Group takes into account the characteristics of the asset or liability which market participants would take into account when pricing the asset or liability at the measurement date. Fair value for measurement and/or disclosure purposes in these consolidated financial statements is determined on such a basis, except for share-based payment transactions that are within the scope of SFRS(I) 2 Share-based Payment, leasing transactions that are within the scope of SFRS(I) 1-17 Leases, and measurements that have some similarities to fair value but are not fair value, such as net realisable value in SFRS(I) 1-2 Inventories or value in use in SFRS(I) 1-36 Impairment of Assets.

In addition, for financial reporting purposes, fair value measurements are categorised into Level 1, 2 or 3 based on the degree to which the inputs to the fair value measurements are observable and the significance of the inputs to the fair value measurement in its entirety, which are described as follows:

- Level 1 inputs are quoted prices (unadjusted) in active markets for identical assets or liabilities that the entity can access at the measurement date:
- Level 2 inputs are inputs, other than quoted prices included within Level 1, that are observable for the asset or liability, either directly or indirectly; and
- Level 3 inputs are unobservable inputs for the asset or liability.

BASIS OF COMBINATION - In 2015, the financial statements incorporated the financial statements of the Company and its subsidiaries and had been prepared using the principles of merger accounting and on the assumption that the re-organisation of entities controlled by the same shareholders collectively had been effected as at the beginning of the earliest period presented in these financial statements.

Under merger accounting, the assets, liabilities, revenue, expenses and cash flows and all the entities within the Group are combined after making such adjustments as are necessary to achieve consistency of accounting policies. This manner of presentation reflects the economic enterprise, although the legal parent-subsidiary relationship between the Company and the subsidiaries was not established until 9 November 2015.

As at 30 September 2019

### 2 SUMMARY OF SIGNIFICANT ACCOUNTING POLICIES (cont'd)

Where necessary, adjustments are made to the financial statements of the Group entities to bring their accounting policies in line with those used by other members of the Group.

All significant intercompany transactions and balances between Group enterprises are eliminated on combination.

BASIS OF CONSOLIDATION - The consolidated financial statements incorporate the financial statements of the Company and entities (including structured entities) controlled by the Company and its subsidiaries. Control is achieved when the Company:

- Has power over the investee;
- Is exposed, or has rights, to variable returns from its involvement with the investee; and
- Has the ability to use its power to affect its returns.

The Company reassesses whether or not it controls an investee if facts and circumstances indicate that there are changes to one or more of the three elements of control listed above.

When the Company has less than a majority of the voting rights of an investee, it has power over the investee when the voting rights are sufficient to give it the practical ability to direct the relevant activities of the investee unilaterally. The Company considers all relevant facts and circumstances in assessing whether or not the Company's voting rights in an investee are sufficient to give it power, including:

- The size of the Company's holding of voting rights relative to the size and dispersion of holdings of the other vote holders;
- Potential voting rights held by the Company, other vote holders or other parties;
- Rights arising from other contractual arrangements; and
- Any additional facts and circumstances that indicate that the Company has, or does not have, the current
  ability to direct the relevant activities at the time that decisions need to be made, including voting patterns at
  previous shareholders' meetings.

Consolidation of a subsidiary begins when the Company obtains control over the subsidiary and ceases when the Company loses control of the subsidiary. Specifically, income and expenses of a subsidiary acquired or disposed of during the year are included in the consolidated statement of profit or loss and other comprehensive income from the date the Company gains control until the date when the Company ceases to control the subsidiary.

Profit or loss and each component of other comprehensive income are attributed to the owners of the Company and to the non-controlling interests. Total comprehensive income of subsidiaries is attributed to the owners of the Company and to the non-controlling interests even if this results in the non-controlling interests having a deficit balance.

When necessary, adjustments are made to the financial statements of subsidiaries to bring its accounting policies in line with the Group's accounting policies.

### Changes in the Group's ownership interests in existing subsidiaries

Changes in the Group's ownership interests in subsidiaries that do not result in the Group losing control over the subsidiaries are accounted for as equity transactions. The carrying amounts of the Group's interests and the non-controlling interests are adjusted to reflect the changes in their relative interests in the subsidiaries. Any difference between the amount by which the non-controlling interests are adjusted and the fair value of the consideration paid or received is recognised directly in equity and attributed to owners of the Company.

As at 30 September 2019

### 2 SUMMARY OF SIGNIFICANT ACCOUNTING POLICIES (cont'd)

When the Group loses control of a subsidiary, a gain or loss is recognised in profit or loss and is calculated as the difference between (i) the aggregate of the fair value of the consideration received and the fair value of any retained interest and (ii) the previous carrying amount of the assets (including goodwill), and liabilities of the subsidiaries and any non-controlling interests. All amounts previously recognised in other comprehensive income in relation to that subsidiary are accounted for as if the Group had directly disposed of the related assets or liabilities of the subsidiaries (i.e. reclassified to profit or loss or transferred to another category of equity as specified/permitted by applicable SFRS(I)s). The fair value of any investment retained in the former subsidiary at the date when control is lost is regarded as the fair value on initial recognition for subsequent accounting under SFRS(I) 9, or when applicable, the cost on initial recognition of an investment in an associate.

In the Company's separate financial statements, investments in subsidiaries and associates are carried at cost less any impairment in net recoverable value that has been recognised in profit or loss.

BUSINESS COMBINATIONS - Acquisitions of subsidiaries and businesses are accounted for using the acquisition method. The consideration for each acquisition is measured at the aggregate of the acquisition date fair values of assets given, liabilities incurred by the Group to the former owners of the acquiree, and equity interests issued by the Group in exchange for control of the acquiree. Acquisition-related costs are recognised in profit or loss as incurred.

Where applicable, the consideration for the acquisition includes any asset or liability resulting from a contingent consideration arrangement, measured at its acquisition date fair value. Subsequent changes in such fair values are adjusted against the cost of acquisition where they qualify as measurement period adjustments. The subsequent accounting for changes in the fair value of the contingent consideration that do not qualify as measurement period adjustments depends on how the contingent consideration is classified. Contingent consideration that is classified as equity is not remeasured at subsequent reporting dates and its subsequent settlement is accounted for within equity. Contingent consideration that is classified as an asset or a liability is remeasured at subsequent reporting dates at fair value, with changes in fair value recognised in profit or loss.

Where a business combination is achieved in stages, the Group's previously held interests in the acquired entity are remeasured to fair value at the acquisition date (i.e. the date the Group attains control) and the resulting gain or loss, if any, is recognised in profit or loss. Amounts arising from interests in the acquiree prior to the acquisition date that have previously been recognised in other comprehensive income are reclassified to profit or loss, where such treatment would be appropriate if that interest were disposed of.

The acquiree's identifiable assets, liabilities and contingent liabilities that meet the conditions for recognition under the SFRS are recognised at their fair value at the acquisition date, except that:

- Deferred tax assets or liabilities and liabilities or assets related to employee benefit arrangements are recognised and measured in accordance with SFRS(I) 1-12 Income Taxes and SFRS(I) 1-19 Employee Benefits respectively;
- Liabilities or equity instruments related to share-based payment transactions of the acquiree or the
  replacement of an acquiree's share-based payment awards transactions with share-based payment awards
  transactions of the acquirer in accordance with the method in SFRS(I) 2 Share-based Payment at the
  acquisition date; and
- Assets (or disposal Groups) that are classified as held for sale in accordance with SFRS(I) 5 Non-current
   Assets Held for Sale and Discontinued Operations are measured in accordance with that Standard.

Non-controlling interests that are present ownership interests and entitle their holders to a proportionate share of the entity's net assets in the event of liquidation may be initially measured either at fair value or at the non-controlling interests' proportionate share of the recognised amounts of the acquiree's identifiable net assets. The choice of measurement basis is made on a transaction-by-transaction basis. Other types of non-controlling interests are measured at fair value or, when applicable, on the basis specified in another SFRS(I).

If the initial accounting for a business combination is incomplete by the end of the financial year in which the combination occurs, the Group reports provisional amounts for the items for which the accounting is incomplete. Those provisional amounts are adjusted during the measurement period, or additional assets or liabilities are recognised, to reflect new information obtained about facts and circumstances that existed as of the acquisition date that, if known, would have affected the amounts recognised as of that date.

As at 30 September 2019

### 2 SUMMARY OF SIGNIFICANT ACCOUNTING POLICIES (cont'd)

The measurement period is the period from the date of acquisition to the date the Group obtains complete information about facts and circumstances that existed as of the acquisition date and is subject to a maximum of one year from acquisition date.

FINANCIAL INSTRUMENTS - Financial assets and financial liabilities are recognised on the statement of financial position when the Group becomes a party to the contractual provisions of the instrument.

Financial assets and financial liabilities are initially measured at fair value. Transaction costs that are directly attributable to the acquisition or issue of financial assets and financial liabilities (other than financial assets and financial liabilities at fair value through profit or loss) are added to or deducted from the fair value of the financial assets or financial liabilities, as appropriate, on initial recognition. Transaction costs directly attributable to the acquisition of financial assets or liabilities at fair value through profit or loss are recognised immediately in profit or loss.

### Financial assets (before 1 October 2018)

All financial assets are recognised and de-recognised on a trade date basis where the purchase or sale of an investment is under a contract whose terms require delivery of the investment within the timeframe established by the market concerned, and are initially measured at fair value plus transaction costs, except for those financial assets classified as at fair value through profit or loss which initially measured at fair value.

#### Effective interest method

The effective interest method is a method of calculating the amortised cost of a financial instrument and of allocating interest income or expense over the relevant period. The effective interest rate is the rate that exactly discounts estimated future cash receipts or payments (including all fees on points paid or received that form an integral part of the effective interest rate, transaction costs and other premiums or discounts) through the expected life of the financial instrument, or where appropriate, a shorter period. Income and expense is recognised on an effective interest basis for debt instruments other than those financial instruments "at fair value through profit or loss."

### Loans and receivables

Trade and other receivables that have fixed or determinable payments that are not quoted in an active market are classified as "loans and receivables." Loans and receivables are measured at amortised cost using the effective interest method less impairment. Interest is recognised by applying the effective interest rate method, except for short-term receivables when the recognition of interest would be immaterial.

### Available-for-sale financial assets

Available-for-sale financial assets are those non-derivative financial assets that are not classified into any of the other categories. Investments in equity instruments that do not have a quoted market price in an active market and whose fair value cannot be reliably measured are measured at cost less impairment loss.

### Financial assets at fair value through profit or loss

Financial assets are classified as at fair value through profit or loss where the financial asset is either held for trading or it is designated as at fair value through profit or loss. Financial assets at fair value through profit or loss are stated at fair value, with any resultant gain or loss recognised in profit or loss. The net gain or loss recognised in profit or loss incorporates any dividend or interest earned on the financial asset.

Short-term investments (comprising quoted equity shares) and investments at fair value through profit or loss are classified as financial assets at fair value through profit or loss.

The fair value of investments that are actively traded in organised financial markets is determined by reference to the relevant exchange's quoted market bid prices at the close of business on the end of the financial year. For investments where there is no active market, fair value is determined using valuation techniques. Such techniques include using recent arm's length market transactions, reference to the current market value of another instrument, which is substantially the same; discounted cash flow analysis and option pricing models.

As at 30 September 2019

### 2 SUMMARY OF SIGNIFICANT ACCOUNTING POLICIES (cont'd)

Impairment of financial assets

Financial assets, other than those at fair value through profit or loss, are assessed for indicators of impairment at the end of each financial year. Financial assets are impaired where there is objective evidence that, as a result of one or more events that occurred after the initial recognition of the financial asset, the estimated future cash flows of the investment have been impacted.

For available-for-sale equity instruments, a significant or prolonged decline in the fair value of the investment below its cost is considered to be objective evidence of impairment.

For all other financial assets, objective evidence of impairment could include:

- significant financial difficulty of the issuer or counterparty; or
- default or delinquency in interest or principal payments; or
- it becoming probable that the borrower will enter bankruptcy or financial re-organisation.

For certain categories of financial assets, such as trade receivables, assets that are assessed not to be impaired individually are, in addition, assessed for impairment on a collective basis. Objective evidence of impairment for a portfolio of receivables could include the Group's past experience of collecting payments, an increase in the number of delayed payments in the portfolio past the average credit period, as well as observable changes in economic conditions that correlate with default on receivables.

For financial assets carried at amortised cost, the amount of the impairment is the difference between the asset's carrying amount and the present value of estimated future cash flows, discounted at the original effective interest rate.

For financial assets that are carried at cost, the amount of the impairment loss is measured as the difference between the asset's carrying amount and the present value of the estimated future cash flows discounted at the current market rate of return for a similar financial asset. Such impairment loss will not be reversed in subsequent periods.

The carrying amount of the financial asset is reduced by the impairment loss directly for all financial assets with the exception of trade receivables where the carrying amount is reduced through the use of an allowance account. When a trade receivable is uncollectible, it is written off against the allowance account. Subsequent recoveries of amounts previously written off are credited against the allowance account. Changes in the carrying amount of the allowance account are recognised in profit or loss.

For financial assets measured at amortised cost, if, in a subsequent period, the amount of the impairment loss decreases and the decrease can be related objectively to an event occurring after the impairment was recognised, the previously recognised impairment loss is reversed through profit or loss to the extent that the carrying amount of the financial asset at the date the impairment is reversed does not exceed what the amortised cost would have been had the impairment not been recognised.

When an available-for-sale financial asset is considered to be impaired, cumulative gains or losses previously recognised in other comprehensive income are reclassified to profit or loss.

In respect of available-for-sale equity instruments, impairment losses previously recognised in profit or loss are not reversed through profit or loss. Any subsequent increase in fair value after an impairment loss is recognised in other comprehensive income and accumulated under the heading of investments revaluation reserves.

As at 30 September 2019

### 2 SUMMARY OF SIGNIFICANT ACCOUNTING POLICIES (cont'd)

#### Derecognition of financial assets

The Group derecognises a financial asset only when the contractual rights to the cash flows from the asset expire, or it transfers the financial asset and substantially all the risks and rewards of ownership of the asset to another entity. If the Group neither transfers nor retains substantially all the risks and rewards of ownership and continues to control the transferred asset, the Group recognises its retained interest in the asset and an associated liability for amounts it may have to pay. If the Group retains substantially all the risks and rewards of ownership of a transferred financial asset, the Group continues to recognise the financial asset and also recognises a collateralised borrowing for the proceeds received.

### Financial assets (from 1 October 2018)

Financial assets are recognised in the statement of financial positions when, and only when, the Group becomes a party to the contractual provisions of the financial instrument. The Group determines the classification of its financial assets at initial recognition.

All recognised financial assets are subsequently measured in their entirety at either amortised or fair value, depending on the classification of the financial assets.

#### Classification of financial assets

Debt instruments that meet the following conditions are subsequently measured at amortised cost:

- the financial asset is held the financial asset is held within a business model whose objective is to hold financial assets in order to collect contractual cash flows; and
- the contractual terms of the financial asset give rise on specified dates to cash flows that are solely payments
  of principal and interest on the principal amount outstanding.

Debt instruments that meet the following conditions are subsequently measured at fair value through other comprehensive income (FVTOCI):

- the financial asset is held within a business model whose objective is achieved by both collecting contractual
  cash flows and selling the financial assets; and
- the contractual terms of the financial asset give rise on specified dates to cash flows that are solely payments of principal and interest on the principal amount outstanding.

By default, all other financial assets are subsequently measured at fair value through profit or loss (FVTPL).

Despite the aforegoing, the Group may make the following irrevocable election/designation at initial recognition of a financial asset:

- the Group may irrevocably elect to present subsequent changes in fair value of an equity investment in other comprehensive income if certain criteria are met; and
- the Group may irrevocably designate a debt investment that meets the amortised cost or FVTOCI criteria as measured at FVTPL if doing so eliminates or significantly reduces an accounting mismatch.

As at 30 September 2019

### 2 SUMMARY OF SIGNIFICANT ACCOUNTING POLICIES (cont'd)

Amortised cost and effective interest method

The effective interest method is a method of calculating the amortised cost of a debt instrument and of allocating interest income over the relevant period.

For financial instruments other than purchased or originated credit-impaired financial assets, the effective interest rate is the rate that exactly discounts estimated future cash receipts (including all fees and points paid or received that form an integral part of the effective interest rate, transaction costs and other premiums or discounts) excluding expected credit losses, through the expected life of the debt instrument, or, where appropriate, a shorter period, to the gross carrying amount of the debt instrument on initial recognition. For purchased or originated credit-impaired financial assets, a credit-adjusted effective interest rate is calculated by discounting the estimated future cash flows, including expected credit losses, to the amortised cost of the debt instrument on initial recognition.

The amortised cost of a financial asset is the amount at which the financial asset is measured at initial recognition minus the principal repayments, plus the cumulative amortisation using the effective interest method of any difference between that initial amount and the maturity amount, adjusted for any loss allowance. On the other hand, the gross carrying amount of a financial asset is the amortised cost of a financial asset before adjusting for any loss allowance.

Interest income is recognised using the effective interest method for debt instruments measured subsequently at amortised cost and at FVTOCI. For financial instruments other than purchased or originated credit-impaired financial assets, interest income is calculated by applying the effective interest rate to the gross carrying amount of a financial asset, except for financial assets that have subsequently become credit-impaired. For financial assets that have subsequently become credit-impaired, interest income is recognised by applying the effective interest rate to the amortised cost of the financial asset. If, in subsequent reporting periods, the credit risk on the credit-impaired financial instrument improves so that the financial asset is no longer credit-impaired, interest income is recognised by applying the effective interest rate to the gross carrying amount of the financial asset.

#### Equity instruments designated as at FVTOCI

On initial recognition, the Group may make an irrevocable election (on an instrument-by-instrument basis) to designate investments in equity instruments as at FVTOCI. Designation at FVTOCI is not permitted if the equity investment is held for trading or if it is contingent consideration recognised by an acquirer in a business combination to which SFRS(I) 3 applies.

A financial asset is held for trading if:

- it has been acquired principally for the purpose of selling it in the near term; or
- on initial recognition it is part of a portfolio of identified financial instruments that the Group manages together and has evidence of a recent actual pattern of short-term profit-taking; or
- it is a derivative (except for a derivative that is a financial guarantee contract or a designated and effective hedging instrument).

Investments in equity instruments at FVTOCI are initially measured at fair value plus transaction costs. Subsequently, they are measured at fair value with gains and losses arising from changes in fair value recognised in other comprehensive income and accumulated in the investments revaluation reserve. The cumulative gain or loss will not be reclassified to profit or loss on disposal of the equity investments, instead, they will be transferred to retained earnings.

The Group has designated all investments in equity instruments that are not held for trading as at FVTOCI on initial application of SFRS(I) 9 (see Note 12).

Dividends on these investments in equity instruments are recognised in profit or loss when the Group's right to receive the dividends is established, unless the dividends clearly represent a recovery of part of the cost of the investment. Dividends are included in the "other income" line item in profit or loss.

As at 30 September 2019

### 2 SUMMARY OF SIGNIFICANT ACCOUNTING POLICIES (cont'd)

#### Financial assets (from 1 October 2018) (cont'd)

#### Financial assets at FVTPL

Financial assets that do not meet the criteria for being measured at amortised cost or FVTOCI are measured at FVTPL. Specifically:

- Investments in equity instruments are classified as at FVTPL, unless the Group designates an equity investment that is neither held for trading nor a contingent consideration arising from a business combination as at FVTOCI on initial recognition.
- Debt instruments that do not meet the amortised cost criteria or the FVTOCI criteria are classified as at FVTPL. In addition, debt instruments that meet either the amortised cost criteria or the FVTOCI criteria may be designated as at FVTPL upon initial recognition if such designation eliminates or significantly reduces a measurement or recognition inconsistency that would arise from measuring assets or liabilities or recognising the gains and losses on them on different bases. The Group has not designated any debt instruments as at FVTPL.

Financial assets at FVTPL are measured at fair value as at each reporting date, with any fair value gains or losses recognised in profit or loss to the extent they are not part of a designated hedging relationship. The net gain or loss recognised in profit or loss includes any dividend or interest earned on the financial asset and is included in the "other income" line item (Note 24). Fair value is determined in the manner described in Note 4(c)(vi).

### Foreign exchange gains and losses

The carrying amount of financial assets that are denominated in a foreign currency is determined in that foreign currency and translated at the spot rate as at each reporting date. Specifically,

- for financial assets measured at amortised cost that are not part of a designated hedging relationship, exchange differences are recognised in profit or loss in the "other income" line item; and
- for financial assets measured at FVTPL that are not part of a designated hedging relationship, exchange differences are recognised in profit or loss in the "other income" line item.

### Impairment of financial assets

The Group recognises a loss allowance for expected credit losses ("ECL") on investments in debt instruments that are measured at amortised cost or at FVTOCI. No impairment loss is recognised for investments in equity instruments. The amount of expected credit losses is updated at each reporting date to reflect changes in credit risk since initial recognition of the respective financial instrument.

The Group always recognises lifetime ECL for trade receivables, other receivables and amount due from subsidiaries. The expected credit losses on these financial assets are estimated using a provision matrix based on the Group's historical credit loss experience, adjusted for factors that are specific to the debtors, general economic conditions and an assessment of both the current as well as the forecast direction of conditions at the reporting date, including time value of money where appropriate.

For all other financial instruments, the Group recognises lifetime ECL when there has been a significant increase in credit risk since initial recognition. If, on the other hand, the credit risk on the financial instrument has not increased significantly since initial recognition, the Group measures the loss allowance for that financial instrument at an amount equal to 12 month ECL. The assessment of whether lifetime ECL should be recognised is based on significant increases in the likelihood or risk of a default occurring since initial recognition instead of on evidence of a financial asset being credit-impaired at the reporting date or an actual default occurring.

Lifetime ECL represents the expected credit losses that will result from all possible default events over the expected life of a financial instrument. In contrast, 12 month ECL represents the portion of lifetime ECL that is expected to result from default events on a financial instrument that are possible within 12 months after the reporting date.

As at 30 September 2019

### 2 SUMMARY OF SIGNIFICANT ACCOUNTING POLICIES (cont'd)

### Significant increase in credit risk

In assessing whether the credit risk on a financial instrument has increased significantly since initial recognition, the Group compares the risk of a default occurring on the financial instrument as at the reporting date with the risk of a default occurring on the financial instrument as at the date of initial recognition. In making this assessment, the Group considers both quantitative and qualitative information that is reasonable and supportable, including historical experience and forward-looking information that is available without undue cost or effort. Forward-looking information considered includes the future prospects of the industries in which the Group's debtors operate, obtained from economic expert reports, financial analysts, governmental bodies, relevant think-tanks and other similar organisations, as well as consideration of various external sources of actual and forecast economic information that relate to the Group's core operations.

In particular, the following information is taken into account when assessing whether credit risk has increased significantly since initial recognition:

- existing or forecast adverse changes in business, financial or economic conditions that are expected to cause
  a significant decrease in the debtor's ability to meet its debt obligations;
- an actual or expected significant deterioration in the operating results of the debtor; and
- an actual or expected significant adverse change in the regulatory, economic, or technological environment of the debtor that results in a significant decrease in the debtor's ability to meet its debt obligations.

Irrespective of the outcome of the above assessment, the Group presumes that the credit risk on a financial asset has increased significantly since initial recognition when contractual payments are more than 90 days past due, unless the Group has reasonable and supportable information that demonstrates otherwise.

Despite the aforegoing, the Group assumes that the credit risk on a financial instrument has not increased significantly since initial recognition if the financial instrument is determined to have low credit risk at the reporting date. A financial instrument is determined to have low credit risk if i) the financial instrument has a low risk of default, ii) the borrower has a strong capacity to meet its contractual cash flow obligations in the near term and iii) adverse changes in economic and business conditions in the longer term may, but will not necessarily, reduce the ability of the borrower to fulfill its contractual cash flow obligations.

For loan commitments and financial guarantee contracts, the date that the Group becomes a party to the irrevocable commitment is considered to be the date of initial recognition for the purposes of assessing the financial instrument for impairment. In assessing whether there has been a significant increase in the credit risk since initial recognition of a loan commitment, the Group considers changes in the risk of a default occurring on the loan to which a loan commitment relates; for financial guarantee contracts, the Group considers the changes in the risk that the specified debtor will default on the contract.

The Group regularly monitors the effectiveness of the criteria used to identify whether there has been a significant increase in credit risk and revises them as appropriate to ensure that the criteria are capable of identifying significant increase in credit risk before the amount becomes past due.

### Definition of default

The Group considers the information developed internally or obtained from external sources indicates that the debtor is unlikely to pay its creditors, including the Group, in full (without taking into account any collaterals held by the Group) as constituting an event of default for internal credit risk management purposes as historical experience indicates that receivables that meet either of the following criteria are generally not recoverable.

Irrespective of the above analysis, the Group considers that default has occurred when a financial asset is more than 90 days past due unless the Group has reasonable and supportable information to demonstrate that a more lagging default criterion is more appropriate.

As at 30 September 2019

### 2 SUMMARY OF SIGNIFICANT ACCOUNTING POLICIES (cont'd)

#### Credit-impaired financial assets

A financial asset is credit-impaired when one or more events that have a detrimental impact on the estimated future cash flows of that financial asset have occurred. Evidence that a financial asset is credit-impaired includes observable data about the following events:

- a) significant financial difficulty of the issuer or the borrower; or
- b) a breach of contract, such as a default or past due event; or
- c) the lender(s) of the borrower, for economic or contractual reasons relating to the borrower's financial difficulty, having granted to the borrower a concession(s) that the lender(s) would not otherwise consider; or
- d) it is becoming probable that the borrower will enter bankruptcy or other financial reorganisation.

### Write-off policy

The Group writes off a financial asset when there is information indicating that the counterparty is in severe financial difficulty and there is no realistic prospect of recovery, e.g. when the counterparty has been placed under liquidation or has entered into bankruptcy proceedings, or in the case of trade receivables, when the amounts are over two years past due, whichever occurs sooner. Financial assets written off may still be subject to enforcement activities under the Group's recovery procedures, taking into account legal advice where appropriate. Any recoveries made are recognised in profit or loss.

### Measurement and recognition of expected credit losses

The measurement of expected credit losses is a function of the probability of default, loss given default (i.e. the magnitude of the loss if there is a default) and the exposure at default. The assessment of the probability of default and loss given default is based on historical data adjusted by forward-looking information as described above. As for the exposure at default, for financial assets, this is represented by the assets' gross carrying amount at the reporting date; for loan commitments and financial guarantee contracts, the exposure includes the amount drawn down as at the reporting date, together with any additional amounts expected to be drawn down in the future by default date determined based on historical trend, the Group's understanding of the specific future financing needs of the debtors, and other relevant forward-looking information.

For financial assets, the expected credit loss is estimated as the difference between all contractual cash flows that are due to the Group in accordance with the contract and all the cash flows that the Group expects to receive, discounted at the original effective interest rate.

If the Group has measured the loss allowance for a financial instrument at an amount equal to lifetime ECL in the previous reporting period, but determines at the current reporting date that the conditions for lifetime ECL are no longer met, the Group measures the loss allowance at an amount equal to 12 month ECL at the current reporting date.

### Derecognition of financial assets

The Group derecognises a financial asset only when the contractual rights to the cash flows from the asset expire, or when it transfers the financial asset and substantially all the risks and rewards of ownership of the asset to another party. If the Group neither transfers nor retains substantially all the risks and rewards of ownership and continues to control the transferred asset, the Group recognises its retained interest in the asset and an associated liability for amounts it may have to pay. If the Group retains substantially all the risks and rewards of ownership of a transferred financial asset, the Group continues to recognise the financial asset and also recognises a collateralised borrowing for the proceeds received.

On derecognition of a financial asset measured at amortised cost, the difference between the asset's carrying amount and the sum of the consideration received and receivable is recognised in profit or loss.

As at 30 September 2019

### 2 SUMMARY OF SIGNIFICANT ACCOUNTING POLICIES (cont'd)

#### Financial liabilities and equity instruments

#### Classification as debt or equity

Financial liabilities and equity instruments issued by the Group are classified according to the substance of the contractual arrangements entered into and the definitions of a financial liability and an equity instrument.

### **Equity instruments**

An equity instrument is any contract that evidences a residual interest in the assets of the Group after deducting all of its liabilities. Equity instruments are recorded at the proceeds received, net of direct issue costs.

#### Trade and other payables

Trade and other payables are initially measured at fair value, net of transaction costs, and are subsequently measured at amortised cost, using the effective interest method, except for short-term balances when the recognition of interest would be immaterial.

### Derecognition of financial liabilities

The Group derecognises financial liabilities when, and only when, the Group's obligations are discharged, cancelled or expired.

### Offsetting arrangements

Financial assets and financial liabilities are offset and the net amount presented in the statement of financial position when the Company and the Group has a legally enforceable right to set off the recognised amounts; and intends either to settle on a net basis, or to realise the asset and settle the liability simultaneously. A right to set-off must be available today rather than being contingent on a future event and must be exercisable by any of the counterparties, both in the normal course of business and in the event of default, insolvency or bankruptcy.

#### Foreign exchange gains and losses

For financial liabilities that are denominated in a foreign currency and are measured at amortised cost as at each reporting date, the foreign exchange gains and losses are determined based on the amortised cost of the instruments. These foreign exchange gains and losses are recognised in the "other income" and "other operating expenses" line item in profit or loss (Notes 24 and 25) for financial liabilities that are not part of a designated hedging relationship.

The fair value of financial liabilities denominated in a foreign currency is determined in that foreign currency and translated at the spot rate at the end of the reporting period. For financial liabilities that are measured as at FVTPL, the foreign exchange component forms part of the fair value gains or losses and is recognised in profit or loss for financial liabilities that are not part of a designated hedging relationship.

LEASES - Leases are classified as finance leases whenever the terms of the lease transfer substantially all the risks and rewards of ownership to the lessee. All other leases are classified as operating leases.

### The Group as lessee

Rentals payable under operating leases are charged to profit or loss on a straight-line basis over the term of the relevant lease unless another systematic basis is more representative of the time pattern in which economic benefits from the leased asset are consumed. Contingent rentals arising under operating leases are recognised as an expense in the period in which they are incurred.

In the event that lease incentives are received to enter into operating leases, such incentives are recognised as a liability. The aggregate benefit of incentives is recognised as a reduction of rental expense on a straight-line basis, except where another systematic basis is more representative of the time pattern in which economic benefits from the leased asset are consumed.

As at 30 September 2019

### 2 SUMMARY OF SIGNIFICANT ACCOUNTING POLICIES (cont'd)

INVENTORIES - Inventories comprising mainly food and beverages are stated at the lower of cost and net realisable value. Cost comprises all cost of purchase and overheads that have been incurred in bringing the inventories to their present location and condition. Cost is calculated using the first-in-first-out method. Net realisable value represents the estimated selling price less all estimated costs of completion and costs to be incurred in marketing, selling and distribution.

PROPERTY, PLANT AND EQUIPMENT - Property, plant and equipment are stated at cost less accumulated depreciation and any accumulated impairment losses.

Depreciation is charged so as to write off the cost or valuation of assets over their estimated useful lives, other than plant and equipment under work in progress, using the straight-line method, on the following bases:

Audio, visual and office equipment - 3 to 10 years
Kitchen equipment and utensils - 3 to 10 years
Furniture and fittings - 3 to 10 years
Renovation - 3 to 10 years
Leasehold industrial properties - 44 to 50 years
Motor vehicles - 10 years

The estimated useful lives, residual values and depreciation method are reviewed at the end of each financial year, with the effect of any changes in estimate accounted for on a prospective basis.

Work in progress relates to kitchen equipment, utensils and renovation. Depreciation of these assets commences when the assets are ready for intended use.

Fully depreciated assets still in use are retained in the financial statements.

The gain or loss arising on disposal or retirement of an item of property, plant and equipment is determined as the difference between the sales proceeds and the carrying amounts of the asset and is recognised in profit or loss.

GOODWILL - Goodwill arising in a business combination is recognised as an asset at the date that control is acquired (the acquisition date). Goodwill is measured as the excess of the sum of the consideration transferred, the amount of any non-controlling interest in the acquiree and the fair value of the acquirer's previously held equity interest (if any) in the entity over net of the acquisition-date amounts of the identifiable assets acquired and the liabilities assumed.

If, after reassessment, the Group's interest in the fair value of the acquiree's identifiable net assets exceeds the sum of the consideration transferred, the amount of any non-controlling interest in the acquiree and the fair value of the acquirer's previously held equity interest in the acquiree (if any), the excess is recognised immediately in profit or loss as a bargain purchase gain.

Goodwill is not amortised but is reviewed for impairment at least annually. For the purpose of impairment testing, goodwill is allocated to each of the Group's cash-generating units expected to benefit from the synergies of the combination. Cash-generating units to which goodwill has been allocated are tested for impairment annually, or more frequently when there is an indication that the unit may be impaired. If the recoverable amount of the cash-generating unit is less than its carrying amount, the impairment loss is allocated first to reduce the carrying amount of any goodwill allocated to the unit and then to the other assets of the unit pro-rata on the basis of the carrying amount of each asset in the unit. An impairment loss recognised for goodwill is not reversed in a subsequent period.

On disposal of a subsidiary or the relevant cash generating unit, the attributable amount of goodwill is included in the determination of profit or loss on disposal.

As at 30 September 2019

### 2 SUMMARY OF SIGNIFICANT ACCOUNTING POLICIES (cont'd)

IMPAIRMENT OF NON-FINANCIAL ASSETS EXCLUDING GOODWILL - At the end of each financial year, the Group reviews the carrying amounts of its non-financial assets to determine whether there is any indication that those assets have suffered an impairment loss. If any such indication exists, the recoverable amount of the asset is estimated in order to determine the extent of the impairment loss (if any). Where it is not possible to estimate the recoverable amount of an individual asset, the Group estimates the recoverable amount of the cash-generating unit to which the asset belongs. Where a reasonable and consistent basis of allocation can be identified, corporate assets are also allocated to individual cash-generating units, or otherwise they are allocated to the smallest Group of cash-generating units for which a reasonable and consistent allocation basis can be identified.

Recoverable amount is the higher of fair value less costs to sell and value in use. In assessing value in use, the estimated future cash flows are discounted to their present value using a pre-tax discount rate that reflects current market assessments of the time value of money and the risks specific to the asset for which the estimates of future cash flows have not been adjusted.

If the recoverable amount of an asset (or cash-generating unit) is estimated to be less than its carrying amount, the carrying amount of the asset (cash-generating unit) is reduced to its recoverable amount. An impairment loss is recognised immediately in profit or loss.

Where an impairment loss subsequently reverses, the carrying amount of the asset (cash-generating unit) is increased to the revised estimate of its recoverable amount, but so that the increased carrying amount does not exceed the carrying amount that would have been determined had no impairment loss been recognised for the asset (cash-generating unit) in prior years. A reversal of an impairment loss is recognised immediately in profit or loss.

ASSOCIATES - An associate is an entity over which the Group has significant influence. Significant influence is the power to participate in the financial and operating policy decisions of the investee but is not control or joint control over those policies.

The results and assets and liabilities of associates are incorporated in these consolidated financial statements using the equity method of accounting, except when the investment, or a portion thereof, is classified as held for sale, in which case it is accounted for in accordance with SFRS(I) 5 Non-current Assets Held for Sale and Discontinued Operations. Under the equity method, an investment in an associate is initially recognised in the consolidated statement of financial position at cost and adjusted thereafter to recognise the Group's share of the profit or loss and other comprehensive income of the associate. When the Group's share of losses of an associate exceeds the Group's interest in that associate (which includes any long-term interests that, in substance, form part of the Group's net investment in the associate), the Group discontinues recognising its share of further losses. Additional losses are recognised only to the extent that the Group has incurred legal or constructive obligations or made payments on behalf of the associate.

An investment in an associate is accounted for using the equity method from the date on which the investee becomes an associate. On acquisition of the investment in an associate, any excess of the cost of the investment over the Group's share of the net fair value of the identifiable assets and liabilities of the investee is recognised as goodwill, which is included within the carrying amount of the investment. Any excess of the Group's share of the net fair value of the identifiable assets and liabilities over the cost of the investment, after reassessment, is recognised immediately in profit or loss in the period in which the investment is acquired.

The requirements of SFRS(I) 9 are applied to determine whether it is necessary to recognise any impairment loss with respect to the Group's investment in an associate. When necessary, the entire carrying amount of the investment (including goodwill) is tested for impairment in accordance with SFRS(I) 1-36 *Impairment of Assets* as a single asset by comparing its recoverable amount (higher of value in use and fair value less costs to sell) with its carrying amount, any impairment loss recognised forms part of the carrying amount of the investment. Any reversal of that impairment loss is recognised in accordance with SFRS(I) 1-36 to the extent that the recoverable amount of the investment subsequently increases.

As at 30 September 2019

### 2 SUMMARY OF SIGNIFICANT ACCOUNTING POLICIES (cont'd)

The Group discontinues the use of the equity method from the date when the investment ceases to be an associate, or when the investment is classified as held for sale. When the Group retains an interest in the former associate and the retained interest is a financial asset, the Group measures the retained interest at fair value at that date and the fair value is regarded as its fair value on initial recognition in accordance with SFRS(I) 9. The difference between the carrying amount of the associate at the date the equity method was discontinued, and the fair value of any retained interest and any proceeds from disposing of a part interest in the associate is included in the determination of the gain or loss on disposal of the associate. In addition, the Group accounts for all amounts previously recognised in other comprehensive income in relation to that associate on the same basis as would be required if that associate had directly disposed of the related assets or liabilities. Therefore, if a gain or loss previously recognised in other comprehensive income by that associate would be reclassified to profit or loss on the disposal of the related assets or liabilities, the Group reclassifies the gain or loss from equity to profit or loss (as a reclassification adjustment) when the equity method is discontinued.

The Group continues to use the equity method when an investment in an associate becomes an investment in a joint venture or an investment in a joint venture becomes an investment in an associate. There is no remeasurement to fair value upon such changes in ownership interests.

When the Group reduces its ownership interest in an associate but the Group continues to use the equity method, the Group reclassifies to profit or loss the proportion of the gain or loss that had previously been recognised in other comprehensive income relating to that reduction in ownership interest if that gain or loss would be reclassified to profit or loss on the disposal of the related assets or liabilities.

When a Group entity transacts with an associate of the Group, profits and losses resulting from the transactions with the associate are recognised in the Group's consolidated financial statements only to the extent of interests in the associate that are not related to the Group.

PROVISIONS - Provisions are recognised when the Group has a present obligation (legal or constructive) as a result of a past event, it is probable that the Group will be required to settle the obligation, and a reliable estimate can be made of the amount of the obligation.

The amount recognised as a provision is the best estimate of the consideration required to settle the present obligation at the end of the reporting period, taking into account the risks and uncertainties surrounding the obligation. Where a provision is measured using the cash flows estimated to settle the present obligation, its carrying amount is the present value of those cash flows.

When some or all of the economic benefits required to settle a provision are expected to be recovered from a third party, the receivable is recognised as an asset if it is virtually certain that reimbursement will be received and the amount of the receivable can be measured reliably.

### Provision for reinstatement costs

The Group recognises a liability and capitalises an expense in property, plant and equipment if the Group has a present legal or constructive obligation to reinstate the leased premises to their original state upon expiry of the lease. The provision is made based on management's best estimate of the expected costs to be incurred to reinstate the leased premises to their original state. The capitalised provision for reinstatement costs in plant and equipment is amortised over the period of the lease.

SHARE-BASED PAYMENTS - The Group issues equity-settled share-based payments to certain employees. Equity-settled share-based payments are measured at fair value of the equity instruments at the date of grant. The fair value determined at the grant date of the equity-settled share-based payments is expensed on a straight-line basis over the vesting period, based on the Group's estimate of the number of equity instruments that will eventually vest. At the end of each reporting period, the Group revises its estimate of the number of equity instruments expected to vest. The impact of the revision of the original estimates, if any, is recognised in profit or loss such that the cumulative expense reflects the revised estimate, with a corresponding adjustment to the equity-settled employee benefits reserve.

As at 30 September 2019

### 2 SUMMARY OF SIGNIFICANT ACCOUNTING POLICIES (cont'd)

TREASURY SHARES - The Group's own equity instruments, which are reacquired (treasury shares) are recognised at cost and deducted from equity. No gain or loss is recognised in profit or loss on the purchase, sale, issue or cancellation of the Group's own equity instruments. Any difference between the carrying amount of treasury shares and the consideration received, if reissued, is recognised directly in equity. Voting rights related to treasury shares are nullified for the Group and no dividends are allocated to them respectively.

GOVERNMENT GRANTS - Government grants are not recognised until there is reasonable assurance that the Group will comply with the conditions attaching to them and the grants will be received. Government grants whose primary condition is that the Group should purchase, construct or otherwise acquire non-current assets are recognised as deferred income in the statement of financial position and transferred to profit or loss on a systematic and rational basis over the useful lives of the related assets.

Other government grants are recognised as income over the periods necessary to match them with the costs for which they are intended to compensate, on a systematic basis. Government grants that are receivable as compensation for expenses or losses already incurred or for the purpose of giving immediate financial support to the Group with no future related costs are recognised in profit or loss in the period in which they become receivable.

REVENUE RECOGNITION - Revenue is measured based on the consideration to which the Group expects to be entitled in exchange for transferring promised goods or services to a customer and excludes amounts collected on behalf of third parties.

Revenue is recognised when the Group satisfies a performance obligation by transferring a promised good or service to a customer, which is when the customer obtains control of the good or service. A performance obligation may be satisfied at a point in time or over time. The amount of revenue recognised is the amount allocated to the satisfied performance obligation.

#### Sale of food and beverages

Revenue from the sale of food and beverages is recognised at a point in time which is usually upon the delivery of goods to customers.

### Franchise and royalty income

Initial franchise income is recognised at the point in time upon the grant of rights, completion of the designated phases of the franchise setup and transfer of know-how to the franchisee in accordance with the terms stated in the franchise agreement. Royalty income is recognised over time as a percentage of the franchisees' revenue in accordance with terms as stated in the franchise agreement.

#### Interest income

Interest income is accrued on a time basis, by reference to the principal outstanding and at the effective interest rate applicable.

#### Management fees

Revenue from management contracts is recognised over the management period when the services are rendered.

#### Dividend income

Dividend income from investments is recognised when the shareholders' rights to receive payment have been established.

### Sponsorship income

Sponsorship income from suppliers is recognised when the rights to receive payment have been established.

#### Sale of rewards card

Sale of rewards card is recognised as income on a straight-line basis over the membership period of 2 years.

As at 30 September 2019

### 2 SUMMARY OF SIGNIFICANT ACCOUNTING POLICIES (cont'd)

BORROWING COSTS – Borrowing costs directly attributable to the acquisition, construction or production of qualifying assets, which are assets that necessarily take a substantial period of time to get ready for their intended use or sale, are added to the cost of those assets, until such time as the assets are substantially ready for their intended use or sale. Investment income earned on the temporary investment of specific borrowings pending their expenditure on qualifying assets is reduced from the borrowing costs eligible for capitalisation.

All other borrowing costs are recognised in profit or loss in the period in which they are incurred.

RETIREMENT BENEFIT COSTS - Payments to defined contribution retirement benefit plans are charged as an expense as they fall due. Payments made to state-managed retirement benefit schemes, such as the Singapore Central Provident Fund, are dealt with as payments to defined contribution plans where the Group's obligations under the plans are equivalent to those arising in a defined contribution retirement benefit plan.

EMPLOYEE LEAVE ENTITLEMENT - Employee entitlements to annual leave are recognised when they are accrue to employees. A provision is made for the estimated liability for annual leave as a result of services rendered by employees up to the end of the reporting period.

CLUB MEMBERSHIP - This comprises of investment in club membership which is stated at cost less any impairment in net recoverable value that has been recognised in profit or loss.

INCOME TAX - Income tax expense represents the sum of the tax currently payable and deferred tax.

The tax currently payable is based on taxable profit for the year. Taxable profit differs from profit as reported in the consolidated statement of profit or loss and other comprehensive income because it excludes items of income or expense that are taxable or deductible in other years and it further excludes items that are not taxable or tax deductible. The Group's liability for current tax is calculated using tax rates (and tax laws) that have been enacted or substantively enacted in countries where the Company and subsidiaries operate by the end of the reporting period.

Deferred tax is recognised on differences between the carrying amounts of assets and liabilities in the financial statements and the corresponding tax bases used in the computation of taxable profit. Deferred tax liabilities are generally recognised for all taxable temporary differences and deferred tax assets are recognised to the extent that it is probable that taxable profits will be available against which deductible temporary differences can be utilised. Such assets and liabilities are not recognised if the temporary difference arises from goodwill or from the initial recognition (other than in a business combination) of other assets and liabilities in a transaction that affects neither the taxable profit nor the accounting profit.

Deferred tax liabilities are recognised for taxable temporary differences arising on investments in subsidiaries and associates, except where the Group is able to control the reversal of the temporary difference and it is probable that the temporary difference will not reverse in the foreseeable future. Deferred tax assets arising from deductible temporary differences associated with such investments and interests are only recognised to the extent that it is probable that there will be sufficient taxable profits against which to utilise the benefits of the temporary differences and they are expected to reverse in the foreseeable future.

The carrying amount of deferred tax assets is reviewed at the end of each reporting period and reduced to the extent that it is no longer probable that sufficient taxable profits will be available to allow all or part of the asset to be recovered.

Deferred tax is calculated at the tax rates that are expected to apply in the period when the liability is settled or the asset realised based on the tax rates (and tax laws) that have been enacted or substantively enacted by the end of the reporting period. The measurement of deferred tax liabilities and assets reflects the tax consequence that would follow from the manner in which Group expects, at the end of the financial year, to recover or settle the carrying amount of its assets and liabilities.

Deferred tax assets and liabilities are offset when there is a legally enforceable right to set off current tax assets against current tax liabilities and when they relate to income taxes levied by the same taxation authority and the Group intends to settle its current tax assets and liabilities on a net basis.

As at 30 September 2019

### 2 SUMMARY OF SIGNIFICANT ACCOUNTING POLICIES (cont'd)

Current and deferred tax are recognised as an expense or income in profit or loss, except when they relate to items credited or debited outside profit or loss (either in other comprehensive income or directly in equity), in which case the tax is also recognised outside profit or loss (either in other comprehensive income or directly in equity, respectively), or where they arise from the initial accounting for a business combination. In the case of a business combination, the tax effect is taken into account in calculating goodwill or determining the excess of the acquirer's interest in the net fair value of the acquiree's identifiable assets, liabilities and contingent liabilities over cost.

FOREIGN CURRENCY TRANSACTIONS AND TRANSLATIONS - The individual financial statements of each Group entity are measured and presented in the currency of the primary economic environment in which the entity operates (its functional currency). The consolidated financial statements of the Group and the statement of financial position of the Company are presented in Singapore dollars, which is the functional currency of the Company and the presentation currency for the consolidated financial statements.

In preparing the financial statements of the individual entities, transactions in currencies other than the entity's functional currency are recorded at the rate of exchange prevailing on the date of the transaction. At the end of each reporting period, monetary items denominated in foreign currencies are retranslated at the rates prevailing at the end of each reporting period. Non-monetary items carried at fair value that are denominated in foreign currencies are retranslated at the rates prevailing on the date when the fair value was determined. Non-monetary items that are measured in terms of historical cost in a foreign currency are not retranslated.

Exchange differences arising on the settlement of monetary items, and on retranslation of monetary items are included in profit or loss for the period. Exchange differences arising on the retranslation of non-monetary items carried at fair value are included in profit or loss for the period except for differences arising on the retranslation of non-monetary items in respect of which gains and losses are recognised in other comprehensive income. For such non-monetary items, any exchange component of that gain or loss is also recognised in other comprehensive income.

For the purpose of presenting consolidated financial statements, the assets and liabilities of the Group's foreign operations (including comparatives) are expressed in Singapore dollars using exchange rates prevailing at the end of the reporting period. Income and expense items (including comparatives) are translated at the average exchange rates for the period, unless exchange rates fluctuated significantly during that period, in which case the exchange rates at the dates of the transactions are used. Exchange differences arising, if any, are recognised in other comprehensive income and accumulated in a separate component of equity under the header of foreign currency translation reserve.

On the disposal of a foreign operation (i.e. a disposal of the Group's entire interest in a foreign operation, or a disposal involving loss of control over a subsidiary that includes a foreign operation, loss of joint control over a jointly controlled entity that includes a foreign operation, or loss of significant influence over an associate that includes a foreign operation), all of the accumulated exchange differences in respect of that operation attributable to the Group are reclassified to profit or loss. Any exchange differences that have previously been attributed to non-controlling interests are derecognised, but they are not reclassified to profit or loss.

In the case of a partial disposal (i.e. no loss of control) of a subsidiary that includes a foreign operation, the proportionate share of accumulated exchange differences are re-attributed to non-controlling interests and are not recognised in profit or loss. For all other partial disposals (i.e. of associates or jointly controlled entities that do not result in the Group losing significant influence or joint control), the proportionate share of the accumulated exchange differences is reclassified to profit or loss.

On consolidation, exchange differences arising from the translation of the net investment in foreign entities (including monetary items that, in substance, form part of the net investment in foreign entities), and of borrowings and other currency instruments designated as hedges of such investments, are recognised in other comprehensive income and accumulated in a separate component of equity under the header of foreign currency translation reserve.

Goodwill and fair value adjustments arising on the acquisition of a foreign operation are treated as assets and liabilities of the foreign operation and translated at the closing rate.

MERGER RESERVE - Merger reserve represents the difference between the nominal amount of the share capital of the subsidiaries at the date on which it was acquired by the Company and the amount of the share capital issued as consideration for the acquisition.

As at 30 September 2019

### 2 SUMMARY OF SIGNIFICANT ACCOUNTING POLICIES (cont'd)

CASH AND CASH EQUIVALENTS IN THE STATEMENT OF CASH FLOWS - Cash and cash equivalents in the statement of cash flows comprise cash at bank and on hand and deposits, that are readily convertible to a known amount of cash and are subject to an insignificant risk of changes in value.

### 3 CRITICAL ACCOUNTING JUDGEMENTS AND KEY SOURCES OF ESTIMATION UNCERTAINTY

In the application of the Group's accounting policies, which are described in Note 2, management is required to make judgements, estimates and assumptions about the carrying amounts of assets and liabilities that are not readily apparent from other sources. The estimates and associated assumptions are based on historical experience and other factors that are considered to be relevant. Actual results may differ from these estimates.

The estimates and underlying assumptions are reviewed on an ongoing basis. Revisions to accounting estimates are recognised in the period in which the estimate is revised if the revision affects only that period, or in the period of the revision and future periods if the revision affects both current and future periods.

### Critical judgements in applying the Group's accounting policies

Apart from those involving estimates, management is of the opinion that any instance of application of judgement is not expected to have a significant effect on the amounts recognised in the financial statements.

### Key sources of estimation uncertainty

The key assumptions concerning the future, and other key sources of estimation uncertainty at the end of the reporting period, that have a significant risk of causing a material adjustment to the carrying amounts of assets and liabilities within the next financial year, are discussed below:

### (a) Depreciation of property, plant and equipment

Property, plant and equipment are depreciated on a straight line basis over their estimated useful lives. Management estimates the useful lives to be 44 to 50 years for leasehold industrial properties and 3 to 10 years for others. Changes in the expected level of usage and technological developments could impact the economic useful lives and the residual values of these assets; therefore future depreciation charges could be revised. The carrying amount of the property, plant and equipment are set out in Note 15 to the financial statements.

### (b) Impairment of property, plant and equipment of non-performing outlets

The Group has certain outlets that incurred losses during financial year ended 30 September 2019. Management performed impairment assessment on the property, plant and equipment of these outlets. Management determined the recoverable amounts of the property, plant and equipment of these outlets based on value in use calculations.

The recoverable amount of the relevant assets of the outlets has been determined on the basis of their value in use. The discount rate used in measuring value in use was 10.1% (2018: 10.5%) per annum. The management has assessed that the weighted average growth rate of the relevant restaurants is 3.8% (2018: 6.0%) per annum. Based on assessment, no impairment is noted.

The carrying amount of the property, plant and equipment are set out in Note 15 to the financial statements.

### (c) Impairment of goodwill

Determining whether goodwill is impaired requires an estimation of the value in use of the cash-generating unit to which goodwill has been allocated. The value in use calculation requires the entity to estimate the future cash flows expected to arise from the cash-generating unit and a suitable discount rate in order to calculate present value. No impairment loss was recognised during the financial year. The carrying amount of goodwill at the end of the reporting period is set out in Note 14 to the financial statements.

As at 30 September 2019

### 3 CRITICAL ACCOUNTING JUDGEMENTS AND KEY SOURCES OF ESTIMATION UNCERTAINTY (cont'd)

### Critical judgements in applying the Group's accounting policies (cont'd)

### (d) <u>Provision for reinstatement costs</u>

Provision for reinstatement costs represents costs to reinstate the Group's leased premises to its original state upon expiry of the lease. The provision was made based on management's best estimates of the expected costs which are to be incurred to reinstate the leased premises for its restaurant outlets. Details of the provision for reinstatement costs are set out in Note 18 to the financial statements.

### 4 FINANCIAL INSTRUMENTS, FINANCIAL RISKS AND CAPITAL MANAGEMENT

### (a) Categories of financial instruments

The following table sets out the financial instruments as at the end of the reporting period:

		Group	
	30	30	1
	September 2019	September 2018	October 2017
	\$'000	\$'000	\$'000
Financial assets			
Financial assets at amortised cost	57,938	54,964	57,668
Financial assets at fair value through other			
comprehensive income ("FVTOCI")	75	75 <sup>(*)</sup>	75(*)
Fair value through profit or loss ("FVTPL"):			
Designated as at FVTPL (comprising short-term			
investments and investments at FVTPL)	3,633	4,144	426
Financial liabilities			
Financial liabilities at amortised cost	12,326	12,665	9,132

<sup>(\*)</sup> In 2017 and 2018, these were classified as available-for-sale investment.

	Company			
	30	30	1	
	September 2019	September 2018	October 2017	
	\$'000	\$'000	\$'000	
Financial assets				
Financial assets at amortised cost	47,266	48,105	43,473	
Financial liabilities				
Financial liabilities at amortised cost	162	187	175	

### (b) Financial instruments subject to offsetting, enforceable master netting arrangements and similar arrangements

The Group and the Company do not have any financial instruments which are subject to offsetting, enforceable master netting arrangements or similar agreements.

### (c) Financial risk management policies and objectives

Risk management is integral to the whole business of the Group. The Group has a system of controls in place to create an acceptable balance between the costs of risks occurring and the cost of managing the risks. The management continually monitors the Group's risk management process to ensure that an appropriate balance between risk and control is achieved. The Group does not hold or issue derivative financial instruments for speculative purposes.

As at 30 September 2019

### 4 FINANCIAL INSTRUMENTS, FINANCIAL RISKS AND CAPITAL MANAGEMENT (cont'd)

### (c) Financial risk management policies and objectives (cont'd)

There has been no change to the Group's exposure to these financial risks or the manner in which it manages and measures the risk. Market risk exposures are measured using sensitivity analysis indicated below:

### (i) Foreign exchange risk management

The Group operates principally in Singapore and has operations in the People's Republic of China ("PRC"), giving rise to some exposures to market risk from changes in foreign exchange rates primarily with respect to Chinese Renminbi. The Group relies on the natural hedges between such transactions.

The Group does not enter into any derivative contracts to hedge the foreign exchange risk. The Group's monetary assets and monetary liabilities are largely denominated in the respective Group entities' functional currencies.

As the Group's and Company's principal operations are predominately in Singapore, it is not significantly exposed to foreign exchange risk and thus foreign currency risk sensitivity analysis has not been disclosed.

### (ii) Interest rate risk management

The Group and the Company are not exposed to significant interest rate risk as there are no significant interest-bearing assets and liabilities except for deposits placed with banks. Further details can be found in Note 6 to the financial statements.

No sensitivity analysis is prepared as the Group and the Company do not expect any material effect on the Group's and Company's profit or loss arising from the effects of reasonably possible changes to interest rates on interest bearing financial instruments at the end of the reporting period.

### (iii) <u>Credit risk management</u>

Credit risk refers to the risk that a counterparty will default on its contractual obligations resulting in financial loss to the Group. The Group has adopted a policy of only dealing with creditworthy counterparties as a means of mitigating the risk of financial loss from defaults.

The Group's credit risk is primarily attributable to its cash and bank balances and trade receivables. Liquid funds are placed with financial institutions with high credit ratings. The credit risk with respect to the trade receivables is limited as the Group's revenue are generated mainly from cash and credit card sales. The Group trades only with recognised and creditworthy third parties. It is the Group's policy that all customers who wish to trade on credit terms are subject to credit verification procedures. In addition, receivable balances are monitored on an ongoing basis with the result that the Group's exposure to bad debts is not significant.

The Group have no significant concentration of credit risk. Trade receivables are spread over a broad base of customers.

The Company is exposed to a concentration of credit risk as 100% (30 September 2018 : 100% and 1 October 2017 : 100%) of its receivables are due from subsidiaries, Jumbo Seafood Pte Ltd and Jumbo Group of Restaurants Pte Ltd. These subsidiaries have been assessed to be creditworthy and management has assessed that no allowance for doubtful receivables is required.

The carrying amount of financial assets recorded in the financial statements represents the Group's and the Company's maximum exposure to credit risks.

The Group and Company develop and maintain its credit risk gradings to categorise according to their degree of risk of default. Management uses the Group's own trading records to rate its customers and other debtors.

As at 30 September 2019

### 4 FINANCIAL INSTRUMENTS, FINANCIAL RISKS AND CAPITAL MANAGEMENT (cont'd)

### (c) Financial risk management policies and objectives (cont'd)

### (iii) Credit risk management

The Group's current credit risk grading framework comprises the following categories:

Category	Description	Basis for recognising expected credit losses (ECL)
Performing	The counterparty has a low risk of default and does not have any past-due amounts.	12 month ECL
Doubtful	Amount is >30 days past due or there has been a significant increase in credit risk since initial recognition.	Lifetime ECL - not credit-impaired
In default	Amount is >90 days past due or there is evidence indicating the asset is credit-impaired.	Lifetime ECL - credit-impaired
Write-off	There is evidence indicating that the debtor is in severe financial difficulty and the Group has no realistic prospect of recovery.	Amount is written off

Further details of credit risk on trade receivables are disclosed in Note 7 to the financial statements.

#### (iv) Equity price risk management

The Group is exposed to equity risks arising from equity investments classified as short-term investments, other investment at FVTOCI and investments at FVTPL. Other investment at FVTOCI is unquoted, and is held for strategic rather than trading purposes.

Further details of the short-term investments, other investment at FVTOCI and investments at FVTPL are disclosed in Notes 8, 12 and 13 to the financial statements respectively.

### Equity price sensitivity

In respect of the short-term investments and investments at FVTPL, if equity price had been 10% higher/lower, the Group's net profit for the year ended 30 September 2019 would increase/decrease by \$363,000 (30 September 2018 : \$415,000 and 1 October 2017: \$43,000).

### (v) <u>Liquidity risk management</u>

Liquidity risk refers to the risk that the Group may not be able to meet its obligations.

The Group maintains sufficient cash and bank balances and internally generated cash flows to finance its working capital requirements.

All financial liabilities are repayable on demand or due within 1 year from the end of the financial year.

All financial assets mature within 1 year from the end of the reporting period, except for other investment at FVTOCI and investments at FVTPL disclosed in Note 12 and Note 13 to the financial statements respectively.

### Company

The Company's financial liabilities as at 30 September 2019 and 2018 are repayable on demand or due within 1 year from the end of the reporting period.

As at 30 September 2019

### 4 FINANCIAL INSTRUMENTS, FINANCIAL RISKS AND CAPITAL MANAGEMENT (cont'd)

### (c) Financial risk management policies and objectives (cont'd)

### (v) Liquidity risk management (cont'd)

### Liquidity and interest risk analyses

### Non-derivative financial assets

The following tables detail the expected maturity for non-derivative financial assets. The tables below have been drawn up based on the undiscounted contractual maturities of the financial assets including interest that will be earned on those assets except where the Group and Company anticipates that the cash flow will occur in a different period. The adjustment column represents the possible future cash flows attributable to the instrument included in the maturity analysis which are not included in the carrying amount of the financial asset on the statements of financial position.

	Weighted average effective interest rate	On demand or within 1 year	Within 2 to 5 years	After 5 years	Adjustment	Total
	%	\$'000	\$'000	\$'000	\$'000	\$'000
Group						
2019						
Non-interest bearing		41,195	_	_	_	41,195
Deposits	1.25	20,463	_	_	(13)	20,450
		61,658	_		(13)	61,645
2018						
Non-interest bearing	_	51,972	_	_	_	51,972
Deposits	0.50	7,224	_	_	(13)	7,211
		59,196	_	_	(13)	59,183
2017						
Non-interest bearing	_	40,169	_	_	_	40,169
Deposits	0.04	18,007	_	_	(7)	18,000
		58,176	_	_	(7)	58,169
				-		
Company						
2019						
Non-interest bearing	_	30,066	_	_	_	30,066
Deposits	1.25	17,210	_	-	(10)	17,200
		47,276			(10)	47,266
2018						
Non-interest bearing	_	46,105	_	_	_	46,105
Deposits	1.50	2,008	_	_	(8)	2,000
		48,113	_	_	(8)	48,105
2017						
Non-interest bearing	_	31,473	_	_	_	31,473
Deposits	0.05	12,006	_	_	(6)	12,000
·		43,479	_	_	(6)	43,473

As at 30 September 2019

### 4 FINANCIAL INSTRUMENTS, FINANCIAL RISKS AND CAPITAL MANAGEMENT (cont'd)

### (c) Financial risk management policies and objectives (cont'd)

### (vi) Fair value of financial assets and financial liabilities (cont'd)

The carrying amounts of financial assets and financial liabilities approximate their respective fair values due to the relatively short-term maturity of these financial instruments.

The Group classifies fair value measurements using a fair value hierarchy that reflects the significance of the inputs used in making the measurements. The fair value hierarchy has the following levels:

- (a) quoted prices (unadjusted) in active markets for identical assets or liabilities (Level 1);
- (b) inputs other than quoted prices included within Level 1 that are observable for the asset or liability, either directly (i.e as prices) or indirectly (i.e derived from prices) (Level 2); and
- (c) inputs for the asset or liability that are not based on observable market data (unobservable inputs) (Level 3).

#### Financial instruments measured at fair value

	Total	Level 1	Level 2	Level 3	Cost
	\$'000	\$'000	\$'000	\$'000	\$'000
Group					
Financial assets					
2019					
Other investment at FVTOCI (Note a) Financial assets at fair value through profit or loss:	75	-	-	75	-
- Equity investments at FVTPL	3,201	_	_	3,201	_
- Quoted equity shares	432	432	_	_	_
2018					
Other investment (Note a) Financial assets at fair value through profit or loss:	75	-	_	-	75
- Equity investments at FVTPL	3,708	_	_	3,708	_
- Quoted equity shares	436	436	_	_	_
2017					
Other investment (Note a) Financial assets at fair value through profit or loss (comprising short-term investments)	75	-	-	-	75
- Quoted equity shares	426	426	_	_	

#### Note a

In 2017 and 2018, investment in equity instruments that did not have a quoted market price in an active market and whose fair value could not be reliably measured were measured at cost less impairment loss.

In 2019, with the adoption of SFRS(I) 9, investment in equity investment is now measured at fair value through other comprehensive income. Fair value is determined by reference to the net asset value of the investee.

As at 30 September 2019

#### 4 FINANCIAL INSTRUMENTS, FINANCIAL RISKS AND CAPITAL MANAGEMENT (cont'd)

#### (c) Financial risk management policies and objectives (cont'd)

(vi) Fair value of financial assets and financial liabilities (cont'd)

The Group determines fair values of various financial assets in the following manner:

Fair value of the Group's financial assets that are measured at fair value on a recurring basis

Some of the Group's financial assets are measured at fair value at the end of each financial year. The following table gives information about how the fair values of these financial assets are determined (in particular, the valuation technique(s) and inputs used).

Group Financial assets	Fa	ir value (	(\$)	Fair value hierarchy	Valuation technique and key input	Significant unobservable input	Relationship of unobservable inputs to fair value
	2019	2018	2017				
		S	hort-terr	n investments	(see Note 8 to the	financial statemen	ts)
Quoted equity shares	432	436	426	Level 1	Quoted bid prices in an active market.	N/A	N/A
			Invest		value through profit 3 to the financial st		
Equity investments at fair value through profit or loss	3,201	3,708	-	Level 3	Net asset value of the underlying quoted equity shares invested by the fund manager.	Pricing and yield curves provide by the fund manager to the administrator of the fund.	Any change to pricing or yield curves used would result in an increase (decrease) in fair value.

There were no transfers between the levels of the fair value hierarchy during the financial year.

#### Capital management policies and objectives (d)

The Group manages its capital to ensure that entities in the Group will be able to continue as a going concern while maximising the return to shareholders through the optimisation of the debt and equity balance. The Group's overall strategy remains unchanged from 2018.

The capital structure of the Group consists of equity attributable to owners of the Company, comprising issued capital, reserves and retained earnings.

As at 30 September 2019

### 5 HOLDING COMPANY, RELATED COMPANIES AND OTHER RELATED PARTIES TRANSACTIONS

#### (a) Holding company and related companies transactions

Related companies in these financial statements refer to members of the Company's Group of companies.

The ultimate controlling party is JBO Holdings Pte Ltd, incorporated in Singapore, which is substantially owned by Mr. Ang Hon Nam and his family members, whose interest in the Company is held through their shareholdings in the ultimate controlling party and in the Company.

Some of the Company's transactions and arrangements are between members of the Group and the effect of these on the basis determined between the parties is reflected in these financial statements. The intercompany balances are unsecured, interest-free, expected to be settled in cash and repayable on demand unless otherwise stated.

## (b) Other related party transactions

Some of the Group's transactions and arrangements are with related parties and the effect of these on the basis determined between the parties is reflected in these financial statements. The balances are unsecured, interest-free, expected to be settled in cash and repayable on demand unless otherwise stated.

During the year, significant transactions entered into by Group entities with related parties were as follow:

	Gro	up
	2019	2018
	\$'000	\$'000
Sales of food and beverage to associates	(1,775)	(905)
Consultancy services provided by related parties	96	96
Management fees received from associates	(394)	(243)
Franchise fees received from associates	(375)	(360)
Royalty fees received from associates	(337)	(170)
Rental paid to related parties	96	96

#### Remunerations of directors and key management personnel

The remuneration of directors and other members of key management during the year were as follow:

	Gro	Group		
	2019	2018		
	\$'000	\$'000		
Short-term employee benefits	3,025	3,168		
Post-employment benefits	75	90		
Share based payment	2	256		
Total compensation	3,102	3,514		

As at 30 September 2019

#### 6 CASH AND CASH EQUIVALENTS

	Group			Company		
	30	30	1	30	30	1
	September 2019	September 2018	October 2017	September 2019	September 2018	October 2017
	\$'000	\$'000	\$'000	\$'000	\$'000	\$'000
Cash on hand	345	349	272	*	*	*
Cash at bank	25,780	39,023	32,990	153	7,140	3,764
Deposits <sup>(1)</sup>	20,450	7,211	18,000	17,200	2,000	12,000
Cash and cash equivalents in						
the statement of cash flows	46,575	46,583	51,262	17,353	9,140	15,764

<sup>(1)</sup> Deposits referred to structured deposits with financial institutions maturing within 3 months with variable interest returns.

#### 7 (a) TRADE AND OTHER RECEIVABLES

		Group			Company	
	30	30		30	30	
	September 2019	September 2018	1 October 2017	September 2019	September 2018	1 October 2017
	\$'000	\$'000	\$'000	\$'000	\$'000	\$'000
Trade receivables						
- outside parties	1,539	2,069	1,906	_	_	_
- associates	1,094	247	_	_	_	_
	2,633	2,316	1,906	_	_	_
Other receivables						
- outside parties	550	271	445	_	_	_
- associates	3,714	1,230	44	_	_	_
Staff loans	*	9	14	_	_	_
Refundable deposits	4,466	4,555	3,997	_	_	_
Prepayments	2,744	3,336	2,630	14	14	17
	14,107	11,717	9,036	14	14	17

<sup>\*</sup> denotes less than a thousand

#### From 1 October 2018

The credit period ranges from 3 to 30 days (30 September 2018 : 3 to 30 days and 1 October 2017 : 3 to 30 days). No interest is charged on the outstanding balance.

Loss allowance for trade receivables has always been measured at an amount equal to lifetime expected credit losses (ECL). The ECL on trade receivables are estimated using a provision matrix by reference to past default experience of the debtor and an analysis of the debtor's current financial position, adjusted for factors that are specific to the debtors, general economic conditions of the industry in which the debtors operate and an assessment of both the current as well as the forecast direction of conditions at the reporting date.

There has been no change in the estimation techniques or significant assumptions made during the current reporting period.

<sup>\*</sup> denotes less than a thousand.

As at 30 September 2019

### 7 (a) TRADE AND OTHER RECEIVABLES (cont'd)

A trade receivable is written off when there is information indicating that the debtor is in severe financial difficulty and there is no realistic prospect of recovery, e.g. when the debtor has been placed under liquidation or has entered into bankruptcy proceedings, or when the trade receivables are over two years past due, whichever occurs earlier. None of the trade receivables that have been written off is subject to enforcement activities.

The expected credit loss rate is immaterial for trade receivables from third parties in all days past due categories as management has assessed and concluded that the amounts are recoverable.

For purpose of impairment assessment, the other receivables, refundable deposits and amount due from subsidiaries are considered to have low credit risk as they are not due for payment at the end of the reporting period and there has been no significant increase in the risk of default on the receivables since initial recognition. Accordingly, for the purpose of impairment assessment for these receivables, the loss allowance is measured at an amount equal to 12-month expected credit losses (ECL).

In determining the ECL, management has taken into account the historical default experience and the financial position of the counterparties, adjusted for factors that are specific to the debtors and general economic conditions of the industry in which the debtors operate, in estimating the probability of default of each of these financial assets occurring within their respective loss assessment time horizon, as well as the loss upon default in each case.

There has been no change in the estimation techniques or significant assumptions made during the current reporting period in assessing the loss allowance for other receivables and amounts due from subsidiaries.

#### Before 1 October 2018

The credit period ranges from 3 to 30 days (1 October 2017 : 3 to 30 days). No interest is charged on the outstanding balance.

The table below is an analysis of trade receivables as at end of reporting period:

	Gre	oup
	2018	2017
	\$'000	\$'000
Not past due and not impaired	2,316	1,906

In determining the recoverability of a trade receivable, the Group considers any change in the credit quality of the trade receivable from the date credit was initially granted up to the end of the reporting period. The concentration of credit risk is limited due to the customer base being large and unrelated.

Other receivables are unsecured, interest-free and repayable on demand.

#### (b) DUE FROM SUBSIDIARIES AND DIVIDEND RECEIVABLE

Amount due from subsidiaries and dividend receivable from subsidiaries are unsecured, interest-free and repayable on demand. No loss allowance as the management assessed and concluded that the receivables are recoverable.

As at 30 September 2019

#### 8 SHORT-TERM INVESTMENTS

		Group	
	30 September 2019	30 September 2018	1 October 2017
	\$'000	\$'000	\$'000
Financial assets mandatorily measured at FVTPL: Held for trading non-derivative financial assets			
<ul> <li>Quoted equity shares, at fair value</li> </ul>	432	436	426

The investments above include investments in quoted equity securities that offer the Group the opportunity for return through dividend income and fair value gains. They have no fixed maturity or coupon rate. The fair values of these securities are based on the quoted closing market prices on the last market day of the financial year.

Changes in the fair value of investments at fair value through profit or loss, amounting to (\$4,000) (30 September 2018: \$10,000 and 1 October 2017: \$94,000) have been included in profit or loss for the year as part of "other income".

#### 9 INVENTORIES

		Group				
	30	30	1			
	September	September	October			
	2019	2018	2017			
	\$'000	\$'000	\$'000			
Consumables	1,425	1,242	1,238			
Liquor and beverages	289	300	241			
	1,714	1,542	1,479			

#### 10 INVESTMENTS IN SUBSIDIARIES

		Company	
	30	30	1
	September 2019	September 2018	October 2017
	\$'000	\$'000	\$'000
Unquoted equity shares - at cost	5,424	5,424	5,424

As at 30 September 2019

## 10 INVESTMENTS IN SUBSIDIARIES (cont'd)

Details of the Group's significant subsidiaries at 30 September 2019 are as follows:

Name of subsidiary	Principal activities	Country of incorporation and operation	ow	Proportion o nership inter voting power	est
			30 September 2019	30 September 2018	1 October 2017
			%	%	%
Held by the Company					
Jumbo Seafood Pte. Ltd. (1)	Operation and management of restaurants.	Singapore	100	100	100
Jardine Enterprise Pte. Ltd. (1)	Investment holding.	Singapore	100	100	100
Subsidiary held by Jumbo Seafood Pte. Ltd.					
Jumbo Group of Restaurants Pte. Ltd. (1)	Operation and management of restaurants.	Singapore	100	100	100
Subsidiaries held by Jumbo Group of Restaurants Pte. Ltd.					
Jumbo F&B Services Pte Ltd. (1)	Investment holding.	Singapore	100	100	100
Ng Ah Sio Investments Pte. Ltd. (1)	Operation and management of restaurants.	Singapore	100	100	100
Subsidiary held by Ng Ah Sio Investments Pte Ltd					
Ng Ah Sio Pte Ltd (1)	Manufacturer of food stuff.	Singapore	100	100	100
Subsidiaries held by Jumbo F&B Services Pte. Ltd					
JBT (China) Pte Ltd. (1)	Investment holding.	Singapore	70	70	70
Jumbo F&B Services (Shanghai) Co Ltd <sup>(2)</sup>	Management of seafood restaurant.	People's Republic of China ("PRC")	100	100	100
Subsidiary held by JBT (China) Pte. Ltd.					
JBT F&B Management (Shanghai) Co Ltd <sup>(2)</sup>	Operation and management of seafood restaurant.	PRC	70	70	70
Subsidiary held by Jumbo F&B Services (Shanghai) Co Ltd					
JBHG F&B Services (Beijing) Co Ltd <sup>(2)</sup>	Operation and management of seafood restaurant.	PRC	51	51	51 <sup>(3)</sup>

<sup>(1)</sup> Audited by Deloitte & Touche LLP, Singapore.

<sup>(2)</sup> Audited by an overseas practice of Deloitte Touche Tohmatsu Limited for consolidation purposes.

<sup>(3)</sup> In 2017, the latest available management accounts were used for consolidation purposes.

As at 30 September 2019

## 10 INVESTMENTS IN SUBSIDIARIES (cont'd)

#### Wholly-owned subsidiaries

Information about the composition of wholly-owned subsidiaries of the Group at the end of the reporting period is as follows:

Principal activities	Country of incorporation and operation	wholly-ov	Number of wned subsidia	aries held
		30 September 2019	30 September 2018	1 October 2017
Investment holding	Singapore	2	2	2
Operations, management of restaurants and manufacturer of food stuff	Singapore PRC	4 1	4 1	4 1

## Non-wholly owned subsidiaries

Information about the composition of non-wholly owned subsidiaries of the Group at the end of the reporting period is as follows:

Principal activities	Country of incorporation and operation	Number of non-wholly owned subsidiaries held		
		30 September 2019	30 September 2018	1 October 2017
Investment holding	Singapore	1	1	1
Operations and management of restaurants	PRC	2	2	2

Details of non-wholly owned subsidiaries that have material non-controlling interests to the Group are disclosed below:

Place of incorporation and principal Name of place of subsidiaries business		interes	ortion of ownersts and voting by non-control interests	rights		t (loss) alloca ontrolling into		non-c	Accumulated ontrolling into	
		30 September 2019	30 September 2018	1 October 2017	30 September 2019	30 September 2018	1 October 2017	30 September 2019	30 September 2018	1 October 2017
		%	%	%	\$'000	\$'000	\$'000	\$'000	\$'000	\$'000
JBT (China) Pte Ltd	Singapore	30	30	30	(226)	(157)	547	1,853	2,109	2,274
JBHG F&B Services	PRC	49	49	49	(587)	(248)	21	1,386	2,019 <sup>(i)</sup>	955 <sup>(i)</sup>
(Beijing) Co Ltd					(813)	(405)	568	3,239	4,128	3,229

 $<sup>\</sup>hbox{(i)} \qquad \hbox{Includes capital contribution from non-controlling interest in a subsidiary net of exchange}.$ 

As at 30 September 2019

## 10 INVESTMENTS IN SUBSIDIARIES (cont'd)

Summarised financial information in respect of each of the Group's subsidiaries that has material non-controlling interests is set out below. The summarised financial information below represents amounts before intra Group eliminations.

	JBT (China) Pte Ltd			JBHG F&B Services (Beijing) Co Ltd			
	30 September 2019	30 September 2018	1 October 2017	30 September 2019	30 September 2018	1 October 2017	
	\$'000	\$'000	\$'000	\$'000	\$'000	\$'000	
Current assets	5,213	5,367	6,648	933	1,850	1,283	
Non-current assets	2,449	3,894	3,584	2,322	3,097	1,305	
Current liabilities	(1,682)	(2,395)	(2,778)	(398)	(817)	(506)	
Equity attributable to owners of the Company	4,127	4,806	5,180	1,471	2,106	1,061	
Non-controlling interests	1,853	2,060	2,274	1,471	2,100	1,001	
Non-controlling interests		·	2,214	1,300			
Revenue	20,371	24,257	23,925	6,729	7,034	1,486	
Expenses	(21,125)	(24,780)	(22,101)	(7,927)	(7,540)	(1,443)	
(Loss) Profit for the year	(754)	(523)	1,824	(1,198)	(506)	43	
(Loss) Profit attributable to owners of the Company	(528)	(366)	1,277	(611)	(258)	22	
(Loss) Profit attributable to non-controlling interests	(226)	(157)	547	(587)	(248)	21	
(Loss) Profit for the year	(754)	(523)	1,824	(1,198)	(506)	43	
Other comprehensive loss attributable to owners of the Company Other comprehensive loss	(92)	(87)	(1)	(100)	-	_	
attributable to non-controlling interests	(30)	(37)	(66)	(46)	_	_	
Other comprehensive loss for the year	(122)	(124)	(67)	(146)	-	_	
Total comprehensive (loss) income attributable to owners of the Company Total comprehensive (loss)	(620)	(453)	1,234	(711)	(258)	22	
income attributable to non-controlling interests	(256)	(194)	481	(633)	(248)	21	
Total comprehensive (loss) income for the year	(876)	(647)	1,715	(1,344)	(506)	43	
Net cash (outflow) inflow from operating activities	(169)	984	4,466	(423)	(647)	54	
Net cash inflow (outflow) from investing activities	50	(1,740)	(436)	(31)	(2,032)	(1,352)	
Net cash inflow from financing activities	_	_	_	_	2,677	2,041	
Net cash (outflow) inflow	(119)	(756)	4,030	(454)	(2)	743	

As at 30 September 2019

#### 11 INVESTMENTS IN ASSOCIATES

		Group	
	30	30	1
	September	September	October
	2019	2018	2017
	\$'000	\$'000	\$'000
Unquoted equity shares - at cost	2,494	1,917	784
Accumulated impairment losses	_	_	(500)
Share of post-acquisition (loss) profit, net dividend received	(1,048)	151	266
	1,446	2,068	550

Movement in allowance for impairment loss for investments in associates:

		Group		
	30	30	1	
	September	September	October	
	2019	2018	2017	
	\$'000	\$'000	\$'000	
At beginning of the year	_	500	500	
Reversal in allowance recognised in profit or loss	_	(500)	_	
At end of the year	_	_	500	

In 2017, the Group carried out a review of the investments in associates having regard to the existing performance of the associates that had indicators of impairment and concluded that no further impairment loss is necessary. In 2018, the Group assessed the recoverable amount of its investments in associates based on the net asset position of the investees, which approximate its fair value. As a result, the assessment led to a reversal of allowance for impairment loss of \$500,000.

In 2019, no further allowance/reversal is made to impairment movement.

Details of the Group's associates as at 30 September 2019 are as follows:

Name of associate	Principal activities	Place of incorporation and operation	Proportion of ownership interests and voting power held			
			2019	2018	2017	
Associates held by Jumbo Group of Restaurants Pte. Ltd.			%	%	%	
Seafood Republic Pte. Ltd. ("SRPL") (1)	Operation and management of restaurants.	Singapore	20	20	20	
Singapore Seafood Republic Pte. Ltd. ("SSRPL") (1)(2)(3)	Investment holding.	Singapore	27	27	27	
SSR Sentosa Pte. Ltd. ("SSR Sentosa") (1)(2)	Operation and management of restaurants.	Singapore	27	27	27	
Associates held by Jumbo F&B Services Pte. Ltd.						
Vista F&B Services Pte. Ltd. ("VSPL") (1)	Operation and management of restaurants.	Singapore	49	49	-	
Ho Sing Foods Co. Ltd. ("HSFL") (4)	Operation and management of restaurants.	Taiwan	49	49	-	
JD F&B Inc. ("JDFB") (4)(5)	Operation and management of restaurants.	Korea	50	-	-	

As at 30 September 2019

#### 11 INVESTMENTS IN ASSOCIATES (cont'd)

- (1) Audited by Deloitte & Touche LLP, Singapore
- (2) Although the Group holds 100% equity interests in SSR Sentosa, management has assessed that SSRPL, rather than the Group, has the ability to direct the relevant activities of SSR Sentosa because of a loan financing arrangement by SSRPL to SSR Sentosa which gives SSRPL authority to direct the activities of SSR Sentosa that significantly affect the returns of SSR Sentosa. As SSRPL is an associate of the Group, SSR Sentosa is deemed to be an associate of the Group.
- (3) In 2017, the Group had not recognised profits amounting to \$198,000 for SSRPL as the investment in SSRPL had been fully impaired. The accumulated losses not recognised were \$16,000.
- (4) The latest available management accounts were used for consolidation purposes.
- (5) Newly incorporated in 2019.

Summarised financial information of the Group's material associates, SRPL, VSPL and HSFL are set out below. The summarised financial information below represents amounts shown in the associates' financial statements prepared in accordance with FRSs.

	SRPL			VSPL			HSFL		
	2019	2018	2017	2019	2018	2017	2019	2018	2017
	\$'000	\$'000	\$'000	\$'000	\$'000	\$'000	\$'000	\$'000	\$'000
Current assets	911	1,542	2,180	1,366	2,110	_	1,816	1,156	_
Non-current assets	702	542	542	2,461	1,236	_	3,644	3,915	_
Current liabilities	(329)	(65)	(1,210)	(1,449)	(630)	_	(2,859)	(2,560)	_
Non-current liabilities	(2)	(2)	(2)	(2,500)	(2,500)	_	(2,771)	(1,208)	
Revenue	610	660	711	4,859	1,964	_	9,445	5,268	_
Profit (Loss) for the year	593	507	672	(339)	(285)	_	(1,531)	(627)	

Reconciliation of the above summarised financial information to the carrying amount of the interests in SRPL, VSPL and HSFL recognised in these consolidated financial statements:

	SRPL			VSPL			HSFL		
	2019	2018	2017	2019	2018	2017	2019	2018	2017
	\$'000	\$'000	\$'000	\$'000	\$'000	\$'000	\$'000	\$'000	\$'000
Net assets of the associates	1,282	2,017	1,510	(122)	216	_	(170)	1,303	_
Proportion of the Group's ownership interest	20%	20%	20%	49%	49%	_	49%	49%	_
Carrying amount of the Group's interest	256	404	302	_	106	_	_	638	_

The Group has not recognised any profit from operations of associates that are not individually material for the years ended 30 September 2019 and 2018 and 1 October 2017.

#### 12 OTHER INVESTMENT

		Group			
	30 September 2019	30 September 2018	1 October 2017		
	\$'000	\$'000	\$'000		
Financial assets at fair value through other comprehensive income	75	75 <sup>(*)</sup>	75 <sup>(*)</sup>		

As at 30 September 2019

#### 12 OTHER INVESTMENT (cont'd)

The investment in unquoted equity investments represents 15% equity interest in Slappy Cakes (Singapore) Pte Ltd, a company incorporated in Singapore. With the adoption of SFRS(I) 9, this investment is measured at fair value through other comprehensive income in 2019.

This investment is not held for trading. Instead, this is held for medium to long-term strategic purposes. Accordingly, management has elected to designate this measurement at FVTOCI as they believe that recognising short-term fluctuations in this investment's fair value in profit or loss would not be consistent with the Group's strategy of holding this investment for long-term purposes and realising its performance potential in long run.

(\*) In 2017 and 2018, this was classified as "available-for-sale" being unquoted equity shares measured, at cost.

#### 13 INVESTMENTS AT FAIR VALUE THROUGH PROFIT OR LOSS ("FVTPL")

	Group			
	30	30	1	
	September 2019	September 2018	October 2017	
	\$'000	\$'000	\$'000	
Equity investments - FVTPL Fair value loss included in profit or loss for the year	3,708	4,000	_	
as part of "other income"	(507)	(292)	_	
	3,201	3,708	_	

The shareholdings in these equity investments represent less than 20% of interests. Theses investments are measured at fair value through profit or loss in accordance with SFRS(I) 9 *Financial Instruments* as they represent an identified portfolio of investments which the Group manages together with an intention of profit taking.

Investments at fair value through profit or loss are denominated in Singapore dollars.

Changes in the fair value of investments at fair value through profit or loss, amounting to \$507,000 (30 September 2018: \$292,000) have been included in profit or loss for the year as part of "other income".

#### 14 GOODWILL

Goodwill acquired in a business combination is allocated, at acquisition, to the cash generating units ("CGU") that are expected to benefit from that business combination.

The Group tests goodwill annually for impairment, or more frequently if there are indications that goodwill might be impaired.

The recoverable amount of the CGU, relating to Ng Ah Sio Investments Pte. Ltd. and its business in Ng Ah Sio Bak Kut Teh, is determined from a value in use calculation. The key assumptions for the value in use calculations are those regarding the discount rates, growth rates and expected changes to selling prices and direct costs during the period. Management estimates discount rates using pre-tax rates that reflect current market assessments of the time value of money and the risks specific to the CGU. The growth rates are based on industry growth forecasts. Changes in selling prices and direct costs are based on past practices and expectations of future changes in the market.

The Group prepares cash flow forecasts derived from the most recent financial budget approved by management for the next five years based on an estimated growth rate of 2% (30 September 2018 : 1% and 1 October 2017 : 3%) and at a discount rate of 8.1% (30 September 2018 : 9.3% and 1 October 2017 : 9.3%) per annum.

As at 30 September 2019, any reasonably possible change to the key assumptions applied are not likely to cause the recoverable amounts to be below the carrying amounts of the CGU.

For the years ended 30 September 2019 and 2018 and 1 October 2017, management has assessed that no allowance for impairment was required.

As at 30 September 2019

## 15 PROPERTY, PLANT AND EQUIPMENT

	Audio, visual and office equipment	Kitchen equipment and utensils	Furniture and fittings	Renovation	Leasehold industrial properties	Motor vehicles	Work in progress	Total
	\$'000	\$'000	\$'000	\$'000	\$'000	\$'000	\$'000	\$'000
Group								
Cost:								
At 1 October 2017	4,759	7,516	5,775	17,910	4,941	1,473	1,146	43,520
Additions	382	983	420	3,413	-	81	1,257	6,536
Disposals	(409)	(256)	(444)	(938)	-	(62)	(40)	(2,149)
Reclassifications	1,031	270	6	167	-	_	(1,474)	_
Exchange difference	(13)	(43)	(5)	(136)	_	_	_	(197)
At 30 September 2018	5,750	8,470	5,752	20,416	4,941	1,492	889	47,710
Additions	823	803	1,039	3,065	_	192	899	6,821
Disposals	(716)	(549)	(905)	(1,462)	_	(80)	_	(3,712)
Reclassifications	59	_	185	719	_	_	(963)	_
Reinstatement cost written back	_	_	_	(219)	_	_	_	(219)
Exchange difference	(23)	(61)	(10)	(230)	_	_	_	(324)
At 30 September 2019	5,893	8,663	6,061	22,289	4,941	1,604	825	50,276
Accumulated depreciation:								
At 1 October 2017	3,562	4,056	4,035	11,160	882	443	_	24,138
Depreciation for the year	850	967	641	2,125	105	145	_	4,833
Disposals	(381)	(219)	(385)	(894)	_	(62)	_	(1,941)
Exchange difference	(10)	(20)	(2)	(99)	_	_	_	(131)
At 30 September 2018	4,021	4,784	4,289	12,292	987	526	_	26,899
Depreciation for the year	823	982	784	2,586	105	158	_	5,438
Disposals	(631)	(533)	(886)	(1,310)	_	(74)	_	(3,434)
Reinstatement cost written	,	( )	( /	( , , ,		( )		( , ,
back	-	_	_	(219)	-	_	_	(219)
Exchange difference	(1)	(25)	14	(160)	_	_	_	(172)
At 30 September 2019	4,212	5,208	4,201	13,189	1,092	610	-	28,512
Carrying amount:								
At 30 September 2019	1,681	3,455	1,860	9,100	3,849	994	825	21,764
At 30 September 2018	1,729	3,686	1,463	8,124	3,954	966	889	20,811
At 1 October 2017	1,197	3,460	1,740	6,750	4,059	1,030	1,146	19,382

The cost of fully depreciated assets still in use for the Group amounted to 12,557,000 (30 September 2018 : 14,152,000 and 1 October 2017 : 13,328,000).

As at 30 September 2019

#### 16 CLUB MEMBERSHIPS

		Group				
	30	30	1			
	September	September	October			
	2019	2018	2017			
	\$'000	\$'000	\$'000			
Country club memberships, at cost	273	273	273			
Less: Allowance for impairment	(35)	(35)	(35)			
	238	238	238			

#### 17 TRADE AND OTHER PAYABLES

		Group			Company			
	30 September 2019	30 September 2018	1 October 2017	30 September 2019	30 September 2018	1 October 2017		
	\$'000	\$'000	\$'000	\$'000	\$'000	\$'000		
Trade payables	4,142	4,207	4,746	_	_	_		
Other payables	2,062	2,033	1,139	_	_	_		
Deposits received	704	605	488	_	_	_		
Accrued employee benefits expense	5,473	5,882	2,856	_	_	_		
Accrued directors' fees	58	58	50	58	57	50		
Accrued operating expenses	591	485	506	104	130	125		
Accrued credit expenses	191	191	191	_	_	_		
Deferred revenue	245	325	109	_	_	_		
	13,466	13,786	10,085	162	187	175		

The credit period on purchases of goods is typically 30 days (30 September 2018 : 30 days and 1 October 2017 : 30 days). No interest is charged.

The Group has a loyalty programme which allows members to accumulate credits when they spend in the Group's restaurants. These credits can be off-set against billings from the Group's restaurants and/or redeem for certain merchandise. Accrued credit expense relates to the credits issued under the loyalty programme that are expected to be redeemed but are still outstanding as at the end of the financial year.

Deferred revenue relates to deferred rewards card fees which are recognised as income over the membership period.

#### 18 PROVISION FOR REINSTATEMENT COSTS

	Group			
	30	30	1	
	September	September	October	
	2019	2018	2017	
	\$'000	\$'000	\$'000	
At beginning of year	2,047	1,829	1,618	
Provision during the year	325	316	300	
Writeback during the year	(219)	_	_	
Utilisation of provision	(86)	(98)	(89)	
Exchange loss	(16)	_	_	
At end of year	2,051	2,047	1,829	

Provision for reinstatement costs are estimation to reinstate the Group's leased premises to their original state upon expiry of the respective leases.

As at 30 September 2019

#### 19 DEFERRED TAX LIABILITY

	Accelerated tax depreciation \$'000
Group	
At 1 October 2017 and 30 September 2018	301
Charge to profit or loss for the year	69
At 30 September 2019	370

#### 20 SHARE CAPITAL

	Group and Company						
	30 September	30 September	1 October	30 September	30 September	1 October	
	2019	2019 2018 2017 2019 2018					
	Numb	er of ordinary	shares	\$'000	\$'000	\$'000	
Issued and paid up:							
At the beginning of the year	641,833,000	641,483,000	641,333,000	48,806	48,550	48,441	
Issue of shares for:							
<ul> <li>grant of share awards during the year (1)</li> </ul>	_	350,000	150,000	_	256	109	
At the end of the year	641,833,000	641,833,000	641,483,000	48,806	48,806	48,550	

Fully paid ordinary shares, which have no par value, carry one vote per share and a right to dividend as and when declared by the Company.

(1) On 23 February 2017, the Company granted up to 500,000 share awards to Mr. Ang Kiam Meng under the Performance Share Plan. On 23 March 2017 and 28 February 2018, 150,000 and 350,000 shares were being vested respectively.

#### 21 TREASURY SHARES

	Group and Company		
	Number of ordinary shares	\$'000	
At 1 October 2017 and 30 September 2018	_	_	
Repurchase of treasury shares	1,245,000	487	
Reissue of treasury shares	(100,200)	(40)	
At 30 September 2019	1,144,800	447	

The Company acquired 1,245,000 of its own shares through purchases on Singapore Exchange during the year. The total amount paid to acquire the shares was \$487,000 and has been deducted from shareholders' equity. The shares are held as treasury shares. The Company reissued 100,200 of these shares to the employees of the Group.

 $(11.900)^{(2)}$ 

 $(3.900)^{(2)}$ 

As at 30 September 2019

27.800

9,100

#### 21 TREASURY SHARES (cont'd)

Wendy Ang Chui Yong(1)

Ang Kiam Lian(1)

The proposed participation and grant of share awards ("Awards") to Ms. Wendy Ang Chui Yong and Mr. Ang Kiam Lian who are associates of a controlling shareholder under the Performance Share Plan were approved by shareholders at an EGM held on 31 January 2019.

During the year, the Company granted Awards of 39,700 and 13,000 shares to Ms. Wendy Ang Chui Yong and Mr. Ang Kiam Lian respectively under the Performance Share Plan as follows:

Number of shares comprised in Awards under the Performance Share Plan

			Aggregate issued and/or transferred	
		Aggregate granted since	pursuant to the vesting of Awards	
	Aggregate granted during financial	commencement of scheme to end of	since commencement of scheme to end of	Aggregate not released as at end
Name of participant	year under review (including terms)	financial year under review	financial year under review	of financial year under review

39.700

13,000

(1) The Awards were granted to Ms. Wendy Ang Chui Yong and Mr. Ang Kiam Lian with a vesting period of (a) within 2 months from 31 January 2019 for 30% of shares granted; (b) within 2 months from 1 January 2020 for 30% of shares granted; and (c) within 2 months from 1 January 2021 for 40% of shares granted. The number of shares to be vested will be subject to the achievement of pre-determined performance targets over the performance period.

39.700

13,000

(2) 11,900 and 3,900 shares were allotted and issued to Ms. Wendy Ang Chui Yong and Mr. Ang Kiam Lian respectively on 18 February 2019, pursuant to the vesting of the Awards. The shares were reissued from treasury shares.

During the year, the Company granted Awards under the Performance Share Plan to other employees of the Group as follows:

	Number of sha	res comprised in Awa	rds under the Performar	nce Share Plan
Name of participant	Aggregate granted during financial year under review (including terms)	Aggregate granted since commencement of scheme to end of financial year under review	Aggregate issued and/or transferred pursuant to the vesting of Awards since commencement of scheme to end of financial year under review	Aggregate not released as at end of financial year under review
<u> </u>				
Other employees <sup>(3)</sup>	284,600	284,600	$(84,400)^{(4)}$	200,200

- (3) The Awards were granted to other employees of the Group with a vesting period of (a) within 2 months from 31 January 2019 for 30% of shares granted; (b) within 2 months from 1 January 2020 for 30% of shares granted; and (c) within 2 months from 1 January 2021 for 40% of shares granted. The number of shares to be vested will be subject to the achievement of predetermined performance targets over the performance period.
- (4) 84,400 shares were allotted and issued to other employees of the Group on 18 February 2019 respectively, pursuant to the vesting of the Awards. The shares were reissued from treasury shares.

#### 22 MERGER RESERVE

Merger reserve represents the difference between the nominal amount of the share capital of the subsidiaries at the date on which they were acquired by the Company and the purchase consideration paid by the Company for the acquisition using the principles of merger accounting applicable to business combination under common control.

As at 30 September 2019

## 23 REVENUE

2019	2018
\$'000	\$'000
152,045	153,049
775	360
811	281
153,631	153,690
	152,045 775 811

## Before 1 October 2018

Revenue comprises mainly sales of food and beverages, net of discounts and sales related taxes.

## 24 OTHER INCOME

	Group	
	2019	2018
	\$'000	\$'000
Government credit schemes	366	565
Interest income	342	42
Management fees received from associates	394	243
Dividend income from short-term investments	*	7
Fair value (loss) gains on short-term investments	(4)	10
Customer rewards card fee	709	194
Government grants	488	143
Write back of impairment loss on investment in associates	_	500
Sponsorships	200	136
Insurance claims	25	135
Sale of waste	38	40
Loss on property, plant and equipment written off	(288)	(85)
Gain on disposal of property, plant and equipment	23	_
Fair value loss on investments at fair value through profit or loss	()	(222)
classified under other income	(507)	(292)
Others	594	1,044
	2,380	2,682

<sup>\*</sup> denotes less than a thousand

As at 30 September 2019

## 25 OTHER OPERATING EXPENSES

	Group		
	2019	2018	
	\$'000	\$'000	
Cleaning supplies and services	1,896	2,182	
Credit card commission	1,976	1,960	
General supplies	2,097	2,020	
Repair and maintenance	1,590	1,522	
Professional fees	744	1,199	
Transportation fees	1,186	1,014	
Marketing expense	1,684	1,938	
Other expenses	3,728	3,535	
	14,901	15,370	

#### **26 INCOME TAX EXPENSE**

	Group	
	2019	2018
	\$'000	\$'000
Tax expense comprises:		
Current tax		
- Current year	2,577	2,337
- Underprovision in respect of prior years	360	476
Withholding tax	90	63
Deferred tax – current year (Note 19)	69	_
	3,096	2,876

Domestic income tax is calculated at 17% (2018: 17%) of the estimated assessable profit for the year. Taxation for other jurisdictions is calculated at the rates prevailing in the relevant jurisdictions.

The total charge for the year can be reconciled to the accounting profit as follows:

	Group	
	2019	2018
	\$'000	\$'000
Profit before tax	13,951	13,493
Income tax calculated at 17% (2018 : 17%)	2,372	2,294
Tax effect of expenses that are not deductible in determining taxable profit	216	287
Tax effect of share of results of associates	204	20
Tax effect of deduction from tax incentives	_	(93)
Tax effect of exempt income	(78)	(83)
Effect of different tax rate of subsidiaries operating in other jurisdiction	(84)	(6)
Effect of tax rebates	(30)	(20)
Tax effect of withholding tax	90	63
Underprovision of current tax in respect of prior years	360	476
Others	46	(62)
	3,096	2,876

As at 30 September 2019

#### 26 INCOME TAX EXPENSE (cont'd)

As at the end of the reporting period, the Group have no unutilised tax losses available for offsetting against their future taxable profits.

The realisation of the future income tax benefits from tax loss carryforwards from Singapore companies is available for an unlimited future period subject to the conditions imposed by law including the retention of majority shareholders as defined.

#### 27 SEGMENT INFORMATION

#### Reportable segment

Information reported to the Group's chief operating decision maker for the purposes of resource allocation and assessment of segment performance is specifically focused on the restaurant business which forms the basis of identifying the operating segments of the Group under SFRS(I) 8 *Operating Segments*. The aggregated restaurant business is therefore the Group's only reportable segment.

The accounting policies of the reportable segment are the same as the Group's accounting policies described in Note 2.

#### Geographical information

The Group operates in Singapore and the PRC.

The following table provides an analysis of the Group's revenue from external customers based on the geographical location where revenue is generated:

	Group		
	2019	2018	
	\$'000	\$'000	
Sales revenue by geographical market			
Singapore	126,439	122,400	
PRC	27,192	31,290	
Total	153,631	153,690	

The following is an analysis of the carrying amount of segment assets (non-current assets excluding financial instruments, goodwill, club memberships, other investment, investments in associates and investments at fair value through profit or loss) analysed by the geographical location in which the assets are located:

	Gro	Group	
	2019	2018	
	\$'000	\$'000	
Non-current assets			
Singapore	16,992	13,818	
PRC	4,772	6,993	
Total	21,764	20,811	

The non-current assets comprise property, plant and equipment.

#### Information about major customers

There is no single major customer that contributed more than 5% of the Group's total revenue. The revenue is spread over a broad base of customers.

As at 30 September 2019

## 28 PROFIT FOR THE YEAR

Profit for the year has been arrived at after charging (crediting):

	Group	
	2019	2018
	\$'000	\$'000
Employment benefits - directors and key management		
- Salary and allowances	2,580	2,539
- Cost of defined contribution plans	58	61
- Share based payment	_	256
Employment benefits - directors of subsidiaries		
- Salary and allowances	215	386
- Cost of defined contribution plans	17	29
- Share based payment	2	_
Directors' fees of the Company	230	243
Audit fees		
- paid to auditors of the Company	207	207
- paid to other auditors	44	47
Non-audit fees paid to auditors of the Company	70	46
Operating lease expenses	14,098	14,289
Net exchange (gain) loss	(4)	15
Cost of defined contribution plans included in employee benefit expense	2,358	2,308
Rental paid to related parties	96	96

## 29 COMMITMENTS

The Group as a lessee

	Group	
	2019	2018
	\$'000	\$'000
Minimum lease payments under operating leases recognised as an expense:		
- operating lease rental	11,882	11,791
- contingent lease rental	2,216	2,498
	14,098	14,289

The Group has operating lease agreements for restaurant outlets and office premises. The lease typically runs for a period of three to eight years, with an option to renew the lease contract after that date. The lease term does not contain restrictions on the Group's activities concerning dividends, additional debt or further leasing.

As at 30 September 2019

#### 29 COMMITMENTS (cont'd)

Operating lease commitments

At the end of the financial year, the Group has outstanding commitments under non-cancellable operating leases, which fall due as follows:

	Group	
	2019	2018
	\$'000	\$'000
Within one year	11,803	12,235
Within two to five years	13,380	14,917
More than 5 years	556	1,256
	25,739	28,408

Contingent rental for the Group payable at certain percentage of monthly gross turnover has been excluded from the minimum lease rental commitments above.

#### 30 EARNINGS PER SHARE

The calculation of the earnings per share attributable to the ordinary owners of the Company is based on the following data:

	Group	
	2019 20	
	\$'000	\$'000
Earnings per ordinary share ("EPS")		
Profit attributable to owners of the Company (\$'000)	11,668	11,022
Weighted average number of ordinary shares for purpose of earnings per share ('000)	639,321	641,688
EPS - Basic and diluted (cents)	1.8	1.7

There were no dilutive equity instruments for 2019 and 2018.

There is no dilution as no share options were granted or were outstanding during the financial year.

The weighted average number of ordinary shares used for the calculation of earnings per share for the comparatives have been adjusted for the effect of vesting of share awards.

The weighted average number of shares also takes into account the weighted average effect of changes in treasury shares transactions during the year.

#### 31 DIVIDENDS

2017

On 26 January 2017, the Company declared a tax-exempt (one-tier) final cash dividend of 1.7 cents per share amounting to \$10,903,000 for the financial year ended 30 September 2016. The dividend has been paid on 17 February 2017 to the respective shareholders.

On 12 May 2017, the Company declared a tax-exempt (one-tier) interim cash dividend of 0.5 cents per share amounting to \$3,207,000 for the financial year ended 30 September 2017, which was paid on 8 June 2017.

As at 30 September 2019

#### 31 DIVIDENDS (cont'd)

#### 2018

On 29 January 2018, the Company declared a tax-exempt (one-tier) final cash dividend of 0.5 cents and a tax exempt (one-tier) special dividend of 0.7 cents per share amounting to \$3,208,000 and \$4,490,000 respectively for the financial year ended 30 September 2017, which was paid on 14 February 2018.

On 15 May 2018, the Company declared a tax-exempt (one-tier) interim cash dividend of 0.5 cents per share amounting to \$3,209,000 for the financial year ended 30 September 2018, which was paid on 7 June 2018.

#### 2019

On 31 January 2019, the Company declared a tax-exempt (one-tier) final cash dividend of 0.7 cents per share amounting to \$4,488,000 for the financial year ended 30 September 2018, which was paid on 18 February 2019.

On 14 May 2019, the Company declared a tax-exempt (one-tier) interim cash dividend of 0.5 cents per share amounting to \$3,206,000 for the financial year ended 30 September 2019, which was paid on 4 June 2019.

In respect of the current year, the directors proposed a tax-exempt (one-tier) final cash dividend of 0.7 cents to be paid to shareholders. These dividends will be subject to approval by shareholders at the Annual General Meeting and have not been included as liabilities in the financial statements. The total estimated dividends to be paid is \$4,487,000.

#### 32 RECLASSIFICATIONS

Below reclassifications have been made to prior year's financial statements to enhance comparability with current year's financial statements. As a result, certain line items have been amended in the statement of profit or loss and other comprehensive income and the related notes to the financial statements. Comparative figures have been adjusted to conform to current year's presentation.

	2018
	\$'000
As previously reported under revenue	153,049
Franchise income classified under revenue (1)	641
After reclassification	153,690
As previously reported under other income	3,615
Franchise income classified under revenue (1)	(641)
Fair value loss on investments at fair value through profit or loss classified under other income (2)	(292)
After reclassification	2,682
As previously disclosed under other operating expenses	(15,662)
Fair value loss on investments at fair value through profit or loss classified under other income (2)	292
After reclassification	(15,370)

<sup>(1)</sup> Franchise income of \$641,000 was reclassified from other income to revenue as franchise income was one of the revenue stream of the Group.

<sup>(2)</sup> Fair value loss on investments at fair value through profit or loss of \$292,000 was reclassified from other operating expenses to net against other income due to the nature of the investment to generate returns.

As at 30 September 2019

#### 33 ADOPTION OF A NEW FINANCIAL REPORTING FRAMEWORK

The Group and the Company adopted the new financial reporting framework - Singapore Financial Reporting Standards (International) ("SFRS(I)") for the first time for financial year ended 30 September 2019 and SFRS(I) 1 First-time Adoption of Singapore Financial Reporting Standards (International) has been applied in the first set of SFRS(I) financial statements. SFRS(I) is identical to the International Financial Reporting Standards ("IFRS") as issued by the International Accounting Standards Board ("IASB").

As a first-time adopter of SFRS(I), the Group and the Company have applied retrospectively, accounting policies based on each SFRS(I) effective as at end of the first SFRS(I) reporting period (30 September 2019), except for areas of exceptions and optional exemptions set out in SFRS(I) 1.

There is no material change to the Group's and the Company's previous accounting policies under FRS or material adjustments on the initial transition to the new framework, even with the application of SFRS(I) 9 and SFRS(I) 15 which are effective at the same time.

The Group has elected to apply the short-term exemption under SFRS(I) 1.E1 to adopt SFRS(I) 9 on 1 January 2018. Accordingly, the requirements of Financial Reporting Standards in Singapore ("FRS") 39 Financial Instruments: Recognition and Measurement are applied to financial instruments up to the financial year ended 30 September 2018. At the same time, the Group is exempted from complying with SFRS(I) 7 Financial Instruments: Disclosures for the comparative period to the extent that the disclosures required by the SFRS(I) 7 relate to the items within scope of SFRS(I) 9.

As a result, the requirements under FRS are applied in place of the requirements under SFRS(I) 7 and SFRS(I) 9 to comparative information about items within the scope of the SFRS(I) 9.

#### 34 STANDARDS ISSUED BUT NOT EFFECTIVE

At the date of authorisation of these financial statements, the following SFRS(I) pronouncements were issued but not effective and are expected to have an impact to the Group and the Company in the periods of their initial application.

Effective for annual periods beginning on or after 1 January 2019

- SFRS(I) 16 Leases.
- SFRS(I) INT 23 Uncertainty over Income Tax Treatments.
- Amendments to SFRS(I) 1-28 Long-term Interests in Associates and Joint Ventures
- Annual Improvements to SFRS(I)s 2015-2017 Cycle

#### Effective date is deferred indefinitely

• Amendments to SFRS(I) 10 Consolidated Financial Statements and SFRS(I) 1-28 Investments in Associates and Joint Ventures: Sale or Contribution of Assets between an Investor and its Associate or Joint Venture.

Management anticipates that the adoption of the above SFRS(I), SFRS(I) INT and amendments to SFRS(I)s in future periods will not have a material impact on the financial statements of the Group and of the Company in the period of their initial adoption except for the following:

As at 30 September 2019

#### 34 STANDARDS ISSUED BUT NOT EFFECTIVE (cont'd)

#### SFRS(I) 16 Leases

The standard provides a comprehensive model for the identification of lease arrangements and their treatment in the financial statements of both lessees and lessors. The identification of leases, distinguishing between leases and service contracts, are determined on the basis of whether there is an identified asset controlled by the customer.

Significant changes to lessee accounting are introduced, with the distinction between operating and finance leases removed and assets and liabilities recognised in respect of all leases (subject to limited exemptions for short-term leases and leases of low value assets). The standard maintains substantially the lessor accounting approach under the existing framework.

SFRS(I) 1-17 does not require the recognition of any right-of-use asset or liability for future payments for the operating leases the Group enters into. Under SFRS(I) 16, the Group may be required to recognise a right-of-use asset and a corresponding liability in respect of all these leases unless they qualify for low value or short-term leases upon the application of SFRS(I) 16. Additional disclosures may also be made with respect to leases, including any significant judgement and estimation made in distinguishing between leases and service contracts, on the basis of whether an identified asset controlled by the customer exists.

As at 30 September 2019, the Group has non-cancellable operating lease commitments as disclosed in Note 29. A preliminary assessment indicates that these arrangements will meet the definition of a lease under SFRS(I) 16, and hence the Group will recognise a right-of-use asset and a corresponding liability in respect of all these leases unless they qualify for low value or short-term leases upon application of SFRS(I) 16. The new requirement to recognise a right-of-use asset and a related lease liability is expected to have a significant impact on the amounts recognised in the Group's financial statements and management is currently assessing its potential impact.

#### 35 SUBSEQUENT EVENTS

The Company's indirect wholly-owned subsidiary, Jumbo F&B Services Pte. Ltd. ("JFB"), had on 21 November 2019 entered into a joint venture agreement with Baipin Co., Ltd. ("Baipin"), pursuant to which a joint venture company, Jumbo F&B Services (Taiwan) Co., Ltd, in the Republic of China ("Taiwan") has been incorporated to assume the business and certain assets and liabilities relating to the Jumbo Seafood operations (including the franchise agreement for the operation of JUMBO Seafood restaurants in Taiwan) of Ho Sing Food Co., Ltd ("Ho Sing").

Ho Sing is a joint venture company incorporated in Taiwan in which Baipin and JFB have a 51% and 49% equity interest respectively and is the franchisee for Ng Ah Sio Bak Kut Teh outlets in Taiwan.

# **Statistics of Shareholdings**

#### As at 5 December 2019

Total number of issued ordinary shares : 641,833,000
Total number of issued ordinary shares excluding treasury shares : 640,688,200
Total number of treasury shares held : 1,144,800

Percentage of treasury shares held against the total number of issued

ordinary shares excluding treasury shares : 0.18%

Class of shares : Ordinary shares

Voting rights : On a poll: 1 vote for each ordinary share

Number of subsidiary holdings : N

#### **BREAKDOWN OF SHAREHOLDINGS BY RANGE**

AS AT 5 DECEMBER 2019

Size of Shareholdings	No. of Shareholders	% of Shareholders	No. of Shares	% of Issued Share Capital*
1 - 99	2	0.07	49	0.00
100 - 1,000	190	6.77	128,200	0.02
1,001 - 10,000	1,255	44.71	8,463,900	1.32
10,001 - 1,000,000	1,327	47.27	77,264,084	12.06
1,000,001 AND ABOVE	33	1.18	554,831,967	86.60
TOTAL	2,807	100.00	640,688,200	100.00

<sup>\*</sup> The shareholding percentage is calculated based on the number of issued ordinary shares of the Company excluding treasury shares.

#### TWENTY LARGEST SHAREHOLDERS

AS AT 5 DECEMBER 2019

No.	Name of Shareholder	No. of Shares	% of Issued Share Capital
1	JBO HOLDINGS PTE LTD	292,044,265	45.58
2	CITIBANK NOMINEES SINGAPORE PTE LTD	67,077,500	10.47
3	TAN GEE JIAN	42,254,900	6.60
4	ANG HON NAM @NG NAM TECK	21,503,892	3.36
5	DBS NOMINEES PTE LTD	17,597,400	2.74
6	SEE BOON HUAT	10,350,000	1.62
7	ANG KIAM MENG	10,223,863	1.60
8	KOH AH SAY @ SEE BOON CHYE	8,178,700	1.28
9	PALM BEACH SEAFOOD RESTAURANT PTE LTD	8,000,000	1.25
10	NG SIAK HAI	7,934,704	1.24
11	ORCHID 1 INVESTMENTS PTE LTD	7,933,400	1.24
12	DB NOMINEES (SINGAPORE) PTE LTD	6,966,900	1.08
13	NG NAM HUAT	5,633,600	0.88
14	NG NAM SOON	5,633,600	0.88
15	PHILLIP SECURITIES PTE LTD	4,645,900	0.72
16	NSH HOLDINGS PTE LTD	3,594,000	0.56
17	RAFFLES NOMINEES (PTE) LIMITED	3,441,725	0.54
18	TAN YONG CHUAN JACQUELINE	3,006,352	0.47
19	CHRISTINA ANG CHWEE HUAN	2,512,942	0.39
20	BPSS NOMINEES SINGAPORE (PTE.) LTD.	2,340,800	0.36
	TOTAL	530,874,443	82.86

<sup>\*</sup> The shareholding percentage is calculated based on the number of issued ordinary shares of the Company excluding treasury shares.

# **Statistics of Shareholdings**

As at 5 December 2019

#### SUBSTANTIAL SHAREHOLDERS

(as recorded in the Register of Substantial Shareholders)

Name of Substantial Shareholders	Direct Interest		Deemed Inte	erest
	No. of Shares	%	No. of Shares	%
JBO Holdings Pte. Ltd.	292,044,265	45.6	_	_
Tan Gee Jian	42,254,900	6.6	_	_
Ron Sim Chye Hock	64,166,600	10.0	_	_
Ang Hon Nam (1)	21,503,892	3.4	292,044,265	45.6

#### Note:

(1) Ang Hon Nam is entitled to exercise not less than 20.0% of the votes attached to the voting shares in JBO Holdings Pte. Ltd.. Ang Hon Nam is deemed interested in the shares held by JBO Holdings Pte. Ltd. by virtue of Section 7 of the Companies Act.

#### **PUBLIC FLOAT**

Based on the information available to the Company as at 5 December 2019, approximately 31.8% of the total number of issued shares in the Company was held in the hands of the public as defined in the Catalist Rules. Accordingly, Rule 723 of the Catalist Rules has been complied with.

# **Notice of Annual General Meeting**

**NOTICE IS HEREBY GIVEN** that the annual general meeting ("**AGM**") of JUMBO GROUP LIMITED (the "**Company**") will be held at 190 Keng Lee Road, Chui Huay Lim Club, Singapore 308409 on Friday, 17 January 2020 at 9.00 a.m. for the following purposes:

#### **AS ORDINARY BUSINESS**

- 1. To receive and adopt the Directors' Statement and Audited Financial Statements of the Company for the financial year ended 30 September 2019 ("FY2019") together with the Auditors' Report thereon. (Resolution 1)
- 2. To approve a final tax exempt (one-tier) dividend of \$\$0.007 per share for FY2019.

(Resolution 2)

3. To note the retirement of Mr. Ron Sim Chye Hock who is retiring pursuant to Regulation 90 of the Constitution of the Company:

(Note: Mr. Ron Sim Chye Hock will not be seeking re-election and will retire as Director of the Company on 17 January 2020 at the close of the AGM. Upon retirement of Mr. Ron Sim Chye Hock as a Director of the Company, he will cease to be a Non-Executive Director of the Company.)

4. To re-elect the following Directors retiring pursuant to Regulation 89 of the Constitution of the Company:

Mr. Ang Kiam Meng

(Regulation 89) [See Explanatory Note (i)]

(Resolution 3) (Resolution 4)

Dr. Lim Boh Soon

(Regulation 89) [See Explanatory Note (ii)]

... 0000

5. To approve the payment of Directors' fees of up to \$240,000 for the financial year ending 30 September 2020.

(Resolution 5)

- 6. To re-appoint Deloitte & Touche LLP as the Company's Auditors and to authorise the Directors to fix their remuneration. (Resolution 6)
- 7. To transact any other ordinary business which may properly be transacted at an AGM.

#### **AS SPECIAL BUSINESS**

To consider and if thought fit, to pass the following resolutions as Ordinary Resolutions, with or without any modifications:

8. Authority to allot and issue shares in the capital of the Company - Share Issue Mandate

"That, pursuant to Section 161 of the Companies Act, Cap. 50 (the "Companies Act"), the Constitution of the Company and the Listing Manual of the Singapore Exchange Securities Trading Limited ("SGX-ST"), Section B: Rules of Catalist ("Catalist Rules") the Directors of the Company be and are hereby authorised to:

- (i) issue shares in the Company ("Shares") whether by way of rights, bonus or otherwise; and/or
- (ii) make or grant offers, agreements or options (collectively, "**Instruments**") that might or would require Shares to be issued, including but not limited to the creation and issue of (as well as adjustments to) warrants, debentures or other instruments convertible into Shares, at any time and upon such terms and conditions and for such purposes and to such persons as the Directors may in their absolute discretion deem fit; and
- (iii) issue Shares in pursuance of any Instrument made or granted by the Directors while this authority is in force (notwithstanding that such issue of Shares pursuant to the Instrument may occur after the expiration of the authority contained in this resolution), provided that:
  - (A) the aggregate number of Shares issued pursuant to such authority (including Shares to be issued in pursuance of the Instruments made or granted pursuant to this resolution) does not exceed 100.0% of the total number of issued Shares (excluding treasury shares and subsidiary holdings) in the capital of the Company (as calculated in accordance with sub-paragraph (B) below), of which the aggregate number of Shares to be issued other than on a pro rata basis to the then existing shareholders of the Company ("Shareholders") (including Shares to be issued in pursuance of Instruments made or granted pursuant to this authority) does not exceed 50.0% of the total number of issued Shares (excluding treasury shares and subsidiary holdings) in the capital of the Company (as calculated in accordance with sub-paragraph (B) below);

# **Notice of Annual General Meeting**

- (B) (subject to such manner of calculation as may be prescribed by the SGX-ST) for the purpose of determining the aggregate number of Shares that may be issued under sub-paragraph (A) above, the total number of issued Shares shall be based on the total number of issued Shares in the capital of the Company (excluding treasury shares and subsidiary holdings) at the time of the passing of this resolution, after adjusting for:
  - (a) new Shares arising from the conversion or exercise of convertible securities;
  - (b) (where applicable) new Shares arising from exercising share options or vesting of share awards outstanding or subsisting at the time this authority is passed, provided the options or awards were granted in compliance with the Catalist Rules;
  - (c) any subsequent bonus issue, consolidation or sub-division of Shares;
- (C) in exercising the authority conferred by this resolution, the Company shall comply with the provisions of the Catalist Rules for the time being in force (unless such compliance has been waived by the SGX-ST) and the Constitution of the Company for the time being in force; and
- (D) (unless revoked or varied by the Company in a general meeting), the authority conferred by this resolution shall continue in force until the conclusion of the next AGM or the date by which the next AGM is required by law to be held, whichever is earlier."

[See Explanatory Note (iii)] (Resolution 7)

#### 9. Authority to allot and issue Shares under the Jumbo Employee Share Option Scheme

"That pursuant to Section 161 of the Companies Act, the Directors be and are hereby authorised and empowered to grant options in accordance with the Jumbo Employee Share Option Scheme ("Share Option Scheme") and allot and issue from time to time such number of Shares in the capital of the Company to the holders of options granted by the Company under the Share Option Scheme established by the Company upon the exercise of such options in accordance with the terms and conditions of the Share Option Scheme, provided always that the aggregate number of Shares issued and/or issuable pursuant to the Share Option Scheme, the Jumbo Performance Share Plan and any other share based incentive schemes of the Company shall not exceed 15.0% of the total number of issued Shares (excluding treasury shares and subsidiary holdings) in the capital of the Company from time to time; and that such authority shall, unless revoked or varied by the Company in a general meeting, continue in force until the conclusion of the next AGM or the date by which the next AGM is required by law to be held, whichever is earlier." [See Explanatory Note (iv)] (Resolution 8)

#### Authority to allot and issue Shares under the Jumbo Performance Share Plan

"That pursuant to Section 161 of the Companies Act, the Directors be and are hereby authorised and empowered to grant awards in accordance with the Jumbo Performance Share Plan ("Performance Share Plan") and allot and issue from time to time such number of Shares in the capital of the Company to the holders of awards granted by the Company under the Performance Share Plan established by the Company upon the vesting of such share awards in accordance with the terms and conditions of the Performance Share Plan, provided always that the aggregate number of Shares issued and/or issuable pursuant to the Share Option Scheme, the Performance Share Plan and any other share based incentive schemes of the Company shall not exceed 15.0% of the total number of issued Shares (excluding treasury shares and subsidiary holdings) in the capital of the Company from time to time; and that such authority shall, unless revoked or varied by the Company in a general meeting, continue in force until the conclusion of the next AGM or the date by which the next AGM is required by law to be held, whichever is earlier."

[See Explanatory Note (v)] (Resolution 9)

By Order of the Board

Chee Yuen Li, Andrea Secretary

Singapore, 2 January 2020

# **Notice of Annual General Meeting**

#### **Explanatory Notes:**

- (i) Detailed information on Mr. Ang Kiam Meng can be found in the Company's annual report 2019. Mr. Ang Kiam Meng, if re-elected as Director, will remain as CEO and Executive Director of the Company, and as a member of the Nominating Committee and Investment Committee. Mr. Ang Kiam Meng is the son of Mr. Ang Hon Nam (controlling Shareholder), the spouse of Mdm. Tan Yong Chuan, Jacqueline (Executive Director) and brother of Mrs. Christina Kong Chwee Huan (Executive Director). Saved as disclosed in the Company's annual report 2019, there are no relationships including immediate family relationships between Mr. Ang Kiam Meng and the other Directors, the Company or its 10% Shareholders.
- (ii) Detailed information on Dr. Lim Boh Soon can be found in the Company's annual report 2019. Dr. Lim Boh Soon, if re-elected as Director, will continue to serve as the Chairman of the Nominating Committee and Investment Committee and as a Member of the Audit Committee and Remuneration Committee, and shall be considered independent for the purposes of Rule 704(7) of the Catalist Rules. There are no relationships including immediate family relationships between Dr. Lim Boh Soon and the other Directors, the Company, its related corporations, its 10% Shareholders or its officers.
- (iii) The Ordinary Resolution 7 proposed in item 8 above, if passed, will empower the Directors of the Company to issue Shares, make or grant instruments convertible into Shares and to issue Shares pursuant to such instruments, up to a number not exceeding, in total, 100.0% of the total number of issued Shares (excluding treasury shares and subsidiary holdings) in the capital of the Company, of which up to 50.0% may be issued other than on a pro-rata basis to shareholders.
  - For determining the aggregate number of Shares that may be issued, the total number of issued Shares (excluding treasury shares and subsidiary holdings) will be calculated based on the total number of issued Shares (excluding treasury shares and subsidiary holdings) in the capital of the Company at the time this Ordinary Resolution is passed after adjusting for new Shares arising from the conversion or exercise of any convertible securities or share options or vesting of share awards which are outstanding or subsisting at the time when the Ordinary Resolution 7 is passed and any subsequent bonus issue, consolidation or subdivision of Shares.
- (iv) The Ordinary Resolution 8 proposed in item 9 above, if passed, will empower the Directors of the Company, to allot and issue such number of fully paid Shares upon the exercise of such options in accordance with the provisions of the Share Option Scheme.
- (v) The Ordinary Resolution 9 proposed in item 10 above, if passed, will empower the Directors of the Company, to allot and issue such number of fully paid Shares upon the vesting of such awards in accordance with the provisions of the Performance Share Plan.

#### Notes:

- (1) (a) A member who is not a relevant intermediary is entitled to appoint not more than two proxies to attend, speak and vote at the AGM. Where such member's form of proxy appoints more than one proxy, the proportion of the shareholding concerned to be represented by each proxy shall be specified in the form of proxy. If no proportion is specified, the Company shall be entitled to treat the first named proxy as representing the entire shareholding and any second named proxy as an alternate to the first named or at the Company's option to treat this proxy form as invalid.
  - (b) A member who is a relevant intermediary is entitled to appoint more than two proxies to attend, speak and vote at the AGM, but each proxy must be appointed to exercise the rights attached to a different share or shares held by such member. Where such member's form of proxy appoints more than two proxies, the appointments shall be invalid unless the member specifies the number of shares in relation to which each proxy has been appointed.

"Relevant intermediary" has the meaning ascribed to it in Section 181 of the Companies Act.

- (2) A proxy need not be a member of the Company.
- (3) The instrument appointing a proxy must be deposited at the registered office of the Share Registrar of the Company, M & C Services Private Limited, at 112 Robinson Road, #05-01, Singapore 068902, not less than **72 hours** before the time for holding the AGM.

#### Personal Data Privacy:

By attending the AGM and/or any adjournment thereof or submitting an instrument appointing a proxy(ies) and/or representative(s) to attend, speak and vote at the AGM and/or any adjournment thereof, a member of the Company (i) consents to the collection, use and disclosure of the member's personal data by the Company (or its agents) for the purpose of the processing and administration by the Company (or its agents) of proxies and/or representatives appointed for the AGM and/or any adjournment thereof and the preparation and compilation of the attendance lists, minutes and other documents relating to the AGM and/or any adjournment thereof, and in order for the Company (or its agents) to comply with any applicable laws, listing rules, regulations and/or guidelines (collectively, the "Purposes"), (ii) warrants that where a member discloses the personal data of the member's proxy(ies) and/or representative(s) to the Company (or its agents), the member has obtained the prior consent of such proxy(ies) and/or representative(s) for the collection, use and disclosure by the Company (or its agents) of the personal data of such proxy(ies) and/or representative(s) for the Purposes, and (iii) agrees that the member will indemnify the Company in respect of any penalties, liabilities, claims, demands, losses and damages as a result of the member's breach of warranty.

Mr. Ang Kiam Meng and Dr. Lim Boh Soon are Directors seeking re-election at the forthcoming annual general meeting of the Company to be convened on 17 January 2020 (the "AGM") (collectively, the "Retiring Directors").

Pursuant to Rule 720(5) of the Listing Manual Section B: Rules of Catalist of the SGX-ST (the "Catalist Rules"), the information relating to the Retiring Directors as set out in Appendix 7F of the Catalist Rules, is as set out below:

	Mr. Ang Kiam Meng	Dr. Lim Boh Soon
Date of Appointment	4 February 2015	22 October 2015
Date of last re-appointment	26 January 2017	29 January 2018
Age	57	63
Country of principal residence	Singapore	Singapore
The Board's comments on this appointment (including rationale, selection criteria, and the search and the nomination process)	The re-election of Mr Ang as Group CEO and Executive Director was recommended by the Nominating Committee ("NC") and approved by the Board, after taking into consideration Mr Ang's qualifications, expertise, past experiences and overall contribution since he was appointed as a Director.	The re-election of Dr Lim as Independent Director was recommended by the NC and approved by the Board, after taking into consideration Dr Lim's qualifications, expertise, past experiences and overall contribution since he was appointed as a Director.
Whether appointment is executive, and if so, the area of responsibility	Executive  Mr Ang is appointed as Group CEO and Executive Director and he is responsible for the overall management, operations, strategic planning and business development of the Group.	Non-Executive
Job Title	<ul> <li>Group CEO</li> <li>Executive Director</li> <li>Member of the Nominating and Investment Committees</li> </ul>	<ul> <li>Independent Director</li> <li>Chairman of the Nominating and Investment Committees</li> <li>Member of the Audit and Remuneration Committees</li> </ul>
Professional Qualifications	<ul> <li>Graduate Diploma in Business Administration, Singapore Institute of Management</li> <li>Bachelor of Arts (majoring in Computer Science), University of Texas at Austin, USA</li> </ul>	<ul> <li>Graduate Diploma in Marketing Management, Singapore Institute of Management</li> <li>Diploma in Marketing, The Chartered Institute of Marketing, United Kingdom</li> <li>Doctor of Philosophy in Mechanical Engineering, University of Strathclyde, United Kingdom</li> <li>Bachelor of Science in Mechanical Engineering, University of Strathclyde, United Kingdom</li> </ul>

	Mr. Ang Kiam Meng	Dr. Lim Boh Soon
Working experience and occupation during the past 10 years	July 2010 - Present: Jumbo Group Ltd., Chief Executive Officer May 1994 - July 2010: Jumbo Seafood Pte. Ltd., General Manager	January 2001 – Present: Arise Asset Management Pte. Ltd., Founder and Director May 2016 – Present: TPT
		Corporation, Venture Partner  July 2018 – Present: ASRI Asset  Management Pte. Ltd, Director
		November 2018 – Present: EpiQuant Pte. Ltd, Director
		December 2007 – February 2010: Kuwait Finance House (Singapore) Pte. Ltd., Chief Executive Officer
		September 2019 - October 2019: USP Group Limited, Chief Executive Officer
Shareholding interest in the listed issuer and its subsidiaries	Please refer to the "Directors' Interest on page 38 of the Annual Report.	ts in Shares and Debentures" section
Any relationship (including immediate family relationships) with any existing director, existing executive officer, the issuer and/or substantial shareholder of the listed issuer or of any of its principal subsidiaries	<ul> <li>Mr. Ang Hon Nam (father of Mr. Ang Kiam Meng)</li> <li>Mdm. Tan Yong Chuan, Jacqueline (spouse of Mr. Ang Kiam Meng)</li> <li>Mrs. Christina Kong Chwee Huan (sister of Mr. Ang Kiam Meng)</li> </ul>	No
Conflict of interest (including any competing business)	No	No
Undertaking (in the format set out in Appendix 7H) under Rules 720(1) has been submitted to the listed issuer	Yes	Yes
Other Principal Commitments including Directorships*	Past (for the last 5 years) None	Past (for the last 5 years) Directorship Listed Companies
*"Principal Commitments" has the same meaning as defined in the Code – "principal commitments" includes all commitments which involve significant time commitment such as full-time occupation, consultancy work, committee work, nonlisted company board representations and directorships and involvement in non-profit organisations. Where a director sits on the boards of non-active related corporations, those appointments should not normally be considered principal commitments.	Present None	<ul> <li>AcrossAsia Limited</li> <li>Auric Pacific Group Limited</li> <li>CSE Global Limited</li> <li>SMTrack Berhad</li> <li>Non-Listed Companies</li> <li>Isoquant Sdn Bhd</li> <li>Lintang Qartiqa Singapura Pte. Ltd. (formerly known as Qrinon Pte. Ltd.)</li> <li>Hup Soon Leong Holdings Pte. Ltd. (struck off)</li> <li>Peak Power Asia Pte. Ltd. (struck off)</li> <li>OUE Commercial REIT Management Pte. Ltd.</li> <li>AP Fund Management Pte. Ltd.</li> <li>Nationwide Petroleum Pte. Ltd.</li> <li>Present Directorship Listed Companies</li> <li>Tomi Environmental Solutions Inc.</li> </ul>

		Mr. Ang Kiam Meng	Dr. Lim Boh Soon
			<ul> <li>Non-Listed Companies</li> <li>EpicQuant Pte. Ltd.</li> <li>TPT Corporation</li> <li>Arise Asset Management Pte. Ltd.</li> <li>ASRI Asset Management Pte. Ltd.</li> </ul>
	mation Required		
office	lose the following matters concerni er, chief operating officer, general ma es", full details must be given.		
(a)	Whether at any time during the last 10 years, an application or a petition under any bankruptcy law of any jurisdiction was filed against him or against a partnership of which he was a partner at the time when he was a partner or at any time within 2 years from the date he ceased to be a partner?	No	No
(b)	Whether at any time during the last 10 years, an application or a petition under any law of any jurisdiction was filed against an entity (not being a partnership) of which he was a director or an equivalent person or a key executive, at the time when he was a director or an equivalent person or a key executive of that entity or at any time within 2 years from the date he ceased to be a director or an equivalent person or a key executive of that entity, for the winding up or dissolution of that entity or, where that entity is the trustee of a business trust, that business trust, on the ground of insolvency?	No	Yes.  Dr. Lim was a director of AcrossAsia Limited, and bankruptcy proceedings in Indonesia were commenced against AcrossAsia Limited in 2013.
(c)	Whether there is any unsatisfied judgment against him?	No	No
(d)	Whether he has ever been convicted of any offence, in Singapore or elsewhere, involving fraud or dishonesty which is punishable with imprisonment, or has been the subject of any criminal proceedings (including any pending criminal proceedings of which he is aware) for such purpose?	No	No

		Mr. Ang Kiam Meng	Dr. Lim Boh Soon
(e)	Whether he has ever been convicted of any offence, in Singapore or elsewhere, involving a breach of any law or regulatory requirement that relates to the securities or futures industry in Singapore or elsewhere, or has been the subject of any criminal proceedings (including any pending criminal proceedings of which he is aware) for such breach?	No	No
(f)	Whether at any time during the last 10 years, judgment has been entered against him in any civil proceedings in Singapore or elsewhere involving a breach of any law or regulatory requirement that relates to the securities or futures industry in Singapore or elsewhere, or a finding of fraud, misrepresentation or dishonesty on his part, or he has been the subject of any civil proceedings (including any pending civil proceedings of which he is aware) involving an allegation of fraud, misrepresentation or dishonesty on his part?	No	No
(g)	Whether he has ever been convicted in Singapore or elsewhere of any offence in connection with the formation or management of any entity or business trust?	No	No
(h)	Whether he has ever been disqualified from acting as a director or an equivalent person of any entity (including the trustee of a business trust), or from taking part directly or indirectly in the management of any entity or business trust?	No	No
(i)	Whether he has ever been the subject of any order, judgment or ruling of any court, tribunal or governmental body, permanently or temporarily enjoining him from engaging in any type of business practice or activity?	No	No
(j)	Whether he has ever, to his knowledge, been concerned with the management or conduct, in Singapore or elsewhere, of the affairs of :—		

			Mr. Ang Kiam Meng	Dr. Lim Boh Soon
	(i)	any corporation which has been investigated for a breach of any law or regulatory requirement governing corporations in Singapore or elsewhere; or	No	Yes.  Dr Lim was a director of AcrossAsia Limited, which was investigated by the Securities and Futures Commission of Hong Kong ("SFC") for breaching certain disclosure obligations of the Securities and Futures Ordinance.
	(ii)	any entity (not being a corporation) which has been investigated for a breach of any law or regulatory requirement governing such entities in Singapore or elsewhere; or	No	No
	(iii)	any business trust which has been investigated for a breach of any law or regulatory requirement governing business trusts in Singapore or elsewhere; or	No	No
	(iv)	any entity or business trust which has been investigated for a breach of any law or regulatory requirement that relates to the securities or futures industry in Singapore or elsewhere,	No	No
	in connection with any matter occurring or arising during that period when he was so concerned with the entity or business trust?			
(k)	Whether he has been the subject of any current or past investigation or disciplinary proceedings, or has been reprimanded or issued any warning, by the Monetary Authority of Singapore or any other regulatory authority, exchange, professional body or government agency, whether in Singapore or elsewhere?		No	Yes.  Dr Lim was one of the persons under investigation along with AcrossAsia Limited and the other three directors, in relation to the SFC's investigation of AcrossAsia Limited for breaching the Securities and Futures Ordinance. However, upon completion of its investigation, when SFC commenced its proceedings, Dr Lim was not named as a specified person. Therefore, Dr Lim was not a party to such proceedings and no findings were made against him. The SFC did not take disciplinary action against him whatsoever nor was he warned or reprimanded.



## **JUMBO GROUP LIMITED**

Company Registration Number 201503401Z (Incorporated in Singapore)

## **PROXY FORM**

(Please see notes overleaf before completing this form)

#### **IMPORTANT**

- A relevant intermediary may appoint more than two proxies to attend the AGM and vote (please see Note 3 for the definition of "relevant intermediary").
- This Proxy Form is not valid for use by investors whose shares are held under their Supplementary Retirement Scheme (SRS) accounts and shall be ineffective for all intents and purposes if used or is purported to be used by them.
- 3. PLEASE READ THE NOTES TO THE PROXY FORM.

of being a	a member/members of JUMBO	GROUP LIMITED (the "Compa	ı <b>nv</b> "). hereby aı	ppoint:			(address)
Name		Address		NRIC/ Passport No.		Proportion of Shareholdings %	
	(111						
and/or	(delete as appropriate)					1	
my/our 2020 a as indic	ng him/her/them, the Chairman behalf at the AGM to be held at 9.00 a.m. and at any adjournreated below. If no specific direction in the proxy/prompts of the	at 190 Keng Lee Road, Chui Hi nent thereof. I/We direct my/ou tion as to voting is given or in t	uay Lim Club, S proxy/proxies he event of any	Singapo to vote y other r	re 308409 on the bu matter ari	9 on Fr Isiness	iday, 17 January before the AGM
No.	Resolutions relating to:				Foi	r	Against
1.	Directors' Statement and Audited Financial Statements for the financial year ended 30 September 2019						
2.	Declaration of the proposed final dividend						
3.	Re-election of Mr. Ang Kiam Meng as a Director						
4.	Re-election of Dr. Lim Boh Soon as a Director						
5.	Directors' fees of up to \$240,000 for the financial year ending 30 September 2020						
6.	Re-appointment of Deloitte & Touche LLP as Auditors						
7.	Authority to allot and issue Shares - Share Issue Mandate						
8.	Authority to allot and issue Shares under the Jumbo Employee Share Option Scheme						
9.	Authority to allot and issue Shares under the Jumbo Performance Share Plan						
[√] witl	will be conducted by poll. If yo hin the relevant box provided. ion, please indicate the number	Alternatively, if you wish to exc	ercise your vot				
Dated t	this day of	2020					
			Total number of Sh		ares in: No. of Shares		f Shares Held
			(a) CDP Regi	ister			
			(b) Register of	of Memb	ers		



#### Notes:

- A member of the Company entitled to attend and vote at the AGM is entitled to appoint one or two proxy/proxies to attend and vote in his/her stead.
- 2. Where a member appoints more than one proxy, the proportion of the shareholding to be represented by each proxy shall be specified in this proxy form. If no proportion is specified, the Company shall be entitled to treat the first named proxy as representing the entire shareholding and any second named proxy as an alternate to the first named or at the Company's option to treat this proxy form as invalid
- 3. A member who is a relevant intermediary entitled to attend and vote at the AGM is entitled to appoint more than two proxies to attend and vote at the AGM instead of such member, but each such proxy must be appointed to exercise the rights attached to a different share or shares held by such member. Where such member appoints more than two proxies, the appointments shall be invalid unless the member specifies the number of shares in relation to which each proxy has been appointed.

#### "relevant intermediary" means:

- (a) a banking corporation licensed under the Banking Act, Cap. 19 of Singapore, or a wholly-owned subsidiary of such a banking corporation, whose business includes the provision of nominee services and who holds shares in that capacity;
- (b) a person holding a capital markets services licence to provide custodial services for securities under the Securities and Futures Act, Cap. 289 of Singapore ("SFA"), and who holds shares in that capacity; or
- (c) the Central Provident Fund Board established by the Central Provident Fund Act, Cap. 36 of Singapore, in respect of shares purchased under the subsidiary legislation made under that Act providing for the making of investments from the contributions and interest standing to the credit of members of the Central Provident Fund, if the Board holds those shares in the capacity of an intermediary pursuant to or in accordance with that subsidiary legislation.
- 4. A proxy need not be a member of the Company.
- 5. Please insert the total number of shares held by you. If you have shares entered against your name in the Depository Register (as defined in Section 81SF of the SFA), you should insert that number of shares. If you have shares registered in your name in the Register of Members of the Company, you should insert that number of shares. If you have shares entered against your name in Depository Register and shares registered in your name in the Register of Members, you should insert the aggregate number of shares. If no number is inserted, this proxy from will be deemed to relate to all the shares held by you.
- 6. This proxy form must be deposited at the office of the Company's Share Registrar, M & C Services Private Limited at 112 Robinson Road, #05-01, Singapore 068902, not less than **72 hours** before the time set for the AGM.
- 7. This proxy form must be executed under the hand of the appointor or of his/her attorney duly authorised in writing. Where this proxy form is executed by a corporation, it must be executed either under its common seal or under the hand of its attorney or a duly authorised officer.
- 8. Where this proxy form is signed on behalf of the appointor by an attorney, the letter or power of attorney or a duly certified copy thereof must (failing previous registration with the Company) be lodged with this proxy form, failing which this proxy form shall be treated as invalid.

#### General:

The Company shall be entitled to reject a proxy form which is incomplete, improperly completed, illegible or where the true intentions of the appointor are not ascertainable from the instructions of the appointor specified on the proxy form. In addition, in the case of shares entered in the Depository Register, the Company may reject a proxy form if the member, being the appointor, is not shown to have shares entered against his name in the Depository Register as at 72 hours before the time appointed for holding the AGM, as certified by The Central Depository (Pte) Limited to the Company.

#### Personal Data Privacy:

By attending the AGM and/or any adjournment thereof or submitting an instrument appointing a proxy(ies) and/or representative(s), the member accepts and agrees to the personal data privacy terms set out in the Notice of AGM.





# **Corporate Information**

### **Board of Directors**

Mr. Tan Cher Liang (Independent Chairman)

Mr. Ang Kiam Meng (Group CEO and Executive Director)

Mdm. Tan Yong Chuan, Jacqueline (Executive Director)

Mrs. Christina Kong Chwee Huan (Executive Director)

Mr. Richard Tan Kheng Swee (Independent Director)

Dr. Lim Boh Soon (Independent Director)

Mr. Ron Sim Chye Hock (Non-Executive Director)

Ms. Sim Yu Juan Rachel
(Alternate Director to Mr. Ron Sim Chye Hock)

#### **Audit Committee**

Mr. Tan Cher Liang (Chairman)
Mr. Richard Tan Kheng Swee
Dr. Lim Boh Soon

## **Nominating Committee**

Dr. Lim Boh Soon (Chairman) Mr. Tan Cher Liang Mr. Richard Tan Kheng Swee Mr. Ang Kiam Meng

#### **Remuneration Committee**

Mr. Richard Tan Kheng Swee *(Chairman)*Mr. Tan Cher Liang
Dr. Lim Boh Soon

#### **Investment Committee**

Dr. Lim Boh Soon (Chairman) Mr. Tan Cher Liang Mr. Richard Tan Kheng Swee Mr. Ang Kiam Meng

## **Company Secretary**

Ms. Chee Yuen Li, Andrea, LLB (Honours)

## **Company Registration Number**

201503401Z

## **Registered Office**

4 Kaki Bukit Ave 1 #03-08 Singapore 417939 Tel: +65 6265 8626 Fax: +65 6749 4955 Website: www.jumbogroup.sq

## **Share Registrar and Share Transfer Office**

M & C Services Private Limited 112 Robinson Road #05-01 Singapore 068902

#### **Investor Relations**

Citigate Dewe Rogerson
Mr. Winston Choo/ Ms. Melissa Sim
105 Cecil Street
#09-01
The Octagon
Singapore 069534
Tel: +65 6534 5122
Fax: +65 6534 4171

#### **Auditors**

Deloitte & Touche LLP 6 Shenton Way #33-00 OUE Downtown 2 Singapore 068809

Partner-in-charge: Mr. Ng Meng Chuan
(A member of the Institute of Singapore Chartered Accountants)

Date of appointment: 29 July 2015

### **Principal Bankers**

DBS Bank Ltd 12 Marina Boulevard Level 43 DBS Asia Central @MBFC Tower 3 Singapore 018982

United Overseas Bank Limited 80 Raffles Place UOB Plaza Singapore 048624

### **Sponsor**

United Overseas Bank Limited 80 Raffles Place UOB Plaza Singapore 048624



## **JUMBO GROUP LIMITED**

(Company Registration Number 201503401Z) (Incorporated in the Republic of Singapore)

4 Kaki Bukit Avenue 1 #03-08 Singapore 417939 Tel: +65 6265 8626 Fax: +65 6749 4955 www.jumbogroup.sg