CNMC Goldmine Holdings Limited Digging for Golden Opportunities Seminar 11 April 2017







About CNMC

- Involved in exploration and mining of gold, and processing of mined ore into gold dores
- Commenced operations in 2007; first Catalist-listed gold producer on SGX-ST (listed in October 2011)
- Current flagship project Sokor Gold Field in Kelantan, Malaysia
- CNMC founded by Prof Lin Xiang Xiong, Chief Advisor for China International Trade to Kelantan State Government

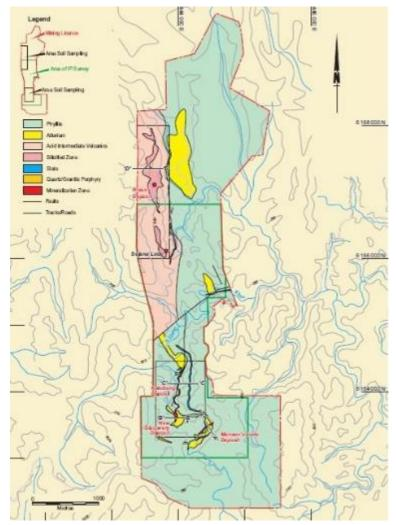






Sokor Gold Field Project

- Spanning an area of 10km², Sokor had 623,000 ounces of JORC-compliant gold resources (including ore reserves) as at 31 December 2016
- Achieved first gold pour on 21 July 2010
- Produced more than three metric tonnes of fine gold bullion since production commenced
- Five identified areas: Manson's Lode, New Discovery, New Found, Sg. Ketubong, Rixen
- Mining licences obtained with full support from Kelantan State Government





Production Facilities

- Three leaching yards with estimated leaching capacity of one million tonnes of ore per annum
- Brand-new gold de-absorption plant comprising gold de-absorption, active carbon re-generation and smelting systems to support leaching capacity of one million tonnes of ore per annum





Production Facilities

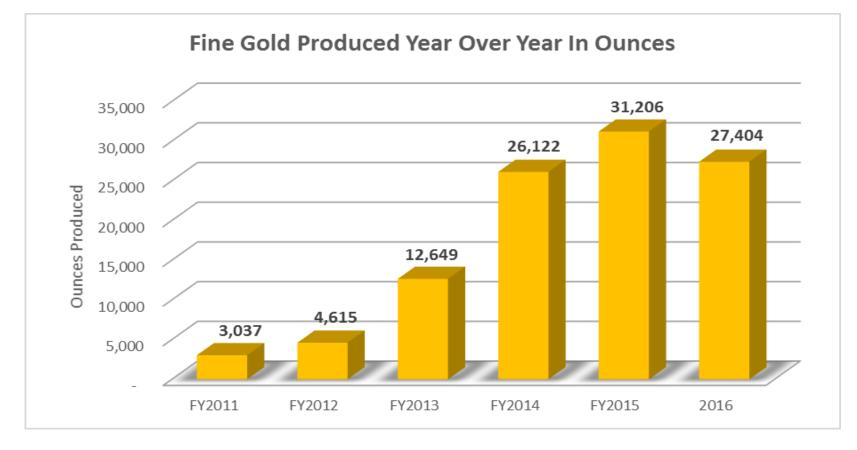
- Brand-new ore agglomeration facility in construction
- Upgraded existing vat leaching facility to estimated leaching capacity of 200,000 tonnes of ore per annum







Fine-Gold Production



- Commenced gold production in July 2010 and has since successfully produced more than 105,000 ounces (3.27 metric tonnes) of fine gold
- Fine gold production decreased 12.2% to 27,403.98 ounces in FY2016 from 31,205.85 ounces in FY2015



JORC-Compliant Gold Resources

		Gro	ss attributable	to licence		Gross attribu	table to CNMC	
Category	Mineral type	Tonnes (millions)	Grade (Au g/t, Ag g/t, Pb%, Zn%)	Contained metal (Au koz, Ag koz, Pb t, Zn t)	IONNES	Grade (Au g/t, Ag g/t, Pb%, Zn%)	Contained metal (Au koz, Ag koz, Pb t, Zn t)	Change from previous update (%)
Measured	Gold	0.56	3.1	56	0.46	3.1	45	0%
Indicated	Gold	6.11	1.4	275	4.95	1.4	222	-8%
Inferred	Gold	6.57	1.4	292	5.32	1.4	237	+10%
Total	Gold	13.25	1.5	623	10.73	1.5	505	+1%
Measured	Silver	0.33	63	673	0.27	63	545	0%
Indicated	Silver	0.17	73	398	0.14	73	322	0%
Inferred	Silver	0.81	34	892	0.66	34	723	+38%
Total	Silver	1.31	47	1,964	1.06	47	1,590	+14%
Measured	Lead	0.33	1.7	5,631	0.27	1.7	4,561	0%
Indicated	Lead	0.17	1.7	2,925	0.14	1.7	2,369	0%
Inferred	Lead	0.81	1.7	14,122	0.66	1.7	11,439	+15%
Total	Lead	1.31	1.7	22,678	1.06	1.7	18,370	+9%
Measured	Zinc	0.33	1.7	5,534	0.27	1.7	4,483	0%
Indicated	Zinc	0.17	1.9	3,286	0.14	1.9	2,662	0%
Inferred	Zinc	0.81	1.6	12,628	0.66	1.6	10,229	+17%
Total	Zinc	1.31	1.6	21,448	1.06	1.6	17,373	+9%

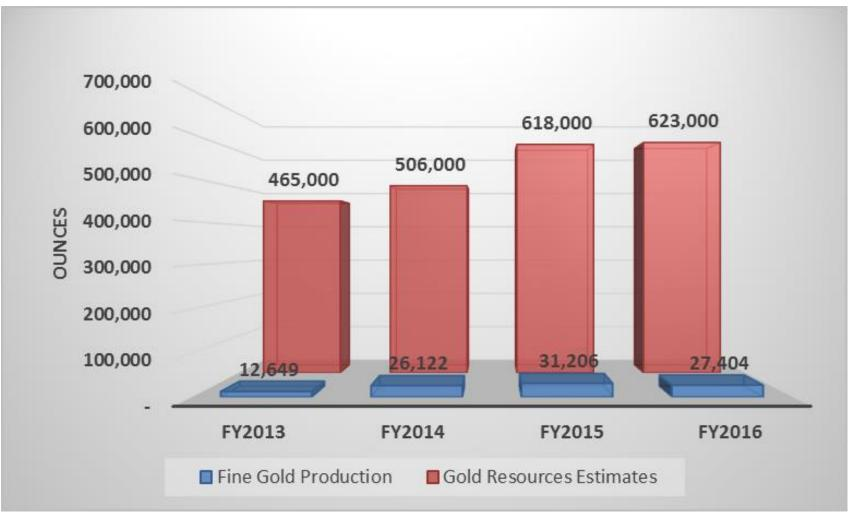
Table extracted from Sokor Project – updated Mineral Resources and Ore Reserves Estimate as at 31 December 2016.

As at 31 December 2016, Total Measured, Indicated and Inferred gold Mineral Resources for the Sokor Gold Project (above a 0.3 g/t gold cut-off grade at *Rixen, a 0.4 g/t gold cut-off grade at New Discovery and New Found and a 0.5 g/t gold cut-off grade at Manson's Lode and Ketubong) were 13.25 million tonnes at 1.5g/t gold with contained gold of 623,000 ounces (2015: 13.83 million tonne at 1.39 g/t gold with contained gold of 618,000 ounces).*



Resources and Production

Gold Resources Versus Fine Gold Production





FY2016 Financial Highlights

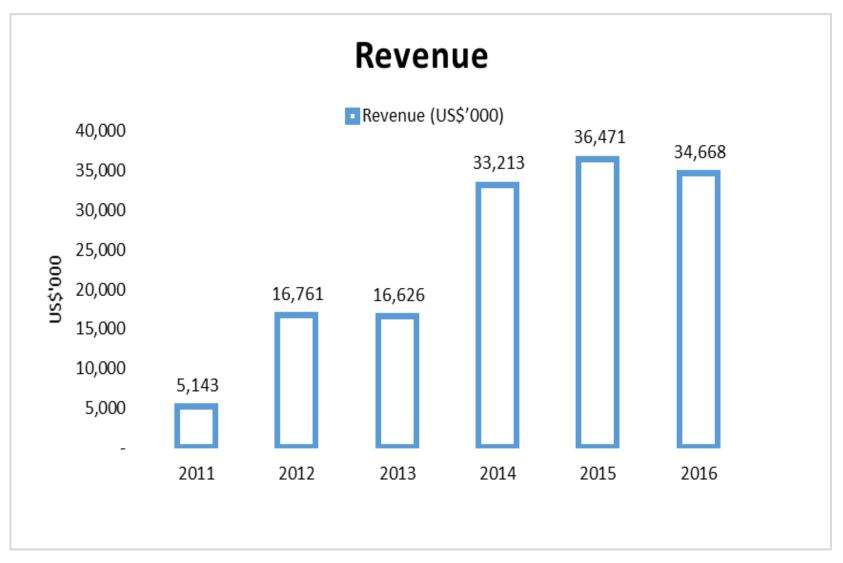
Financial Highlights

Income statement	FY2016	FY2015	Change
Revenue (US\$' million)	34.67	36.47	-4.9%
Results from operating activities (US\$' million)	11.30	13.98	-19.2%
Net profit (US\$' million)	11.52	13.43	-14.2%
Net profit (excluding FX Impact) (US\$' million)	12.97	16.43	-21.1%
Net profit margin	33.2%	36.8%	-3.6%
Net profit margin (excluding FX Impact)	37.4%	45.1%	-7.7%
Earnings per share (US cents)	2.23	2.62	-14.9%
Earnings per share (SG cents)	3.07	3.70	-17.0%

			Net cash
Net assets value of US\$39.63 million	Current ratio of 6.39	Debt/Equity ratio of 0.002	position of US\$26.86 million

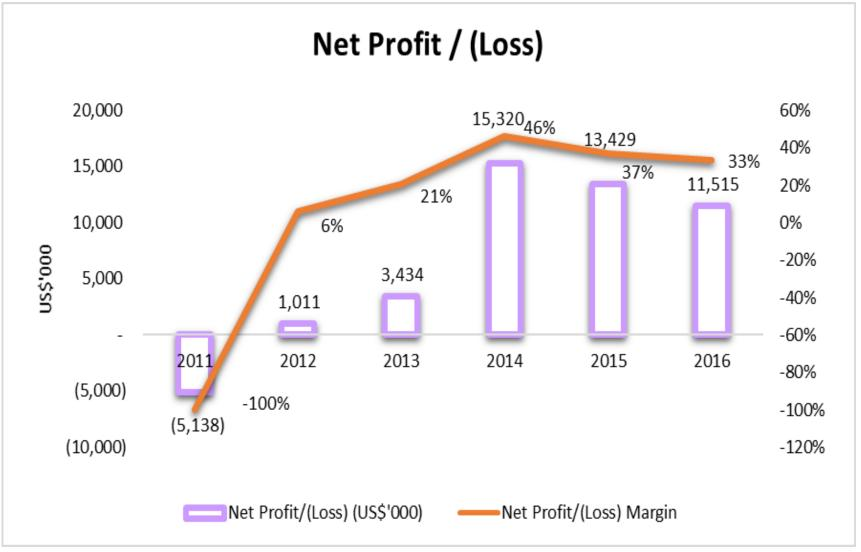


REVENUE: FY2011 TO FY2016



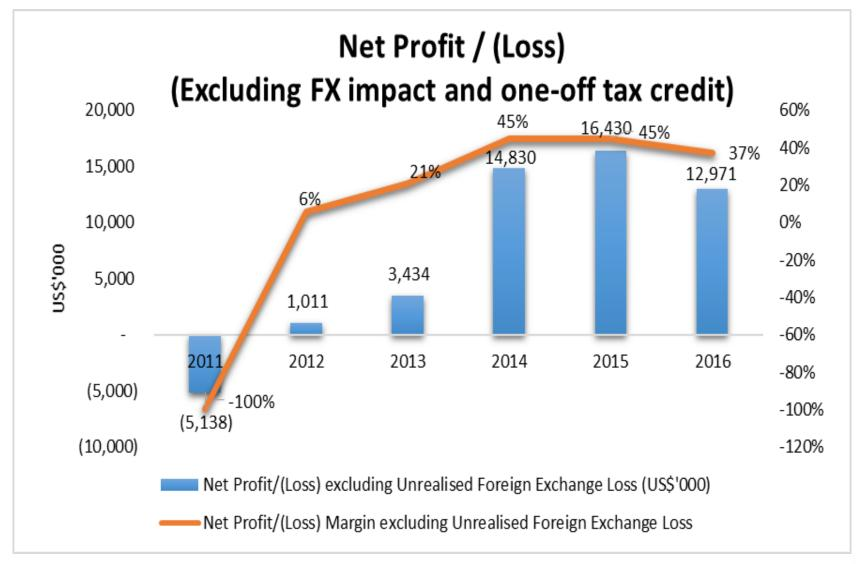


NET PROFIT / (LOSS): FY2011 TO FY2016





NET PROFIT / (LOSS): FY2011 TO FY2016





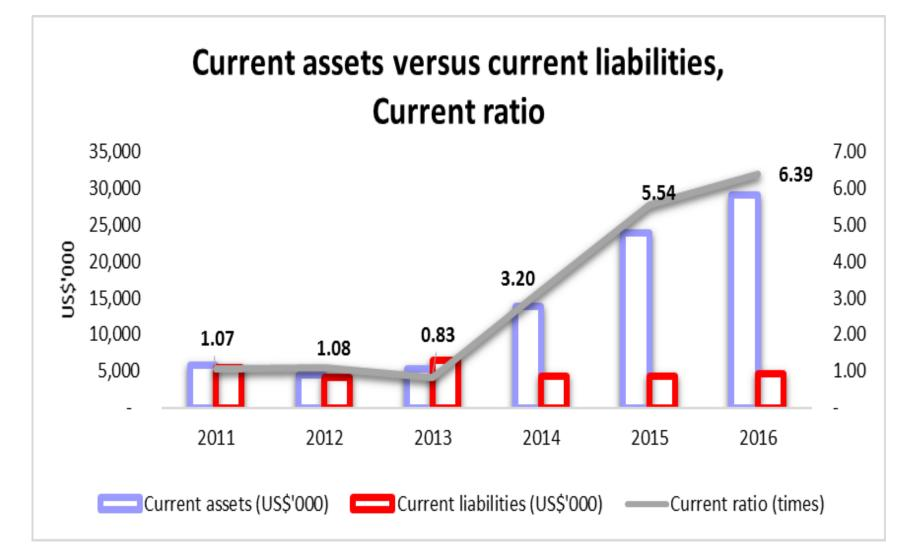
Analysis Of All-In Costs And Margin

	2016	2015	Changes
	US\$ / gold ounce sold		%
Mining related costs	383	313	22%
Royalty and tribute expenses	113	87	30%
Adjusted operating costs	496	400	24%
General and administrative costs	87	76	14%
Capital expenditure	19	65	-71%
All-in sustaining costs	602	541	11%
Capital exploration (non-sustaining)	11	40	-73%
Capital expenditure (non-sustaining)	17	27	-37%
Mining lease extension	189	-	n.m.
All-in costs (A)	819	608	35%
Average realized gold price (B)	1,265	1,169	8%
All-in Margin (C= B - A)	446	561	-20%
All-in Margin (%) (C / B)	35%	48%	-13%

All-in sustaining costs include adjusted operating costs and sustaining capital expenditure, corporate general and administrative expenses, exploration expense, reflecting the full cost of gold production from current operations.

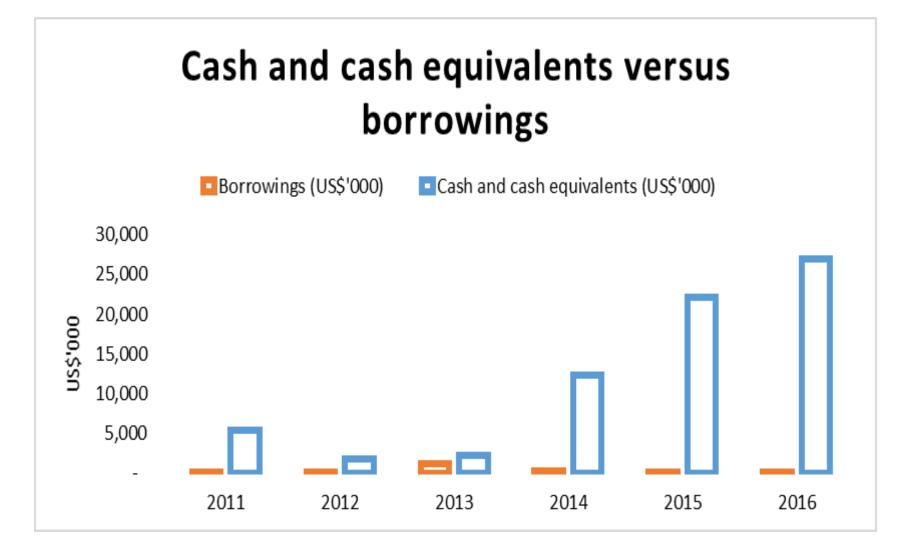


CURRENT ASSETS VERSUS CURRENT LIABILITIES, CURRENT RATIO: FY2011 TO FY2016





CASH AND CASH EQUIVALENTS & BORROWINGS: FY2011 TO FY2016







Date	Milestone
7 January	Produced record 31,205.85 ounces of fine gold in FY2015
31 March	Gold resources amounted to 13.83 million tonnes at 1.4g/t gold as at 31 December 2015. This translates into 618,000 ounces of contained gold, up 22% compared to 31 December 2014
13 April	Newly upgraded vat leach facility achieves first gold pour, producing 1,363.29 ounces of gold doré bars
6 June	Collaboration with University of Malaya to form a research unit for in- depth studies on mineralisation of gold and rare earth elements in Malaysia



Date	Milestone
28 June	Execution of Non-Binding Letter of Intent in relation to the proposed subscription of shares in Pulai Mining Sdn Bhd
4 July	Produced 9,807.37 ounces of fine gold in 2Q2016, the most in any quarter since gold production started in 2010
23 August	CNMC gets regulatory nod for extension of mining lease for Sokor Gold Field until 2034
25 August	Execution of Share Subscription Agreement for proposed subscription of shares in Pulai Mining Sdn Bhd



Date	Milestone
22 September	Produced more than 100,000 ounces of fine gold since production commenced in 2010, surpassing initial gold ore reserves estimate of 70,300 ounces
20 October	CNMC appointed Academician Zhao Pengda, Professor Xiao Rong Ge, Dato Nik Kamaruddin Ismail and Dato' Sri Nik Othman Nik Hussein as advisors for a period of 12 months to provide strategic guidance and counsel to the Executive Directors on matters relating to mining and social affairs



Date	Milestone
20 January	Completed due diligence for subscription of 51% of the shares in the enlarged share capital of Pulai Mining Sdn. Bhd.
20 January	Entered into an assignment agreement with Kelantan State Economic Development Corporation (" KSEDC ") where KSEDC has agreed to assign a mining lease for a period of 21 years till December 2034 for an area covering 956.5 hectares in the Sokor district
27 February	Completion of the subscription of new shares representing 51% of the shares in the enlarge share capital of Pulai Mining Sdn Bhd
20 March	Entered into share sale agreement for the proposed acquisition of the entire issued share capital of Kelgold Mining Sdn. Bhd.
4 April	Gold resources amounted to 13.25 million tonnes at 1.5g/t gold as at 31 December 2016. This translates into 623,000 ounces of contained gold, up 0.8% compared to 31 December 2015




Strategic Acquisitions



Strategic Acquisitions

- On 24 February 2017, CNMC completed the subscription of a 51% stake in Pulai Mining Sdn Bhd ("Pulai") for a total consideration of RM13.8 million, which was funded through internal resources
- On 18 March 2017, CNMC entered into a shares sale agreement to acquire 100% stake in Kelgold Mining Sdn Bhd ("KelGold") for a total consideration of RM2.5 million, which will be funded through internal resources
- Both acquisitions are expected to yield substantial synergies

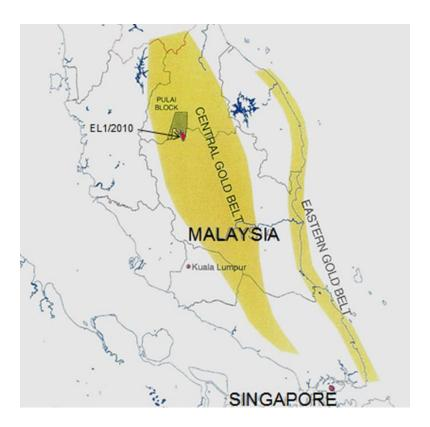






Location

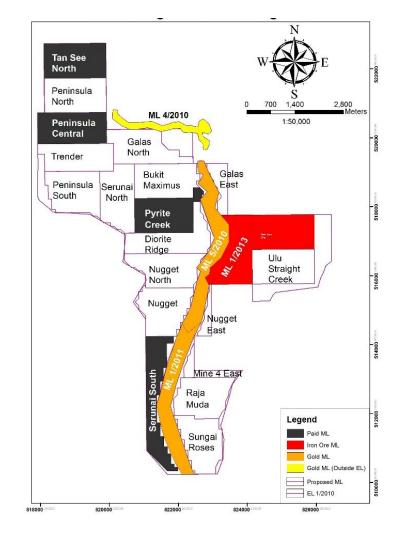
- Both Pulai's and KelGold's concession areas are located within State of Kelantan, Malaysia
- Approximately 100km from our Sokor Gold Field Project
- Central Gold Belt of Malaysia lies on the eastern side of the Raub-Bentong suture, a regional scale structure that extends northwards through Thailand and Laos into China





About Pulai

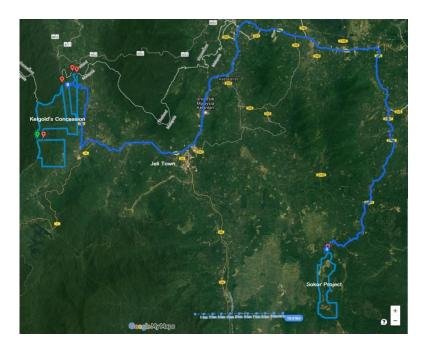
- Pulai Mining is a brownfield project with 11 licenses spanning about 3,841.3ha (38.4km²) to explore and mine for gold, iron ore and feldspar
- From March 2011 to May 2013, it produced and sold over 260kg of gold with a value close to RM38 million from alluvial mining
- Project has never systematically explored feldspar deposits but managed to generate over RM500,000 in revenue from feldspar mining in FY2015





About KelGold

- KelGold is a greenfield project with an exploration license spanning about 1,550ha (15.5km²) to explore and mine for gold, iron ore and other minerals.
- In the process of renewing its rights to explore gold and/or other minerals in an area approximately 870 ha (8.7km²)
- Concession looks promising as reconnaissance exploration work carried out by our in-house exploration team uncovered interesting gold grades





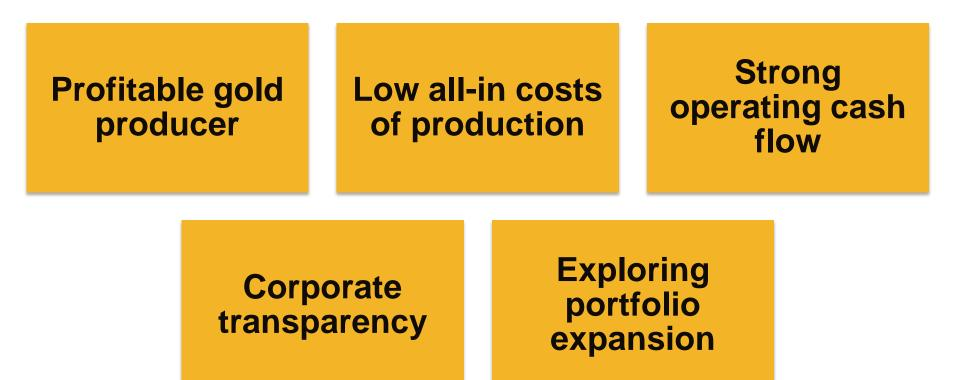
Outlook & Investment Merits

Outlook

- Continue Production Expansion:
 - Increase leaching capacity and enhance gold recovery process with the aim of increasing gold production
- Minimise Cost:
 - Further streamline production process to reduce wastage of raw material
 - Leverage economies of scale from increased production capacity to lower material costs from key suppliers
- Accelerate Exploration:
 - Increase gold resources and reserves (as well as silver, lead and zinc resources and reserves) at Sokor
- Expand Portfolio:
 - Explore opportunities to acquire and develop other mines in Malaysia, other parts of Southeast Asia and Australasia



Competitive Strengths





Asset Portfolio

Production Asset: Sokor Gold Project (10km²) Brownfield Asset: Pulai Mining (38.4km²)

Greenfield Asset: KelGold Mining (15.5km² + 8.7km²) *



*Still in the process of acquisition

Stock Data & Dividend



Stock Data & Dividend

(SGX: 5TP) (Reuters: CNMC.SI) (Bloomberg: CNMC:SP)	7 April 2017	
Price per share	S\$0.42	
Market capitalisation	S\$171.06 Million	
Share issued	407.29 Million	
P/E ratio (Note)	13.46	
Dividend Yield (YTD)	2.7%	

Note: Market price per share @ 7 April 2017 / Earning per share (S\$) as of 31 December 2016.

For FY2016, CNMC paid two interim tax-exempt dividend of total of 0.40 Singapore cent per share.

CNMC proposed a final dividend of 0.20 Singapore cent per share and special dividend of 0.534 Singapore cent per share for shareholders' approval at the forthcoming AGM.



Key Shareholders And Research Coverage

Koy	Executive Directors: Professor Lin Xiang Xiong and Mr. Lim Kuoh Yang : 26.538%			
Key Shareholders	Mr. Choo Chee Kong	: 12.980%		
Shareholders	Substantial Shareholder: Mr. Ng Eng Tiong	: 9.565%		
Analyst Coverage	<section-header><section-header><section-header><section-header><section-header><section-header><section-header></section-header></section-header></section-header></section-header></section-header></section-header></section-header>	<section-header><section-header><section-header><section-header><section-header><section-header><section-header><section-header><section-header><section-header><section-header><section-header><section-header><section-header><section-header><section-header><section-header><section-header><section-header><section-header></section-header></section-header></section-header></section-header></section-header></section-header></section-header></section-header></section-header></section-header></section-header></section-header></section-header></section-header></section-header></section-header></section-header></section-header></section-header></section-header>		
	Construint 11.2 12.1	Волж К Рар 11 (НАШ ИСЛИТСЯ НЕАКСИ (ДИБАРОН) МО (9) 134/02/035 Ан Рас 502/06_206		



Disclaimer

The materials used herein and this presentation (collectively, the "Presentation") have been prepared by CNMC Goldmine Holdings Limited ("CNMC") solely for use at the presentation to be made to qualified investors and investment professionals. By viewing the Presentation, or by reading the materials used at the Presentation, you agree to be bound by the following limitations:

- The Presentation is strictly confidential and may not be copied, published, distributed or transmitted or disclosed by recipients to third parties.
- The Presentation does not constitute or form part of any offer or invitation to sell or issue, or any solicitation of any offer to purchase or subscribe for, any securities or an inducement to enter into any investment activity, nor shall any part or all of the Presentation form the basis of, or be relied on in connection with, any contract or investment decision in relation to any securities.
- The Presentation contains forward-looking statements based on the currently held beliefs and assumptions of the management of the Company, which are expressed in good faith and, in our opinion, reasonable. Forward-looking statements involve known and unknown risks, uncertainties and other factors, which may cause the actual results, financial condition, performance, or achievements of the Company or industry results, to differ materially from the results, financial condition, performance or achievements expressed or implied by such forward-looking statements. Given these risks, uncertainties and other factors, viewers of the Presentation are cautioned not to place undue reliance on these forward-looking statements.
- The Presentation is only directed at qualified investors and investment professionals and other persons should not rely on or act upon the Presentation or any of its contents.
- The Presentation does not constitute a recommendation regarding the securities of the Company. By attending this presentation you acknowledge that you will be solely responsible for your own assessment of the market and the market position of the Company and that you will conduct your own analysis and be solely responsible for forming your own view of the potential future performance of the business of the Company.
- The Presentation reflects the affairs of the Company as at the date it is presented to the investors. Any further discussions of the Company or any of their respective affiliates with any of the recipients shall not, under any circumstances, create any implication that there has been no change in the affairs of the Company since such date.



Thank You Media and Investor Contact Information:

WeR1 Consultants Pte Ltd 3 Phillip Street, #12-01 Royal Group Building, Singapore 048693 Tel: (65) 67374844 | Fax: (65) 67374944 Frankie Ho, frankieho@wer1.net Grace Yew, graceyew@wer1.net

