




4Q2018 and FY2018 Results Presentation 20 February 2019



Agenda

- About IREIT Global
- Key Highlights
- Portfolio Summary
- European Market Review
- Looking Ahead
- Appendix : Overview of Tikehau Capital





About IREIT Global

First Singapore-listed REIT with Europe-focused Mandate

Investment Mandate:	Principally invests, directly or indirectly, in a portfolio of income-producing real estate in Europe which is used primarily for office, retail and industrial (including logistics) purposes, as well as real estate-related assets
Current Portfolio:	5 freehold office assets in Germany, with total NLA of c.200,600 sqm and valuation of €504.9m
Manager:	IREIT Global Group Pte. Ltd., a subsidiary of pan-European asset management and investment group Tikehau Capital
Distribution Policy:	At least 90% of annual distributable income; distributions to be made on a semi-annual basis

Concor Park, 15.6% Münster Campus, 13.6% Darmstadt Bonn

Campus,

16.3%

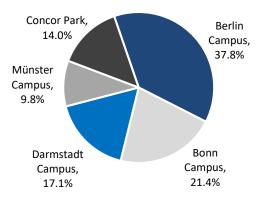
Campus,


15.1%

EITGlobal

Net Lettable Area as at 31 Dec 2018

Valuation as at 31 Dec 2018







Key Highlights

• FY2018 gross revenue and net property income fell 0.4% and 2.8% y-o-y, respectively

Due mainly to lower gross revenue from the finalisation of prior year's service charge reconciliations and increase in property operating expenses arising from the various initiatives taken during the year to better position the properties for the long term

FY2018 DPU of 5.80 Singapore cents in line with FY2017

- Due mainly to lower distributable income offset by favourable SGD/EUR exchange rates arising from the hedging undertaken to manage the currency risk for distribution
- ✓ FY2018 DPU translates to an attractive yield of 8.0%¹

Healthy operating metrics underpinned by blue-chip tenants and long leases

- ✓ Overall occupancy rate improved to 98.6% at 31 Dec 2018 from 98.3% a year ago
- ✓ No lease expiry in 2019 with over 90% of leases due for renewal in 2022 and beyond

Portfolio valuation surpassed €500m mark as at 31 Dec 2018

- Driven by stable portfolio and further strengthening of German real estate market
- ✓ NAV increased 11.6% y-o-y to €0.48 per Unit

Enhanced credit profile and financial position

- ✓ Aggregate leverage improved to 36.6%² as at 31 Dec 2018 from 40.3% a year ago
- New loan facilities with maturity in 2026 and all-in cost of debt at 1.5% drawn down on 1 Feb 2019 to repay existing borrowings (see page 11 for more details)

¹ Based on IREIT's closing unit price of S\$0.725 as at 31 Dec 2018

² Pro-forma aggregate leverage would be 37.8% if refinancing of existing borrowings has taken place on 31 Dec 2018

Operating & Financial Performance

(€ '000)	4Q2018	4Q2017	Variance (%)	FY2018	FY2017	Variance (%)
Gross Revenue	8,985	8,693	3.4	34,808	34,959	(0.4)
Property Operating Expenses	(1,505)	(748)	101.2	(4,178)	(3,431)	21.8
Net Property Income	7,480	7,945	(5.9)	30,630	31,528	(2.8)
Income Available for Distribution	6,180	6,587	(6.2)	25,146	25,976	(3.2)
Income to be Distributed to Unitholders	5,562	5,928	(6.2)	22,631	23,378	(3.2)

- FY2018 gross revenue fell 0.4% y-o-y due mainly to the finalisation of prior year's service charge reconciliations
- FY2018 net property income fell 2.8% y-o-y due mainly to lower gross revenue and increase in property operating expenses arising from various initiatives taken during the year to better position the properties for the long term



Distribution Per Unit

Distribution per Unit	4Q2018	4Q2017	Variance (%)	FY2018	FY2017	Variance (%)
Before Retention						
- € cents	0.99	1.05	(5.7)	3.99	4.15	(3.9)
- S\$ cents ¹	1.60	1.63	(1.8)	6.46	6.44	0.3
After Retention						
- € cents	0.89	0.94	(5.3)	3.59	3.72	(3.5)
- S\$ cents ¹	1.43	1.46	(2.1)	5.80	5.77	0.5

- DPU in S\$ terms was supported by favourable SGD/EUR exchange rates arising from the hedging undertaken to manage the currency risk for distribution¹
- FY2018 DPU translates to an annualised distribution yield of 8.0%²
 - ¹ The DPU in S\$ was computed after taking into consideration the forward foreign currency exchange contracts entered into to hedge the currency risk for distribution to unitholders
 - ² Based on IREIT's closing unit price of S\$0.725 as at 31 Dec 2018

Distribution Details

Distribution Period	1 July 2018 to 31 December 2018
Distribution per Unit (DPU)	2.85 Singapore cents
Ex-Date	27 February 2019 (Wednesday)
Books Closure Date	28 February 2019 (Thursday)
Payment Date	7 March 2019 (Thursday)



Financial Position

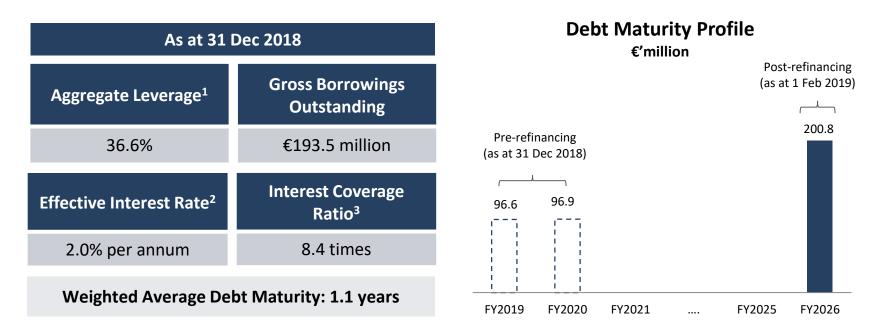
€ '000	As at 31 Dec 2018	As at 31 Dec 2017	
Investment Properties	504,900	463,100	
Total Assets	528,875	486,755	
Borrowings	193,215	195,476	
Total Liabilities	223,268	218,064	
Net Assets Attributable to Unitholders	305,607	268,691	
NAV per Unit (€/unit)¹	0.48	0.43	

The fair value of IREIT's investment properties increased by €41.8m y-o-y, and this led to a 11.6% y-o-y increase in NAV per Unit to €0.48

TIREITGlobal

¹ The NAV per Unit was computed based on net assets attributable to Unitholders as at 31 Dec 2018 and 31 Dec 2017, and the Units in issue and to be issued as at 31 Dec 2018 of 633.4m (31 Dec 2017: 628.0m)

Capital Management



- On 1 Feb 2019, IREIT drew down the new loan facilities of €200.8m maturing in Jan 2026 to repay the existing bank borrowings of €193.5m
- Concurrent to the debt drawdown, interest rate swaps were entered into to hedge 100% of the interest of the new loan facilities, resulting in an all-in cost of debt of approximately 1.5% per annum over the loan tenure. Including the costs of unwinding the existing borrowings, the all-in cost is approximately 1.7% per annum
- Pro-forma aggregate leverage and weighted average debt maturity would be 37.8% and 7.1 years respectively if refinancing
 of existing borrowings has taken place on 31 Dec 2018


¹ Based on total debt over deposited properties

- ² Effective interest rate computed over the tenure of the borrowings
- ³ Based on net property income over interest expense for 4Q2018

Forex Risk Management

- Use of €-denominated borrowings acts as a natural hedge to match the currency of assets and cashflows at the property level
- Distributable income in € will be paid out in S\$. From FY2019, in accordance with its currency hedging policy, IREIT will be hedging its income to be repatriated from overseas to Singapore on a quarterly basis, one year in advance







Portfolio Summary

	BERLIN CAMPUS	BONN CAMPUS	DARMSTADT CAMPUS	MÜNSTER CAMPUS	CONCOR PARK	TOTAL
Location	Berlin	Bonn	Darmstadt	Münster	Munich	
Completion Year	1994	2008	2007	2007	1978 and fully refurbished in 2011	
Net Lettable Area (sqm)	79,097	32,736	30,371	27,183	31,222	200,609
Car Park Spaces	496	652	1,189	588	516	3,441
Occupancy Rate ¹	100.0%	100.0%	100.0%	93.3%	97.1%	98.6%
No. of Tenants	8	1	1	1	12	21
Key Tenant(s)	Deutsche Rentenversicherung Bund	GMG, a wholly- owned subsidiary of Deutsche Telekom	GMG, a wholly- owned subsidiary of Deutsche Telekom	GMG, a wholly- owned subsidiary of Deutsche Telekom	ST Microelectronics, Allianz, Ebase, Yamaichi	
WALE ²	5.5	4.3	3.8	4.3	3.0	4.4
Independent Appraisal ³ (€ m)	190.7	107.8	86.4	49.5	70.5	504.9

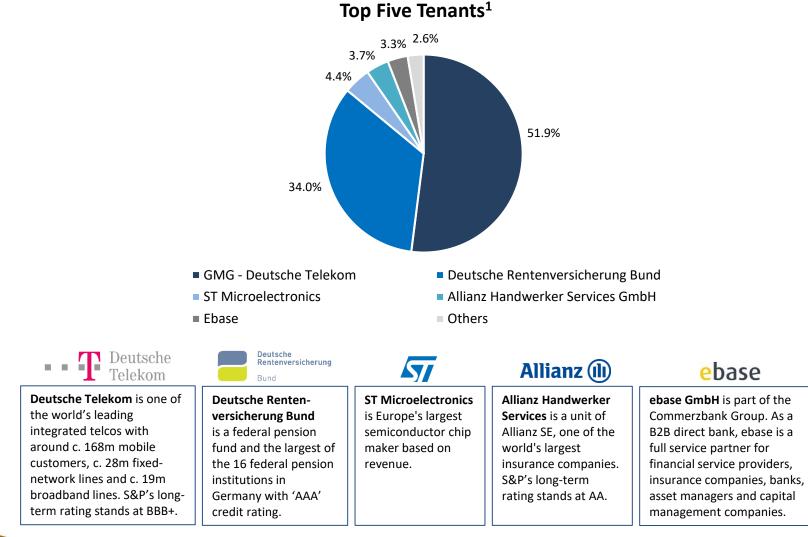
¹ Based on all current leases in respect of the properties as at 31 Dec 2018

² Based on gross rental income as at 31 Dec 2018

IREITGlobal

³ Based on independent valuations as at 31 Dec 2018

Diversified Blue-Chip Tenant Mix

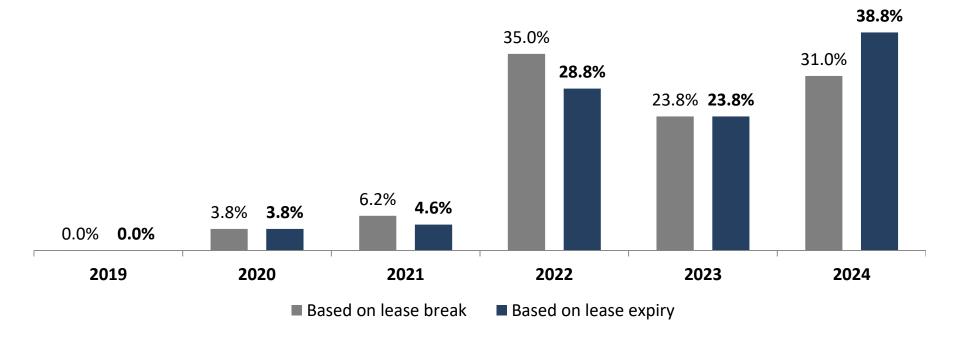


¹ Based on gross rental income as at 31 Dec 2018

EITGlobal

Stable Long Leases

Lease Break & Expiry Profile Weighted Average Lease Expiry: 4.4 years¹




91.4% of its leases¹ will be due for renewal only in FY2022 and beyond²

¹ Based on gross rental income as at 31 Dec 2018

FGlobo

 2 6.2% of the leases is subject to lease break option in FY2022

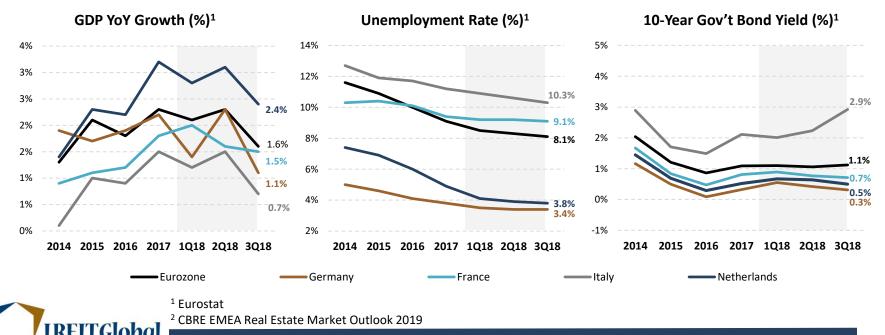




Economic Background

Economic growth has moderated in 3Q2018 across most parts of Europe

- Eurozone and Germany saw slower GDP y-o-y growth of 1.6% and 1.1%, respectively¹
- Interest rates have generally remained relatively stable at low levels
- European economy may still grow above its 15-year average rate in 2019, but risks are mounting²
 - Worries over a potential escalation of United States-China trade tensions, a sharp slowdown in Chinese economy, rising interest rates and possibility of no-deal Brexit

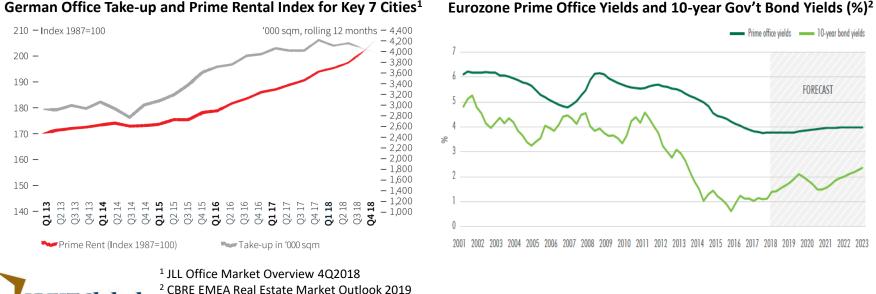


Real Estate Market Review


Leasing activity in German office market remains healthy

- ✓ 2018 office space take-up in key 7 cities reached 4.0m sqm, just shy of 2017 all-time high of 4.2m sqm¹
- ✓ Prime office rent in key 7 cities rose by 6.4% y-o-y in 4Q2018, while vacancy rate fell to 3.6% at the end of 2018 from 4.7% a year ago^1
- Office markets in Europe to see positive albeit slower growth in leasing levels in 2019, having grown by an estimated 5-10% in 2018²

Supported by low unemployment rate and muted new development completion²



German Office Take-up and Prime Rental Index for Key 7 Cities¹






Looking Ahead

- Over the past year, the Manager has successfully secured the lease extensions for a few key tenants, leaving the portfolio with no lease expiry for 2019 and over 90% of the leases due for renewal only in 2022 and beyond
- On the capital management front, the Manager has also taken advantage of the current low interest rate environment to refinance IREIT's existing borrowings at favourable rates over the long term. This provides certainty on the financing cashflows and cushions IREIT against any negative impact from rising interest rates
- In 2019, the European economic growth is likely to be moderated compared to 2018, but is still expected to be higher than its 15-year average rate. Coupled with low unemployment rate and muted new development completion, this is expected to herald another year of healthy demand for commercial real estate¹
- On a cautious note, however, there are mounting risks to the European economy, which may skew growth to the downside. This includes lingering worries over a potential escalation of United States-China trade tensions, a sharp slowdown in Chinese economy and the impact of rising interest rates. In Europe, the possibility of a no-deal Brexit, weakness in the automotive industry in Germany and sovereign risks in Italy have also resulted in uncertainties and poorer market sentiment

Looking Ahead (cont'd)

In view of the uncertain business climate and to better position the properties for the long term, the Manager will continue to undertake various initiatives to upkeep the properties as they age. This will involve the incurrence of repair and maintenance costs, as well as appropriate capital expenditure on an ongoing basis. In order to ensure continuity of leases through retaining existing tenants or securing new tenants, the Manager will also consider other initiatives in line with market practices. The Manager is of the view that these measures are necessary towards maintaining sustainable long-term income to Unitholders







Overview of Tikehau Capital

Tikehau Capital is a pan-European alternative asset management and investment group founded in 2004, with offices in Paris, London, Brussels, Madrid, Milan, New York, Seoul and Singapore

- ✓ Listed on Euronext Paris since Mar 2017
- ✓ c.260 employees and partners in the 8 offices
- ✓ Strong shareholders' equity of €2.3bn¹, with first-tier institutional investors such as Temasek Holdings, MACSF, FFP and Credit Mutuel ARKEA
- ✓ €15.9bn of Assets Under Management (AUM), of which €2.6bn is real estate²
- Real estate exposure in Germany, France and Italy across office, retail and industrial sectors
- ✓ Successful acquisition of leading French real estate asset management firm Sofidy to lead Tikehau Capital to achieve its €20bn target in AUM two year ahead of schedule







Important Notice

This presentation may contain forward-looking statements that involve assumptions, risks and uncertainties. Actual future performance, outcomes and results may differ materially from those expressed in forward-looking statements as a result of a number of risks, uncertainties and assumptions. Representative examples of these factors include (without limitation) general industry and economic conditions, interest rate trends, cost of capital and capital availability, competition from other developments or companies, shifts in expected levels of occupancy rate, property rental income, charge out collections, changes in operating expenses (including employee wages, benefits and training costs), governmental and public policy changes and the continued availability of financing in the amounts and the terms necessary to support future business. You are cautioned not to place undue reliance on these forward-looking statements, which are based on the current view of management on future events. The information contained in this presentation has not been independently verified. No representation or warranty, expressed or implied, is made as to, and no reliance should be placed on, the fairness, accuracy, completeness or correctness of the information or opinions contained in this presentation. Neither IREIT Global Group Pte. Ltd. (the "Manager") or any of its affiliates, advisers or representatives shall have any liability whatsoever (in negligence or otherwise) for any loss howsoever arising, whether directly or indirectly, from any use, reliance or distribution of this presentation or its contents or otherwise arising in connection with this presentation. The past performance of IREIT Global ("IREIT") is not indicative of the future performance of IREIT. Similarly, the past performance of the Manager is not indicative of the future performance of the Manager. The value of units in IREIT ("Units") and the income derived from them may fall as well as rise. Units are not obligations of, deposits in, or guaranteed by, the Manager or any of its affiliates. An investment in Units is subject to investment risks, including the possible loss of the principal amount invested. Investors should note that they will have no right to request the Manager to redeem or purchase their Units for so long as the Units are listed on the Singapore Exchange Securities Trading Limited (the "SGX-ST"). It is intended that unitholders of IREIT may only deal in their Units through trading on the SGX-ST. Listing of the Units on the SGX-ST does not guarantee a liquid market for the Units. This presentation is for information only and does not constitute an invitation or offer to acquire, purchase or subscribe for Units.