



Riverstone Holdings Ltd

Corporate Presentation FY2023



DISCLAIMER

This presentation may contain forward looking statements that involve risks and uncertainties. Actual future performance, outcomes and results may differ materially from those expressed in forward looking statements as a result of a number of risks, uncertainties and assumptions. Representative examples of these factors include (without limitation) general industry and economic conditions, interest rate trends, cost of capital and capital availability, competition from other companies, shifts in customer demands, customers and partners, changes in operating expenses, including employee wages, benefits and training, governmental and public policy changes and the continued availability of financing in the amounts and the terms necessary to support future business. You are cautioned not to place undue reliance on these presentation and the information contain therein, which are based on current view of management on future events.


Without prejudice to or derogating from the generality of the foregoing, no representation or assurance is given by Riverstone that this presentation contain all information that an investor may require. To the extent permitted by applicable law, Riverstone or its related persons (and their respective directors, associates, connected persons and/or employees) shall not be liable in any manner whatsoever for any consequences (including but not limited to any direct, indirect or consequential losses, loss of profits and damages) arising from the reliance or use of the information contain in this presentation.

Investors are advised to make their own independent evaluation from this presentation, consider their own individual investment objectives, financial situation and particular needs and consult their own professional and financial advisers as the legal, business, financial, tax and other aspects as investors may regard as relevant.

REPORT OUTLINE



- Business Overview
- Key Milestones
- Group Structure
- Financial Highlights
- Investment Merits
- ESG Presentation





BUSINESS OVERVIEW

Manufacturing



High Tech Cleanroom Gloves



Premium Healthcare Gloves

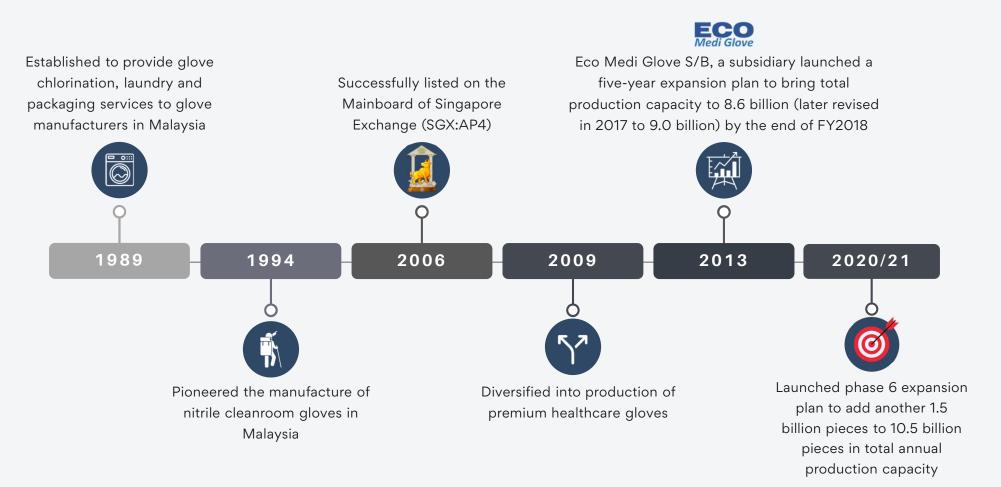


Cleanroom Consumables



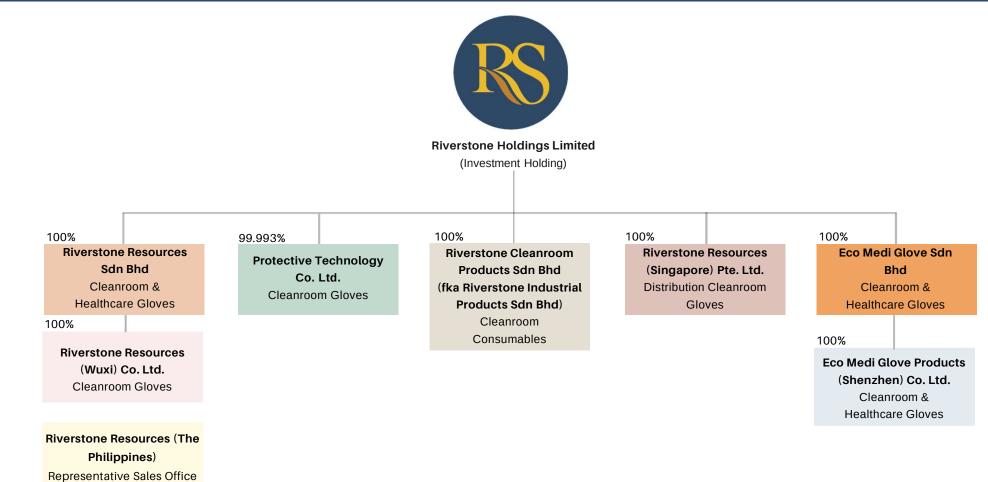


KEY MILESTONES





GROUP STRUCTURE





BUSINESS SITES





MALAYSIA (BUKIT BERUNTUNG) **RIVERSTONE RESOURCES SDN BHD**



MALAYSIA (BUKIT BERUNTUNG) RIVERSTONE CLEANROOM PRODUCTS SDN BHD fka RIVERSTONE INDUSTRIAL PRODUCTS SDN BHD










MALAYSIA (TAIPING) ECO MEDI GLOVE SDN BHD



BUSINESS SITES



CHINA RIVERSTONE RESOURCES (WUXI) COMPANY LIMITED





BUSINESS SEGMENT

01. CLEANROOM BUSINESS




Cleanroom gloves



Cleanroom consumables

02. HEALTHCARE BUSINESS



Examination gloves



Food grade gloves



Personal protective equipment



CLEANROOM BUSINESS



⁰¹ Introduction

Cleanroom gloves: **To protect semiconductor products** from contamination, corrosion & ESD.

D2 Product Suite

- Nitrile gloves
- Latex gloves
- Finger cots
- Packaging Materials
- Face mask

03 Business Model

- (i) Riverstone is an own-brand manufacturer (OBM), developing high tech cleanroom gloves that's sold directly to customers via regional offices
- (ii) Riverstone provides solutions for contamination, corrosion & ESD to customers

04 Market



High end electronics & semiconductor sector

HDD, Mobile, Automotive, Chips, Aerospace



Pharmaceutical sector



HEALTHCARE BUSINESS



Introduction 01

Healthcare gloves offer users a protection barrier against biohazards whilst performing general medical practices.



- Procedure gloves
- High risk gloves
- Hand specific gloves
- Dental gloves
- Accelator free gloves

Business Model 03

- (i) Riverstone develops in-house & produce specialty gloves
- (ii) Riverstone is an OEM for selected customers





Healthcare sector

Hospitals, Laboratories, Nursing homes



Manufacturers, Restaurants, Airlines, Hotels



YOY Comparison

QOQ Comparison

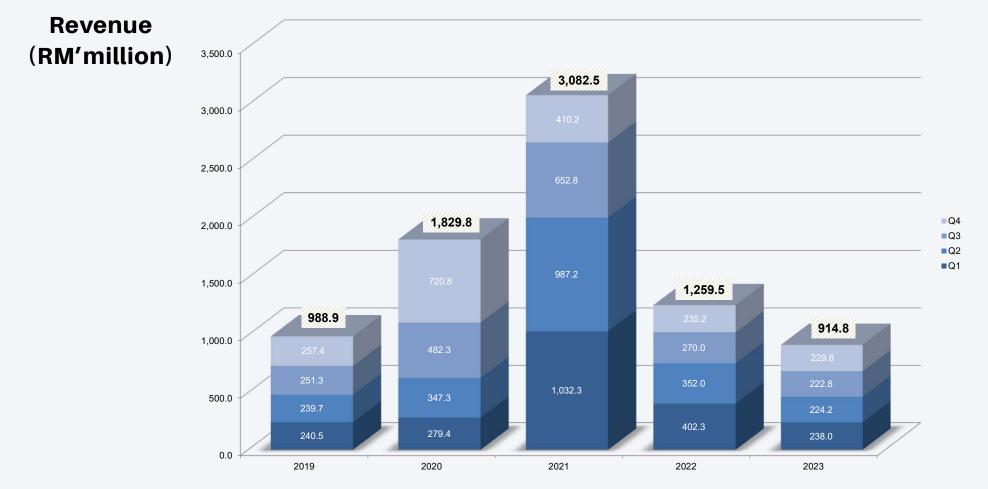
Result Overview

Result Overview

	FY2023 (RM'000)	FY2022 (RM'000)	Change (%)	4Q2023 (RM'000)	3Q2023 (RM'000)	Change (%)
Revenue	914,776	1,259,515	(27.4)	229,814	222,801	3.1
Gross Profit	295,511	450,320	(34.4)	90,954	77,784	16.9
Profit Before Tax	279,350	417,005	(33.0)	84,590	73,513	15.1
Net Profit	220,376	314,398	(29.9)	67,526	59,267	13.9

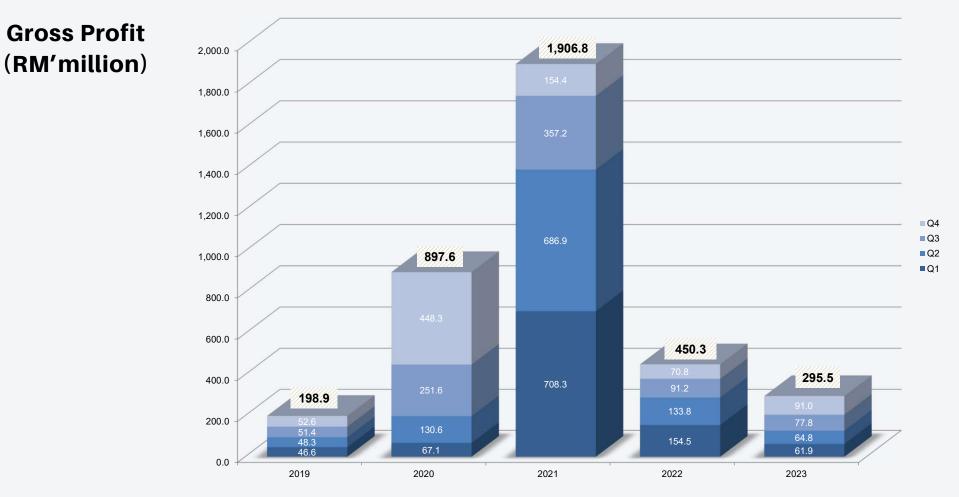
*Totaled figures may have some discrepancy due to rounding





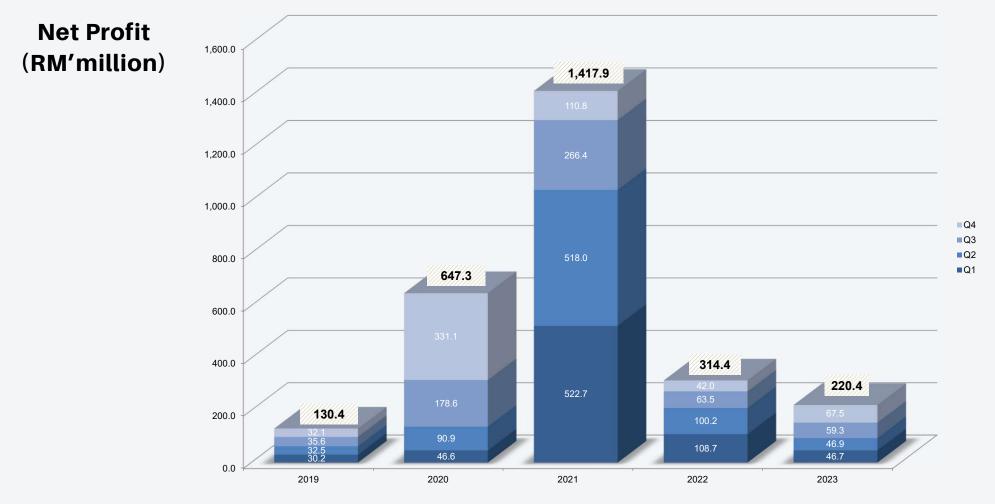
*Totaled figures may have some discrepancy due to rounding





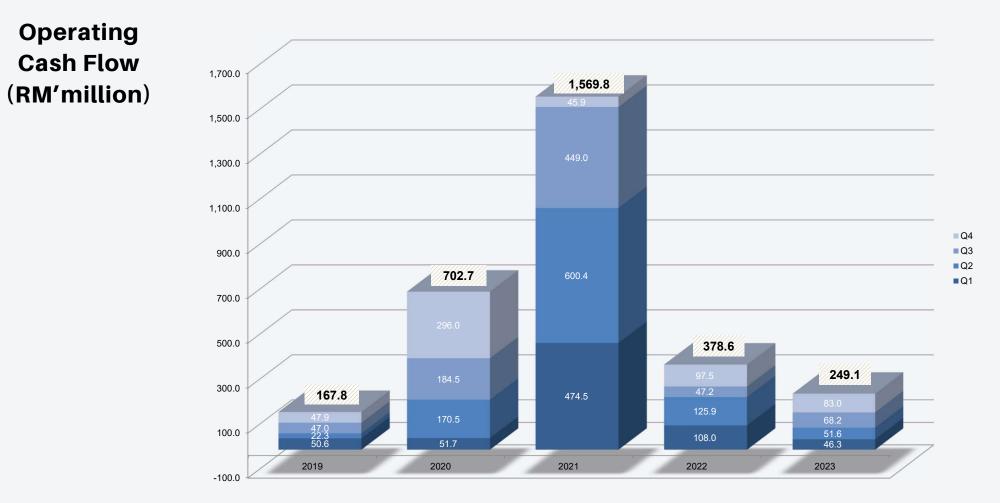
*Totaled figures may have some discrepancy due to rounding





^{*}Totaled figures may have some discrepancy due to rounding

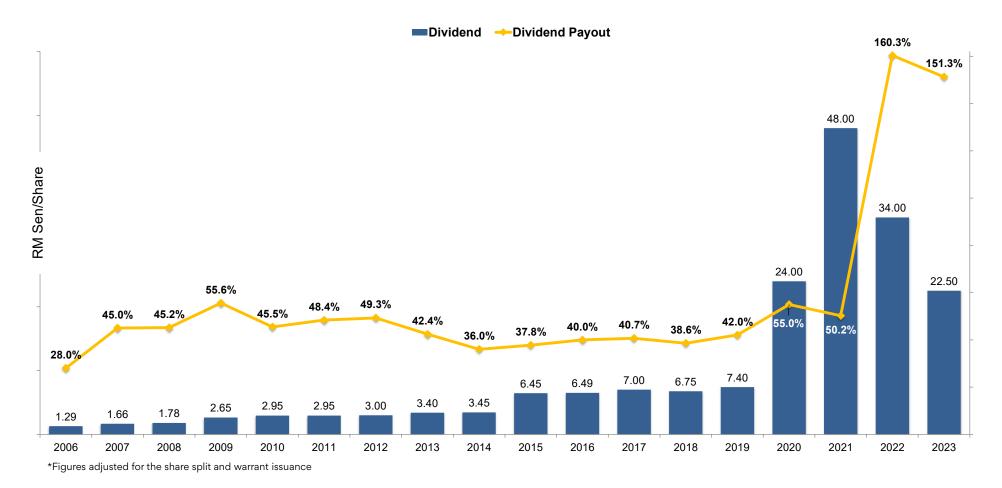




*Totaled figures may have some discrepancy due to rounding



Sustainable Dividend since IPO





ADVANTAGES & OPPORTUNITIES

Competitive Advantages





Leading in-house technology (in terms of Electrostatic Discharge properties)



Partnership & collaboration with customers





State-of-the-art product testing facilities



High barrier to entry for cleanroom gloves



INVESTMENT MERITS

RESILIENT BALANCE SHEET AT ALL TIMES SINCE 2006

• Net cash position

• Sustainable positive operating cash flow

CONSISTENT DIVIDEND PAYOUT

• Consistent payout since listing

DISTINCTION FROM PEERS

- 2 sources of revenue (diversified)
- High tech cleanroom gloves
- Premium healthcare gloves

EXTENSIVE R&D

- Consistent product development track
 record
- Solutions provider to customers
- Dedicated R&D team led by a chemist with 31+ years of experience

FLEXIBLE PRODUCTION FACILITIES

- Not dependent on single type of product
- Flexible to produce customisable products which provide higher value-add

ESG FOCUS

• Committed to a sustainable future and ESG improvement



RECENT CHALLENGES

Challenges



Competition from newcomers & Chinese manufacturers



Increase in gas, utility and labour cost



Overcapacity of medical gloves in industry



Macroeconomic headwinds such as price competition, inflation, and rising costs

Solutions



Diversified into 2 sources (Cleanroom & Medical)



Well-established with greater experience/expertise (Customer trust)



Cost management (Product streamlining)



Financially healthy and continuing R&D efforts





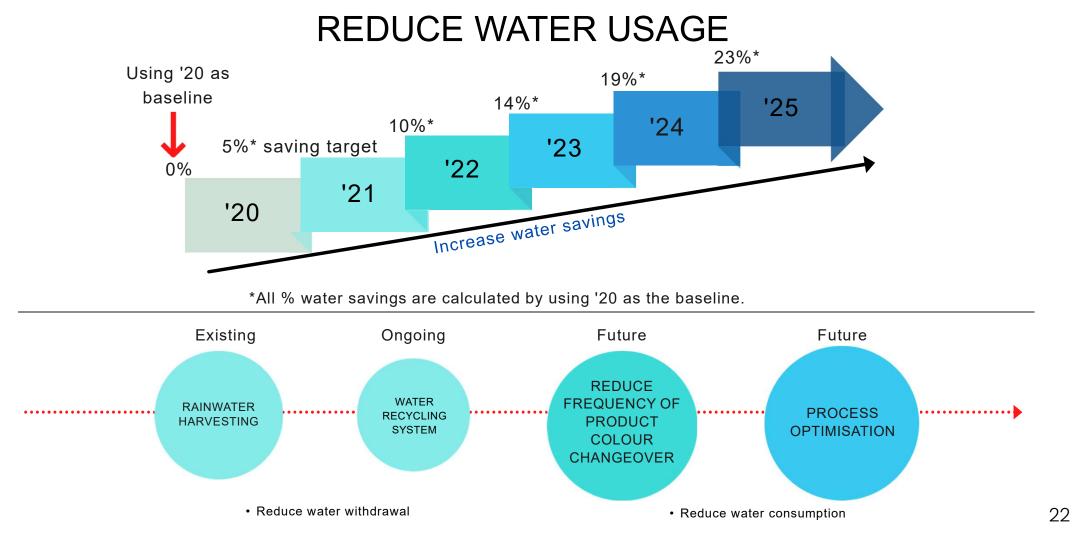
ESG presentation 2024



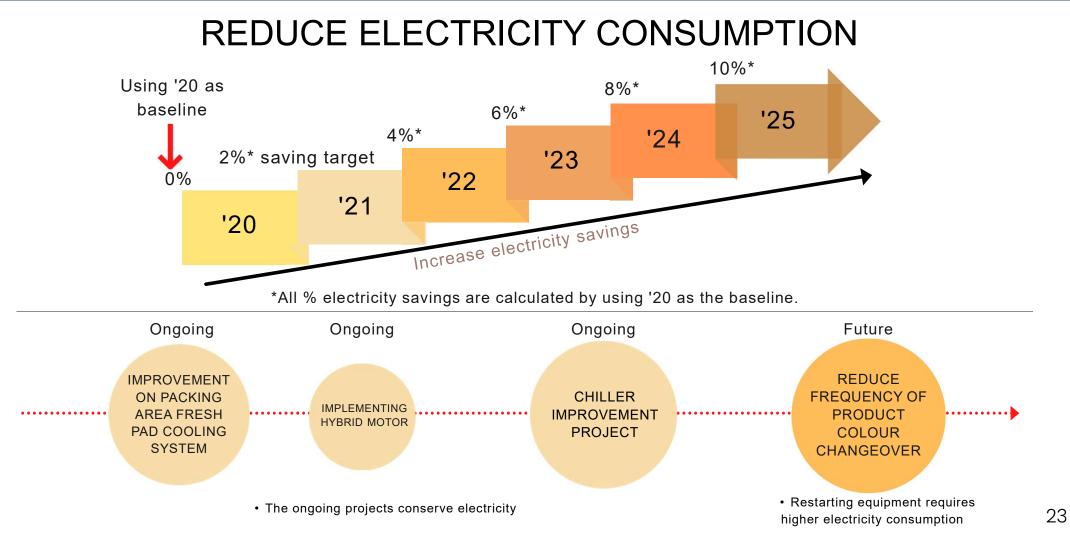














REDUCE WASTAGE

Reduce Frequency of Product Colour Changeover



Objective: Sales team to encourage customers to reduce glove colour options.




SUSTAINABLE ENERGY WITH EMISSION REDUCTION



• Aims to generate 600,000 kWh electricity from solar energy annually.



• Reduces greenhouse gas emission by approximately 468 tCO e/year.



- Biomass is a renewable energy source from byproducts (sawdust, wood chips & palm kernels).
- Continuous Emission Monitoring System (CEMS) has been installed to improve emission observations



SOCIAL INITIATIVES



 Built our own workers' hostel equipped with gymnasium, indoor sports arena, first aid room, barber shops, grocery shops, and laundry services.







SOCIAL INITIATIVES





Employee Welfare

- Provides fair and competitive remuneration with comprehensive benefits to our employees
- Periodically rewards employees with incentives on top of annual increment and bonus
- Provides all employee with insurance and medical benefits



- Provides technical and soft skills training, language classes, and local cultural adaptation classes to all local and foreign employees.
- Continue to support our employees to pursue higher education.
- Arranges customer and supplier site visits to provide different industry exposures.







 Annual budget allocated to provide our employees' children with payment assistance when school reopens.







CORPORATE GOVERNANCE

CORPORATE GOVERNANCE

"We believe sound corporate governance practices lead to proper functioning of the company"



BOARD STRUCTURE &

• Comprises 3 independent directors, 2 executive directors and 2 alternate directors.





- Audit Committee: 3 independent directors.
- Remuneration Committee: 3 independent directors.
- Nominating Committee: 2 independent directors and an executive director.



Voluntary Quarterly Financial Reporting

- Consistently publish quarterly business update voluntarily despite SGX relaxation rule for PLCs to only report half-yearly results since Feb '20.
- change to voluntary disclosure of quarterly financial results effective from Nov '22.



CORPORATE GOVERNANCE



MANAGEMENT DIVERSITY

- Gender balance in management and country representatives.
- Diverse Board with wide-ranging expertise, background and knowledge.



- Comprises representatives from 8 departments (Production, Engineering, R&D, Maintenance, QA, Health & Safety, Finance and HR).
- Appointed individual country heads (China, Thailand and Malaysia) to the committee.
- Responsible for the continuous improvement of the company's performance in ESG aspects.





CERTIFICATIONS & COMPLIANCES





THANK YOU