



2015 Annual General Meeting

19 April 2016



Important Notice

This presentation may contain forward-looking statements that involve assumptions, risks and uncertainties. Actual future performance, outcomes and results may differ materially from those expressed in forward-looking statements as a result of a number of risks, uncertainties and assumptions. Representative examples of these factors include (without limitation) general industry and economic conditions, interest rate trends, cost of capital and capital availability, competition from other developments or companies, shifts in expected levels of occupancy rate, property rental income, charge out collections, changes in operating expenses (including employee wages, benefits and training costs), governmental and public policy changes and the continued availability of financing in the amounts and the terms necessary to support future business. You are cautioned not to place undue reliance on these forward-looking statements, which are based on the current view of management on future events.

The information contained in this presentation has not been independently verified. No representation or warranty, expressed or implied, is made as to, and no reliance should be placed on, the fairness, accuracy, completeness or correctness of the information or opinions contained in this presentation. Neither IREIT Global Group Pte. Ltd. (the "Manager") or any of its affiliates, advisers or representatives shall have any liability whatsoever (in negligence or otherwise) for any loss howsoever arising, whether directly or indirectly, from any use, reliance or distribution of this presentation or its contents or otherwise arising in connection with this presentation.

The past performance of IREIT Global ("IREIT") is not indicative of the future performance of IREIT. Similarly, the past performance of the Manager is not indicative of the future performance of the Manager. The value of units in IREIT ("Units") and the income derived from them may fall as well as rise. Units are not obligations of, deposits in, or guaranteed by, the Manager or any of its affiliates. An investment in Units is subject to investment risks, including the possible loss of the principal amount invested. Investors should note that they will have no right to request the Manager to redeem or purchase their Units for so long as the Units are listed on the Singapore Exchange Securities Trading Limited (the "SGX-ST"). It is intended that unitholders of IREIT may only deal in their Units through trading on the SGX-ST. Listing of the Units on the SGX-ST does not guarantee a liquid market for the Units.

This presentation is for information only and does not constitute an invitation or offer to acquire, purchase or subscribe for Units.

DBS Bank Ltd. is the sole global coordinator for the initial public offering and listing of the units in IREIT Global (the "Offering"). DBS Bank Ltd. and Barclays Bank PLC, Singapore Branch are the joint issue managers, bookrunners and underwriters for the Offering.



- Y Key Highlights
- Financial Highlights
- Portfolio Updates
- Conclusion













- Y Key Highlights
- Financial Highlights
- Portfolio Updates
- 7 Conclusion













Key Highlights

- Successfully acquired Berlin Campus
 - Grown asset portfolio by 50% within 12 months from IPO
 - Tenhanced portfolio tenant profile and increased tenancy diversification with additional blue chip tenant in Berlin
 - Maintained close to 100% occupancy and long WALE
 - Completed rights issue to raise S\$88.7 million
- Delivered DPU S\$1.62 cents for 4Q 2015, (1st quarterly results incorporating 100% contribution from Berlin Campus)
 - Annualised yield of 8.5% based on TERP⁽¹⁾ and 9.3% based on current price⁽²⁾
- Hedged 80% of FY2016 distributable income to manage currency risk for distributions to Unitholders
- Deutsche Telekom exercised option to renew lease in Munster South building for 2.5 years

¹⁾ TERP refers to the theoretical ex-rights price of S\$0.7521 per Unit

²⁾ Current price is based on the closing price of S\$0.690 per Unit as at 31 Mar 2016



- Y Key Highlights
- Financial Highlights

Bonn

- Portfolio Updates
- Conclusion











4Q 2015 vs 3Q 2015

(€'000)	4Q 2015	3Q 2015	Variance (%)		
Gross revenue	8,621	7,348	17.3		
Net property income	7,659	6,539	17.1		
Distributable income	6,461	6,461 5,597			
Distribution Per Unit					
- € cents ⁽¹⁾	1.05	0.91	15.4		
- S\$ cents ⁽²⁾	1.62	1.41	14.9		

- 1) The available distribution per Unit for 4Q 2015 and 3Q 2015 was computed based on the number of Units entitled to distribution as at 31 Dec 2015 and 30 Sep 2015 respectively.
- 2) The available distribution per Unit was computed after taking into consideration the forward foreign currency exchange contracts that IREIT has entered into to hedge the currency risk for distribution to Unitholders.



4Q 2015 and FY 2015 Actual vs Forecast

(€'000)	4Q 2015			FY 2015			
	Actual	Forecast ⁽¹⁾	Variance (%)	Actual	Forecast ⁽¹⁾	Variance (%)	
Gross revenue	8,621	5,633	53.0	26,924	22,534	19.5	
Net property income	7,659	5,017	52.7	24,029	20,067	19.7	
Distributable income	6,461	4,394	47.0	20,782	17,572	18.3	
Distribution Per Unit							
- € cents ⁽²⁾	1.05	1.03	1.9	3.39	4.15	(18.3)	
- S\$ cents ⁽³⁾	1.62	1.75	(7.4)	5.24	7.01	(25.2)	

- 1) The forecast figures for the year ended 31 Dec 2015 were derived from the Projection Year 2015 as disclosed in the Prospectus and have been pro-rated for the quarter ended 31 Dec 2015.
- 2) The actual available distribution per Unit was computed based on 613.3 million Units entitled to distribution, including the new Units issued pursuant to the Rights Issue. The forecast available distribution per Unit was computed based on 428.1 million Units entitled to distribution as disclosed in the Prospectus.
- The available distribution per Unit was computed after taking into consideration the forward foreign currency exchange contracts that IREIT has entered into to hedge the currency risk for distribution to Unitholders. 100% of the distributable income relating to the properties and the Berlin Campus for the financial period from 1 July 2015 to 31 December 2015 have been hedged at an average exchange rate of approximately \$\$1.54 per euro.



Balance Sheet

€ '000	As at 31 Dec 2015	As at 31 Dec 2014	
Investment Properties	441,400	290,600	
Total Assets	466,476	306,514	
Borrowings	197,392	95,359	
Total Liabilities	215,395	106,540	
Net Assets Attributable to Unitholders	251,081	199,974	
NAV per Unit (€/unit) ⁽¹⁾	0.41	0.48	

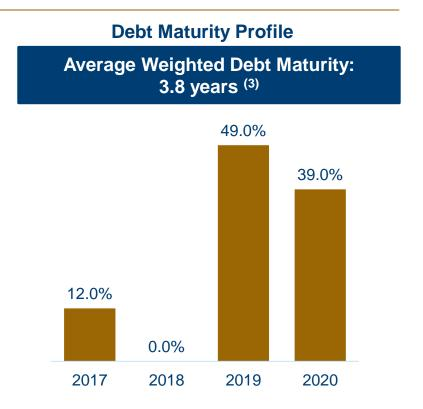
¹⁾ The NAV per Unit was computed based on net assets attributable to Unitholders as at 31 Dec 2015 and 31 Dec 2014 and the Units in issue and to be issued as at 31 Dec 2015 of 614,771,099 (31 Dec 2014: 420,501,704).



Capital Structure

Approximately 88% of the borrowings comprise term loans at fixed interest rates, which mitigate the volatility related to potential fluctuations in borrowing costs

As at 31 Dec 2015 Aggregate Leverage Ratio (1) 42.6% Effective Interest Rate 2.0% per annum 11.0 times



- 1) Based on total debt over deposited properties as at 31 Dec 2015
- 2) Based on net property income over interest expense
- 3) As at 31 Dec 2015



Forex Risk Management

- Borrowings in EUR acts as a natural hedge to match the currency of assets and cashflows at the property level
- To Distributable income in EUR will be paid out in SGD and has been hedged as follows:

	%	Average Hedge Rate
Distributable Income 2015	100	~S\$1.54 per EUR
Distributable Income 2016	80	~S\$1.52 per EUR

- IREIT pays out distributions in Singapore Dollars to unitholders semi-annually (for the 6 months period ending 30 Jun and 31 Dec each year)
- For future distributable income, the Manager may enter into hedging transactions in respect of distributions for future periods, as and when appropriate.



- Y Key Highlights
- Financial Highlights
- Portfolio Updates
- Conclusion













Freehold Quality Portfolio

	Berlin Campus	Bonn Campus	Darmstadt Campus	Münster Campus	Concor Park	IREIT Portfolio
Location	Berlin	Bonn	Darmstadt	Münster	Munich	
Net Lettable Area (sqm)	79,097	32,736	30,371	27,183	31,216	200,603
Car Park Spaces	496	656	1,189	588	512	3,441
Occupancy rate ⁽¹⁾	99.2%	100%	100%	100%	100%	99.7%
No. of Tenants	5	1	1	1	12	18
Key Tenant(s)	Deutsche Renten- versicherung Bund	GMG, a wholly-owned subsidiary of Deutsche Telekom	GMG, a wholly- owned subsidiary of Deutsche Telekom	GMG, a wholly- owned subsidiary of Deutsche Telekom	ST Micro- electronics, Allianz, Ebase, Yamaichi	
WALE (2)	8.5	7.3	6.9	3.8	4.1	6.8
Independent Appraisal ⁽³⁾	€148.7 mil	€100.0 mil	€82.5 mil	€48.5 mil	€61.7 mil	€441.4 mil

¹⁾ Occupancy as at 31 Dec 2015

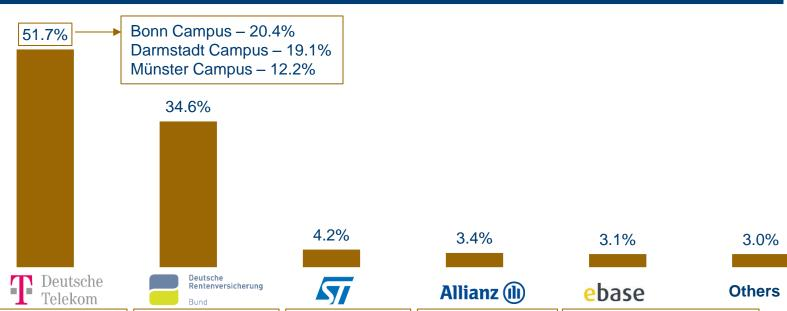
²⁾ By gross rental income as at 31 Dec 2015

³⁾ Based on independent valuation as at 31 Dec 2015



Diversified Blue Chip Tenant Mix





Deutsche Telekom is one of the world's leading integrated telcos with around 151 mil mobile customers, 30 mil fixednetwork lines and more than 17 mil broadband lines. Deutsche Rentenversicherung Bund is a federal pension fund and the largest of the 16 federal pension institutions in Germany with 'AAA' credit rating

ST
Microelectronics
is Europe's
largest
semiconductor
chip maker based
on revenue.

Allianz
Handwerker
Services is a unit of
Allianz SE, one of
the world's largest
insurance
companies.

ebase GmbH is part of the Commerzbank Group. As a B2B direct bank, ebase is a full service partner for financial service providers, insurance companies, banks, asset managers and capital management companies.

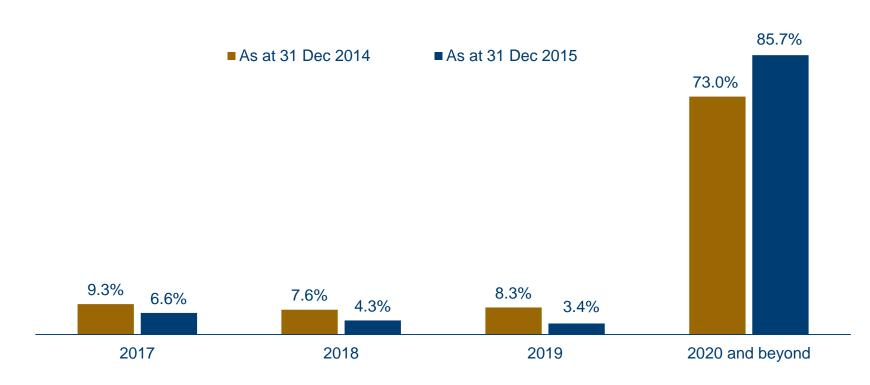
¹⁾ By gross rental income as at 31 Dec 2015



Stable Long Leases



Weighted Average Lease Expiry: 6.8 years (1)



¹⁾ By gross rental income as at 31 Dec 2015



German Office Property Market Update

Most preferred asset class by local and foreign investors (1)

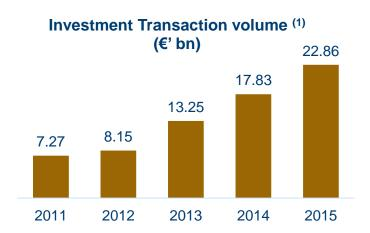
In 2015, a total of €22.9 billion worth of deals transacted, up 28% per annum (1)

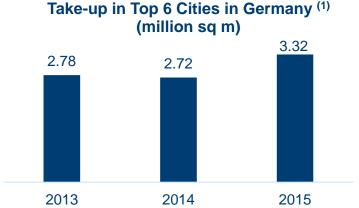
Approximately 80% of the total transacted volume was derived from the 7 key cities in Germany (1)

Strong take-up rates - About 3.3 million sqm of space was taken up in 2015, representing 22% increase compared to 2014 ⁽¹⁾

Strong sectorial growth in key markets driving further demand for office space

Office rental rates continue to show a positive trend, though dependent on specific factors such as tenant profile and lease terms





Notes:

1) Source: Savills Market in Minutes – "Germany Office Investment Markets Q4 2015" and "Germany Office Markets Q4 2015". Savills has not provided its consent. While the Manager has taken reasonable actions to ensure that the information from the relevant reports published by Savills is reproduced in its proper form and context, and that the information is extracted accurately and fairly from such reports, none of the Manager or any other party has conducted an independent review of the information contained in such reports or verified the accuracy of the contents of the relevant information.



Growth Strategy

- Germany continues to be main focus market for acquisitions
- Concurrently, we are actively seeking new European markets for office property investments, which fulfil our overall investment strategy. Our criteria for market entry include:
 - Market size and liquidity for investment properties
 - Strong office letting market with opportunity for long-term letting prospects
 - Strong underlying economic fundamentals driving and sustaining the office market
 - Transparent real estate market and legal system
 - Optimal tax regime for Singapore REIT holding structure.



- Y Key Highlights
- Financial Highlights
- Portfolio Updates
- Conclusion













Conclusion

- Remains the first and only S-REIT investing in pure European real estate, providing a stable and well-managed and stable platform for exposure into the European office sector
- Delivered growth of 50% with yield-accretive acquisition within 12 months after IPO
- Continuing to seek yield-accretive acquisitions in Germany and entry into new markets
- Focused on growing IREIT to provide Unitholders with stable and growing distributions, backed by a freehold quality portfolio, blue chip tenant profile and stable long leases



THANK YOU