

# **SGX-JPM Corporate Day**

11 November 2019

## Disclaimer

This presentation is for information purposes only and does not constitute or form part of an offer, solicitation, recommendation or invitation for the sale or purchase or subscription of securities, including units in NetLink NBN Trust (the "**Trust**" and the units in the Trust, the "**Units**") or any other securities of the Trust. No part of it nor the fact of its presentation shall form the basis of or be relied upon in connection with any investment decision, contract or commitment whatsoever.

The information and opinions in this presentation are provided as at the date of this document (unless stated otherwise) and are subject to change without notice, its accuracy is not guaranteed and it may not contain all material or relevant information concerning NetLink NBN Management Pte. Ltd. (the "**Trustee-Manager**"), the Trust or its subsidiaries (the "**NetLink Group**"). None of the Trustee-Manager, the Trust nor its affiliates, advisors and representatives make any representation regarding, and assumes no responsibility or liability whatsoever (in negligence or otherwise) for, the accuracy or completeness of, or any errors or omissions in, any information contained herein nor for any loss howsoever arising from any use of this presentation. Further, nothing in this presentation should be construed as constituting legal, business, tax or financial advice.

The information contained in this presentation includes historical information about and relevant to the assets of the NetLink Group that should not be regarded as an indication of the future performance or results of such assets. Certain statements in this presentation constitute "forward-looking statements". These forward-looking statements are based on the current views of the Trustee-Manager and the Trust concerning future events, and necessarily involve risks, uncertainties and assumptions. These statements can be recognised by the use of words such as "expects", "plans", "will", "estimates", "projects", "intends" or words of similar meaning. Actual future performance could differ materially from these forward-looking statements, and you are cautioned not to place any undue reliance on these forward-looking statements. The Trustee-Manager does not assume any responsibility to amend, modify or revise any forward-looking statements, on the basis of any subsequent developments, information or events, or otherwise, subject to compliance with all applicable laws and regulations and/or the rules of the Singapore Exchange Securities Trading Limited (the "SGX-ST") and/or any other regulatory or supervisory body or agency.

EBITDA is a non-SFRS financial measure and represents operating profit before depreciation and amortisation expense, net finance costs and income tax expense. EBITDA and EBITDA margin are supplemental financial measures of the NetLink Group's performance and liquidity, and are not required by, or presented in accordance with SFRS, IFRS, Singapore Financial Reporting Standards (International), U.S. GAAP or any other generally accepted accounting principles. Furthermore, EBITDA and EBITDA margin are not measures of financial performance or liquidity, and should not be considered as alternatives to net income, operating income or any other performance measures derived in accordance with SFRS, IFRS, Singapore Financial Reporting Standards (International), U.S. GAAP or any other generally accepted accounting principles.

# Financial snapshot<sup>1</sup>

Revenue <b>\$\$186m</b> ▲ 5.3% <sup>2</sup>	Cash Balance <b>S\$142m</b>	Market Cap <sup>3</sup> <b>S\$3,468m</b>
EBITDA <b>S\$135m</b> 10.6% <sup>2</sup>	Gross Debt <b>S\$636m</b>	Enterprise Value <sup>3</sup> <b>S\$3,962m</b>
Profit After Tax <b>\$\$44m 17.0%</b> <sup>2</sup>		rersus H1 FY19 the unit price of S\$0.89 at 30 Sep 2019



### Fibre is 'future proof'



Fibre is the medium of choice for delivering broadband services



About 9 out of 10 homes in Singapore has a fibre termination point installed



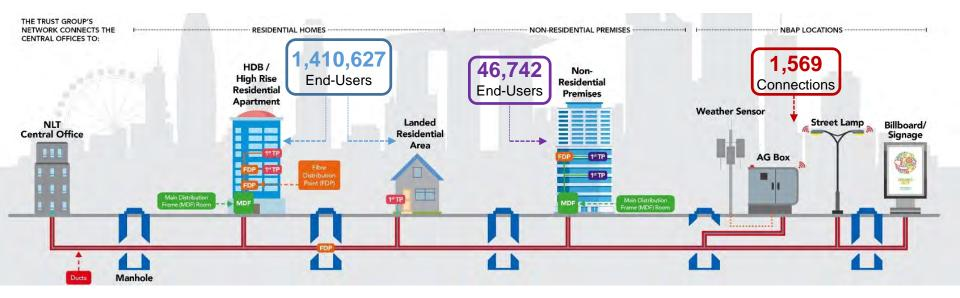


Fibre supports wireless access solution such as WiFi hotspots and 3G/4G/5G infrastructure ( )

Fibre capacity is scalable and can support future transmission technology



### **Our network**

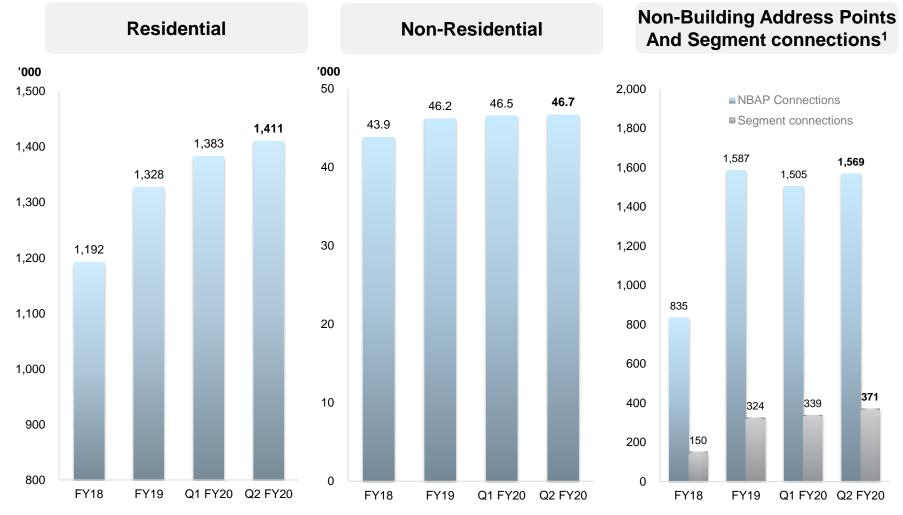


# A resilient business model

	RAB Revenue			Non-RAB Revenue				
	Residential Connections	Non-Residential	NBAP and Segment	Ducts and Manholes	<b>Installation</b> Related	Diversion Revenue	Co-Location and Other	Central Office
% of H1 FY20 Revenue	61.2%	Connections	Fibre Connections	Service Revenue 8.3%	Revenue6.6%	3.3%	Revenue	Revenue
Recurring, predictable cash flows	~	✓	V	~	-	-	✓	~
Long-term contracts / customer stability	√	$\checkmark$	$\checkmark$	√	-	-	√	√
Regulated revenues	✓	$\checkmark$	$\checkmark$	$\checkmark$	$\checkmark$	-	✓	-
Creditworthy customers	$\checkmark$	$\checkmark$	$\checkmark$	$\checkmark$	$\checkmark$	~	~	~



# **Fibre connections**



<sup>1</sup> Segment connections comprise, *inter alia*, Central Office to Central Office fibre connections and Central Office to MDF room fibre connections provided to Requesting Licensees

### **NetLinkNBN**

7

# **Q2 FY20 Profit & loss statement**

S\$'000	Q2 FY20	Q2 FY19 र र्र	Variance (%)
Revenue	94,072	90,594	3.8
EBITDA	68,660	61,239	12.1
EBITDA margin (%)	73.0	67.6	5.4 pp
Depreciation & amortisation	(41,781)	(40,030)	4.4
Net finance charges	(4,660)	(4,340)	7.4
Profit before tax	22,219	16,869	31.7

**Revenue** grew by 3.8% mainly due to higher residential connections and installation-related revenue, partially offset by lower ducts and manholes service and diversion revenue.

**EBITDA margin** of 73.0% was 5.4 pp higher partly due to the adoption of the SFRS(I) 16<sup>1</sup>. Excluding the impact of SFRS(I) 16, EBITDA margin for Q2 FY20 would have been 72.2% or 4.6 pp higher compared to 67.6% for Q2 FY19.

<sup>1</sup> The NetLink Group has adopted a new accounting standard, Singapore Financial Reporting Standard (International) 16 - Leases ("SFRS(I) 16"), for the first time on 1 Apr 2019 using the modified retrospective approach. For more information, please refer to pages 11 to 13 of the Financial Statements Announcement for the second quarter ended 30 Sep 2019.

# H1 FY20 Profit & loss statement

S\$'000	H1 FY20	H1 FY19	Variance (%)
Revenue	186,113	176,706	5.3
EBITDA	135,186	122,231	10.6
EBITDA margin (%)	72.6	69.2	3.4 pp
Depreciation & amortisation	(83,821)	(79,806)	5.0
Net finance charges	(9,177)	(8,484)	8.2
Profit before tax	42,188	33,941	24.3

**Revenue** for H1 FY20 grew by 5.3% mainly due to higher residential connections and installation-related revenue, partially offset by lower ducts and manholes service and diversion revenue.

### **EBITDA margin** of 72.6% was 3.4 pp higher partly due to the adoption of the SFRS(I) 16<sup>1</sup>. Excluding the impact of SFRS(I) 16, EBITDA margin for H1 FY20 would have been 71.8%, or 2.6 pp higher compared to 69.2% for H1 FY19.

<sup>1</sup> The NetLink Group has adopted a new accounting standard, Singapore Financial Reporting Standard (International) 16 - Leases ("SFRS(I) 16"), for the first time on 1 Apr 2019 using the modified retrospective approach. For more information, please refer to pages 11 to 13 of the Financial Statements Announcement for the half year ended 30 Sep 2019.

## Robust balance sheet<sup>1</sup>

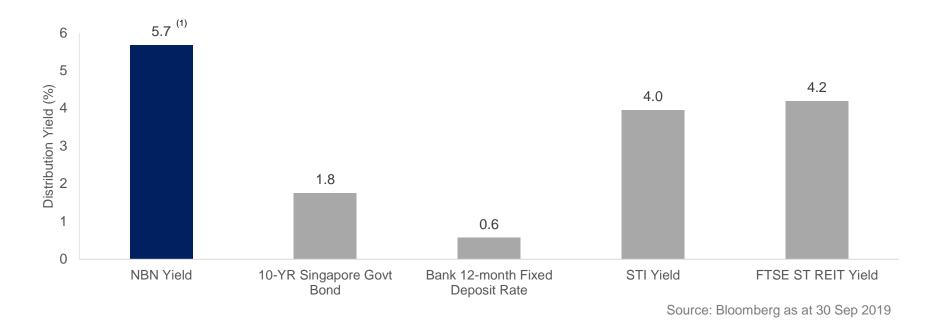
<b>S\$142m</b>	<b>S\$636m</b>	<b>S\$2,975m</b>
Cash Balance	Gross Debt	Net Assets
<b>2.4</b> x	13.6x	<b>76.3 cents</b>
Gross Debt/ EBITDA <sup>2</sup>	EBITDA Interest Cover <sup>2</sup>	Net Assets per Unit

- Interest rate exposure fully hedged
- Stable capital structure with debt headroom to fund future capex

<sup>1</sup> As at 30 Sep 2019 <sup>2</sup> Ratios calculated based on NetLink Group's trailing 12 months financials



# Attractive distribution yield with low risk



- A distribution of 2.52 Singapore cents per Unit was declared for the half year ended 30 Sep 2019
- The Trust's distribution policy is to distribute 100% of its CAFD<sup>2</sup>.
- Distributions made by the Trust are exempt from Singapore income tax in the hands of the Unitholders.

<sup>(1)</sup> Distribution yield is based on annualised H1 FY20 DPU and the unit price of 89 cents as at 30 Sep 2019

<sup>(2)</sup> Cash Available for Distribution as defined in the prospectus dated 10 July 2017

# **Our focus for FY20**







### Residential

- Migration of cable end-users to fibre
- Residential homes not on fibre
- New households

### **Non-Residential**

- Partnership with Requesting Licensees
- Serving Enterprises and Government Agencies with a focus on SMEs

### **NBAP & Segment**

- Denser network adding capacity, flexibility and resilience
- New product offerings
- Prepare to support 5G infrastructure



## Well-positioned to deliver long-term value and growth

Critical infrastructure enabling Singapore's Next Gen NBN



Resilient business model with transparent, predictable and regulated revenue stream 3

Sole nationwide provider of residential fibre network in Singapore



Well-positioned to benefit from growth in the nonresidential segment as the independent nationwide network provider




Well-positioned to capitalise on growth in connected services including Singapore's Smart Nation initiatives




Extensive nationwide network affording natural barrier to entry



# **Thank You**



# Supplemental Business Information



# **NetLink Trust's pricing for its services**

#### Pricing of NLT's principal services are regulated by IMDA

- IMDA shall hold a review of pricing terms every five years following the last price review, or at any such time as IMDA may consider appropriate (which may include a mid-term review in the third year from the last price review)
  - The most recent review by IMDA of prices under the Interconnection Offer and Reference Access Offer was completed in May 2017 and substantially most of the revised prices will be effective from or around Jan 2018 to Dec 2022
  - Pricing terms are regulated using the regulatory asset base (RAB) framework, which allows NLT to recover the following components: (a) return of capital deployed (i.e. depreciation); (b) return on capital employed; and (c) operating expenditure
- NLT may propose to conduct a mid-term adjustment in the third year, in the event of any significant change in cost inputs or if any significant changes to cost or demand forecasts are required due to unforeseen circumstances

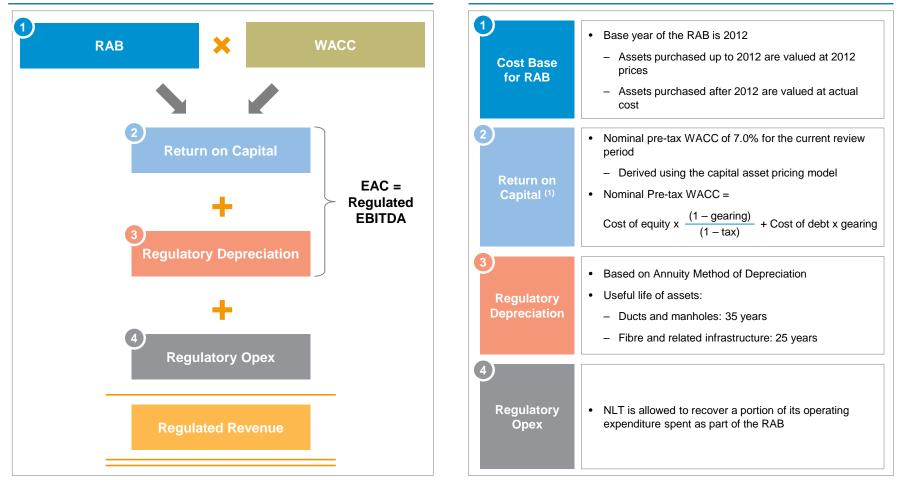
### Monthly recurring charge (MRC) for fibre connections

Residential	S\$13.80 per connection per month	
Non-residential	S\$55 per connection per month	
NBAP	S\$73.80 per connection per month	



# **NetLink Trust's pricing for its services**

### Framework for RAB Based Pricing Model



1. IMDA may change the rate of applicable pre-tax WACC in future review period

### NetLinkNBN 17

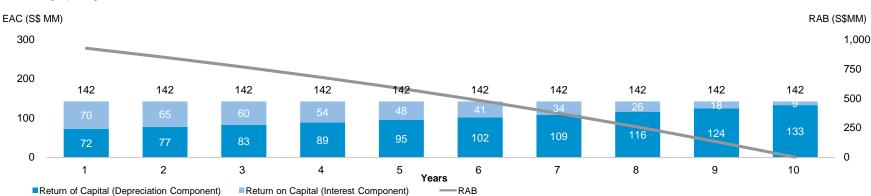
#### Methodology for RAB based pricing model

# **Understanding the ICO pricing framework**

### Illustrative Worked Example

#### How Does EAC Work for 1 Year's Outflow on Capex?

Assuming Opening RAB of S\$1Bn, WACC of 7.0% and Asset Useful Life of 10 Years



#### **Incremental Capex Leads to Incremental EAC**

Assuming Opening RAB of S\$1Bn, capex of S\$300MM in Year 1 and capex of S\$200MM in Year 2



The annuity method of depreciation provides an Equivalent Annual Cost which equates to regulatory depreciation (depreciation component) + return on capital (interest component)

## NetLinkNBN <sup>18</sup>