Proposed Acquisition of Australand Property Group

1 July 2014



Important notice

Certain statements in this Presentation constitute "forward-looking statements", including forward-looking financial information. Such forward-looking statements and financial information involve known and unknown risks, uncertainties and other factors which may cause the actual results, performance or achievements of FCL, or industry results, to be materially different from any future results, performance or achievements expressed or implied by such forward-looking statements and financial information. Such forward-looking statements and financial information are based on numerous assumptions regarding FCL's present and future business strategies and the environment in which FCL will operate in the future. Because these statements and financial information reflect FCL's current views concerning future events, these statements and financial information necessarily involve risks, uncertainties and assumptions. Actual future performance could differ materially from these forward-looking statements and financial information.

FCL expressly disclaim any obligation or undertaking to release publicly any updates or revisions to any forward-looking statement or financial information contained in this Presentation to reflect any change in FCL's expectations with regard thereto or any change in events, conditions or circumstances on which any such statement or information is based, subject to compliance with all applicable laws and regulations and/or the rules of the SGX-ST and/or any other regulatory or supervisory body or agency.

This Presentation includes market and industry data and forecasts that have been obtained from internal surveys, reports and studies, where appropriate, as well as market research, publicly available information and industry publications. Industry publications, surveys and forecasts generally state that the information they contain has been obtained from sources believed to be reliable, but there can be no assurance as to the accuracy or completeness of such included information. While FCL have taken reasonable steps to ensure that the information is extracted accurately and in its proper context, FCL have not independently verified any of the data from third party sources or ascertained the underlying economic assumptions relied upon therein.



Contents

⋖.	Δ	∩ tı	\sim	n
J	ᆫ	cti	v	H

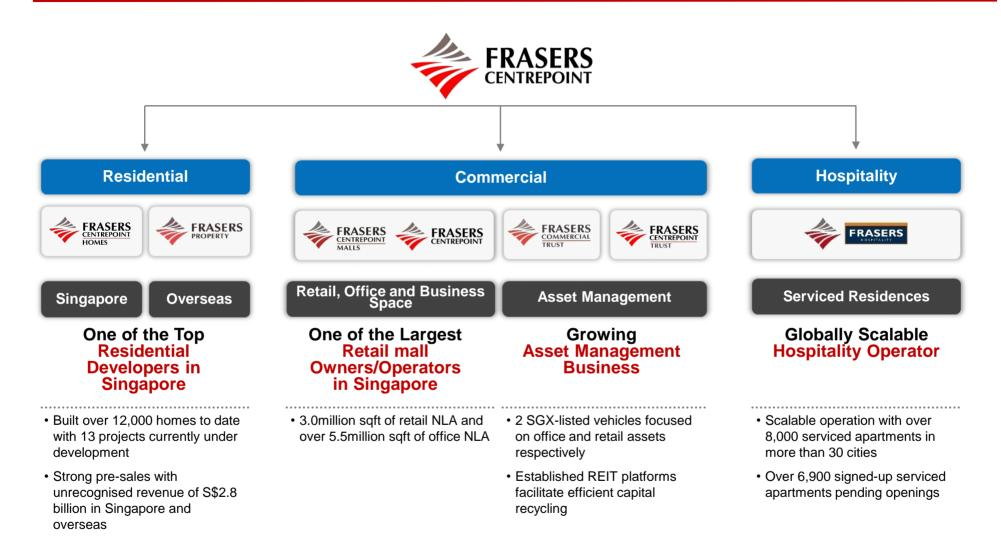
1	Frasers Centrepoint Limited ("FCL") overview	1
2	Transaction overview	2
3	Transaction rationale	6
4	Pro forma financial impact	12
5	Conclusion	13



Frasers Centrepoint Limited ("FCL") overview



Full-fledged international real estate company





Frasers Property Australia

- FCL entered Australia in 2000 for residential development
- Currently has about A\$1.2bn^(a) of development portfolio

Current projects	Location	Description
Central Park	Chippendale, NSW	About 2,200 apartments, 900 student dwellings, 14,000 sqm retail, 25,000 sqm commercial/hospitality
Putney Hill	Ryde, NSW	About 790 residences (houses and apartments)
Frasers Landing	Coodanup, WA	House & land packages, land
Queens Riverside	East Perth, WA	About 500 apartments, Fraser Suites Perth, retail and commercial space





Recap: Growth strategies and plans

Development Segment (50% - 60% of Properties PBIT)		Commercial and Hospitality Segments (40% - 50% of Properties PBIT)		
Singapore	China and Australia	Commercial	Hospitality	
 Earnings supported by pre-sold projects; unrecognised revenue of S\$2.0 billion 	 Maintain momentum in delivering development pipeline; unrecognised revenue of \$\$0.8 billion 	 Enhance capital productivity via capital recycling and asset enhancement initiatives 	 Continue with global growth via management contracts 	
 Looking to replenish land bank in mass- and mid- 	 Target annual sales of over 1,000 units in 	 Inject pipeline assets into REITs 	On track to manage>10,000 apartments by2014	
market segments	Australia and China collectively over the medium term		 Explore opportunistic investments to grow portfolio 	



Transaction overview



Transaction summary

Transaction	 Conditional Cash Offer for up to 100% of the issued stapled securities of Australand Property Group ("Australand" or the "Securities")
Offer price	 A\$4.48 cash per stapled security^(a)
Key Offer conditions	 FCL to have more than 50% of Australand on a fully diluted basis Foreign Investment Review Board ("FIRB") approval No material change to the senior management of Australand No material acquisition, disposal or commitment is undertaken by Australand
Bid Implementation Agreement	 Contains standard deal protection clauses including a break fee, no shop, no due diligence and matching rights
Funding	 Combination of external loan facility and internal funding arrangements

⁽a) Australand's security holders will be entitled to the Allowed Distribution. Please see the Bidder's Statement in relation to the Offer for further details.



Expected transaction timeline

Event	Date
Signing of Bid Implementation Agreement	1 July 2014
Announcement of Offer	1 July 2014
Scheduled Commencement of Offer	7 July 2014
Earliest closing date of the Offer (unless otherwise extended)	7pm (Sydney time) on 7 August 2014

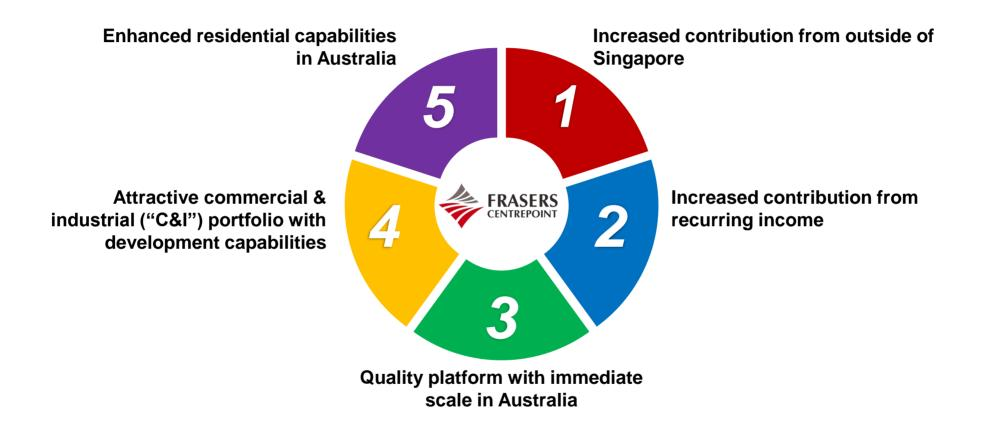
- A general meeting for FCL shareholders to approve the transaction will be convened in due course
- FCL has obtained a conditional waiver from the SGX-ST in relation to Chapter 10 of the Listing Manual



Transaction rationale

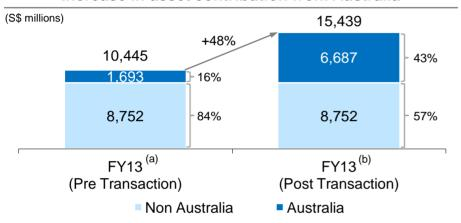


Transaction rationale

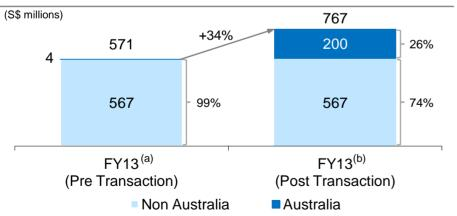


Increased contribution from outside of Singapore

Increase in asset contribution from Australia



Increase in PBIT contribution from Australia



▼ Sustaining growth through overseas strategy

- Overseas markets will constitute 57% of FCL's total assets, of which Australia represents 43%
- PBIT from Australia to increase multiple-fold to reach S\$200m; constitutes 26% of FCL's PBIT post transaction
- Opportune time to increase exposure to the Australian market, which is experiencing robust demand across multiple sectors including residential and industrial

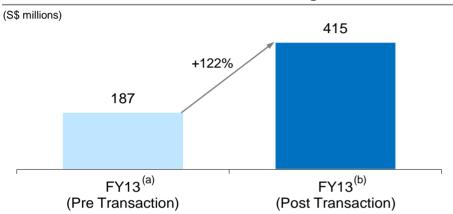


⁽a) Refers to FCL financials as at 30 September 2013.

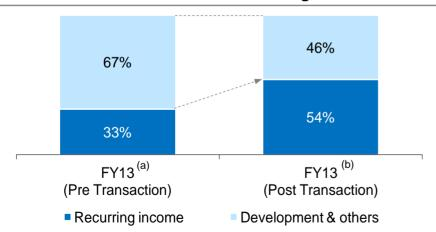
⁽b) Include Australand audited financials as at 31 December 2013. Source: FCL, Australand annual reports

Increased contribution from recurring income

Increase in PBIT from recurring income



Increase in contribution from recurring income streams



- Increases stability and visibility of FCL's earnings
 - 122% increase in PBIT from recurring income
 - Recurring income to constitute 54% of FCL's PBIT post transaction
- Greater ability and flexibility in making strategic capital allocation decisions

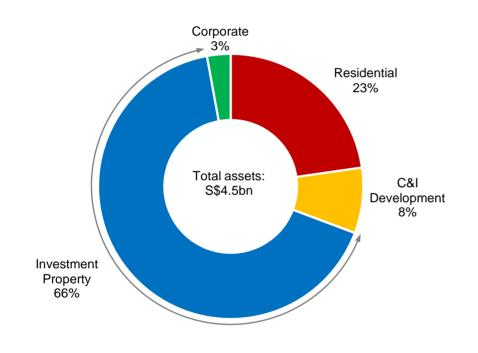


⁽a) Refers to FCL financials as at 30 September 2013.

⁽b) Include Australand audited financials as at 31 December 2013. Source: FCL, Australand annual reports

Quality platform with immediate scale in Australia

Australand offers a well diversified portfolio of Australian assets

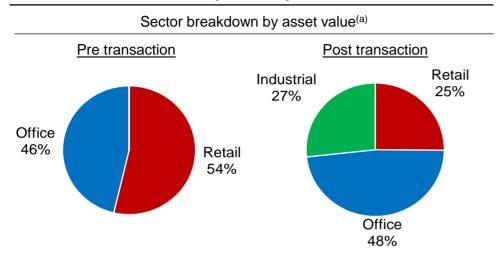


Australand's broad portfolio and experienced management team helps diversify FCL's residential capabilities in Australia

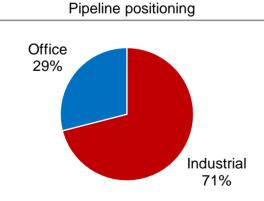
Office portfolio	 A\$1.2bn portfolio offering NLA of 269,367 sqm across 17 assets in Victoria and New South Wales Cap rate of 7.5% with WALE of 4.8 years
Industrial portfolio	 A\$1.2bn portfolio offering GLA of 942,832 sqm across 51 assets diversified across Australia Cap rate of 8.4% with WALE of 5.8 years
Residential portfolio	 Weighted average development life of 11.4 years Owns and manages 19,450 lots with aggregate end value of A\$7.5bn
C&I development	Industrial landbank of 255 hectaresC&I end value of A\$1.8bn

Attractive C&I portfolio with development capabilities

Increased sector & development capabilities



Steady growth in recurring income streams in future



Estimated end value: A\$1.8bn

- Ownership of attractive C&I properties in Australia
- Acquisition of a leading C&I development platform in Australia
- ✓ Large industrial land bank of 255 hectares
- ✓ Visible C&I pipeline with an end value of A\$1.8bn

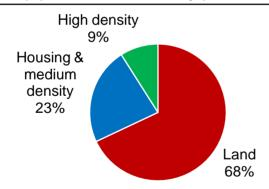


Enhanced residential capabilities in Australia

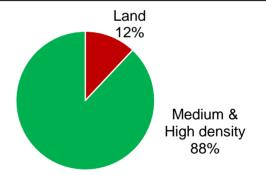
Residential Pipeline breakdown

-	4	Australand —	→	44	FRASERS
	Land	Housing & medium density	High density	australand	
Projects	22	14	5	41	4
Development life ^(a)	14.3 yrs	5.7 yrs	3.8 yrs	-	-
	A\$3.9bn ^(b)	A\$2.6bn ^(b)	A\$1.1bn ^(b)	A\$7.5bn ^(b)	A\$1.2bn ^(c)

Australand's pipeline breakdown by product type



FCL's pipeline breakdown^(d) by product type



Australand multiple capabilities & pipeline will complement current FCL product offerings in Australia

Note: Includes 100% of joint arrangements and PDAs

- (a) Weighted average by lots remaining
- (b) Based on end value of residential projects
- (c) Based on carrying value
- (d) Based on number of units/land lots

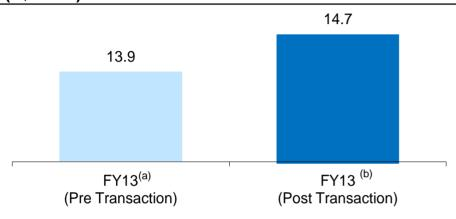


Pro forma financial impact

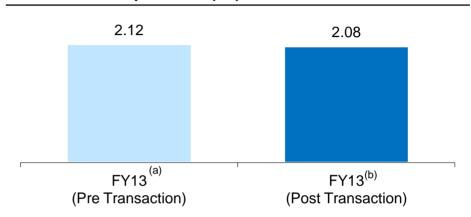


Pro forma financial impact

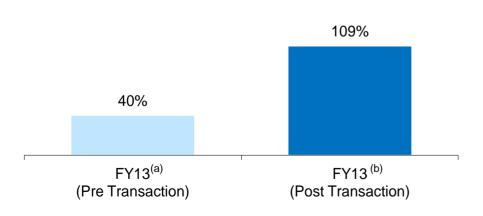
EPS before fair value change and exceptional items (\$\$ cents)



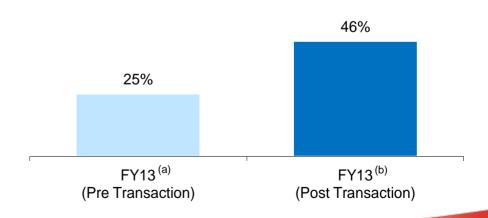
Net asset value per share (S\$)



Net debt / total equity (%)



Net debt / (total assets – cash) (%)





⁽a) Refers to FCL financials as at 30 September 2013.

⁽b) Include Australand audited financials as at 31 December 2013. Source: FCL, Australand annual reports

Conclusion



Affirms rationale & strategic fit to FCL



Development Segment (50% - 60% of Properties PBIT)



Commercial and Hospitality Segments (40% - 50% of Properties PBIT)

Singapore

- Earnings supported by presold projects; unrecognised revenue of S\$2.0 billion
- Looking to replenish land bank in mass- and mid-market segments

China and Australia

- Maintain momentum in delivering development pipeline; unrecognised revenue of \$\$0.8 billion
- Target annual sales of over 1,000 units in Australia and China collectively over the medium term
- Australand has pre-sales of A\$0.6bn (S\$0.7bn) as at 31 Dec 2013

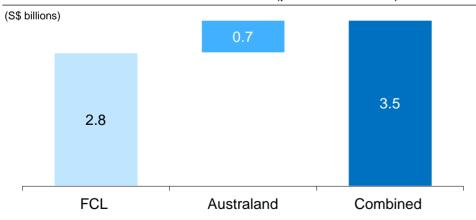
Commercial

- Enhance capital productivity via capital recycling and asset enhancement initiatives
- ☑ Inject pipeline assets into REITs

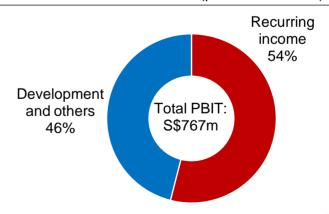
Hospitality

- Continue with global growth via management contracts
- On track to manage >10,000 apartments by 2014
- Explore opportunistic investments to grow portfolio

FCL Pre-sales Breakdown (post-transaction)



FCL PBIT Breakdown (post-transaction)





Conclusion

- Increased contribution from outside of Singapore
- Increased contribution from recurring income
- Quality platform with immediate scale in Australia
- Attractive C&I portfolio with development capabilities
- ✓ Enhanced residential capabilities in Australia

