

#### **UNITED OVERSEAS INSURANCE LIMITED**

Financial Highlights
For Full Year 2018 Results

#### Private & Confidential

Disclaimer: This material that follows is a presentation of general background information about the Company's activities current at the date of the presentation. It is information given in summary form and does not purport to be complete. It is not to be relied upon as advice to investors or potential investors and does not take into account the investment objectives, financial situation or needs of any particular investor. This material should be considered with professional advice when deciding if an investment is appropriate. The Company accepts no liability whatsoever with respect to the use of this document or its content.



#### **Profit For The Financial Year**

(\$'000)	<u>2018</u>	2017	<u>Change</u>
Gross premium	103,258	103,744	- 0.5%
Underwriting profit	24,495	25,248	- 3.0%
Other income	1,293	13,300	- 90.3%
Profit before tax	25,788	38,548	- 33.1%



#### Selected Balance Sheet Items As At Year End

(\$'000)	<u>2018</u>	<u>2017</u>	<u>Change</u>
Total assets	610,724	646,756	- 5.6%
Net technical balances	72,740	79,572	- 8.6%
Shareholders' equity	378,374	377,580	+ 0.2%



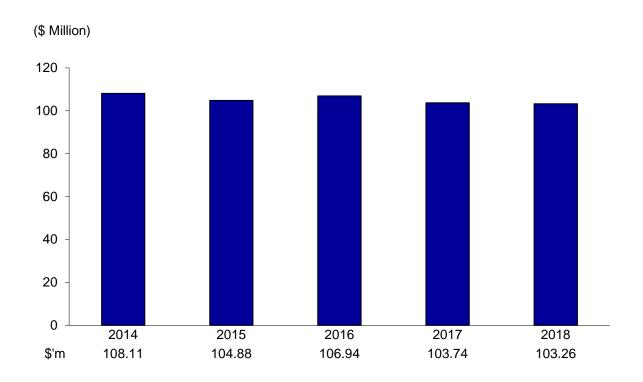
#### **Financial Ratios**

(Cents)	<u>2018</u>	<u>2017</u>
Dividend declared per share - Interim - Final - Final Special Total	8.50 8.50 <u>5.00</u> <u>22.00</u>	3.00 14.00 _ <u>5.00</u> 22.00
NAV per share (1)	\$6.19	\$6.17

<sup>(1)</sup> NAV – net asset value

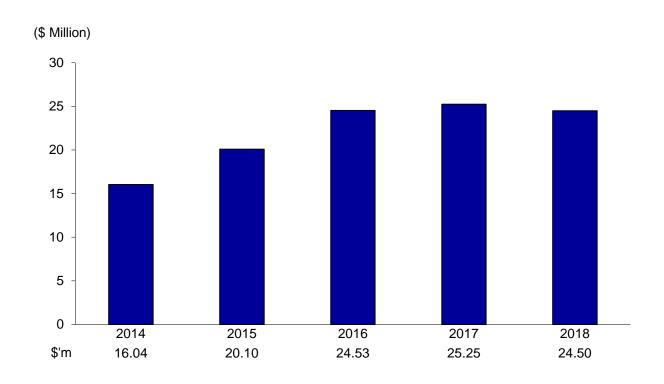


## Five-year Development (i) Gross Premium



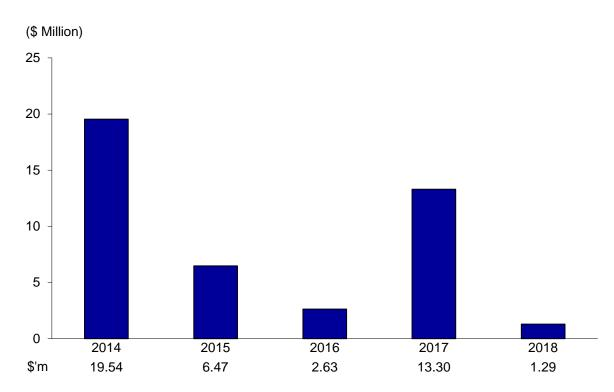


## Five-year Development (ii) Underwriting Profit



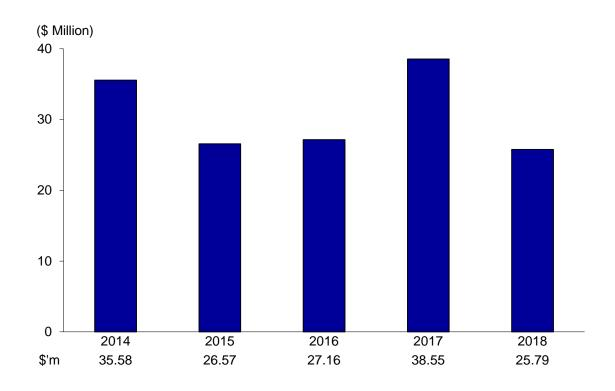


# Five-year Development (iii) Other Income



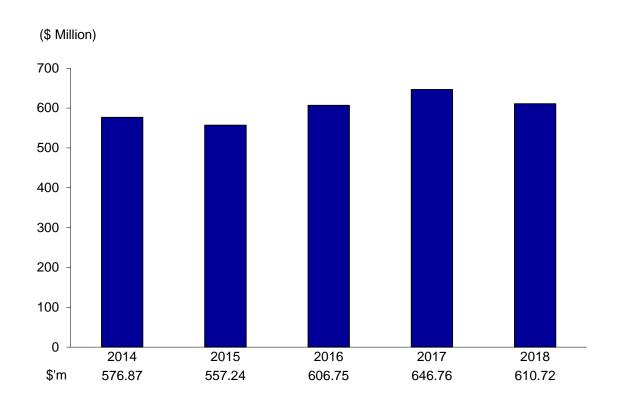


#### Five-year Development (iv) Profit Before Tax



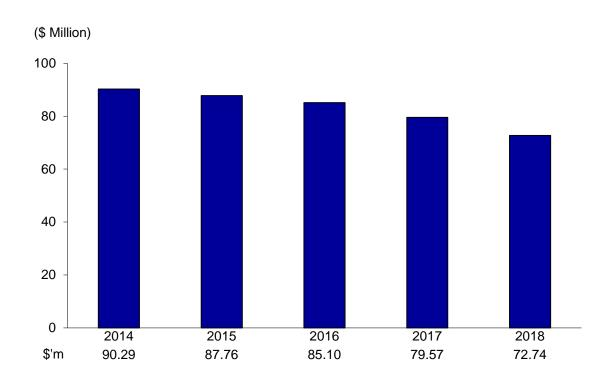


## Five-year Development (v) Total Assets



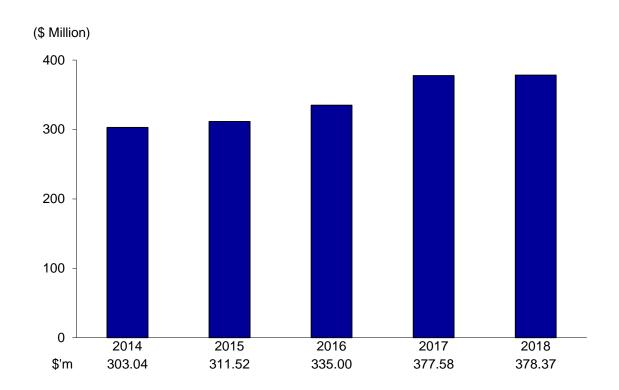


## Five-year Development (vi) Net Technical Balances



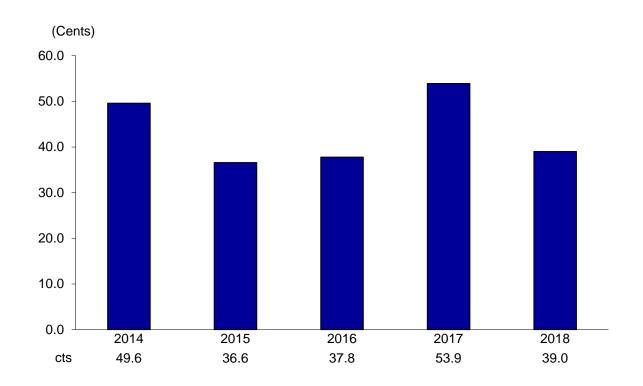


## Five-year Development (vii) Shareholders' Equity



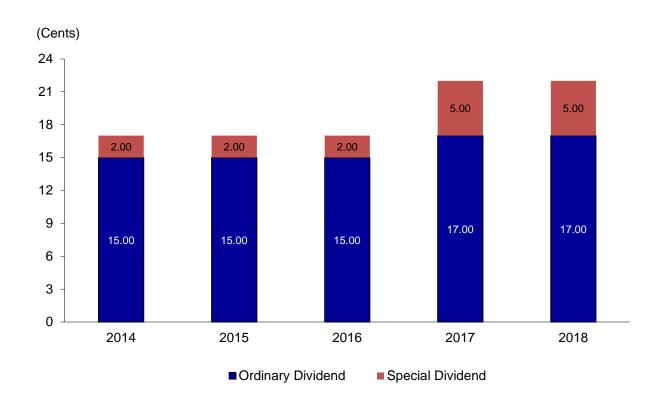


## Five-year Development (viii) Earnings Per Share (basic & diluted)





#### Five-year Development (ix) Dividend Declared Per Share





#### Five-year Development (x) Net Asset Value Per Share

