

VISION

To be a World Class Healthcare Solutions Provider

MISSION

Automate Healthcare and provide support healthcare systems to all

CONTENTS

- 01 Corporate Profile
- **02** Corporate Information
- 03 Corporate Structure
- **04** Our Core Values
- **05** Chairman and Group CEO's Statement
- **06** Financial & Operational Review
- **07** Board of Directors

- 09 Key Management
- 10 Five-Year Financial Highlights
- 12 Corporate Governance Report
- 44 Directors' Statement
- 50 Independent Auditor's Report
- **57** Financial Statements
- 148 Shareholdings Statistics
- **150** Notice of Annual General Meeting

Proxy Form

This annual report has been prepared by the Company and its contents have been reviewed by the Company's sponsor, ZICO Capital Pte. Ltd. (the "Sponsor"), in accordance with Rule 226(2)(b) of the Singapore Exchange Securities Trading Limited ("SGX-ST") Listing Manual Section B: Rules of Catalist.

This annual report has not been examined or approved by the SGX-ST and the SGX-ST assumes no responsibility for the contents of this annual report, including the correctness of any of the statements or opinions made, or reports contained in this annual report.

The contact person for the Sponsor is Mr Alex Tan, Chief Executive Officer, ZICO Capital Pte. Ltd. at 77 Robinson Road, #06-03 Robinson 77, Singapore 068896, telephone (65) 6636 4201.





META diversified into healthcare technology and services with the acquisition of Gainhealth Pte. Ltd. ("GainHealth") in 2021, a direct-to-consumer and omnichannel health and wellness platform. Gainhealth is vertically integrated with licenced clinics with pharmacy, online self-branded e-commerce portals, and product placements on regional e-commerce portals.

During 2023, in line with the Company's strategy to diversify away from the metal business and expand into the healthcare technology and services sector, the Company undertook the disposals of three (3) of its wholly-owned subsidiaries in the metal business in Malaysia, Thailand and Suzhou, China. Following the disposals, the Company is focused on looking for new businesses to expand the revenue stream of the Group.

CORPORATE INFORMATION

COMPANY REGISTRATION NUMBER

198804700N

REGISTERED OFFICE

7500A Beach Road #12-303 The Plaza Singapore 199591

Tel and Fax: +65 6759 5565

Bernard Ng Kee Huat (Chairman and

BOARD OF DIRECTORS

Group Chief Executive Officer)

Koh Gim Hoe (Lead Independent Non-Executive Director)

Kelvin Lee Ming Hui (Independent Non-Executive Director)

Law Ren Kai, Kenneth (Independent Non-Executive Director)

Lim Qing Ru (Independent Non-Executive Director)

AUDIT COMMITTEE

Law Ren Kai, Kenneth (Chairman) Koh Gim Hoe Kelvin Lee Ming Hui Lim Qing Ru

REMUNERATION COMMITTEE

Koh Gim Hoe (Chairman) Kelvin Lee Ming Hui Law Ren Kai, Kenneth Lim Qing Ru

NOMINATING COMMITTEE

Kelvin Lee Ming Hui (Chairman) Koh Gim Hoe Law Ren Kai, Kenneth Lim Qing Ru

COMPANY SECRETARY

Lee Wei Hsiung

SHARE REGISTRAR

B.A.C.S. Private Limited 77 Robinson Road #06-03 Robinson 77 Singapore 068896

SPONSOR

ZICO Capital Pte. Ltd. 77 Robinson Road #06-03 Robinson 77 Singapore 068896

BANKERS

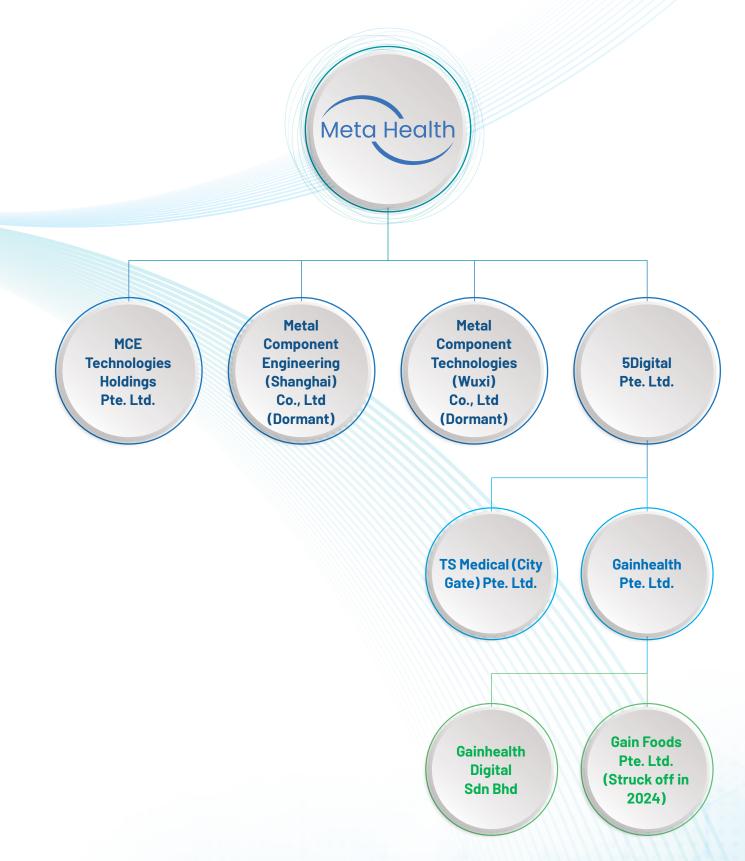
United Overseas Bank Limited Malayan Banking Berhad

INDEPENDENT AUDITOR

Foo Kon Tan LLP
Public Accountants and Chartered Accountants
1 Raffles Place
#04-61 One Raffles Place Tower 2
Singapore 048616

Partner-in-charge: Ling Guo Leng (Appointed with effect from the financial year ended 31 December 2023)

CORPORATE STRUCTURE



Note

The above group structure excludes MCE Technologies Sdn Bhd and MCT (Thailand) Co., Ltd., which were disposed during the year. The subsidiaries, MCE Technologies (Suzhou) Co. Ltd. and MCE Corporation (Shanghai) Co., Ltd., in disposal group classified as held-for-sale as at the reporting date and subsequently disposed in 2024 are not shown in the Group structure above. Please refer to Note 6 to the Audited Financial Statements set out in this Annual Report for further information on the subsidiaries of the Group.

OUR CORE VALUES

COMMITMENT

We shall always contribute our 100% work effort with passion and enthusiasm. We conduct our business professionally just like a life long marriage, with the "can-do" attitude.

TEAM

We share a common goal, strive to understand each other's strength and weakness, work together with a balanced approach, to bring the Company towards its winning state.

3CT²

COMMUNICATION

It is important that listeners understand and accept our views. We always ensure two-way interaction is carried out with clarity, precision and be quantifiable. We always strive to master this art to ensure a timely and regular communication.

TRUST

We will trust others first, followed by check and balance. We shall always respect all individuals the same way we want to be respected. We empower people, but are aware of cross cultural differences and each other's strength and weakness.

CREATIVITY

We must always think ahead, be bold to make a difference and to accept changes. We are always dynamic, flexible, continuously making improvement and accountable.

CHAIRMAN & GROUP CEO'S STATEMENT

The management is looking to explore new streams of business development opportunities and conducting a strategic review of existing businesses to create value for shareholders.



Dear Shareholders,

I believe year 2023 will be a pivotal year for our Company. The environment in which our Company operates has been challenging and it has been very eventful for the Company. We persevered through all the challenges thrown our way, and with a drop in sales in the financial year ended 31 December ("FY") 2023, we ended the year with an adjusted net loss of S\$8.3 million (FY2022: \$\$8.7 million), following a 27.0% (FY2022: 21.4%) year-on-year drop in revenue to S\$24.7 million (FY2022: S\$33.8 million). The decline in revenue was mainly due to the scaled down operation of the Group's healthcare business in FY2023 as the Group does not have any COVID-19 related business in FY2023, and no longer engaged in any sale of medical consumable and health food products.

It has been a sheer determination that has brought us this far, but we are aware there is still a long way to go as we navigate through to return the Group to profitability. I am reminded of the task that lies ahead for us and also the challenges that we have overcame. We have successfully divested all our assets under the metal business,

reached a settlement to recover the losses incurred due to the irregularities concerning GainHealth uncovered by management in 2023, raised new capital for us to pivot and look for the right strategic partner and assets for the Company to return to profitability. I am optimistic that we are at a turning point in the year of 2024.

Before concluding, I would like to express my sincere gratitude to our talented team. I also want to thank our Board of Directors and shareholders for their patience and support. Although we have some challenges to mitigate, we also have significant opportunities ahead for the Group, and I am excited to see what we can achieve together.

Dr Bernard Ng Kee Huat Chairman and Group CEO

FINANCIAL & OPERATIONAL REVIEW

FINANCIAL REVIEW - CONTINUING OPERATION

The Group recorded revenue of \$\$4.6 million for the financial year ended 31 December 2023 ("**FY2023**"), \$9.5% decrease from \$\$11.4 million for the financial year ended 31 December 2022 ("**FY2022**"). The decrease was mainly due to the scaled down operation of the Group's metal business and healthcare business in FY2023. The metal business experienced decline in business activities and the Group does not have any COVID-19 related business in FY2023, and no longer engaged in any sale of medical consumable and health food products under the healthcare business.

Other income decreased by \$\$86,000, from \$\$175,000 in FY2022 to \$\$89,000 in FY2023. The decrease was mainly due to lesser government grant and lesser one-off income in FY2023.

Cost of direct materials decreased by S\$5.7 million, from S\$9.5 million in FY2022 to S\$3.8 million in FY2023, in line with overall decrease in sales in FY2023.

Employee benefits expense decreased by \$\$1.3 million, from \$\$4.0 million in FY2022 to \$\$2.7 million in FY2023, mainly due to decrease in headcount and staff costs, and allocation of costs due to the disposal of subsidiaries in FY2023.

Depreciation of property, plant and equipment decreased by \$\$10,000, from \$\$38,000 in FY2022 to \$\$28,000 in FY2023, mainly due to certain assets that had been fully depreciated in FY2022.

Depreciation of right-of-use assets decreased by \$\$158,000, from \$\$205,000 in FY2022 to \$\$47,000 in FY2023, mainly due to the early termination of a lease in Singapore in FY2023. No penalty was incurred for this early termination.

Impairment of goodwill of \$\$98,000 in FY2023 related to the impairment of the Group's investment in a medical clinic due to the recoverable amount being less than the value in use as at 31 December 2023.

Expected credit loss on trade and other receivables of \$\$0.1 million in FY2023 was due to reversal of provision made following receipt of payments amounting to \$\$0.4 million, partially offset by additional provision of \$\$0.5 million in FY2023.

Other gains and losses of \$\$0.1 million in FY2023 is mainly related to bad debts write-off from receivables amounting to \$\$13,000, foreign exchange loss of \$\$35,000 and loss on disposal of plant and equipment of \$\$87,000.

Finance costs increased by \$\$23,000, from \$\$272,000 in FY2022 to \$\$295,000 in FY2023, mainly due to higher interest rate paid for certain loans.

Other operating expenses comprised mainly rental, computer related expenses, legal and professional fees and general corporate expenses. Other operating expenses decreased by \$\$1.0 million, from \$\$1.9 million in FY2022 to \$\$0.9 million in FY2023 mainly due to the lower legal and professional fees, lower corporate expenses such as insurance, transport and advertising and promotion.

As a result of the above, the Group recorded a lower loss after tax from continuing operation of \$\\$3.3 million in FY2023, as compared to a loss after tax from continuing operation of \$\\$7.4 million in FY2022.

Loss from discontinued operation was due to the losses incurred by the Group's metal business segment in FY2023. Please see Note 28 to the financial statements.

In FY2023, the Group recorded net cash inflow of \$\\$2.2 million (FY2022: net cash outflow \$\\$6.8 million) due to net cash of \$\\$2.2 million used in operating activities, net cash of \$\\$4.7 million generated from investing activities and net cash of \$\\$0.3 million used in financing activities. Correspondingly, the Group's cash and bank balances increased by \$\\$2.0 million from \$\\$3.2 million as at 31 December 2022 to \$\\$5.2 million as at 31 December 2023.

As at 31 December 2023, the Group's net working capital decreased from S\$1.5 million in FY2022 to working capital deficit of S\$0.6 million (excluding assets and liabilities of disposal group classified as held for sale) in FY2023.

OPERATIONAL REVIEW

Following the completion of disposal of subsidiaries under the metal business, the Company is focusing on looking for new businesses to expand the revenue stream of the Group. The Company will make an announcement as and when necessary pursuant to the Catalist Rules, when there is a development on the aforementioned.



BOARD OF DIRECTORS



Dr Bernard Ng Kee Huat | Chairman and Group Chief Executive Officer

Dr Bernard Ng joined the Group as the Executive Director of 5Digital Pte Ltd (a subsidiary of the Company) in January 2022, and was subsequently appointed as an Executive Director of the Company, Chairman of the Board, and Group Chief Executive Officer in June 2022, as part of the Company's strategic restructuring of its management team as it endeavours to diversify and expand into the digital healthcare industry. As the Group Chief Executive Officer, Dr Bernard Ng is responsible for overseeing the overall business strategy of the Group and the conduct of the Group's daily operational directions and decisions.

Prior to joining the Company, Dr Bernard Ng was with Bayer Consumer Healthcare from 2017 till 2021, holding various positions during his tenure such as Chief Medical Officer, and Head of Global Medical and Clinical Affairs. From 2014 to 2017, he was with RB Global team in London, and from 2012 to 2014, he was an associate medical director at Sanofi Consumer Health, business development and generics division. Dr Bernard Ng currently also serves as the Chief Scientific Officer of Milltrust International Group, and a visiting lecturer at Department of Cancer and Pharmaceutical Sciences, Faculty of Life Sciences and Medicine at King's College London.

Dr Bernard Ng obtained his Doctor of Medicine from the National University of Malaysia and his Master of Business Administration from the University of Melbourne.



Mr Koh Gim Hoe Steven | Lead Independent Non-Executive Director

Mr Steven Koh is the Chairman of the Remuneration Committee and a member of the Audit and Nominating Committees. Mr Steven Koh was the Deputy Chief Executive Officer and Executive Director in Armstrong Industrial Corporation Limited ("Armstrong") from 2000 to 2015. Prior to Armstrong, Mr Koh held several management positions in major banks.

Mr Koh was appointed by SPRING Singapore (now known as Enterprise Singapore) from 2015 to 2016 as a business advisor to precision engineering companies in Singapore, the Commissioner of Inland Revenues as a member of the Taxpayer Feedback Panel - Mandarin Dialogue from 2010 to 2014, and the Chairman of Singapore Club in South Korea in late 1990s. Mr Koh was an executive director at Singapore Precision Engineering & Technology Association from 2016 to 2022.

He holds various Diplomas in Banking, Accountancy and Management from renowned overseas and local institutions.

BOARD OF DIRECTORS



Mr Law Ren Kai Kenneth | Independent Non-Executive Director

Mr Law was appointed to the Board on 30 June 2022. He is also the Chairman of the Audit Committee and a member of the Nominating and Remuneration Committees.

Mr Law is currently the Chief Financial Officer of Tembusu Partners Pte Ltd, a boutique private equity firm in Singapore. Mr Law began his career in a professional service firm in London before joining a Big 4 accounting firm where he provided assurance services to public listed companies and multinational clients in various industries including healthcare, manufacturing, property development and banking. He subsequently held various C-suite positions in small and medium-sized enterprises and a listed company in Singapore.

Mr Law holds a Bachelor of Science (Honours) degree in Accounting and Finance from the London School of Economics and Political Science and is an associate of the Institute of Chartered Accountants in England and Wales and associate member of the Institute of Singapore Chartered Accountants.



Mr Kelvin Lee Ming Hui | Independent Non-Executive Director

Mr Kelvin Lee is the Chairman of the Nominating Committee and a member of the Audit and Remuneration Committees.

Mr. Lee is currently a Director of WNLEX LLC, a full-service law corporation which he co-founded and where he heads the litigation and dispute resolution department since 2013. Prior to his appointment at WNLEX LLC, he was a partner/director of various law practices in Singapore with over 20 years of experience in litigation work, including work for corporate litigation and shareholder disputes, intellectual property matters and advisory work for listed companies. He has a high number of reported decisions in the Singapore Law Reports as he is very prolific in the Singapore Courts. He has also attended trainings in mediation, negotiations and alternate dispute resolution methods.

Mr Lee holds a Bachelor of Laws (Honours) from the National University of Singapore. He is also a member of the Law Society of Singapore and the Singapore Academy of Law.



Ms Lim Qing Ru | Independent Non-Executive Director

Ms Lim Qing Ru was appointed to the Board on 1 November 2023. She is a member of the Audit, Nominating and Remuneration Committees.

Ms Lim is currently a General Partner of True Global Ventures 4 Plus Pte Ltd, a global blockchain fund with investments in established blockchain companies such as Sandbox, Animoca and Ledger. During her time in Action Community for Entrepreneurship (ACE) Ltd. between July 2020 to June 2022, she was a board member and served as the company's interim chief executive officer (from September 2021 to January 2022).

Ms Lim is also the youngest female Singaporean tech entrepreneur to exit at the age of 28. Her company Zopim was sold to Zendesk (NYSE:ZEN) in 2014 for USD30M. Following the sale, she served as the director of product marketing, marketing and advocacy from April 2014 to July 2016 at Zendesk.

Ms Lim holds a Bachelor of Arts in Philosophy from the National University of Singapore. She currently serves on the advisory board of National University of Singapore (NUS) Faculty of Art and Social Science and also NUS College of Humanities and Science.



Dr Bernard Ng Kee Huat | Chairman and Group Chief Executive Officer

Dr Bernard Ng joined the Group as the Executive Director of 5Digital Pte Ltd (a subsidiary of the Company) in January 2022, and was subsequently appointed as an Executive Director of the Company, Chairman of the Board, and Group Chief Executive Officer in June 2022, as part of the Company's strategic restructuring of its management team as it endeavours to diversify and expand into the digital healthcare industry. As the Group Chief Executive Officer, Dr Bernard Ng is responsible for overseeing the overall business strategy of the Group and the conduct of the Group's daily operational directions and decisions.

Prior to joining the Company, Dr Bernard Ng was with Bayer Consumer Healthcare from 2017 till 2021, holding various positions during his tenure such as Chief Medical Officer, and Head of Global Medical and Clinical Affairs. From 2014 to 2017, he was with RB Global team in London, and from 2012 to 2014, he was an associate medical director at Sanofi Consumer Health, business development and generics division. Dr Bernard Ng currently also serves as the Chief Scientific Officer of Milltrust International Group, and a visiting lecturer at Department of Cancer and Pharmaceutical Sciences, Faculty of Life Sciences and Medicine at King's College London.

Dr Bernard Ng obtained his Doctor of Medicine from the National University of Malaysia and his Master of Business Administration from the University of Melbourne.

Mr Tan Sze Leng, Steve | Chief Financial Officer

Mr Tan joined the Group in September 2022. He oversees the Group's functions in accounting, finance, tax and investor relations. Prior to joining the Group, he was the chief financial officer ("CFO") cum chief operating officer (finance and business development) of Lunch Actually Group from 2018 to 2022, group CFO of Lifebrandz Limited (2018), head of finance and investor relations of MyDoc Pte Ltd from 2016 to 2018, and CFO of Darco Water Technologies Limited from 2013 to 2016. Mr Tan has over 20 years of professional experience in auditing, financial reporting, treasury, corporate fundraising and participating in various mergers and acquisitions activities.

Mr Tan obtained his Master of Business Administration from the Warwick Business School and is a member of the Institute of Singapore Chartered Accountants.

Mr Tan has tendered his resignation as the Chief Financial Officer and his effective date of cessation is 17 May 2024.

FIVE-YEAR FINANCIAL HIGHLIGHTS

S\$'000	2019	2020	2021 (Restated)	2022⁽¹⁾ (Restated)	2023(1)
GROUP FINANCIAL PERFORMANCE					
Revenue	45,460	32,233	43,026	11,387	4,613
Profit/(Loss) before taxation	117	(1,935)	1,214	(7,373)	(3,330)
Net profit/(loss) attributable to owners of the Company	202	(1,960)	1,160	(7,319)	(3,397)
Earnings/(Loss) per share (basic and diluted) (cents)	0.05	(0.52)	0.28	(1.32)	(0.53)
GROUP FINANCIAL POSITION					
Property, plant and equipment	18,314	5,566	4,190	2,483	66
Cash and cash equivalents	2,436	4,265	10,270	3,218	3,366
Current assets	18,938	32,324	27,857	15,152	7,861
Total assets	43,685	43,093	40,017	22,225	7,974
Current liabilities	22,319	22,473	18,527	13,690	6,947
Non-current liabilities	4,556	5,289	5,436	3,534	1,521
Total liabilities	26,875	27,762	23,963	17,224	8,468
Total equity	16,810	15,331	16,055	5,001	(493)
KEY FINANCIAL INDICATORS					
Net (debt)/cash (\$'000) ⁽²⁾	(4,929)	(1,545)	4,669	(2,642)	(563)
Net gearing	29%	10%	(29%)	53%	(114%)
Notes:					

Notes:

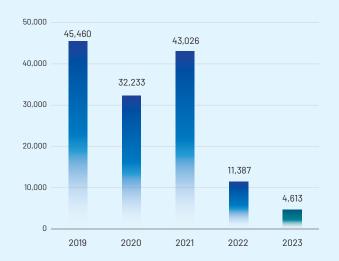
⁽¹⁾ The group financial performance for 2022 and 2023 only consist of financials for the Group's continuing operations. Please refer to Note 28 to the Audited Financial Statements set out in this Annual Report for further information on the financials of the Group's discontinued operations.

Being borrowings less cash and cash equivalents of the Group.

FIVE-YEAR FINANCIAL HIGHLIGHTS

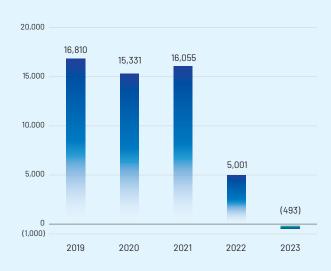
REVENUE

(\$\$'000)



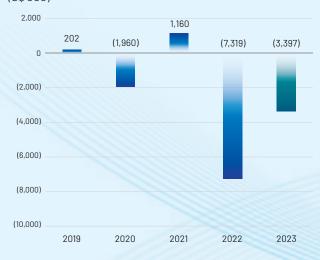
TOTAL EQUITY

(\$\$'000)



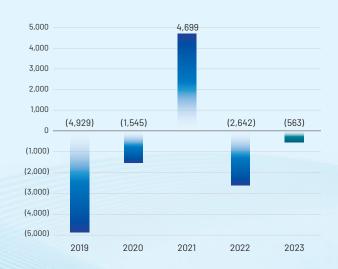
NET PROFIT/(LOSS) ATTRIBUTABLE TO OWNERS OF THE COMPANY

(S\$'000)



NET (DEBT)/CASH

(S\$'000)



The board of directors ("Board" or "Directors") of Meta Health Limited (the "Company", and together with its subsidiaries, the "Group") is committed to comply with the principles of the Code of Corporate Governance 2018 issued on 6 August 2018 ("Code"). The Company believes that good corporate governance is essential in building a sound corporation with an ethical environment, thereby protecting the interests of all shareholders of the Company ("Shareholders").

This report sets out the Company's corporate governance practices. The Board confirms that, for the financial year ended 31 December 2023 ("FY2023"), the Company has generally adhered to the Principles and Provisions set out in the Code. In areas where the Company's practices vary from any Provisions of the Code, the Company has stated herein the Provision of the Code from which it has varied, and appropriate explanations are provided for the variation, and how the practices the Company had adopted are consistent with the intent of the relevant Principle of the Code. The Company will continue to enhance its corporate governance practices appropriate to the conduct and growth of its business and to review such practices from time to time, to ensure compliance with the Singapore Exchange Securities Trading Limited ("SGX-ST") Listing Manual Section B: Rules of Catalist (the "Catalist Rules").

BOARD MATTERS

THE BOARD'S CONDUCT OF AFFAIRS

Principle 1: The Company is headed by an effective Board which is collectively responsible and works with Management for the long-term success of the Company.

Provision 1.1

The Board provides entrepreneurial leadership and oversees the management of the businesses of the Group, including that of setting the overall strategy and business direction of the Group.

The principal functions of the Board include:

- formulating, reviewing and approving of broad policies, key strategic and financial objectives and monitoring the performance of the management of the Company ("Management");
- overseeing the processes for evaluating the adequacy of internal controls, risk management and regulatory compliance, as well as safeguarding Shareholders' interests and the Company's assets;
- reviewing and approving interim and annual results announcements, and other SGXNet announcements;
- reviewing and approving business plans, annual budgets, major funding proposals, investment and divestment proposals;
- approving of nominations for appointment or re-appointment to the Board of Directors and the appointment of key management personnel; and
- assuming responsibility for corporate governance and governance of risk.

All Directors objectively discharge their duties and responsibilities at all times as fiduciaries in the interests of the Company and hold the Management accountable for the performance of the Group. When a potential conflict of interest situation arises, the affected Director will recuse himself or herself from the discussions and decisions involving the areas of potential conflict, unless the Board is of the opinion that his or her participation is necessary, and in the event his or her participation is necessary, he or she will recuse himself or herself from the decision making.

Provision 1.2

The Company does not have a formal training program for the Directors but all new Directors will receive appropriate training and orientation when they are first appointed to the Board including an orientation program to familiarise themselves with the Company's business and governance practices. Upon appointment of new Directors, such Directors are formally notified of their appointment and provided with a brief summary of their roles, duties and responsibilities as members of the Board.

The Company encourages existing Directors to attend training courses organised by the Singapore Institute of Directors ("SID") or other training institutions which are aimed at providing them with the latest updates on changes in relevant regulations, accounting standards, corporate governance practices and guidelines from the SGX-ST that affect the Group and/or the Directors in connection with their duties and responsibilities as a Director of a public-listed company in Singapore, and such training will be funded by the Company.

The Company will also arrange for first-time Directors to attend relevant training in relation to the roles and responsibilities of a director of a listed company, organised by the SID as required under Rule 406(3)(a) of the Catalist Rules, as well as other courses relating to areas such as accounting, legal and industry specific knowledge as appropriate, organised by other training institutions. The training of Directors will be arranged and funded by the Company. Ms Lim Qing Ru was appointed to the Board during the financial year under review on 1 November 2023 and she is in the midst of undergoing the relevant mandatory trainings on the roles and responsibilities as a Director of a listed company on the SGX-ST, which have to be completed within one (1) year from the date of her appointment to the Board (i.e. by 31 October 2024).

The Directors are updated on an ongoing basis on relevant new laws and regulations applicable to the Group by the Management. The Directors are also updated regularly on changes to the Catalist Rules, risk management, corporate governance, insider trading and key changes in the relevant regulatory requirements, financial reporting standards and the relevant laws and regulations to facilitate effective discharge of their fiduciary duties as members of the Board or Board Committees.

Provision 1.3

The Company has adopted internal guidelines setting forth matters that require the Board's approval. These matters include, amongst others, the following:

- (a) approval of announcements released via SGXNet, including financial results announcements;
- (b) approval of operating budgets, annual and interim reports, financial statements, Directors' statement and annual report;
- (c) dividend matters;
- (d) authorisation of banking facilities and corporate guarantees;
- (e) approval of change in corporate business strategy and direction;
- (f) appointment and cessation of Directors and key management;
- (g) any matters relating to general meetings, Board and Board committees; and
- (h) approval of material investment and divestment proposals, acquisitions and disposals, and funding requirements.

Provision 1.4

The Board conducts regular meetings, and additional meetings for particular matters will be convened as and when they are deemed necessary. Physical meetings are held and the Company's Constitution ("Constitution") allows for telephonic and video conference meetings.

The Board is supported by the Audit Committee, the Nominating Committee and the Remuneration Committee (collectively, the "Board Committees"). The members of the Board Committees are drawn from the members of the Board, and each of the Board Committees functions within clearly defined terms of reference and operates under the delegated authority from the Board. The composition and description as well as the terms of reference of each Board Committee, and a summary of each Board Committee's activities are set out in this report. All the Board Committees are actively engaged and play an important role in ensuring good corporate governance in the Company and within the Group. The Board Committees report its activities regularly to the Board. Minutes of the Board Committees are regularly provided to the Board and are available to all Board members. The Board acknowledges that while these various Board Committees have the authority to examine particular issues and report back to the Board with their decisions and recommendations, the ultimate responsibility on all matters lies with the Board.

In addition, the Board is supported by the Executive Committee. For FY2023, the Executive Committee comprises the Chairman and Group Chief Executive Officer ("**CFO**"), Dr Bernard Ng Kee Huat, and Mr Tan Sze Leng (Chief Financial Officer ("**CFO**")). The Executive Committee is entrusted with the conduct of the Group's business and affairs. The Executive Committee will monitor the effectiveness of the policies set out by the Board and where necessary, make further recommendations or changes to the policies in line with the Group's financial objectives. The Executive Committee meets regularly, on an average of once a month.

Provision 1.5

The attendance of each Director at the Board and the Board Committees meetings held in FY2023 is set out below:

	Board	Audit Committee	Nominating Committee	Remuneration Committee
Number of meetings held	4	3	1	2
Attendance:				
Dr Bernard Ng Kee Huat	4	3*	_	_
Mr Koh Gim Hoe	4	3	1	2
Mr Kelvin Lee Ming Hui	4	3	1	2
Mr Law Ren Kai Kenneth	4	3	1	2
Ms Lim Qing Ru ⁽¹⁾	1	1	-	1

^{*} By invitation

Note:

(1) Ms Lim Qing Ru was appointed as an Independent Non-Executive Director with effect from 1 November 2023.

All Directors are required to declare their board representations on an annual basis and as soon as practicable after the relevant facts have come to his or her knowledge. Where a Director has multiple board representations, and in considering the nomination of Directors for appointment, the Nominating Committee will evaluate whether or not the Director is able to and has been adequately carrying out his or her duties as a Director, as well as sufficient time and attention are given to the affairs of the Company, taking into consideration the Director's number of listed company board representations and other principal commitments. Other than their respective principal commitments, none of the Directors has multiple listed company board representations in FY2023.

Provision 1.6

To enable the Board to discharge its responsibilities, the Management provides all Directors with management accounts, and all necessary information and relevant reports, relating to the Company and the Group, on a regular and timely basis. The Management regularly updates and reports to the Board on the Company's operations and plans. Board papers are prepared for each Board and Board Committee meeting and are usually circulated in advance of such meetings. This is to give the Directors sufficient time to review and consider the matters to be discussed. In certain cases, where appropriate, the relevant papers are circulated at the meeting itself or matters are discussed without Board papers.

Minutes of all Board and Board Committees meetings will be circulated to the Board so that Directors are aware of and kept updated as to the proceedings and matters discussed during the respective meetings.

Provision 1.7

The Directors have separate and independent access to Management and the Company Secretary, who is responsible for ensuring that Board procedures are followed and that applicable rules and regulations are complied, at all times through email, telephone and face-to-face meetings.

The Directors may also liaise with Management as and when required to seek additional information. Any additional materials or information requested by the Directors to make informed decisions is promptly furnished.

The Company Secretary assists the Chairman of the Board and the Chairman of each Board Committee in the development of the agendas for the various Board and Board Committees meetings. The Company Secretary and/or their representatives attend all the Board and Board Committees meetings and prepares minutes of meetings. The appointment and removal of the Company Secretary is decided by the Board as a whole.

Should the Directors, whether as a group or individually, need independent professional advice in furtherance of their duties and responsibilities, the Company will appoint such professional adviser to render the appropriate professional advice. The cost of such professional advice will be borne by the Company.

BOARD COMPOSITION AND GUIDANCE

Principle 2: The Board has an appropriate level of independence and diversity of thought and background in its composition to enable it to make decisions in the best interest of the Company.

Provision 2.1

The criteria for independence are determined based on the definition as provided in the Code, and takes into consideration the guidelines and examples of relationships as set out in the accompanying Practice Guidance 2 to the Code and whether the Director falls under any circumstances pursuant to Rule 406(3)(d) of the Catalist Rules. The Board considers an "independent" Director as one who is independent in conduct, character and judgement, and has no relationship with the Company, its related corporations, its substantial Shareholders or its officers that could interfere, or be reasonably perceived to interfere, with the exercise of the Director's independent business judgment in the best interests of the Group. A "substantial Shareholder" means any person who has an interest or interests in one or more voting shares (excluding treasury shares and subsidiary holdings) in the Company and the total votes attached to that share or those shares is not less than 5% of the total votes attached to all the voting shares (excluding treasury shares and subsidiary holdings) in the Company, in line with the definition set out in section 2 of the Securities and Futures Act 2001 of Singapore.

The independence of each Director is assessed and reviewed annually by the Nominating Committee. Each Independent Director is required to complete a declaration in respect of his or her independence based on the definition and guidelines set out in the Code, and to update the Nominating Committee if there are any changes to the contents of such declaration.

The Nominating Committee reviews annually the independence declarations made by the Independent Directors based on the criterion of independence under the definition and guidelines provided in the Code. The Nominating Committee has determined and is satisfied that Mr Koh Gim Hoe, Mr Kelvin Lee Ming Hui, Mr Law Ren Kai Kenneth and Ms Lim Qing Ru have remained independent in their judgement and can continue to discharge their duties objectively, and none of them has served on the Board beyond nine (9) years since the date of his or her first appointment.

The interests in shares and/or share options held by each Director in the Company are set out in the "Directors' Statement" section of this Annual Report. Save for their individual and deemed interests in the shares of the Company, none of the Directors or any of their immediate family members is related to any other Director or a substantial Shareholder.

The Nominating Committee is satisfied that the Independent Directors are independent and are able to exercise objective judgment on corporate affairs independently from the Management, and there is presently a strong and independent element on the Board. The contribution of the Independent Directors to the Board deliberations ensures that no individual or small group of individuals dominates the Board's decision making. As such, together with the Chairman and Group CEO, the Board is able to exercise independent judgment on corporate affairs and provide the Management with diverse and objective views on business issues.

Provisions 2.2, 2.3 and 2.4

As at the date of this report, the composition of the Board and Board Committees are as follows:

	Board Committee Membership			
Name of Director	Designation	Audit Committee	Nominating Committee	Remuneration Committee
Dr Bernard Ng Kee Huat	Chairman and Group CEO	-	-	-
Mr Koh Gim Hoe	Lead Independent Non-Executive Director	Member	Member	Chairman
Mr Law Ren Kai Kenneth	Independent Non-Executive Director	Chairman	Member	Member
Mr Kelvin Lee Ming Hui	Independent Non-Executive Director	Member	Chairman	Member
Ms Lim Qing Ru	Independent Non-Executive Director	Member	Member	Member

In FY2023 and as at the date of this report, the Board has satisfied the requirements for (i) Independent Directors to make up a majority of the Board where the Chairman of the Board is not independent; and (ii) Non-Executive Directors to make up a majority of the Board.

BOARD DIVERSITY

The Company recognises and embraces the benefits of diversity of experience, age, skill sets, gender and ethnics on the Board ("Board Diversity") and views Board Diversity as an essential element to support the attainment of its strategic objectives and sustainable development. The Company has in place a Board Diversity policy, which endorses the principle that its Board should have a balance of skills, knowledge, experience and diversity of perspectives appropriate to its business so as to mitigate groupthink and foster constructive debate. Each year, the Nominating Committee reviews the composition and size of the Board and each Board Committee and takes into careful consideration a combination of factors when reviewing appointments to the Board and the continuation of those appointments. These factors include skills, core competencies, knowledge, professional experience, educational background, gender, age and length of service. Core competencies, which are taken into account in the selection and appointment of Directors, include banking, finance, accounting, business acumen, management experience, technology expertise, familiarity with regulatory requirements and knowledge of risk management, audit and internal controls. The Nominating Committee also in its deliberations, takes into account gender and age diversity in relation to the composition of the Board.

In FY2023, a female Director, Ms Lim Qing Ru, was appointed to the Board and as a member of each of the Board Committees. The Nominating Committee and the Board believe that currently there being an appropriate balance of industry knowledge, skills, background, experience, professional qualifications, age and gender on the Board, allows for diverse and objective perspectives on the Group's business and direction to support the long-term success of the Group, and are satisfied that the objectives of the Board Diversity policy are met and the current Board composition reflects the Company's commitment to Board Diversity. The Nominating Committee will also continue to review the Board Diversity policy, as appropriate, to ensure its effectiveness, and will recommend appropriate revisions to the Board for consideration and approval.

The Nominating Committee and the Board have reviewed the size of the current Board and Board Committees and are satisfied that the current Board and Board Committees facilitate effective decision making and that no individual or small group of individuals dominates the Board decision making process, based on the Company's present circumstances and taking into account the scope and nature of the Group's businesses and operations. The Nominating Committee and the Board are of the view that the current Board and Board Committees have the necessary mix of expertise, experience and competencies such as accounting or finance, business or management experience and industry knowledge for the effective functioning of the Board and Board Committees, and is appropriate for the current scope and nature of the operations of the Group.

Provision 2.5

The Independent and Non-Executive Directors communicate regularly, without the presence of the Management, to discuss matters such as the Group's performance, corporate governance and remuneration of the Executive Director (being the Chairman and Group CEO), to facilitate a more effective oversight on the Management. They also assist the Executive Director to review the performance of the Management and provide constructive suggestions to the Management to improve the Group's performance. The Independent and Non-Executive Directors provide constructive suggestions to the Management and constructively challenge and provide inputs to the Management on business strategy.

CHAIRMAN AND CHIEF EXECUTIVE OFFICER

Principle 3: There is a clear division of responsibilities between the leadership of the Board and Management, and no one individual should has unfettered powers of decision making.

Provisions 3.1 and 3.2

Dr Bernard Ng Kee Huat holds both the positions of Chairman of the Board and the CEO of the Group. While the roles of the Chairman and the Group CEO are held by Dr Bernard Ng Kee Huat, the responsibilities of Chairman and Group CEO are separate and distinct. In accordance with the requirements of the Code where the Chairman is not independent, the Independent Non-Executive Directors form the majority of the Board, and the Company has a Lead Independent Director. The Board is of the view that the discharge of responsibilities in the two roles by Dr Bernard Ng Kee Huat will not be compromised as there is strong independence within the Board to ensure an appropriate balance of power, increased accountability and capacity of the Board for independent decision making. The Nominating Committee also assesses the performance and effectiveness of Dr Bernard Ng Kee Huat on his performance as Chairman separately from that of Group CEO.

There is a clear division of responsibilities, as set out in writing and agreed by the Board, between the leadership of the Board and the Management responsible for managing the Company's business.

As Group CEO, Dr Bernard Ng Kee Huat is responsible for the conduct of the Group's daily operational directions and decisions.

As Chairman of the Board, Dr Bernard Ng Kee Huat is responsible for:

- leading the Board to ensure its effectiveness on all aspects of its role;
- setting the agenda and ensures that adequate time is available for discussion of all agenda items, in particular strategic issues;
- promoting a culture of openness and debate in the Board;
- ensuring that the Directors receive complete, adequate and timely information;
- ensuring effective communication with Shareholders;
- encouraging constructive relations within the Board and between the Board and the Management;
- facilitating the effective contribution of Independent and Non-Executive Directors; and
- promoting high standards of corporate governance.

Members of the Board, having direct access to the Company Secretary, are also able to add matters of concern for discussion during Board meetings. Whilst the Board has adopted the single leadership structure to facilitate decision making and implementation to-date, this may not be the most appropriate model for the future, as circumstances change depending on the strategy direction, size and business model of the Group. The Board will continue to review this structure and propose changes as and when appropriate to ensure its effectiveness and having an appropriate balance of power for independent decision making of the Board.

Provision 3.3

As the Chairman and Group CEO is the same person, Mr Koh Gim Hoe is appointed as the Lead Independent Director. He acts as the focal point for Independent Directors to provide their inputs to the Chairman and Group CEO as well as the Management, and in their interactions with the Executive Director (being the Chairman and Group CEO). As the Lead Independent Director, he will be available to Shareholders where they have concerns for which contact through the normal channels of the Chairman and Group CEO, or the CFO have failed to resolve or for which such contact is inappropriate. As and when they deem necessary, the Independent Directors meet without the presence of the Executive Director (being the Chairman and Group CEO), and the Lead Independent Director provides feedback to the Chairman and Group CEO after such meeting, if necessary. Similarly, the Lead Independent Director acts as the focal point for contact between the Executive Director and the Management with the Independent Directors.

BOARD MEMBERSHIP

Principle 4: The Board has a formal and transparent process for the appointment and re-appointment of Directors, taking into account the need for progressive renewal of the Board.

Provision 4.1

The Board established the Nominating Committee with written terms of reference which clearly set out its authority and duties, and the Nominating Committee reports to the Board directly.

The terms of reference of the Nominating Committee set out its duties and responsibilities. Amongst them, the Nominating Committee is responsible for:

- 1. regularly and strategically reviewing the structure, size and composition (including the skills, gender, age, qualification, experience and diversity) of the Board and Board Committees;
- 2. identifying and nominating candidates to fill Board vacancies as they occur;

- 3. requesting nominated candidates to disclose any existing or expected future business interests that may lead to a conflict of interest. This disclosure is to be included in any recommendations to the Board;
- 4. sending the newly-appointed Director a formal appointment letter which clearly sets out his or her roles and responsibilities, authority, and the Board's expectations in respect of his or her time commitment as a Director of the Company;
- 5. recommending the membership of the Board Committees to the Board;
- 6. reviewing the independent status of Non-Executive Directors (in accordance with Rule 406(3)(d) of the Catalist Rules and Provision 2.1 of the Code) and that of the Alternate Director, if applicable, annually, or when necessary, along with issues of conflict of interest;
- 7. developing the performance evaluation framework for the Board, the Board Committees and individual Directors and propose objective performance criteria for the Board, the Board Committees and individual Directors;
- 8. recommending that the Board removes or re-appoints a Non-Executive Director at the end of his or her term, and recommend the Directors to be re-elected under the provisions of the Company's Constitution on the policy of retirement by rotation. In making these recommendations, the Nominating Committee should consider the Director's performance, commitment and his or her ability to continue contributing to the Board;
- 9. reviewing other directorships held by each Director and decide whether or not a Director is able to carry out, and has been adequately carrying out, his or her duties as a Director;
- 10. reviewing the Board with its succession plans for the Board Chairman, Directors, CEO and key management personnel of the Company;
- 11. reviewing of training and professional development programmes for the Board and its Directors;
- 12. keeping up to date with developments in corporate governance initiatives, changes to relevant legislations, strategic issues and commercial changes that may affect the Company and the industry in which it operates; and
- 13. undertaking such other functions and duties as may be required by the Board under the Code, statute or the Catalist Rules (where applicable).

Provision 4.2

As at the date of this report, the Nominating Committee comprises four (4) members, all of whom (including the Chairman) are Independent and Non-Executive Directors, namely Mr Kelvin Lee Ming Hui (Chairman), Mr Koh Gim Hoe, Mr Law Ren Kai Kenneth and Ms Lim Qing Ru. The Lead Independent Director, Mr Koh Gim Hoe, is a member of the Nominating Committee.

Provision 4.3

The Nominating Committee's primary function is to recommend the appointments and re-appointments of Directors. Each member of the Nominating Committee is required to abstain from voting, approving or making a recommendation on any resolutions of the Nominating Committee in which he or she has a conflict of interest in the subject matter under consideration.

In accordance with Rule 720(4) of the Catalist Rules, all Directors need to submit themselves for re-nomination and re-appointment at least once every three (3) years. As prescribed in Article 92 of the Company's Constitution, one-third of the Directors are required to retire from office and be subject to re-election by Shareholders at the Company's annual general meeting. In addition, Article 97 of the Constitution of the Company provides that a Director appointed by the Board to fill a vacancy or as an additional Director must retire at the next annual general meeting of the Company after such appointment, and subject himself or herself for re-election.

At the forthcoming annual general meeting of the Company, Mr Kelvin Lee Ming Hui and Mr Koh Gim Hoe will be retiring by rotation pursuant to Article 92 of the Company's Constitution, and Ms Lim Qing Ru will be retiring pursuant to Article 97 of the Company's Constitution. Notwithstanding that the terms of office of Dr Bernard Ng Kee Huat and Mr Law Ren Kai Kenneth are not due, they have voluntarily submitted themselves for re-election as Directors. In this regard, all Directors will collectively retire and have offered themselves for re-election at the forthcoming annual general meeting of the Company. Each Director is eligible for re-election. The Nominating Committee has recommended, and the Board has agreed that the Directors shall be nominated for re-election at the forthcoming annual general meeting of the Company. In making the recommendations, the Nominating Committee has considered the need to seek a renewed mandate from Shareholders with respect to the re-election for each Director.

During FY2023, the Group undertook the disposals of three (3) of its wholly-owned subsidiaries in the metal business in Malaysia, Thailand and the People's Republic of China. Following the completion of such disposals, the Group had completely exited from its metal business, which had been loss-making, and intends to pursue viable business opportunities in the healthcare sector. As the Group strategically reposition itself to capitalise on new opportunities in other growth areas, putting all existing Directors up for re-election will give Shareholders a chance to express their support, or otherwise, for each Board member in the Group's new direction ahead. This would ensure transparency between the Board and its Shareholders, and obtain a renewed mandate for the Board.

The Company is required to have at least one Singapore resident Director pursuant to the Companies Act 1967 of Singapore ("Companies Act"). In the interest of Shareholders and ensuring the continuity of the Group, (i) Mr Law Ren Kai Kenneth shall only retire from office as a Director and offer himself for re-election if at least one of the other Directors, who is a Singapore resident, has been re-elected as a Director; and (ii) regardless of the outcome of Dr Bernard Ng Kee Huat in his re-election as a Director, he will remain as the Group CEO, having control of the Group's day-to-day decisions and operations.

Please refer to the section entitled "Additional Information on Directors Nominated for Re-election – Appendix 7F to the Catalist Rules" of this report for the information relating to each of the Directors pursuant to Rule 720(5) of the Catalist Rules.

When a new Director is to be selected or appointed by the Board, the Nominating Committee, in consultation with the Board, decides on the criteria (including qualifications and experience) for selecting any candidate. The Nominating Committee meets with the shortlisted candidates to assess their suitability, with a view to nominating them for the Board's consideration and approval. In their assessment of each candidate, the Nominating Committee will take into account the candidate's track record, age, experience, capabilities and other relevant factors.

Provision 4.4

The Company has put in place a process to ensure the continuous monitoring of the independence of the Directors whereby the Directors must immediately report any changes in their external appointments that could affect their independence on the Board.

The Nominating Committee reviews the independence of each Director annually in accordance with the definition of independence set out in the Code, and taking into consideration the guidelines and examples of relationships as set out in the accompanying Practice Guidance 2 to the Code and whether the Director falls under any circumstances pursuant to Rule 406(3) (d) of the Catalist Rules. None of the Independent Directors has been appointed as a Director of the Company for an aggregate of more than nine (9) years as at the date of this report. In respect of the Independent Directors, namely Mr Koh Gim Hoe, Mr Law Ren Kai Kenneth, Mr Kelvin Lee Ming Hui and Ms Lim Qing Ru, the Board is of the view that they are independent, taking into account the circumstances set forth in the Code, Rule 406(3)(d) of the Catalist Rules and any other salient factors. For FY2023, the Independent Directors have also confirmed their independence in accordance with the Code and Rule 406(3)(d) of the Catalist Rules.

Provision 4.5

Other than the key information regarding the Directors set out below, information pertaining to the Directors' interests in shares, options and other convertible securities are set out in the "Directors' Statement" section of this Annual Report, and information in relation to the background and principal commitments of the Directors are set out in the "Board of Directors" section of this Annual Report. The dates of initial appointment and last re-election of each Director, together with his or her current directorships in listed companies and other principal commitments are set out below:

Name of Director	Board appointment	Date of first appointment	Date of last re-election	Directorships/ Chairmanships in other listed companies (present and in the preceding three (3) years)	Other principal commitments
Dr Bernard Ng Kee Huat	Executive	7.6.2022	30.4.2023 (To be re-elected at the forthcoming annual general meeting)		Board Chair of Safe Space Foundation Ltd Chief Scientific Officer of Militrust International Group Visiting Lecturer at Faculty of Life Sciences and Medicine at King's College London
Mr Koh Gim Hoe	Non-Executive and Lead Independent	11.5.2016	28.4.2022 (To be re-elected at the forthcoming annual general meeting)	-	-
Mr Law Ren Kai Kenneth	Non-Executive and Independent	30.6.2022	30.04.2023 (To be re-elected at the forthcoming annual general meeting)	-	Chief Financial Officer of Tembusu Partners Pte Ltd Director of Tembusu Growth Fund Hong Kong Limited
Mr Kelvin Lee Ming Hui	Non-Executive and Independent	10.4.2021	30.4.2023 (To be re-elected at the forthcoming annual general meeting)	-	Director of WNLEX LLC
Ms Lim Qing Ru	Non-Executive and Independent	1.11.2023	(To be re-elected at the forthcoming annual general meeting)	_	Chief Executive Officer and Board Member of Senectus Pte Ltd Advisory Board Member of National University of Singapore – Faculty of Arts and Social Science, and College of Humanities and Science General Partner of True Global Ventures 4 Plus Pte Ltd

The Board is of the view that the effectiveness of each Director is best assessed by a qualitative assessment of the Director's contribution and his or her ability to devote sufficient time and attention to the Company's affairs. The Board has not determined the maximum number of listed company board representations which a Director may hold as it does not wish to omit from consideration, outstanding individuals who, despite the demands on their time, have the capacity to participate and contribute as new members of the Board. The Board does not have any Alternate Directors.

BOARD PERFORMANCE

Principle 5: The Board undertakes a formal annual assessment of its effectiveness as a whole, and that of each of its Board Committees and individual Directors.

Provision 5.1

While the Code recommends that the Nominating Committee be responsible for assessing the effectiveness of the Board as a whole and each Board Committee separately, and also assessing the contribution of the Chairman and each individual Director, the Nominating Committee is of the view that, given the relatively small size of the Board, it is more appropriate and effective to assess the Board as a whole in FY2023, bearing in mind that each member of the Board contributes in different ways to the success of the Company and Board decisions are made collectively.

Provision 5.2

The Nominating Committee, in considering the appointment or re-appointment of any Director, evaluates the competencies, commitment, contribution and performance of that Director, and also the requirements for Board renewal. The assessment parameters include attendance, preparedness, participation and candour at meetings of the Board and Board Committees, as well as effectiveness and commitment of such Director.

Each member of the Nominating Committee shall abstain from voting on any resolutions or participating in respect of the assessment of his or her performance or re-nomination as a Director of the Company.

The Nominating Committee, having reviewed the overall performance of the Board in terms of its role and responsibilities and the conduct of its affairs as a whole for the financial year reported on, is of the view that the performance of the Board as a whole has been satisfactory. The Nominating Committee is satisfied that sufficient time and attention has been given to the Group by each Director. The Board has not engaged any external facilitator in conducting the assessment of the Board's performance. Where relevant, the Nominating Committee will consider such engagement.

REMUNERATION MATTERS

PROCEDURES FOR DEVELOPING REMUNERATION POLICIES

Principle 6: The Board has a formal and transparent procedure for developing policies on Director and executive remuneration, and for fixing the remuneration packages of individual Directors and key management personnel. No Director is involved in deciding his or her own remuneration.

Provision 6.1

The Board established the Remuneration Committee with written terms of reference which clearly set out its authority and duties, and the Remuneration Committee reports to the Board directly. The Remuneration Committee's primary responsibility is overseeing the general compensation of the Group's employees with a goal to motivate, recruit and retain the Group's employees and Directors through competitive compensation and progressive policies.

The terms of reference of the Remuneration Committee set out its duties and responsibilities. The principal responsibilities of the Remuneration Committee include, amongst others, the following:

- reviewing and recommending to the Board, a framework of remuneration for the Directors and key management personnel;
- reviewing and recommending to the Board the specific remuneration packages for each Director; and
- reviewing the Company's obligations arising in the event of termination of an Executive Director's contract of service, to ensure that such contracts of service contain fair and reasonable termination clauses which are not overly generous.

Provision 6.2

As at the date of this report, the Remuneration Committee comprises four (4) members, all of whom (including the Chairman) are Independent and Non-Executive Directors, namely Mr Koh Gim Hoe (Chairman), Mr Law Ren Kai Kenneth, Mr Kelvin Lee Ming Hui and Ms Lim Qing Ru.

Provision 6.3

In carrying out its duties, the Remuneration Committee aims to be fair and to avoid rewarding poor performance.

The remuneration framework under the purview of the Remuneration Committee covers all aspects of remuneration, including but not limited to, Directors' fees, salaries, allowances, bonuses, options, share based incentives and awards, and benefits in kind. No Director is involved in deciding his or her own remuneration. The Remuneration Committee meets at least once a year to discuss the performance assessment of the Executive Director (being the Chairman and Group CEO) as well as to discuss the level of emoluments to pay. The remuneration of the Executive Director is reviewed and approved by the Remuneration Committee. The Remuneration Committees also reviews and approves the remuneration of senior Management of the Company.

The Remuneration Committee met in November 2023 to deliberate on the remuneration framework and specific remuneration packages for Directors and senior Management of the Company (including the Executive Director) and its decision was recorded by way of minutes.

Provision 6.4

No remuneration consultants were engaged by the Company in FY2023. The Remuneration Committee will engage professional advice in relation to remuneration matters as and when the need arises. The Remuneration Committee will ensure that existing relationships between the Company and its appointed remuneration consultants, if any, will not affect the independence and objectivity of the remuneration consultants. Where remuneration consultants are appointed, the Company will disclose the names and firms of the remuneration consultants in the annual remuneration report, and include a statement on whether the remuneration consultants have any relationships with the Company.

LEVEL AND MIX OF REMUNERATION

Principle 7: The level and structure of remuneration of the Board and key management personnel are appropriate and proportionate to the sustained performance and value creation of the Company, taking into account the strategic objectives of the Company.

Provisions 7.1 and 7.3

The service contracts of the Executive Director and key management personnel are for fixed terms which are not excessively long, and do not contain onerous removal clauses. Notice periods in such service contracts are set at a period of six (6) months or less. These service contracts are reviewed periodically by the Remuneration Committee to ensure that they are aligned with the long-term interest and risk policies of the Company and are in line with market practices and prevailing market conditions. When it deems appropriate, the Remuneration Committee appoints independent remuneration consultants to assist the Remuneration Committee in the performance of its tasks.

At the moment, the Company does not use any contractual provisions to reclaim incentive components of the remuneration from the Executive Director and key management personnel in exceptional circumstances of misstatement of financial results, or of misconduct resulting in financial loss to the Group. The Executive Director owes a fiduciary duty to the Company, and the Company should be able to avail itself to remedies against the Executive Director in the event of such breach of fiduciary duties. The Remuneration Committee, will consider, if required, whether there is a requirement to institute such contractual provision to allow the Company to reclaim the incentive components of the remuneration of the Executive Director and key management personnel paid in prior years in such exceptional circumstances.

The Remuneration Committee is also responsible for overseeing the MCE Share Option 2014 Scheme (the "2014 Scheme") and assists the Board in administering the 2014 Scheme in accordance with the rules set. Adequate disclosures of the 2014 Scheme have been made in the "Directors' Statement" section of this Annual Report under the header entitled "Employee Share Option Scheme" and in Note 30 to the Financial Statements set out in this Annual Report.

Provision 7.2

The Independent Non-Executive Directors are paid fixed Directors' fees which are set in accordance with a remuneration framework comprising basic fees and committee fees. In determining such fees, the Remuneration Committee considers, among others, the particular circumstances applicable to the Company, and the practice of companies in the same industry, of comparable size and having similar business models.

The Board recognises the need to pay competitive (but not excessive) fees to attract, motivate and retain Directors. The Remuneration Committee has assessed and is satisfied that the Independent Non-Executive Directors are not overly-compensated to the extent that their independence is compromised. The Directors' fees are recommended by the Remuneration Committee for the Board's approval and will be paid only after approval by Shareholders at the annual general meeting of the Company. The respective Chairmen and members of the various Board Committees receive additional fees after taking into account the nature of their responsibilities and the greater frequency of meetings. Each member of the Remuneration Committee abstains from voting on any resolutions in respect of his or her remuneration package. Directors' fees of \$\$135,000 for the financial year ending 31 December 2024 (to be paid quarterly in arrears) are recommended by the Board and subject to the approval of Shareholders at the forthcoming annual general meeting of the Company.

DISCLOSURE ON REMUNERATION

Principle 8: The Company is transparent on its remuneration policies, level and mix of remuneration, the procedure for setting remuneration, and the relationships between remuneration, performance and value creation.

Provision 8.1

The remuneration bands of the Directors and the top five (5) key management personnel of the Group (who are not Directors or the CEO) for FY2023 are as follows:

Base/Fixed						
Remuneration Bands	Directors' Fees	Salary	Bonus	Other Benefits ⁽⁷⁾	Total	
	%	%	%	%	%	
<u>Directors</u>						
S\$250,001 to S\$500,000						
Dr Bernard Ng Kee Huat	-	90	7	3	100	
Up to S\$250,000						
Mr Koh Gim Hoe	100	-	-	_	100	
Mr Law Ren Kai Kenneth	100	-	-	_	100	
Mr Kelvin Lee Ming Hui	100	-	-	_	100	
Ms Lim Qing Ru ⁽¹⁾	100	-	-	-	100	
Key Management Personnel						
S\$250,001 to S\$500,000						
Chua Kheng Choon ⁽²⁾	-	74	-	26	100	
Up to S\$250,000						
Tan Sze Leng ⁽³⁾	_	90	8	2	100	
Boon Che Kwang ⁽⁴⁾	-	73	27	-	100	
Ng Chee Hong, Darren ⁽⁵⁾	_	95	5	-	100	
Ahillan Pupalasingam ⁽⁶⁾	_	100	_	-	100	

Notes:

- (1) Ms Lim Qing Ru was appointed as an Independent Non-Executive Director with effect from 1 November 2023.
- (2) Mr Chua Kheng Choon ceased to be the Senior Vice President of Engineering with effect from 11 February 2024.
- (3) Mr Tan Sze Leng has tendered his resignation as the Chief Financial Officer and his effective date of cessation is 17 May 2024.
- (4) Mr Boon Che Kwang ceased to be the General Manager, Engineering with effect from 3 November 2023.
- (5) Mr Ng Chee Hong, Darren ceased to be the Vice President, Engineering with effect from 3 November 2023.
- (6) Mr Ahilllan Pupalasingam ceased to be the Chief Investment Officer with effect from 31 December 2023.
- (7) Relates to allowances on transportation, medical, mobile phone and car park.

The Company had obtained Shareholders' approval for the payment of Directors' fees for FY2023 of an aggregate amount of S\$110,000 (with payment to be paid quarterly in arrears during FY2023) at the last annual general meeting of the Company held on 30 April 2023. However, arising from the appointment of Ms Lim Qing Ru as an additional Director to the Board during FY2023, which took effect from 1 November 2023, the actual aggregate amount of the Directors' fees for FY2023 would be S\$114,167. The Company is seeking Shareholders' approval for the proposed payment of additional Directors' fees of S\$4,167 at the forthcoming annual general meeting of the Company.

The Board, after weighing the advantages and disadvantages of such disclosure, is of the view that full disclosure of the actual remuneration of each Director (including the CEO) as well as the total remuneration paid to the top five (5) key management personnel pursuant to Provision 8.1 of the Code would not be in the interests of the Company as such information is confidential and sensitive in nature, and can be exploited by competitors.

The Board is of the opinion that the information disclosed above would be sufficient for Shareholders to have an adequate appreciation of the Company's compensation policies and practices and therefore does not intend to issue a separate remuneration report, the contents of which would be largely similar.

After taking into account the reasons for non-disclosure stated above, the Board is of the view that the current disclosure of the remuneration presented herein in this report is sufficient to provide Shareholders information on the Group's remuneration policies, as well as the level and mix of remuneration. Accordingly, the Board is of the view that the Company complies with Principle 8 of the Code.

On 11 January 2023, Singapore Exchange Regulation ("SGX RegCo") announced that listed issuers will be required to disclose the exact amount and breakdown of remuneration paid to individual directors and the CEO (on a named basis) by the issuer and its subsidiaries for annual reports prepared for financial year ending 31 December 2024. The Company will adhere to the SGX RegCo's requirement by disclosing the exact remuneration paid to the Directors and CEO in its annual report for the financial year ending 31 December 2024 to provide increased transparency and accountability that its Directors and CEO are appropriately incentivised.

Provision 8.2

The Company does not have any employee who is a substantial Shareholder, or an immediate family member of a Director, the CEO or a substantial Shareholder, and whose remuneration exceeds S\$100,000 in the Group's employment in FY2023.

Provision 8.3

During FY2023, the Group undertook the disposals of three (3) of its wholly-owned subsidiaries in the metal business in Malaysia, Thailand and the People's Republic of China, and following the completion of such disposals, the Group had completely exited from its metal business, which had been loss-making. As a result, key management personnel of the Group's metal business were paid a severance package in accordance to the guidelines provided by the Ministry of Manpower Singapore. Save as disclosed above, there are no termination, retirement and post-employment benefits granted to the Directors, the CEO and the key management personnel (who are not Directors or the CEO).

The MCE Share Option Scheme (**"ESOS"**) which was adopted by the Company on 4 November 2003, had expired on or about 3 November 2013. At the annual general meeting of the Company on 25 April 2014, the 2014 Scheme was approved and adopted by the Shareholders to replace the ESOS. No share option has been granted pursuant to the 2014 Scheme in FY2023. The 2014 Scheme will expire on 24 April 2024. Share options previously granted and outstanding under the 2014 Scheme remain valid and exercisable until the end of the relevant exercise period in accordance with the rules of the 2014 Scheme. Details of the ESOS and the 2014 Scheme are set out in the "Directors' Statement" section of this Annual Report under the header entitled "Employee Share Option Scheme" and in Note 30 to the Financial Statements set out in this Annual Report.

ACCOUNTABILITY AND AUDIT

RISK MANAGEMENT AND INTERNAL CONTROLS

Principle 9: The Board is responsible for the governance of risk and ensures that Management maintains a sound system of risk management and internal controls, to safeguard the interests of the Company and its Shareholders.

Provision 9.1

To enhance the Board's risk governance capabilities, the Board has in place an Enterprise Risk Management ("**ERM**") program for the Group. The ERM program is intended to assist the Board in (a) identifying significant risks, as well as determining the Company's levels of risk tolerance and risk policies; and (b) overseeing the design, implementation and monitoring of the Company's risk management and internal control systems.

To assist the Board in carrying out its risk governance functions, the Board has decided, in lieu of forming a separate board risk committee, to expand the terms of reference of the Audit Committee in relation to risk management, namely:

"To assist the Board in overseeing the risk governance in the Company to ensure that the Management maintains a sound system of risk management and internal controls to safeguard shareholders' interests and the Company's assets. The Audit Committee will also assist the Board to determine the nature and extent of the significant risks which the Board is willing to take in achieving its strategic objectives."

In connection with the ERM program of the Group and the additional terms of reference of the Audit Committee, the Board designated the CFO, as the Group's Chief Risk Officer, with the following terms of reference:

"To assist the Audit Committee in carrying out its responsibilities in relation to risk governance by monitoring and reporting to the Audit Committee on the performance of the activities of the Company's ERM program and compliance by all relevant departments, business units or personnel of their respective responsibilities under the ERM program."

The ERM program is intended to complement the functions performed by the internal auditors in respect of risk management and internal controls. The internal auditors are tasked to perform independent reviews of risks and controls to provide reasonable assurance to the Audit Committee and the Board that such risks have been adequately addressed and controls are operating.

In addition, the Audit Committee has, with the assistance of the Management and the internal auditors, reviewed and reported to the Board on the effectiveness of the Group's internal controls (including financial, operational, compliance, and information technology controls) and risk management systems. The Board recognises that no cost effective internal controls system will be able to eliminate all errors, irregularities and risks, and that any cost effective system can only be designed to manage and mitigate material errors, irregularities and risks.

Provision 9.2

The Board has also received from the CEO and the CFO, assurances that (i) the financial records of the Group have been properly maintained and the financial statements give a true and fair view of the Group's operations and finances, and (ii) the Group has in place adequate and effective risk management and internal controls systems.

Based on the Group's existing framework of management controls, risk management systems, internal controls policies and procedures, as well as reviews performed by the Management, the external auditors and the internal auditors, the Board, with the concurrence of the Audit Committee, is of the opinion that internal controls of the Group (including financial, operational, compliance, and information technology controls) and risk management systems are adequate and effective as at 31 December 2023.

AUDIT COMMITTEE

Principle 10: The Board has an Audit Committee which discharges its duties objectively.

Provision 10.1

The Executive Director will continue to manage the operations of the Group and the Audit Committee will provide the necessary oversight. The Audit Committee will assist the Board in discharging its responsibility to safeguard the Group's assets, maintain adequate accounting records, as well as develop and maintain effective systems of internal controls and risk governance, with the overall objective of ensuring that the Management creates and maintains an effective control environment in the Group.

The Audit Committee has explicit authority to investigate any matter within its terms of reference, and has full access to and co-operation by the Management and full discretion to invite any Director or executive officer to attend its meetings, and has reasonable resources to enable it to discharge its functions properly.

The Audit Committee's duties and responsibilities include, amongst others, the following:

- reviewing significant financial reporting issues and judgements so as to ensure the integrity of the financial statements of the Company and any announcements relating to the Company's financial performance;
- reviewing and reporting to the Board at least annually on the adequacy and effectiveness of the Company's internal controls, including financial, operational, compliance and information technology controls, with inputs and assistance from the Management and the internal auditors;
- reviewing the effectiveness of the Company's internal audit function;
- reviewing the scope and results of the external audit, and the independence and objectivity of the external auditors;
- reviewing the co-operation given by the Management to the internal and external auditors;
- making recommendations to the Board on the proposals to the Shareholders on the appointment, re-appointment and removal of the external auditors, and approving the remuneration and terms of engagement of the external auditors;
- assisting the Board in overseeing the risk governance in the Company to ensure that the Management maintains a sound system of risk management and internal controls to safeguard Shareholders' interests and the Company's assets, and to assist the Board to determine the nature and extent of the significant risks which the Board is willing to take in achieving its strategic objectives;
- reviewing interested person transactions (if any) falling within the scope of Chapter 9 of the Catalist Rules; and
- reviewing potential conflicts of interest, if any.

The Audit Committee also provides a channel of communication between the Board, the Management, the external auditors and the internal auditors on audit matters. The Audit Committee meets with the internal auditors and external auditors, at least once a year without the presence of the Management to review any matter that might be raised.

The Audit Committee keeps abreast of changes to accounting standards and issues which have a direct impact on financial statements through the report presented by the external auditors on the scope and results of the external audit, and through their discussions with the external auditors.

In the course of FY2023, the Audit Committee carried out the following activities, amongst others:

- (a) reviewed half-year and full-year financial statements (unaudited and audited), and recommended such reports to the Board for approval;
- (b) reviewed the adequacy and effectiveness of the Group's risk management and internal controls systems;
- (c) reviewed interested person transactions;
- (d) reviewed and approved the annual external audit plan of the external auditors;

26

- (e) reviewed and approved the internal audit plan of the internal auditors;
- reviewed the annual re-appointment of the external auditors and determined their remuneration, and made a recommendation for the Board's approval;
- (g) met with the external auditors and the internal auditors once without the presence of the Management;
- (h) reviewed the salient features memorandum from the external auditors for FY2023; and
- (i) reviewed the internal audit report from the internal auditors.

In discharging the above duties and responsibilities, the Audit Committee confirms that it has full access to and co-operation from the Management and is given full discretion to invite any Director or executive officer to attend its meetings. In addition, the Audit Committee has been given reasonable resources to enable it to perform its functions properly.

Provision 10.2

As at the date of this report, the Audit Committee comprises four (4) members, all of whom (including the Chairman) are Independent and Non-Executive Directors, namely Mr Law Ren Kai Kenneth (Chairman), Mr Koh Gim Hoe, Mr Kelvin Lee Ming Hui and Ms Lim Qing Ru.

The Audit Committee members have many years of experience in senior management positions in the financial, legal and industrial sectors. They have sufficient recent and relevant accounting or financial management expertise and experience, as interpreted by the Board in its business judgment, to discharge the Audit Committee's duties and responsibilities.

Provision 10.3

No former partner or director of the Company's existing external auditing firm is a member of the Audit Committee.

Provision 10.4

External Audit

The Company has complied with Rules 712 and 715 of the Catalist Rules in engaging Foo Kon Tan LLP, which is registered with the Accounting and Corporate Regulatory Authority, as the external auditors of the Company and its Singapore-incorporated subsidiaries. The Group has appointed different auditors for its overseas subsidiaries. The Board and the Audit Committee have reviewed the appointment of different auditors for its overseas subsidiaries and were satisfied that the appointment of different auditors would not compromise the standard and effectiveness of the audit of the Group.

The following are the audit fees paid/payable by the Group for FY2023:

S\$	
172.000	

FY2023

Audit fees paid/payable to the external auditors

- external auditors of the Company 132,000
- other external auditors of the Group 82,000

Annually, the Audit Committee will also conduct a review of the independence and objectivity of the external auditors through discussions with the external auditors, as well as reviewing the non-audit fees paid to them. There were no non-audit services rendered by the external auditors to the Company in FY2023. Considering that there were no non-audit services rendered, the Audit Committee is satisfied with the independence and objectivity of the Company's external auditors. After considering the resources and experience of Foo Kon Tan LLP and the audit partner-in-charge assigned to the audit, Foo Kon Tan LLP's other audit engagements, the size and complexity of the audit for the Group, as well as the number and experience of the staff assigned by Foo Kon Tan LLP for the audit, the Audit Committee has recommended to the Board the nomination and re-appointment of Foo Kon Tan LLP as the external auditors of the Company at the forthcoming annual general meeting of the Company. Foo Kon Tan LLP have also confirmed their independence, and that they are approved under the Accountants Act 2004 of Singapore. The audit partner-in-charge assigned to the audit is a registered public accountant under the Accountants Act 2004 of Singapore.

In the review of the financial statements, the Audit Committee has discussed with the Management the accounting principles that were applied and their judgment of items that might affect the integrity of the financial statements. The following significant matters impacting the financial statements were discussed with the Management and the external auditors, and were reviewed by the Audit Committee:

Matter considered

How the Audit Committee reviewed the matter and what decisions were made

Irregularities concerning Gainhealth

The Audit Committee considered the approach, methodology applied, which were:

At Group and Company

• Estimation and computation of the effect of the irregularities (as explained in Note 39 to the Financial Statements set out in this Annual Report).

The Audit Committee concurred with the assessment of the Management upon reviewing the procedures carried out to quantify the effect of the irregularities based on existing information.

The external auditors have included this item as a key audit matter in the independent auditor's report for FY2023. Please refer to page 52 of this Annual Report. The Audit Committee took the following steps to review the matter and this included an assessment of the irregularities and the impact it has on the Company. The Audit Committee clarified with the Management, finance team and auditors independently, asking for clarification to fully comprehend the issues raised. This resulted in detailed discussions and an in-depth scrutiny of the affected transactions to determine the nature of the irregularities. Based on the Audit Committee's understanding, the minor discrepancies in reconciling the transactions were largely due to the intricate nature of the fraudulent transactions involving multiple parties, compounded by the impact of foreign exchange differences associated with these transactions. Nonetheless, the Audit Committee is satisfied that the transactions linked to these irregularities have been accounted for. The Audit Committee has hence recommended Management several preventive measures which includes the following, amongst others, enhancing the vetting and verification processes for customers and vendors, enforcing a strict separation of roles between operations and finance, and adopting a uniform system for managing foreign exchange rates.

Whilst the audit opinion of the external auditors is modified with respect to the irregularities concerning Gainhealth, the Audit Committee takes comfort in noting that the opinion only relates to the opening balances of the current year, the comparability of the current year's figures and the comparative information, and the related disclosure information about the losses from irregularities concerning Gainhealth. As Gainhealth became a dormant entity in September 2023 as all its business activities were wound down, the closing balances of Gainhealth were verified and future transactions, if any, will not affect the integrity of the financials of Gainhealth.

28

Matter considered

How the Audit Committee reviewed the matter and what decisions were made

Acquisition of new subsidiary in TS Medical

The Audit Committee considered the approach, methodology and inputs applied, which were:

At Group

- Determine the purchase consideration and contingent consideration in relation to the acquisition.
- Estimation and computation of the goodwill arising from the business combination.

At Company

• Determine the costs of investment.

The Audit Committee concurred with the assessment of the Management.

The external auditors have included this item as a key audit matter in the independent auditor's report for FY2023. Please refer to page 53 of this Annual Report.

Impairment assessment of goodwill

The Audit Committee considered the approach, methodology and inputs applied to the financial model in assessing the impairment of non-financial assets of the Group and the Company. The Audit Committee concurred with the assessment of the Management.

The impairment of non-financial assets was also an area of focus for the external auditors.

The external auditors have included this item as a key audit matter in the independent auditor's report for FY2023. Please refer to pages 53 to 54 of this Annual Report.

Internal Audit

The Company has outsourced its internal audit function to BDO Advisory Pte Ltd. The internal auditors report directly to the Chairman of the Audit Committee on audit matters and administratively to the CEO. The Audit Committee approves the hiring, removal, evaluation and compensation of the internal auditors.

The internal auditors plan their audit schedules in consultation with, but independent of, the Management. The internal audit plan is submitted to the Audit Committee for approval prior to implementation. The Audit Committee reviews the activities of the internal auditors, and meets with the internal auditors at least once a year to approve their plans and to review their report for the prior reporting period. The Audit Committee also ensures that the internal auditors have the necessary resources to perform its functions adequately. The AC would annually review the independence, adequacy and effectiveness of the internal audit function of the Group.

For the financial year under review, the Audit Committee has reviewed the independence, adequacy and effectiveness of the internal audit function and is satisfied that the internal auditors are independent, adequately resourced, effective, staffed with persons with the relevant qualifications and experience and have the appropriate standing within the Group to fulfil their mandate. The Audit Committee is also of the view that the internal auditors have unfettered access to all the Group's documents, records, properties and personnel including access to the Audit Committee.

The internal auditors have conducted their work in accordance with the standards set by nationally or internationally recognised professional bodies including the Standards of the Professional Practice of Internal Auditing set by The Institute of Internal Auditors.

Provision 10.5

The Audit Committee meets, at a minimum, on a semi-annual basis. The Audit Committee held three (3) meetings in FY2023, and has met thrice with the external auditors and twice with the internal auditors, of which once was without the presence of the Management in FY2023.

Whistleblowing Policy

The Company has put in place a whistleblowing policy which sets out the procedures for employees and external parties to raise concerns or make a report on misconduct or wrongdoing relating to any entity in the Group or any of its officers and provisions for keeping the identity of the whistleblower confidential and protection of the whistleblower from reprisal as well as arrangements for independent investigations of such concerns or reports and for appropriate follow up actions to be taken. The existence of such policy has been communicated to the employees.

The policy establishes a confidential line of communication to report concerns about possible improprieties to the Audit Committee Chairman and ensures the independent investigation and follow-up of reports made in good faith. The contact details of the Audit Committee Chairman have been made available to employees in the Group. The Company will treat all information received confidentially and protect the identity of whistleblowers. Moreover, the Company is committed to ensuring protection of whistleblowers who have acted in good faith against reprisal and detrimental or unfair treatment.

The Company has implemented a structured and secure whistleblowing policy to ensure that critical concerns related to business ethics, compliance and malpractice are communicated effectively within the Company. The Company's whistleblowing policy requires every employee to promptly report to the Chief Risk Officer ("CRO") or appointed representative, if she/he observes, or learnt of, any suspected improprieties or unethical acts. Failure to do so is a compliance violation of the Company's Code of Business Conduct and Ethics. Whistleblowers may report allegations of suspected improprieties or unethical activities to the CRO. In the event that any whistleblowing report involving any Director may be reported directly to the Chairman of the Audit Committee. Every Company leader, supervisor and manager has a responsibility to promptly escalate a whistleblowing report to the CRO/Chairman of Audit Committee if she/he receives such a report from his/her subordinates or other parties. Failure to do so is liable to disciplinary action.

Reports of allegations of suspected improprieties or unethical activities are encouraged to be made in writing so as to assure a clear understanding of the issues. Such reports should be factual rather than speculative and must contain as much specific information as possible to allow for proper assessment of the nature, extent and urgency of preliminary investigative procedures. Allegations of suspected improprieties or unethical activities may also be reported anonymously. However, allegations expressed anonymously are not encouraged as it may hinder subsequent investigation work if contact cannot be made with the whistleblower to obtain clarification or further information. Accordingly, the Company will consider anonymous reports, but allegations expressed or information provided anonymously will be investigated on the basis of their merits.

The Audit Committee is responsible for the overall oversight and monitoring of the whistleblowing policy and its implementation. In particular, the Audit Committee reviews the whistleblowing policy from time to time and also reviews and considers all whistleblowing complaints to ensure independent, thorough investigation and appropriate follow-up actions. The outcome of each investigation is reported to the Audit Committee.

There was no whistleblowing report received in FY2023.

SHAREHOLDER RIGHTS AND ENGAGEMENT

SHAREHOLDER RIGHTS AND CONDUCT OF GENERAL MEETINGS

Principle 11: The Company treats all Shareholders fairly and equitably in order to enable them to exercise Shareholders' rights and have the opportunity to communicate their views on matters affecting the Company. The Company gives Shareholders a balanced and understandable assessment of its performance, position and prospects.

Provision 11.1

The rights of Shareholders are contained in the Company's Constitution and are also set out in applicable laws including the Companies Act. All Shareholders are treated fairly and equitably. Shareholders are also encouraged to participate in question and answer sessions during general meetings, to facilitate active and meaningful communication with the Management and the Board.

Shareholders are informed of all general meetings of the Company through notices contained in annual reports or circulars sent to all Shareholders. The Company complies with its Constitution and the Companies Act in respect of the requisite notice periods for convening general meetings. The notice of an annual general meeting is accompanied by the Company's annual report. The notice of an extraordinary general meeting is accompanied by a circular issued by the Company. All notices of all general meetings are advertised in a national newspaper in Singapore as well as on SGXNet.

Details of the rules governing voting procedures are contained in the Company's Constitution and are set out under applicable laws. Circulars sent to Shareholders also contain a notice on their cover page that if Shareholders are in any doubt to the action they should take, they should consult their stockbroker, bank manager, solicitor, accountant or other professional adviser immediately.

Provision 11.2

The resolutions tabled at the general meetings are on each substantially separate issue, unless the issues are interdependent and linked so as to form one significant proposal. If a scenario arises where the resolutions are inter-conditional, the Company will explain the reasons and material implications in the notice of meeting. The Company typically ensures that there are separate resolutions at general meetings on each distinct issue. Detailed information on each resolution is set out in the notice of the general meeting.

Provision 11.3

Shareholders are informed of and are given the opportunity to participate at general meetings of the Company. The Board and the Management are present at these meetings to address any questions that Shareholders may have. The Company's external auditors are also in attendance at the annual general meeting of the Company and are available to assist the Directors in addressing any relevant queries by Shareholders about the conduct of audit and the preparation and content of the auditors' report. In view of the Company's relatively modest shareholder base, and the ability of Shareholders to interact directly with the Board and the Management before, during and after each general meeting, the Board is of the view that Shareholders have sufficient opportunity to express their views and address their questions to the Board and the Management.

The Directors' attendance at the general meetings of the Company held in FY2023 is as follows:

Name of Director	Annual general meeting held on 30 April 2023	Extraordinary general meeting held on 24 October 2023	Extraordinary general meeting held on 22 December 2023
Dr Bernard Ng Kee Huat	Present	Present	Present
Mr Koh Gim Hoe	Present	Present	Present
Mr Kelvin Lee Ming Hui	Present	Present	-
Mr Law Ren Kai Kenneth	Present	Present	Present
Ms Lim Qing Ru ⁽¹⁾	-	-	Present

Note:

(1) Ms Lim Qing Ru was appointed as an Independent Non-Executive Director with effect from 1 November 2023.

The CFO and the Company Secretary were also present at the annual general meeting held on 30 April 2023 and the extraordinary general meetings held on 24 October 2023 and 22 December 2023 respectively.

Provision 11.4

The Company does not provide for absentia voting methods such as by mail, email, or fax due to concerns as to the integrity of such information and authentication of the identity of Shareholders voting by such means.

If Shareholders are not able to attend the general meetings of the Company, they can appoint up to two (2) proxies to attend, speak and vote in their place. Pursuant to the Companies Act, a member who is a relevant intermediary is entitled to appoint more than two (2) proxies to attend, speak and vote at general meetings, but each proxy must be appointed to exercise the rights attached to a different share or shares held by such member. Where such member appoints more than two (2) proxies, the number and class of shares in relation to which each proxy has been appointed shall be specified in the instrument appointing a proxy or proxies. "Relevant Intermediary" has the meaning ascribed to it in Section 181 of the Companies Act.

Provision 11.5

Minutes are taken of all general meetings, and where appropriate, include all substantial and relevant comments or queries from Shareholders relating to the agenda of the meeting and the responses from the Board and the Management. Such minutes, which are subsequently approved by the Board, will be made available to Shareholders during office hours upon request. For the general meetings held in FY2023, the Company had published the minutes of the general meetings on its corporate website and the SGXNet within one (1) month from the conclusion of the respective general meetings.

Provision 11.6

The Company does not have a formal policy on the payment of dividends. However, the Board is mindful of the need to reward Shareholders as and when the performance of the Group, its projected capital requirements, cash-flow and operating requirements, allow for the payment of dividends. The frequency and amount of dividends declared each year will take into consideration the Group's profit growth, cash position, projected capital requirements for business growth and other factors as the Board may deem appropriate. Taking into account the above factors, and the Group's recorded accumulated losses in FY2023, the Board has not recommended dividends to be paid in respect of FY2023.

ENGAGEMENT WITH SHAREHOLDERS

Principle 12: The Company communicates regularly with its Shareholders and facilitates the participation of Shareholders during general meetings and other dialogues to allow Shareholders to communicate their views on various matters affecting the Company.

Provision 12.1

The general meetings of the Company is the principal forum for dialogue with Shareholders. The Company recognises the value of feedback from Shareholders. During the general meetings, Shareholders are given ample time and opportunities to sound their views and concerns. All the Directors will endeavour to attend general meetings of the Company and Shareholders will be given the chance and share their thoughts and ideas or ask questions relating to the resolutions to be passed or on other corporate and business issues.

The Company will put all resolutions to vote by poll at the general meetings and the detailed results of the number of votes cast for and against each resolution and the respective percentages will be announced via SGXNet.

The Company believes in timely and accurate dissemination of information to its Shareholders. The Board makes every effort to comply with continuous disclosure obligations of the Company under the Catalist Rules and the Companies Act. Where there is inadvertent disclosure made to a selected group, the Company will make the same disclosure publicly as soon as practicable. Communication to Shareholders is normally made through:

- (a) annual reports that are prepared and issued to all Shareholders;
- (b) annual and half-year financial statements announcements containing a summary of the financial information and affairs of the Group for the period;
- (c) notices and explanatory memoranda for general meetings;
- (d) disclosures to the SGX-ST via SGXNet; and
- (e) press/media releases.

Provisions 12.2 and 12.3

The Company does not have an Investors Relations Policy in place. Notwithstanding, the Board's policy is that all Shareholders should be informed simultaneously in an accurate and comprehensive manner regarding all material developments that impact the Group via SGXNet on an immediate basis, in line with the Group's disclosure obligations pursuant to the Catalist Rules and Companies Act. There is no dedicated investor relations team in place as the Board is of the view that the current communication channels are sufficient and cost-effective.

MANAGING STAKEHOLDERS RELATIONSHIPS

ENGAGEMENT WITH STAKEHOLDERS

Principle 13: The Board adopts an inclusive approach by considering and balancing the needs and interests of material stakeholders, as part of its overall responsibility to ensure that the best interests of the Company are served.

Provision 13.1

The Company has identified environment and future generations, employees, customers, suppliers and communities as material stakeholders who may materially impact or be directly impacted by the Group's activities. Therefore, the Company has arrangements in place to engage with these material stakeholders and manage its relationships with them.

Stakeholder relations are managed by the Corporate Sustainability Committee ("CSC") chaired by the CEO. Other members of the CSC include designated senior executives. Engagement includes regular and up-to-date communications on CSR policies and activities to our stakeholders. Stakeholders are encouraged to provide feedback (through the appropriate channels) on the Company's performance.

Detailed approach to the stakeholder engagement and materiality assessment has been disclosed in the Company's sustainability report for FY2023, which will be released separately by the Company on the SGXNet latest by end April 2024. Please refer to the Company's sustainability report for FY2023 for more information in respect of how the Group keeps stakeholders informed on its business and operations.

Provision 13.2

The Company's strategy and key areas of focus in relation to the management of stakeholder relationships during FY2023 were as follows:

- providing investors with relevant information about the Company and its activities and seeking their views on the Company's financial performance and activities;
- interacting with customers and suppliers regularly to better understand each other's concerns and needs and working with them to address these concerns and needs;
- communicating with the Group's employees in various ways to ensure that the Company knows their concerns and that they are aligned with the Company's strategies;
- engaging the local communities where the Group operates and identifying and seeking to address their needs and concerns; and
- providing feedback to and complying with the regulations and policies of regulators.

Provision 13.3

To promote regular, effective and fair communication with Shareholders, the Company maintains a corporate website at www.metahealth.sg through which Shareholders are able to access up-to-date information on the Group.

MATERIAL CONTRACTS

Save for (i) the service contract entered into between the Executive Director (being the Chairman and Group CEO) and the Company; and (ii) the Directors' remuneration as disclosed in the Notes to the Financial Statements in this Annual Report, and as disclosed below in the section entitled "Interested Person Transactions", there were no material contracts (including loans) entered into between the Company or any of its subsidiaries involving the interests of the CEO, any Director or controlling Shareholder, which are either still subsisting at the end of the financial year reported on or, if not then subsisting, entered into since the end of the previous financial year.

INTERESTED PERSON TRANSACTIONS

The Company has established procedures to ensure that transactions with interested persons are properly reviewed, approved and reported to the Audit Committee on a timely basis, and are conducted at arm's length basis and will not be prejudicial to the interests of the Company and its minority Shareholders.

The Group does not have a general mandate for recurrent interested person transactions. There were no interested person transactions which were more than S\$100,000 entered into in FY2023.

In FY2023, the Company and Dr Bernard Ng Kee Huat (Chairman and Group CEO) entered into a loan agreement in respect of an unsecured Shareholder's loan from Dr Bernard Ng Kee Huat to the Company of a principal amount of S\$250,000 for working capital purpose, bearing interest at a rate of 4% per annum, accruing on a day-to-day basis. The maturity date of the aforementioned loan was latest by one (1) year from the date of the loan or repayable at any time on demand.

NON-SPONSOR FEES

During FY2023, the Company's Sponsor, ZICO Capital Pte. Ltd. ("**ZICO Capital**") was appointed as the Manager of the Company's renounceable non-underwritten rights issue exercise ("**Rights Issue**"). Pursuant to the Rights Issue, the Company paid an aggregate fee of S\$76,000 (excluding GST) to ZICO Capital in FY2023.

Save as disclosed above, with reference to Rule 1204 (21) of the Catalist Rules, there were no non-sponsor fees payable or paid to the Company's Sponsor, ZICO Capital, for FY2023.

DEALING IN SECURITIES

The Company has issued an internal code on dealings in the Company's securities to the Directors and other officers (including officers with access to material non-public price-sensitive information) of the Group. The Directors and other officers are prohibited from dealing in the Company's securities at least one (1) month before the announcement of the Group's half year and full year results until after the announcements were made. They are also advised not to deal in the Company's securities on short-term considerations and in circumstances where they have access to material non-public price-sensitive information. They are also advised to observe all applicable insider trading laws at all times even when dealing in securities within the permitted trading period.

USE OF PROCEEDS

On 26 October 2023, the Group completed the renounceable non-underwritten rights issue ("**Rights Issue**") and raised net proceeds of approximately S\$2.46 million ("**Net Proceeds**"). Please refer to the Company's offer information statement dated 4 October 2023 ("**Offer Information Statement**") for more information on the Rights Issue, and the Company's announcement dated 25 October 2023 in relation to the results of the Rights Issue ("**Announcement**").

The following table summarises the use of the Net Proceeds:

Use of Net Proceeds	Net Proceeds as disclosed in the Announcement (S\$'000)	Amount utilised announced by the Company on 3 November 2023 (S\$'000)	Amount utilised as announced by the Company on 29 February 2024 (S\$'000)	Amount utilised from 1 March 2024 up to the date of this Annual Report (\$\$'000)	Balance as at the date of this Annual Report (S\$'000)
Repayment of existing loans	700	(500) ^(a)	(200) ^(b)	-	_
General corporate and working capital purposes of the Group	1,756	(35) ^(c)	(885) ^(d)	(232) ^(e)	604
Total Net Proceeds	2,456	(535)	(1,085)	(232)	604

Notes:

- (a) Relates to repayment of term loan of the principal sum of S\$1,515,625 provided by the United Overseas Bank Limited to Gainhealth, which will mature in July 2026, as disclosed in paragraph 6 of Part 4 of the Offer Information Statement.
- (b) Relates to repayment of term loan of the principal sum of S\$200,000 provided by MWA Capital Pte Ltd to Meta Health Limited, which matured in December 2023, as disclosed in paragraph 6 of Part 4 of the Offer Information Statement.
- (c) Relates to professional fees paid.
- (d) Related to employee benefit expenses, legal and professional fees, rental, and corporate expenses paid.
- (e) The breakdown of the use of Net Proceeds for general working capital purposes of the Group is as follows:

	S\$'000
Employee benefit expenses	87
Legal and professional fees, rental, and corporate expenses	145
Total	232

The use of the Net Proceeds is in accordance with the intended uses as disclosed in the Announcement. The Company will continue to provide periodic announcements on the utilisation of the balance of the Net Proceeds as and when such proceeds are materially disbursed. The Company will also provide a status report on the use of the Net Proceeds in its annual report(s) and financial results announcement(s).

ADDITIONAL INFORMATION ON DIRECTORS NOMINATED FOR RE-ELECTION – APPENDIX 7F TO THE CATALIST RULES

Pursuant to Rule 720(5) of the Catalist Rules, the information as set out in Appendix 7F to the Catalist Rules relating to all Directors, namely Mr Koh Gim Hoe, Ms Lim Qing Ru, Mr Kelvin Lee Ming Hui, Dr Bernard Ng Kee Huat and Mr Law Ren Kai Kenneth, who are retiring at the forthcoming annual general meeting, is set out below:

Name of Director	Koh Gim Hoe
Date of first appointment	11 May 2016
Date of last re-appointment (if applicable)	28 April 2022
Age	72
Country of principal residence	Singapore
The Board's comments on this appointment (including rationale, selection criteria, board diversity considerations and the search and nomination process)	The re-election of Mr Koh Gim Hoe ("Mr Koh") as the Lead Independent Non-Executive Director of the Company was recommended by the Nominating Committee and the Board has accepted the recommendation, after taking into consideration Mr Koh's qualifications, expertise, past experiences and overall contribution since he was appointed as a Director of the Company, as well as the diversity of the Board with regards to the objectives of the Board Diversity policy of the Company.
	The Board considers Mr Koh to be independent for the purpose of Rule 704(7) of the Catalist Rules.
Whether appointment is executive, and if so, the area of responsibility	Non-Executive
Job Title (e.g. Lead ID, AC Chairman, AC member etc.)	Lead Independent Non-Executive Director, Chairman of the Remuneration Committee, and a member of the Audit Committee and the Nominating Committee
Professional qualifications	NiL
Working experience and occupation(s) during the past 10 years	2016 to 2022 Executive Director, Singapore Precision Engineering & Technology Association
	2015 to 2016 Business Advisor to precision engineering companies in Singapore (appointed by SPRING Singapore)
	2000 to 2015 Deputy Chief Executive Officer and Executive Director, Armstrong Industrial Corporation Limited
Shareholding interest in the listed Issuer and its subsidiaries	3,000,000 share options of the Company
Any relationship (including immediate family relationship) with any existing director, existing executive officer, the issuer and/or substantial shareholder of the listed issuer or of any of its principal subsidiaries	No
Conflict of Interest (including any competing business)	Nil
Undertaking (in the format set out in Appendix 7H) under Rule 720 ⁽¹⁾ has been submitted to the listed issuer	Yes

Name of Director	Koh Gim Hoe	
Other Principal Commitments* Including Directorships#		
*"Principal Commitments" has the same meaning as defined in the Code – "principal commitments" includes all commitments which involve significant time commitment such as full-time occupation, consultancy work, committee work, non-listed company board representations and directorships and involvement in non-profit organisations. # These fields are not applicable for announcements of appointments pursuant to Listing Rule 704(8)		
Past (for the last 5 years) SK Strategic Advisory (owner)		
Present	Nil	
Items (a) to (k) of Appendix 7F to the Catalist Rules	There is no change to the declaration, which was disclosed in the Company's Annual Report 2021 under the sub-section entitled "Additional Information on Directors Nominated for Re-election – Appendix 7F to the Catalist Rules" of the Corporate Governance Report, issued on 13 April	

2022.

Name of Director	Lim Qing Ru
Date of first appointment	1 November 2023
Date of last re-appointment (if applicable)	Not Applicable
Age	39
Country of principal residence	Singapore
The Board's comments on this appointment (including rationale, selection criteria, board diversity considerations and the search and nomination process)	The re-election of Ms Lim Qing Ru ("Ms Lim") as an Independent Non-Executive Director of the Company was recommended by the Nominating Committee and the Board has accepted the recommendation, after taking into consideration Ms Lim's qualifications, expertise, past experiences and overall contribution since she was appointed as a Director of the Company, as well as the diversity of the Board with regards to the objectives of the Board Diversity policy of the Company. The Board considers Ms Lim to be independent for the purpose of Rule 704(7) of the Catalist Rules.
Whether appointment is executive, and if so, the area of responsibility	Non-Executive
Job Title (e.g. Lead ID, AC Chairman, AC member etc.)	Independent Non-Executive Director and a member of the Audit Committee, the Nominating Committee and the Remuneration Committee
Professional qualifications	Bachelor of Arts in Philosophy, National University of Singapore

Name of Director	Lim Qing Ru
Working experience and occupation(s) during the past 10 years	May 2023 to Present Co-Founder, Chief Executive Officer, and Board Member of Senectus Pte. Ltd.
	October 2023 to Present Advisory Board Member of National University of Singapore – College of Humanities & Science
	May 2018 to Present General Partner of True Global Ventures 4 Plus Pte. Ltd.
	October 2017 to Present Advisory Board Member of National University of Singapore – Faculty of Arts & Social Science
	October 2018 to December 2021 Board Member of True Global Ventures 4 Plus Pte. Ltd.
	July 2020 to June 2022 Board Member of Action Community for Entrepreneurship (ACE) Ltd.
	September 2021 to January 2022 Interim Chief Executive Officer of Action Community for Entrepreneurship (ACE) Ltd.
	April 2014 to July 2016 Director, Product Marketing, Marketing and Advocacy of Zendesk
	May 2008 to April 2014 Co-Founder of Zopim.com, acquired by Zendesk, NYSE:ZEN
Shareholding interest in the listed Issuer and its subsidiaries	No
Any relationship (including immediate family relationship) with any existing director, existing executive officer, the issuer and/or substantial shareholder of the listed issuer or of any of its principal subsidiaries	No
Conflict of Interest (including any competing business)	Nil
Undertaking (in the format set out in Appendix 7H) under Rule 720(1) has been submitted to the listed issuer	Yes
Other Principal Commitments* Including Director	orships#
	g as defined in the Code – "principal commitments" includes all commitments uch as full-time occupation, consultancy work, committee work, non-listed os and involvement in non-profit organisations.
# These fields are not applicable for announcen	nents of appointments pursuant to Listing Rule 704(8)
Past (for the last 5 years)	<u>Directorships:</u> - Action Community for Entrepreneurship (ACE) Ltd True Global Ventures 4 Plus Pte. Ltd.

Name of Director	Lim Qing Ru
Present	Directorships: - AC S721 Pte. Ltd Senectus Pte. Ltd. Other: - True Global Ventures 4 Plus GP LLP (Partner)
Items (a) to (k) of Appendix 7F to the Catalist Rules	There is no change to the declaration, which was disclosed in the Company's announcement dated 23 October 2023 on the appointment of Ms Lim.

Name of Director	Kelvin Lee Ming Hui
Date of first appointment	10 April 2021
Date of last re-appointment (if applicable)	30 April 2023
Age	47
Country of principal residence	Singapore
The Board's comments on this appointment (including rationale, selection criteria, board diversity considerations and the search and nomination process)	The re-election of Mr Kelvin Lee Ming Hui ("Mr Lee") as an Independent Non-Executive Director of the Company was recommended by the Nominating Committee and the Board has accepted the recommendation, after taking into consideration Mr Lee's qualifications, expertise, past experiences and overall contribution since he was appointed as a Director of the Company, as well as the diversity of the Board with regards to the objectives of the Board Diversity policy of the Company. The Board considers Mr Lee to be independent for the purpose of Rule 704(7) of the Catalist Rules.
Whether appointment is executive, and if so, the area of responsibility	Non-Executive
Job Title (e.g. Lead ID, AC Chairman, AC member etc.)	Independent Non-Executive Director, Chairman of the Nominating Committee, and a member of the Audit Committee and the Remuneration Committee
Professional qualifications	Bachelor of Laws, LL.B. (Hons)
Working experience and occupation(s) during the past 10 years	2013 to Present WNLEX LLC, Director of Litigation and Dispute Resolution
Shareholding interest in the listed Issuer and its subsidiaries	1,000,000 share options of the Company
Any relationship (including immediate family relationship) with any existing director, existing executive officer, the issuer and/or substantial shareholder of the listed issuer or of any of its principal subsidiaries	No
Conflict of Interest (including any competing business)	Nil
Undertaking (in the format set out in Appendix 7H) under Rule 720 ⁽¹⁾ has been submitted to the listed issuer	Yes

Name of Director	Kelvin Lee Ming Hui	
Other Principal Commitments* Including Directorships#		
*"Principal Commitments" has the same meaning as defined in the Code – "principal commitments" includes all commitments which involve significant time commitment such as full-time occupation, consultancy work, committee work, non-listed company board representations and directorships and involvement in non-profit organisations.		
# These fields are not applicable for announcements of appointments pursuant to Listing Rule 704(8)		
Past (for the last 5 years)	-	
Present	Directorship: WNLEX LLC	
Items (a) to (k) of Appendix 7F to the Catalist Rules	There is no change to the declaration, which was disclosed in the Company's Annual Report 2022 under the sub-section entitled "Additional Information on Directors Nominated for Re-election – Appendix 7F to the Catalist Rules" of the Corporate Governance Report, issued on 14 April 2023.	

Name of Director	Dr Bernard Ng Kee Huat
Date of first appointment	7 June 2022
Date of last re-appointment (if applicable)	30 April 2023
Age	49
Country of principal residence	Singapore
The Board's comments on this appointment (including rationale, selection criteria, board diversity considerations and the search and nomination process)	The re-election of Dr Bernard Ng Kee Huat (" Dr Ng ") as Executive Chairman of the Company was recommended by the Nominating Committee and the Board has accepted the recommendation, after taking into consideration Dr Ng's qualifications, expertise, past experiences and overall contribution since he was appointed as a Director of the Company, as well as the diversity of the Board with regards to the objectives of the Board Diversity policy of the Company.
Whether appointment is executive, and if so, the area of responsibility	Executive. Responsible for overseeing the overall business strategy of the Group and the conduct of the Group's daily operational directions and decisions.
Job Title (e.g. Lead ID, AC Chairman, AC member etc.)	Executive Chairman and Group Chief Executive Officer.
Professional qualifications	Doctor of Medicine Master of Business Administration Member of Singapore Institute of Directors

Name of Director	Dr Bernard Ng Kee Huat
Working experience and occupation(s) during the past 10 years	22 December 2022 to Present Gainhealth Pte. Ltd. (subsidiary of the Company), Director
	18 October 2022 to Present Gain Foods Pte. Ltd. (subsidiary of the Company), Director
	14 October 2022 to Present MCE Technologies Holdings Pte. Ltd. (subsidiary of the Company), Directo
	7 June 2022 to Present Meta Health Limited, Executive Chairman and Group CEO
	7 January 2022 to Present 5 Digital Pte. Ltd. (subsidiary of the Company), Director
	August 2017 to December 2021 Bayer Healthcare and Consumer Healthcare
	February 2014 to May 2017 RB Global team in London
Shareholding interest in the listed Issuer and its subsidiaries	Direct Interest: 24,500,000 ordinary shares of the Company
Any relationship (including immediate family relationship) with any existing director, existing executive officer, the issuer and/or substantial shareholder of the listed issuer or of any of its principal subsidiaries	No
Conflict of Interest (including any competing business)	NiL
Undertaking (in the format set out in Appendix 7H) under Rule 720(1) has been submitted to the listed issuer	Yes

*"Principal Commitments" has the same meaning as defined in the Code – "principal commitments" includes all commitments which involve significant time commitment such as full-time occupation, consultancy work, committee work, non-listed company board representations and directorships and involvement in non-profit organisations.

These fields are not applicable for announcements of appointments pursuant to Listing Rule 704(8)

Past (for the last 5 years)	
Present	Directorships: The Safe Space Foundation Ltd. TS Medical (City Gate) Pte. Ltd.
Items (a) to (k) of Appendix 7F to the Catalist Rules	There is no change to the declaration, which was disclosed in the Company's Annual Report 2022 under the sub-section entitled "Additional Information on Directors Nominated for Re-election – Appendix 7F to the Catalist Rules" of the Corporate Governance Report, issued on 14 April 2023.

Name of Director	Law Ren Kai Kenneth
Date of first appointment	30 June 2022
Date of last re-appointment (if applicable)	30 April 2023
Age	40
Country of principal residence	Singapore
The Board's comments on this appointment (including rationale, selection criteria, board diversity considerations and the search and nomination process)	The re-election of Mr Law Ren Kai Kenneth ("Mr Law") as the Independent Non-Executive Director was recommended by the Nominating Committee and the Board has accepted the recommendation, after taking into consideration Mr Law"s qualifications, expertise, past experiences and overall contribution since he was appointed as a Director of the Company, as well as the diversity of the Board with regards to the objectives of the Board Diversity policy of the Company.
	The Board considers Mr Law to be independent for the purpose of Rule 704(7) of the Catalist Rules.
Whether appointment is executive, and if so, the area of responsibility	Non-Executive.
Job Title (e.g. Lead ID, AC Chairman, AC member etc.)	Independent Non-Executive Director, Chairman of the Audit Committee, and a member of the Nominating Committee and the Remuneration Committee.
Professional qualifications	The Institute of Chartered Accountants in England and Wales (ICAEW) – Associate Chartered Accountant, Member The Institute of Singapore Chartered Accountants – Associate Member
Working experience and occupation(s) during the past 10 years	March 2017 to Present Tembusu Partners Pte. Ltd. – Chief Financial Officer
	<u>June 2022 to August 2022</u> Viking Offshore and Marine Limited – Financial Advisor
	April 2016 to May 2022 Viking Offshore and Marine Limited – Chief Financial Officer
	March 2015 to April 2016 Viking Offshore and Marine Limited – Group Financial Controller
	April 2014 to March 2015 Reka Health Pte. Ltd Chief Financial Officer
Shareholding interest in the listed Issuer and its subsidiaries	No
Any relationship (including immediate family relationship) with any existing director, existing executive officer, the issuer and/or substantial shareholder of the listed issuer or of any of its principal subsidiaries	No
Conflict of Interest (including any competing business)	Nil

Name of Director	Law Ren Kai Kenneth
Undertaking (in the format set out in Appendix 7H) under Rule 720(1) has been submitted to the listed issuer	

Other Principal Commitments* Including Directorships#

*"Principal Commitments" has the same meaning as defined in the Code – "principal commitments" includes all commitments which involve significant time commitment such as full-time occupation, consultancy work, committee work, non-listed company board representations and directorships and involvement in non-profit organisations.

These fields are not applicable for announcements of appointments pursuant to Listing Rule 704(8)

# These fields are not applicable for announcer	# These fields are not applicable for announcements of appointments pursuant to Listing Rule 704(8)				
Past (for the last 5 years)	Directorships: Diverse Supply Chain (SG) Pte. Ltd. (f.k.a. Viking Offshore Global Pte. Ltd.) Marshal Systems Private Limited Promoter Hydraulics Pte. Ltd. Viking Facilities Management & Operations Pte. Ltd. Viking Offshore Malaysia Sdn. Bhd. PT Viking Offshore Marshal Offshore & Marine Engineering Co., Ltd.				
Present	<u>Directorship:</u> Tembusu Growth Fund Hongkong Limited				
Items (a) to (k) of Appendix 7F to the Catalist Rules	There is no change to the declaration, which was disclosed in the Company's Annual Report 2022 under the sub-section entitled "Additional Information on Directors Nominated for Re-election – Appendix 7F to the Catalist Rules" of the Corporate Governance Report, issued on 14 April 2023.				

For the financial year ended 31 December 2023

The directors submit this annual report to the members together with the audited consolidated financial statements of Meta Health Limited (the "Company") and its subsidiaries (collectively the "Group") for the financial year ended 31 December 2023.

In the opinion of the directors:

- (a) the accompanying statements of financial position, consolidated statement of profit or loss and other comprehensive income, consolidated statement of changes in equity and consolidated statement of cash flows, together with the notes thereon, are drawn up so as to give a true and fair view of the financial position of the Group and of the Company as at 31 December 2023 and the financial performance, changes in equity and cash flows of the Group for the year ended on that date in accordance with the provisions of the Singapore Companies Act 1967 (the "Act") and Singapore Financial Reporting Standards (International); and
- (b) at the date of this statement, having regard to information as disclosed in Note 1(a) to the financial statements, there are reasonable grounds to believe that the Company will be able to pay its debts as and when they fall due.

The Board of Directors have, on the date of this statement, authorised these financial statements for issue.

Names of directors

The directors of the Company in office at the date of this statement are:

Bernard Ng Kee Huat Koh Gim Hoe Kelvin Lee Ming Hui Law Ren Kai, Kenneth Lim Qing Ru (Appointed on 1 November 2023)

Directors' interest in shares, debentures or share options

According to the register of directors' shareholdings kept by the Company under Section 164 of the Act, none of the directors who held office at the end of the financial year had any interest in the shares, debentures or share options of the Company or its related corporations, except as follows:

	2	Holdings registered in the name of director		which director is lave an interest
	As at 1.1.2023	As at 31.12.2023#	As at 1.1.2023	As at 31.12.2023#
The Company		Number of or	dinary shares	
Bernard Ng Kee Huat	6,000,000	24,500,000	-	-

According to the register of directors' shareholdings, certain directors holding office at the end of the financial year had interests in options to subscribe for ordinary shares of the Company granted pursuant to the Employee Share Option Scheme as set out below and in the "Employee share option scheme" section of this statement.

	As at	As at	
	1.1.2023	31.12.2023#	
The Company		issued ordinary nder option	
Koh Gim Hoe	3,000,000	3,000,000	
Kelvin Lee Ming Hui	1,000,000	1,000,000	

[#] There were no changes to any of the above-mentioned director's interests in the Company between the end of the financial year and 21 January 2024.

44

For the financial year ended 31 December 2023

Employee share option scheme

On 4 November 2003, the Company adopted the MCE Share Option Scheme ("MCE Scheme") which expired on or about 3 November 2013. At the Annual General Meeting of the Company on 25 April 2014, the MCE Share Option Scheme 2014 ("MCE Scheme 2014") was approved by the Company's shareholders ("Shareholders") to replace the MCE Scheme. The MCE Scheme 2014, which forms an integral component of its compensation plan, is designed with the following objectives:

- (i) to serve as an additional method available to the Group for compensating the participants rather than merely through salaries, salary increments and/or cash bonuses and to make remuneration sufficiently competitive to recruit and retain the participants;
- (ii) to enhance the Group's ability to retain and attract highly qualified participants whose contributions are important to the Group's long-term business plans and objectives;
- (iii) to offer participants the opportunity to acquire or increase their equity interests in the company and a chance to share in the profits of the Company as Shareholders;
- (iv) to motivate participants to maximise their performance and efficiency due to the possible financial rewards arising from the Options granted, and to maintain a high level of contribution to the Group and create value for Shareholders;
- (v) to promote greater commitment and dedication, instill loyalty and a stronger identification by the participants with the long-term development and growth plans of the Group; and
- (vi) to align the interests of the participants with those of the Shareholders.

Under the rules of the MCE Scheme 2014, all directors (including non-executive directors) and employees of the Group are eligible to participate in the MCE Scheme 2014. Directors and employees who are also controlling shareholders or associates of controlling shareholders are not eligible to participate in the MCE Scheme 2014 unless:

- (i) their participation; and
- (ii) the actual number of Shares to be issued to them and the terms of any Option to be granted to them, have been approved by independent Shareholders in general meeting in separate resolutions for each such person.

The total number of shares over which options may be granted shall not exceed 15% of the issued ordinary share capital of the Company on the day preceding the date of the relevant grant. The MCE Scheme 2014 is administered by the Company's Remuneration Committee, comprising Kelvin Lee Ming Hui and Koh Gim Hoe, Law Ren Kai, Kenneth, and Lim Qing Ru in accordance with the rules of the MCE Scheme 2014. The number of options to be offered to a participant shall be determined at the discretion of the Remuneration Committee who shall take into account criteria such as the rank, length of service and performance of the participant provided always that the maximum entitlement of any participant, in accordance with and during the operation of the MCE Scheme 2014, shall not exceed 20% in aggregate of the total number of shares which have been issued and may be issued by the Company pursuant to the exercise of options under the MCE Scheme 2014.

For the financial year ended 31 December 2023

Employee share option scheme (cont'd)

The subscription price for each share in respect of which an option is exercisable shall be determined by the Remuneration Committee at its absolute discretion and fixed by the Remuneration Committee:

- (i) at the prevailing market price of the Company's shares based on the average of the last dealt price per share determined by reference to the daily official list or other publication published by the SGX-ST for a period of five consecutive market days immediately preceding the relevant date of grant of such options ("Market Price"); or
- (ii) at a price which is set at a discount to the Market Price, provided that the maximum discount shall not exceed 20% of the Market Price, the discount must have been approved by the Shareholders in a separate resolution.

Options must be exercised before the expiry of 10 years and 5 years from the date of grant for holders of options who are executive directors or employees and non-executive directors respectively. The vesting period is one year from date of grant.

Details of options granted to directors and employees under the MCE Scheme and MCE Scheme 2014 are as follows:

Date of grant	Balance at 1.1.2023	Options granted	Options exercised	Options forfeited/ expired	Balance at 31.12.2023	Exercise price	Number of option holders at 31.12.2023	Exercise period
4.9.2013 (ii)	2,220,000	-	-	(2,220,000)	-	S\$0.050	-	4.9.2014 to 4.9.2023
22.6.2018 (ii)	2,740,000	-	-	(1,420,000)	1,320,000	S\$0.034	3	22.6.2019 to 22.6.2028
30.6.2021 (i)	26,396,500	-	-	(4,868,500)	21,528,000	S\$0.055	7	30.6.2022 to 30.6.2031
30.11.2021 (i)	10,877,000	-	-	(9,877,000)	1,000,000	S\$0.055	1	30.11.2022 to 30.11.2031
	42,233,500	-	_	(18,385,500)	23,848,000			

- (i) For directors and employees
- (ii) For employees



For the financial year ended 31 December 2023

Employee Share Option Scheme (cont'd)

The following table summarises information about share options of directors and employees (who received 5% or more of the total number of options) outstanding as at 31 December 2023:

	Options granted during the financial year ended 31.12.2023	Aggregate options granted since commencement of scheme to 31.12.2023	Aggregate options exercised since commencement of scheme to 31.12.2023	Aggregate options cancelled/ lapsed since commencement of scheme to 31.12.2023	Aggregate options outstanding as at 31.12.2023
Directors:					
Koh Gim Hoe	_	3,000,000	_	_	3,000,000
Kelvin Lee Ming Hui	_	1,000,000	_	_	1,000,000
	_	4,000,000	_	_	4,000,000
Other participants who received 5% or more of the total available options other than directors:					
Chua Kheng Choon (1)	_	17,700,000	_	(1,700,000)	16,000,000
		17,700,000	_	(1,700,000)	16,000,000
Other participants who received less than 5% of the total available options other than directors:					
Other employees		33,405,500	(3,930,000)	(25,627,500)	3,848,000
	_	55,105,500	(3,930,000)	(27,327,500)	23,848,000

⁽¹⁾ Chua Kheng Choon was the Senior Vice President of MCE Technologies Sdn Bhd, MCE Thailand Co., Ltd and MCE Technologies (Suzhou) Co., Ltd, subsidiaries of the Group in Malaysia, Thailand and China, respectively. He ceased to be the Senior Vice President with effect from 11 February 2024 after the disposal of the entities

The persons to whom the options have been issued have no right to participate by virtue of the options in any share issue of the Company or any corporation in the Group.

There have been no options granted to the controlling shareholders of the Company or their associates. No employee, other than as disclosed above, has received 5% or more of the total number of options available under the MCE Scheme and the MCE Scheme 2014.

The options granted by the Company do not entitle the holders of the options, by virtue of such holding, to any rights to participate in any share issue of any other related corporations.

There were no options granted at a discount under MCE Scheme 2014 during the financial year ended 31 December 2023.

For the financial year ended 31 December 2023

Audit Committee

At the date of this statement, the Audit Committee comprises the following members:

Law Ren Kai, Kenneth (Chairman) Koh Gim Hoe Kelvin Lee Ming Hui Lim Qing Ru

The Audit Committee performs the functions set out in Section 201B(5) of the Singapore Companies Act 1967, the Singapore Exchange Securities Trading Limited ("SGX-ST") Listing Manual Section B: Rules of Catalist ("Catalist Rules") and the Singapore Code of Corporate Governance 2018. In performing those functions, the Audit Committee reviewed the following:

- (i) overall scope of both the internal and external audits and the assistance given by the Company's officers to the auditors. It also met with the Company's internal auditor to discuss the results of their examination and evaluation of the Group's system of internal accounting controls;
- (ii) the audit plan of the Company's external auditor and any recommendations on the Group's internal accounting controls arising from the statutory audit;
- (iii) the half-yearly financial information, the statement of financial position of the Company as at 31 December 2023 and the consolidated financial statements of the Group for the financial year ended 31 December 2023, as well as the auditor's report thereon;
- (iv) effectiveness of the Company's material internal controls, including financial, operational and compliance controls and information technology controls and risk management systems via reviews carried out by the internal auditor;
- (v) met with the external auditor, other committees, and management in separate executive sessions to discuss any matters that these groups believe should be discussed privately with the Audit Committee;
- (vi) reviewed legal and regulatory matters that may have a material impact on the financial statements, related compliance policies and programmes and any reports received from regulators;
- (vii) reviewed the cost effectiveness and the independence and objectivity of the external auditor;
- (viii) reviewed the nature and extent of non-audit services provided by the external auditor;
- (ix) recommended to the Board of Directors the external auditor to be nominated, approved the compensation of the external auditor, and reviewed the scope and results of the audit;
- (x) reported actions and minutes of the Audit Committee to the Board of Directors with such recommendations as the Audit Committee considered appropriate; and
- (xi) interested person transactions (as defined in Chapter 9 of the Catalist Rules).

The Audit Committee has full access to management and is given the resources required for it to discharge its functions. It has full authority and the discretion to invite any director or executive officer to attend its meetings. The Audit Committee also recommends the appointment of the external auditor and reviews the level of audit and non-audit fees.

The Audit Committee is satisfied with the independence and objectivity of the external auditor and has recommended to the Board of Directors that the auditor, Foo Kon Tan LLP, be nominated for re-appointment as auditor at the forthcoming Annual General Meeting of the Company.

48



For the financial year ended 31 December 2023

Audit Committee (Cont'd)

Full details regarding the Audit Committee are provided in the Corporate Governance Report.

In appointing our auditors for the Company and its subsidiaries, we have complied with Catalist Rules 712 and 715.

Independent auditor

The independent auditor, Foo Kon Tan LLP, Public Accountants and Chartered Accountants, has expressed its willingness to accept re-appointment.

On behalf of the Directors
BERNARD NG KEE HUAT
КОН GIM HOE

Dated: 13 April 2024

To the members of Meta Health Limited

Report on the Audit of the Financial Statements

Qualified Opinion

We have audited the financial statements of Meta Health Limited (the "Company") and its subsidiaries (the "Group"), which comprise the consolidated statement of financial position of the Group and the statement of financial position of the Company as at 31 December 2023, and the consolidated statement of profit or loss and other comprehensive income, consolidated statement of changes in equity and consolidated statement of cash flows of the Group for the year then ended, and notes to the financial statements, including material accounting policy information.

In our opinion, except for the possible effects of the matters described in the Basis for Qualified Opinion section of our report, the accompanying consolidated financial statements of the Group and the statement of financial position of the Company are properly drawn up in accordance with the provisions of the Singapore Companies Act 1967 (the "Act") and Singapore Financial Reporting Standards (International) ("SFRS(I)s") so as to give a true and fair view of the consolidated financial position of the Group and the financial position of the Company as at 31 December 2023 and of the consolidated financial performance, consolidated changes in equity and consolidated cash flows of the Group for the year ended on that date.

Basis for Qualified Opinion

1. Irregularities concerning Gainhealth

Information regarding the irregularities concerning Gainhealth Pte Ltd ("Gainhealth"), a wholly owned subsidiary of the Group, are disclosed in Note 39 to the financial statements. The independent auditor's report for the previous financial year ended 31 December 2022, issued on 14 April 2023, had expressed a qualified opinion for which the basis was the inability to ascertain any further potential irregular transactions and any potential unrecorded liabilities at that relevant time, because the discovery of the irregularities was made only in March 2023 and the preliminary findings from the internal investigations were determined only in April 2023.

Since the discovery in April 2023, management had sought legal advice and conducted internal investigations concerning the irregularities, which included engaging with the employees, customers and suppliers of Gainhealth who were potentially involved in or who might have relevant information on the irregularities. As a result of the internal investigations now concluded, management had assessed that the losses suffered by Gainhealth, representing the excess of cash payments made to false suppliers over cash receipts collected from false customers, had amounted to \$1,289,543 which was also the damages awarded by the courts, as set out below:

	2022	2021	Total
The Group	\$	\$	\$
Reversal of sales	(4,311,694)	(110,900)	(4,422,594)
Reversal of purchases	3,256,389	_	3,256,389
Reversal of trade receivables	2,526,124	_	2,526,124
Reversal of advances to suppliers	767,518	_	767,518
Reversal of advances from customers	(837,894)	_	(837,894)
Losses from irregularities in Gainhealth, representing excess of cash payments over cash receipts	1,400,443	(110,900)	1,289,543

For the purpose of correcting the prior year's financial statements to reflect the losses from the irregularities in Gainhealth, management recorded Prior Period Adjustment A as disclosed in Note 40, which comprised, among others, bad debt write off of \$960,426 and bad debt recovered of \$586,299 that were not included in the above schedule, because management was of the view that they could not be directly attributed as losses from the irregularities in Gainhealth.

To the members of Meta Health Limited

Basis for Qualified Opinion (Cont'd)

1. Irregularities concerning Gainhealth (Cont'd)

We were unable to obtain sufficient appropriate audit evidence about bad debt write off amounting to \$520,958 and bad debt recovered of \$586,299 included in Prior Period Adjustment A (Note 40) because there was no listing of transactions or supporting documentation of these amounts. Therefore, we were unable to determine whether adjustments might be necessary to the financial results of the previous year ended 31 December 2022. Our audit opinion is modified because of the possible effect of this matter on the opening balances of the current year, the comparability of the current year's figures and the comparative information, and the related disclosure information about the losses from irregularities concerning Gainhealth.

2. Write off of certain assets and liabilities as at 31 December 2022 and 2021 of entities in the Metal business segment

The carrying amounts of certain assets and liabilities of the entities in the Metal business segment as at 31 December 2022 and 2021 were overstated as they were not expensed or credited into profit or loss although their related transactions had ended. Therefore, they are now written off in the respective financial periods, included in Prior Period Adjustment B as disclosed in Note 40, resulting in a net decrease of \$30,475 and \$184,077 in net loss incurred for the year ended 31 December 2022 and 2021 respectively.

We were unable to obtain sufficient appropriate audit evidence about the aforementioned assets and liabilities that were written off as part of Prior Period Adjustment B (Note 40) because there was no listing of transactions or supporting documentation of these amounts. Our audit opinion is modified because of the possible effect of this matter on the opening balances of the current year, and the comparability of the current year's figures and the comparative information.

We conducted our audit in accordance with Singapore Standards on Auditing ("SSAs"). Our responsibilities under those standards are further described in the Auditor's Responsibilities for the Audit of the Financial Statements section of our report. We are independent of the Group in accordance with the Accounting and Corporate Regulatory Authority ("ACRA") Code of Professional Conduct and Ethics for Public Accountants and Accounting Entities ("ACRA Code") together with the ethical requirements that are relevant to our audit of the financial statements in Singapore, and we have fulfilled our other ethical responsibilities in accordance with these requirements and the ACRA Code. We believe that the audit evidence we have obtained is sufficient and appropriate to provide a basis for our qualified opinion.

Material Uncertainty Related to Going Concern

We draw attention to Note 1(a) to the financial statements. As at 31 December 2023, the Group reported net liabilities of \$493,305, and the Company reported net liabilities of \$4,793,470 and net current liabilities of \$7,214,567. The Group had \$nil of available credit facilities at the reporting date. For the year ended 31 December 2023, the Group reported a loss for the year of \$8,341,834 and net cash used in operating activities of \$2,236,471. The Group discontinued one of its two segments, the Metal business, during the current year. These events and conditions indicate the existence of a material uncertainty that may cast significant doubt on the ability of the Group to continue as a going concern and the Group may not realise its assets and settle its liabilities in the ordinary course of business at the amounts recorded in the financial statements. Our opinion is not modified in respect of this matter.

Key Audit Matters

Key audit matters are those matters that, in our professional judgement, were of most significance in our audit of the financial statements of the current period. These matters were addressed in the context of our audit of the financial statements as a whole, and in forming our opinion thereon, and we do not provide a separate opinion on these matters. In addition to the matters described in the Basis for Qualified Opinion section and the Material Uncertainty Related to Going Concern section, we have determined the matters described below to be the key audit matters to be communicated in our report.

ANNUAL REPORT 2023 META HEALTH LIMITED 5

To the members of Meta Health Limited

Key Audit Matters (Cont'd)

1. Irregularities concerning Gainhealth (Note 39)

Information regarding the irregularities concerning Gainhealth are disclosed in Note 39 to the financial statements.

In March 2023, the Company first discovered the alleged irregularities relating to certain receivables, sales and cost of sales (the "Allegations") of Gainhealth, that involved a key management personnel (the "Officer"). In April 2023, based on preliminary internal investigations, the Officer's employment was terminated with immediate effect, and the Company lodged a police report in respect of the Allegations. In May 2023, after consulting with legal counsel, the Group commenced legal proceedings against (i) the Officer; (ii) a former director of a subsidiary (the "Former Director"); and (iii) certain entities which were not part of the Group (the "Entities") (collectively, the "Defendants"), all as allegedly involved in the deceit (the "Suit") to, among others, recover the losses. The Former Director was the spouse of the Officer, and the Entities were either controlled by the Officer or by individual allegedly related to the Officer.

In September 2023, the Group obtained judgement against the Entities in the Suit arising from their respective failures to file a notice of intention to contest or not to contest the Suit. The damages and costs awarded to the Group were approximately S\$1,363,163 in aggregate. The Suit was still ongoing against the remaining defendants, including the Officer. In January 2024, the Group reached an agreement with the Officer and the Former Director to settle out of court the dispute that was the subject matter of the Suit, and the Group entered into and executed a written settlement agreement with the Officer and the Former Director (the "Settlement Agreement"). The settlement amount of approximately \$1,330,000 represented the full amount of damages that was claimed by the Group in the Suit, together with a contribution towards costs.

As a result of the internal investigations now concluded, management had assessed that the loss suffered by Gainhealth had amounted to \$1,289,543. The loss suffered by Gainhealth occurred because the cash payments made to the false suppliers exceeded the cash receipts collected from the false customers. For the purpose of correcting the prior year's financial statements to reflect the losses from the irregularities in Gainhealth, management recorded Prior Period Adjustment A as disclosed in Note 40. Since the Group entered into the Settlement Agreement with the Officer and the Former Director only in January 2024, the settlement amount of approximately \$1,330,000 had not been recognised in these financial statements because it was not virtually certain that the settlement amount would be receivable as at the reporting date. The clinic in Gainhealth ceased operations in February 2023. Subsequently Gainhealth became a dormant entity in September 2023 as all of its business activities were then wound down.

The irregularities concerning Gainhealth is determined to be a key audit matter as it is a significant event outside the normal course of business.

How the matter was addressed in the audit

We obtained an understanding of the internal investigations and assessed the appropriateness of their procedures and findings, including the irregular transactions uncovered and the corresponding adjustments made to the financial statements. We reviewed the accuracy and completeness of these adjustments by tracing to and from the source documents respectively. We also independently perused journal entries and source documents in Gainhealth by computer assisted analytics to check for any irregular transactions not uncovered by the internal investigations.

We enquired with management to understand the status of the legal proceedings. We reviewed the relevant court documents and obtained independently a representation from the Company's legal counsel to confirm our understanding. We also reviewed the Settlement Agreement to verify the terms and conditions and the settlement amount.

We communicated our risk assessment and audit responses with respect to the irregularities concerning Gainhealth to management and to those charged with governance, which also emphasised that our audit procedures differed from a specific forensic fraud investigation.

We reviewed the adequacy of the relevant disclosure information made in Note 39 to the financial statements.

To the members of Meta Health Limited

Key Audit Matters (Cont'd)

2. Acquisition of new subsidiary in TS Medical (Note 6(c))

On 13 March 2023, the Group acquired 100% equity interest in TS Medical (City Gate) Pte. Ltd. ("TS Medical") from an unrelated third party. The principal activities of TS Medical are those of provision of general medical and clinic services.

Details of the assets acquired and liabilities assumed, the consideration transferred, the goodwill arising, and the effects on the cash flows of the Group at the acquisition date are disclosed in Note 6(c) to the financial statements.

The consideration transferred included a deferred consideration and a contingent consideration. The deferred consideration of \$38,742 comprised the time discounted amount of two tranches of \$20,000 each payable by the Group after four months and after six months from the acquisition date respectively. The contingent consideration arrangement requires the Group to pay \$40,000 after one year from the acquisition date if TS Medical generated at least \$300,000 of revenue within twelve months from the acquisition date. The fair value of the contingent consideration payable at the acquisition date was estimated to be \$15,009 based on the present value of the expected future payment. The goodwill arising from the acquisition amounted to \$98,068.

The accounting of the business combination is a key audit matter because it involves significant judgement and estimation uncertainty in the assumptions used to determine the financial effects, including the fair value of the consideration transferred and the goodwill arising.

How the matter was addressed in the audit

We examined the sale and purchase agreement with the vendor to verify the terms and conditions of the acquisition, including the consideration transferred and the assets acquired and liabilities assumed. We also reviewed the substance of the acquisition to assess that it met the definition of a business combination.

We engaged a valuation specialist as our auditor's expert to review the methodologies, assumptions and workings in the purchase price allocation performed by management, including the estimation of the deferred consideration and the contingent consideration and the computation of the goodwill arising. We also validated the competence, capabilities and objectivity of our auditor's expert.

We reviewed the adequacy of the relevant disclosure information made in Note 6(c) to the financial statements.

3. Impairment assessment of goodwill (Note 7)

As at 31 December 2023, the carrying amount of goodwill of \$98,068 attributable to the Group's cash-generating-unit ("CGU") in TS Medical was tested for impairment. The recoverable amount of the CGU was determined based on its value-in-use ("VIU") calculation. The VIU calculation comprised a discounted cash flow ("DCF") model using cash flow projections based on financial budget prepared by management covering a five-year period with terminal value. As the carrying amount of the CGU was higher than its estimated recoverable amount, an impairment loss of \$98,068 was recognised in the year ended 31 December 2023.

Details of the impairment assessment including the key assumptions used in the VIU calculation are disclosed in Note 7 to the financial statements.

Goodwill is assessed for impairment on an annual basis. Any adverse change in the business activities of the CGU to which goodwill has been allocated, due to internal or external factors, may have an adverse effect on the recoverable amount of the CGU and may require the recognition for impairment of the goodwill.

The impairment assessment of goodwill is a key audit matter because it involves significant judgement and estimation uncertainty in the methods and assumptions used to determine the recoverable amount of the CGU that carries the goodwill.

To the members of Meta Health Limited

Key Audit Matters (Cont'd)

3. Impairment assessment of goodwill (Note 7)

How the matter was addressed in the audit

We reviewed the appropriateness of the determination of the CGU to which goodwill had been allocated.

We engaged a valuation specialist as our auditor's expert to review the methodologies and assumptions pertaining to the VIU calculation of the CGU prepared by management for the impairment assessment of goodwill, including the appropriateness of the DCF model, the reasonableness of the valuation inputs applied, and the accuracy of the computational processes performed. We also validated the competence, capabilities and objectivity of our auditor's expert.

We reviewed the adequacy of the relevant disclosure information made in Note 7 to the financial statements.

Other Information

Management is responsible for the other information. The other information comprises the information included in the annual report, such as the chairman's statement and the financial and operational review, but does not include the financial statements and our auditor's report thereon.

Our opinion on the financial statements does not cover the other information and we do not express any form of assurance conclusion thereon.

In connection with our audit of the financial statements, our responsibility is to read the other information and, in doing so, consider whether the other information is materially inconsistent with the financial statements or our knowledge obtained in the audit or otherwise appears to be materially misstated. If, based on the work we have performed, we conclude that there is a material misstatement of this other information, we are required to report that fact.

As described in the Basis for Qualified Opinion section above, we were unable to obtain sufficient appropriate audit evidence about the bad debt write off and bad debt recovered recorded in Prior Period Adjustment A, and the assets and liabilities that were written off as part of Prior Period Adjustment B, because there was no listing of transactions or supporting documentation of these amounts. Accordingly, we are unable to conclude whether or not the other information is materially misstated with respect to this matter.

Responsibilities of Management and Directors for the Financial Statements

Management is responsible for the preparation of financial statements that give a true and fair view in accordance with the provisions of the Act and SFRS(I)s, and for devising and maintaining a system of internal accounting controls sufficient to provide a reasonable assurance that assets are safeguarded against loss from unauthorised use or disposition; and transactions are properly authorised and that they are recorded as necessary to permit the preparation of true and fair financial statements and to maintain accountability of assets.

In preparing the financial statements, management is responsible for assessing the Group's ability to continue as a going concern, disclosing, as applicable, matters related to going concern and using the going concern basis of accounting unless management either intends to liquidate the Group or to cease operations, or has no realistic alternative but to do so.

The directors' responsibilities include overseeing the Group's financial reporting process.

To the members of Meta Health Limited

Auditor's Responsibilities for the Audit of the Financial Statements

Our objectives are to obtain reasonable assurance about whether the financial statements as a whole are free from material misstatement, whether due to fraud or error, and to issue an auditor's report that includes our opinion. Reasonable assurance is a high level of assurance, but is not a guarantee that an audit conducted in accordance with SSAs will always detect a material misstatement when it exists. Misstatements can arise from fraud or error and are considered material if, individually or in the aggregate, they could reasonably be expected to influence the economic decisions of users taken on the basis of these financial statements.

As part of an audit in accordance with SSAs, we exercise professional judgement and maintain professional scepticism throughout the audit. We also:

- Identify and assess the risks of material misstatement of the financial statements, whether due to fraud or error, design
 and perform audit procedures responsive to those risks, and obtain audit evidence that is sufficient and appropriate to
 provide a basis for our opinion. The risk of not detecting a material misstatement resulting from fraud is higher than
 for one resulting from error, as fraud may involve collusion, forgery, intentional omissions, misrepresentations, or the
 override of internal control.
- Obtain an understanding of internal control relevant to the audit in order to design audit procedures that are
 appropriate in the circumstances, but not for the purpose of expressing an opinion on the effectiveness of the Group's
 internal control.
- Evaluate the appropriateness of accounting policies used and the reasonableness of accounting estimates and related disclosures made by management.
- Conclude on the appropriateness of management's use of the going concern basis of accounting and, based on the audit evidence obtained, whether a material uncertainty exists related to events or conditions that may cast significant doubt on the Group's ability to continue as a going concern. If we conclude that a material uncertainty exists, we are required to draw attention in our auditor's report to the related disclosures in the financial statements or, if such disclosures are inadequate, to modify our opinion. Our conclusions are based on the audit evidence obtained up to the date of our auditor's report. However, future events or conditions may cause the Group to cease to continue as a going concern.
- Evaluate the overall presentation, structure and content of the financial statements, including the disclosures, and whether the financial statements represent the underlying transactions and events in a manner that achieves fair presentation.
- Obtain sufficient appropriate audit evidence regarding the financial information of the entities or business activities within the Group to express an opinion on the consolidated financial statements. We are responsible for the direction, supervision and performance of the group audit. We remain solely responsible for our audit opinion.

We communicate with the directors regarding, among other matters, the planned scope and timing of the audit and significant audit findings, including any significant deficiencies in internal control that we identify during our audit.

We also provide the directors with a statement that we have complied with relevant ethical requirements regarding independence, and to communicate with them all relationships and other matters that may reasonably be thought to bear on our independence, and where applicable, actions taken to eliminate threats or safeguards applied.

From the matters communicated with the directors, we determine those matters that were of most significance in the audit of the financial statements of the current period and are therefore the key audit matters. We describe these matters in our auditor's report unless law or regulation precludes public disclosure about the matter or when, in extremely rare circumstances, we determine that a matter should not be communicated in our report because the adverse consequences of doing so would reasonably be expected to outweigh the public interest benefits of such communication.

ANNUAL REPORT 2023 META HEALTH LIMITED 55

To the members of Meta Health Limited

Report on Other Legal and Regulatory Requirements

In our opinion, except for the possible effects of the matters described in the Basis for Qualified Opinion section of our report, the accounting and other records required by the Act to be kept by the Company and by those subsidiary corporations incorporated in Singapore of which we are the auditors have been properly kept in accordance with the provisions of the Act.

The engagement partner on the audit resulting in this independent auditor's report is Ling Guo Leng.

Foo Kon Tan LLP Public Accountants and Chartered Accountants

Singapore, 13 April 2024

STATEMENTS OF FINANCIAL POSITION

As at 31 December 2023

		31 December	The Group 31 December	1 January	31 December	The Company 31 December	1 January
	Note	2023 \$	2022 \$	2022 \$	2023 \$	2022 \$	2022
	Note	4	(Restated)	(Restated)	₩	(Restated)	(Restated)
ASSETS							
Non-Current Assets							
Property, plant and equipment	3	65,516	2,483,416	4,190,269	57,200	66,586	54,584
Right-of-use assets	4	29,853	4,119,321	5,773,840	29,853	5,026	65,339
Other investments	5	18,407	405,480	2,024,850	-	-	-
Subsidiaries	6	-	-	-	2,980,280	10,261,266	17,839,545
Goodwill	7	-	-	-	-	-	_
Deferred tax assets	8		64,200	171,812		- 40.772.070	47050 460
		113,776	7,072,417	12,160,771	3,067,333	10,332,878	17,959,468
Current Assets							
Inventories	9	14,213	3,325,168	4,189,972	-	-	-
Trade and other receivables	10	1,169,451	8,175,899	12,834,498	2,014,030	2,989,445	8,630,545
Prepayments	11	62,886	433,125	561,969	61,533	61,694	126,804
Cash and bank balances	12	3,366,401	3,218,224	10,270,271	1,214,927	530,351	3,670,303
		4,612,951	15,152,416	27,856,710	3,290,490	3,581,490	12,427,652
Assets of disposal group	47	7 2 47 550					
classified as held-for-sale	13	3,247,558	45 452 447	27.057.710	7 200 400	7 504 400	42.427.652
Total assets		7,860,509	15,152,416	27,856,710	3,290,490	3,581,490	12,427,652
Total assets		7,974,285	22,224,833	40,017,481	6,357,823	13,914,368	30,387,120
EQUITY AND LIABILITIES							
Capital and Reserves							00.470.470
Share capital	14	31,663,050	29,174,587	28,632,172	31,663,050	29,174,587	28,632,172
Reserves	15	(32,160,355)	(24,111,565)	(12,644,356)	(36,456,520)	(26,123,006)	(13,039,353)
Total equity attributable to		(407.705)	F 077 022	15 007017	(4 707 470)	7 051 501	15 502 010
owners of the Company		(497,305)	5,063,022	15,987,816	(4,793,470) -	3,051,581	15,592,819
Non-controlling interest		4,000	(62,294)	67,005 16,054,821		3,051,581	15 502 910
Total equity		(493,305)	5,000,728	10,034,021	(4,793,470)	3,031,361	15,592,819
Non-Current Liabilities							
Borrowings	16	1,521,064	2,164,629	2,869,670	646,236	1,731,205	2,869,670
Lease liabilities	17	_ _	1,369,307	2,566,417	-	-	58,235
		1,521,064	3,533,936	5,436,087	646,236	1,731,205	2,927,905
Current Liabilities							
Borrowings	16	2,408,223	3,695,624	2,731,619	1,986,391	2,135,363	939,200
Lease liabilities	17	30,368	1,060,798	1,451,394	30,368	63,646	403,894
Trade and other payables	18	1,599,842	8,682,115	13,942,450	8,488,298	6,929,748	10,336,740
Provisions	19	-	123,303	126,844	-	-	-
Contract liabilities	20	-	123,694	238,861	-	2,825	186,562
Current tax payable		4,635	4,635	35,405	_	_	
		4,043,068	13,690,169	18,526,573	10,505,057	9,131,582	11,866,396
Liabilities of disposal group							
classified as held-for-sale	13	2,903,458	_			_	
		6,946,526	13,690,169	18,526,573	10,505,057	9,131,582	11,866,396
Total liabilities		8,467,590	17,224,105	23,962,660	11,151,293	10,862,787	14,794,301
Total equity and liabilities		7,974,285	22,224,833	40,017,481	6,357,823	13,914,368	30,387,120

CONSOLIDATED STATEMENT OF PROFIT OR LOSS AND OTHER COMPREHENSIVE INCOME

For the financial year ended 31 December 2023

	Note	2023 \$	2022 \$
			(Restated)
Continuing angustions			
Continuing operations	21	4 6 1 7 7 0 4	11 707740
Revenue	21 22	4,613,394	11,387,340
Other income Raw materials and consumables used	22	88,755	175,323
Changes in inventories of finished goods		(3,822,291)	(9,528,371)
Employee benefits expense	23	34,384 (2,678,853)	(2,895)
		• • • •	(3,982,547)
Depreciation of property, plant and equipment	3	(27,811)	(38,226)
Depreciation of right-of-use assets	4	(47,235)	(204,724)
Impairment of goodwill	7	(98,068)	- (((0 1 5 0)
Expected credit losses on trade and other receivables	10	(115,765)	(648,150)
Other gains and losses	24	(131,752)	(924,621)
Finance costs	25	(294,717)	(271,747)
Other operating expenses	70	(850,409)	(1,933,752)
Losses from irregularities concerning a subsidiary	39		(1,400,443)
Loss before taxation	2.7	(3,330,368)	(7,372,813)
Tax expense	27		
Loss from continuing operations for the year		(3,330,368)	(7,372,813)
Loss from discontinued operations for the year	28	(5,011,466)	(1,337,583)
Loss for the year	26	(8,341,834)	(8,710,396)
Other comprehensive income:			
Items that may be reclassified subsequently to profit or loss			
Currency translation differences - Foreign operations		(400,309)	(493,067)
Currency translation differences - Reclassified to profit or loss on disposal of subsidiaries	6(d)	1,146,720	-
Items that will not be reclassified subsequently to profit or loss			
Change in fair value of equity investments at fair value through other comprehensive income	5	(387,073)	(2,069,850)
Other comprehensive loss for the year, net of tax	-	359,338	(2,562,917)
Total comprehensive loss for the year		(7,982,496)	(11,273,313)
Loss attributable to:	•		
Owners of the Company			
Continuing operations		(3,396,662)	(7,318,562)
Discontinued operations		(5,011,466)	(1,337,583)
	-	(8,408,128)	(8,656,145)
Non-controlling interest		·	
Continuing operations	-	66,294	(54,251)
		(8,341,834)	(8,710,396)

CONSOLIDATED STATEMENT OF PROFIT OR LOSS AND OTHER COMPREHENSIVE INCOME

For the financial year ended 31 December 2023

	Note	2023 \$	2022 \$
	Note	•	(Restated)
Total comprehensive loss attributable to:			
Owners of the Company			
Continuing operations		(3,832,418)	(9,536,420)
Discontinued operations	_	(4,216,372)	(1,682,642)
		(8,048,790)	(11,219,062)
Non-controlling interest			
Continuing operations	_	66,294	(54,251)
		(7,982,496)	(11,273,313)
Loss per share attributable to owners of the Company (Singapore cent)			
Continuing and discontinued operations			
- Basic	29	(1.31)	(1.56)
- Diluted	29	(1.31)	(1.56)
Continuing operations			
- Basic	29	(0.53)	(1.32)
- Diluted	29	(0.53)	(1.32)
Discontinued operations			
- Basic	29	(0.78)	(0.24)
- Diluted	29	(0.78)	(0.24)

CONSOLIDATED STATEMENT OF CHANGES IN EQUITY

For the financial year ended 31 December 2023

	Share	Share option	Fair value	Foreign currency translation	Statutory	Other	Accumulated	Total equity attributable to owners of	Non- controlling	
	capital \$	reserve	reserve	reserve	reserve	reserve	losses \$	the Company	interest \$	Total \$
At 1 January 2022, as previously	•	•	,	•	•		•	•	•	•
reported	28,652,172	520,545	I	(872,086)	556,124	I	(15,082,016)	15,805,759	67,005	15,8/0,/44
Prior year adjustment (Note 40)	ı	ı	ı	ı	ı	ı	184,077	184,077	ı	184,077
At 1 January 2022, as restated	28,632,172	520,545	1	(823,086)	556,124	I	(12,897,939)	15,987,816	67,005	16,054,821
Loss for the year, as restated	I	I	I	I	I	I	(8,656,145)	(8,656,145)	(54,251)	(8,710,396)
Other comprehensive loss for the year										
- Currency translation differences	ı	I	ı	(493,067)	ı	I	ı	(493,067)	ı	(493,067)
- Fair value through other comprehensive income	1	1	(2,069,850)	ı	I	I	1	(2,069,850)	1	(2,069,850)
Total comprehensive loss for the	1	ı	(2,069,850)	(493,067)	I	1	(8,656,145)	(11,219,062)	(54,251)	(11,273,313)
Contributions by and distributions to owners										
- Share-based payment transactions (Note 30)	I	627,085	ı	I	I	I	I	627,085	I	627,085
- Issuance of shares (Note 14)	542,415	I	I	ı	I	ı	I	542,415	ı	542,415
- Expiry/Forfeiture of share options	I	(79,861)	ı	ı	I	ı	79,861	ı	ı	I
- Change in interest in a subsidiary (Note 6(b))	ı	ı	ı	I	I	(884,952)	1	(884,952)	(75,048)	(960,000)
Transactions with owners in their capacity as owners	542,415	547,224	ı	1	1	(884,952)	79,861	284,548	(75,048)	209,500
Transfer to statutory reserve	ı	1	I	ı	9,720	ı	1	9,720	1	9,720
Balance at 31 December 2022	29,174,587	1,067,769	(2,069,850)	(1,316,153)	565,844	(884,952)	(21,474,223)	5,063,022	(62,294)	5,000,728

The annexed notes form an integral part of and should be read in conjunction with these financial statements.

CONSOLIDATED STATEMENT OF CHANGES IN EQUITY

For the financial year ended 31 December 2023

		Share		Foreign currency				Total equity attributable to	Non-	
	Share capital	option reserve	Fair value reserve	translation reserve	Statutory reserve	Other reserve	Accumulated losses	owners of the Company	controlling interest	Total
	∨	∨	•	⇔	•	↔	•	₩.	₩	↔
At 1 January 2023	29,174,587	1,067,769	29,174,587 1,067,769 (2,069,850) (1,316,153)	(1,316,153)	565,844	(884,952)	(884,952) (21,474,223)	5,063,022	(62,294)	5,000,728
Loss for the year	ı	ı	1	ı	I	ı	(8,408,128)	(8,408,128)	66,294	(8,341,834)
Other comprehensive loss for the year										
- Currency translation differences	1	1	1	746,411	ı	1	ı	746,411	ı	746,411
- Fair value through other comprehensive income	1	1	(387,073)	1	1	1	1	(387,073)	ı	(387,073)
Total comprehensive loss for the year	1	1	(387,073)	746,411	ı	ı	(8,408,128)	(8,048,790)	66,294	(7,982,496)
Contributions by and distributions to owners										
- Issuance of shares (Note 14)	2,488,463	1	ı	1	ı	1	ı	2,488,463	ı	2,488,463
- Expiry/Forfeiture of share options	1	(419,930)	1	1	1	1	419,930	1	1	1

ransactions with owners in their										
capacity as owners	2,488,463 (419,93)	(419,930)	1	1	1	1	419,930	2,488,463	1	2,488,463
Balance at 31 December 2023	31,663,050 647,839	647,839	(2,456,923)	(569,742)	565,844	(884,952)	(884,952) (29,462,421)	(497,305)	4,000	(493,305)

The annexed notes form an integral part of and should be read in conjunction with these financial statements.

For the financial year ended 31 December 2023

Same Same			2023	2022
Cash Flows from Operating Activities (4,386,330,568) (7,377,813) Loss before taxation from continuing operations (8,330,568) (7,377,813) Loss before taxation from discontinued operations (8,316,669) (8,610,078) Loss before taxation from discontinued operations (8,316,669) (8,610,078) Adjustments for: Berecitation of property, plant and equipment 3,26 660,550 1,217,532 Deprecitation of right-of-use assets 4,26 870,812 1,409,487 Loss/(Gailn) on disposal of property, plant and equipment 24 372,768 (62,409) Loss/(Gailn) on disposal of property, plant and equipment 24 38,009 (7,765) Loss on disposal of subsidiaries 6(d),21 1,372,466 -6 Loss on disposal of subsidiaries 6(d),21 1,372,466 -6 Loss on disposal of subsidiaries 6(d),21 1,372,466 -6 Loss on disposal of subsidiaries 6(d),24 1,372,466 -6 Loss on disposal of subsidiaries 1,26 4,304,76 1,42 Loss on disposal of subsidiaries 1,26 3,34,342		Note		
Cash Flows from Operating Activities 3,330,368 (7,372,813) Loss before taxaction from continuing operations (3,330,368) (7,372,813) Loss before taxaction from discontinued operations (4,986,301) (1,237,265) Loss before taxaction from discontinued operations (8,1669) (8,172,812) Adjustments for: Very Capture of Captur			•	
Loss before taxation from continuing operations (3,33,368) (7,372,813) Loss before taxation from discontinued operations (4,986,301) (1,237,265) Loss before taxation from discontinued operations (8,316,669) (8,175,275) Adjustments for: Temperication of property, plant and equipment 3,26 660,550 1,217,552 Depreciation of right-of-use assets 24 370,268 (162,409) Loss/(Gain) on disposal of property, plant and equipment 24 350,609 (2,765) Loss/(Gain) on disposal of right-of-use assets 60,24 350,609 (2,765) Loss on disposal of subsidiaries 60,24 1,372,466 — Loss on disposal of subsidiaries 60,24 1,372,461 — Loss on disposal of subsidiaries 60,24 13,745 120,496				,
Loss before taxation from discontinued operations (4,986,301) (2,37,265) Loss before taxation (8,10,078) (8,610,078) Adjustments for 1 660,550 1,217,532 Depreciation of property, plant and equipment 3,26 660,550 1,217,532 Depreciation of property, plant and equipment 23 -627,085 Loss/(Gain) on disposal of property, plant and equipment 24 372,768 -627,085 Loss of disposal of subsidiaries 660,12 372,768 -627,085 Loss on disposal of subsidiaries 660,12 372,686 -627,085 Loss on oridoposal of subsidiaries 660,12 372,686 -627,085 Loss on oridoposal of subsidiaries 660,12 372,686 -627,085 Loss on re-measurement of disposal group classified as held-for-sale 13,2 208,086 -62 Impairment of goodwill 7,2 98,068 -62 Impairment of property, plant and equipment 3,2 32,745 120,496 Write-down of inventories made/(reversed) 24 33,910 19,049 Mitte-down of invento	· · · · · · · · · · · · · · · · · · ·			
Comment				
Adjustments for:		_		
Depreciation of property, plant and equipment 3,26 660,550 1,217,532 Depreciation of right-of-use assets 4,26 870,812 1,409,487 Share-based payment transactions 23 - 627,085 Loss/(Gain) on disposal of property, plant and equipment 24 372,768 (162,049) Loss (Gain) on disposal of right-of-use assets 24 25,603 - Loss on disposal of subsidiaries 6(d), 24 13,72,466 - Loss on disposal of subsidiaries 6(d), 24 13,72,466 - Loss on re-measurement of disposal group classified as held-for-sale 13,26 2,108,176 - Impairment of property, plant and equipment 3,24 32,745 120,496 Impairment of property, plant and equipment 3,24 33,745 120,496 Write-down of inventories made/(reversed) 24 13,910 (11,248) Expected credit Losses on trade and other receivables 26 373,452 759,756 Bad debts write-off 24 35,299 960,426 Interest expense on lease liabilities 25 318,131 <td>Loss before taxation</td> <td></td> <td>(8,316,669)</td> <td>(8,610,078)</td>	Loss before taxation		(8,316,669)	(8,610,078)
Depreciation of right-of-use assets 4,26 870,812 1,409,487 Share-based payment transactions 23 — 627,085 Loss/(Gain) on disposal of property, plant and equipment 24 372,768 (162,409) Loss/(Gain) on disposal of right-of-use assets 24 58,609 (2,765) Property, plant equipment write-off 24 25,603 — Loss on disposal of subsidiaries 6(d), 24 1,372,466 — Loss on re-measurement of disposal group classified as held-for-sale 13, 26 2,008,176 — Impairment of goodwill 7, 26 98,068 — Impairment of groperty, plant and equipment 3,24 33,745 120,496 Write-down of inventories made/(reversed) 24 13,910 (11,248) Expected credit losses on trade and other receivables 26 373,452 759,756 Bad debts write-off 24 58,299 960,426 Interest expense on lease liabilities 25 318,131 313,650 Interest expense on lease liabilities 518,00 87,952 2115,347 </td <td>•</td> <td></td> <td></td> <td></td>	•			
Share-based payment transactions 23 — 627,085 Loss/(Gain) on disposal of property, plant and equipment 24 372,768 (162,409) Loss/(Gain) on disposal of property, plant and equipment write-off 24 25,603 — Loss on disposal of subsidiaries 6(d), 24 1,372,466 — Loss on disposal of subsidiaries 6(d), 24 1,372,466 — Impairment of goodwill 7,26 98,088 — Impairment of property, plant and equipment 3,24 32,745 120,496 Write-down of inventories made/(reversed) 24 13,910 (11,248) Write-down of inventories made/(reversed) 24 13,910 (11,248) Expected credit losses on trade and other receivables 26 373,452 759,756 Bad debts write-off 24 58,299 960,426 Interest expense on borrowings 25 318,131 313,650 Interest expense on borrowings 25 75,827 215,344 Interest expense on lease liabilities 25 75,827 2715,347 Chan				
Loss/(Gain) on disposal of property, plant and equipment 24 \$8,609 (2,765) Property, plant equipment write-off 24 \$8,609 (2,765) Loss on disposal of subsidiaries (6d), 24 1,372,466 - Loss on disposal of subsidiaries 13,60 2,108,176 - Loss on re-measurement of disposal group classified as held-for-sale 13,60 2,108,176 - Impairment of goodwill 7,26 98,068 - Impairment of property, plant and equipment 3,24 32,745 120,496 Write-down of inventories made/(reversed) 24 13,910 (11,248) Expected credit losses on trade and other receivables 26 373,452 759,756 Bad debts write-off 24 58,299 960,426 Interest expense on borrowings 25 318,131 313,650 Interest expense on lease liabilities 25 75,827 215,344 Interest income 22 (5,384) 33,869 Operating loss before working capital changes 1,182,637 (3,196,590) Changes in trade and	Depreciation of right-of-use assets	4, 26	870,812	1,409,487
Loss/(Gain) on disposal of right-of-use assetts 24 58,609 (2,765) Property, plant equipment write-off 24 25,603 - Loss on disposal of subsidiaries 6(d), 24 1,372,466 - Loss on re-measurement of disposal group classified as held-for-sale 13, 26 2,108,176 - Impairment of goodwill 7, 26 98,068 - Impairment of property, plant and equipment 3, 24 32,745 120,496 Write-down of inventories made/(reversed) 24 13,910 (11,248) Expected credit Losses on trade and other receivables 26 373,452 755,756 Bad debts write-off 24 13,910 (11,248) Interest expense on borrowings 25 318,131 313,650 Interest expense on lease liabilities 25 75,827 215,347 Interest expense on lease liabilities 25 75,827 215,347 Interest expense on lease liabilities 515,704 876,052 Changes in inventories 515,704 876,052 Changes in inventories 370,239	Share-based payment transactions	23	-	627,085
Property, plant equipment write-off 24 25,603 — Property, control of control contr	Loss/(Gain) on disposal of property, plant and equipment	24	372,768	(162,409)
Loss on disposal of subsidiaries 6(d), 24 1,372,466 - Loss on re-measurement of disposal group classified as held-for-sale 13,26 2,108,176 - Impairment of goodwill 7,26 98,068 - Impairment of property, plant and equipment 3,24 32,745 120,496 Write-down of inventories made/(reversed) 24 131,910 (11,248) Expected credit losses on trade and other receivables 26 373,452 759,756 Bad debts write-off 24 58,299 960,426 Interest expense on borrowings 25 318,131 313,650 Interest expense on lease liabilities 25 75,827 215,347 Interest income 22 (5,384) (33,869) Operating loss before working capital changes 1,482,637 (3,196,590) Changes in trade and other receivables 98,959 2,749,510 Changes in trade and other receivables (1,387,403) (2,659,184) Changes in trade and other payables (1,387,403) (2,659,184) Changes in repayments (2,236,471) (Loss/(Gain) on disposal of right-of-use assets	24	58,609	(2,765)
Loss on re-measurement of disposal group classified as held-for-sale 13, 26 2,108,176 - Impairment of goodwill 7, 26 98,068 - Impairment of property, plant and equipment 3, 24 32,745 120,496 Writer-down of inventories made/(reversed) 24 13,910 (11,248) Expected credit losses on trade and other receivables 26 373,452 759,756 Bad debts write-off 24 58,299 960,426 Interest expense on borrowings 25 318,131 313,650 Interest expense on lease liabilities 25 75,827 215,347 Interest income 22 (5,384) (33,869) Operating loss before working capital changes (1,882,637) (3,196,590) Changes in inventories 98,959 2,749,510 Changes in trade and other receivables 98,959 2,749,510 Changes in trade and other payables (1,387,403) (2,659,184) Changes in contract liabilities (2,236,471) (2,216,535) Income taxes paid (2,236,471) (2,216,535)	Property, plant equipment write-off	24	25,603	_
Impairment of goodwill 7,26 98,068 - Impairment of property, plant and equipment 3,24 32,745 120,496 Write-down of inventories made/(reversed) 24 13,910 (11,248) Expected credit losses on trade and other receivables 26 373,452 759,756 Bad debts write-off 24 58,299 960,426 Interest expense on borrowings 25 318,131 313,650 Interest expense on lease liabilities 25 75,827 215,347 Interest income 22 (5,384) 633,869 Operating loss before working capital changes (1,882,637) (3196,590) Changes in inventories 515,704 876,052 Changes in trade and other receivables 98,959 2,749,510 Changes in trade and other payables (1,387,403) (2,659,184) Changes in contract liabilities 48,667 (115,167) Cash used in operating activities (2,236,471) (2,216,535) Net cash used in operating Activities - - (30,770) Acquisition of unquoted	Loss on disposal of subsidiaries	6(d), 24	1,372,466	_
Impairment of property, plant and equipment 3,24 32,745 120,496 Write-down of inventories made/(reversed) 24 13,910 (11,248) Expected credit losses on trade and other receivables 26 373,452 759,756 Bad debts write-off 24 58,299 960,426 Interest expense on borrowings 25 318,131 313,650 Interest expense on lease liabilities 25 75,827 215,347 Interest income 22 (5,384) (33,869) Operating loss before working capital changes (1,882,637) (3,196,590) Changes in inventories 515,704 876,052 Changes in trade and other receivables 98,959 2,749,510 Changes in trade and other payables (1,387,403) (2,659,184) Changes in contract liabilities (1,387,403) (2,659,184) Changes in operations (1,387,403) (2,659,184) Changes in operations (2,236,471) (2,216,535) Income taxes paid (2,236,471) (2,216,535) Net cash used in operating activities (2,236	Loss on re-measurement of disposal group classified as held-for-sale	13, 26	2,108,176	_
Write-down of inventories made/(reversed) 24 13,910 (11,248) Expected credit losses on trade and other receivables 26 373,452 759,756 Bad debts write-off 24 58,299 960,426 Interest expense on borrowings 25 318,131 313,650 Interest expense on lease liabilities 25 75,827 215,347 Interest income 22 (5,384) (33,869) Operating loss before working capital changes (1,882,637) (3,96,590) Changes in inventories 515,704 876,052 Changes in trade and other receivables 98,959 2,749,510 Changes in trade and other payables (1,387,403) (2,669,184) Changes in contract liabilities 48,667 (115,167) Cash used in operations (2,236,471) (2,216,535) Income taxes paid - - (30,770) Net cash used in operating activities - - (200,000) Contingent consideration paid - - (2,622,277) Acquisition of unquoted equity investment <	Impairment of goodwill	7, 26	98,068	_
Expected credit losses on trade and other receivables 26 373,452 759,756 Bad debts write-off 24 58,299 960,426 Interest expense on borrowings 25 318,131 313,650 Interest expense on lease liabilities 25 75,827 215,347 Interest income 22 (5,384) (33,869) Operating loss before working capital changes (1,882,637) (3,196,590) Changes in inventories 515,704 876,052 Changes in trade and other receivables 98,959 2,749,510 Changes in trade and other payables (1,387,403) (2,659,184) Changes in contract liabilities 48,667 (115,167) Cash used in operations (2,236,471) (2,216,535) Income taxes paid - - (30,770) Net cash used in operating activities - - (30,770) Net cash used in operating Activities - - (2,022,277) Acquisition of unquoted equity investment - - (2,022,277) Acquisition of a subsidiary, net of cash acquired </td <td>Impairment of property, plant and equipment</td> <td>3, 24</td> <td>32,745</td> <td>120,496</td>	Impairment of property, plant and equipment	3, 24	32,745	120,496
Bad debts write-off 24 58,299 960,426 Interest expense on borrowings 25 318,131 313,650 Interest expense on lease liabilities 25 75,827 215,347 Interest income 22 (5,384) (33,869) Operating loss before working capital changes (1,882,637) (3,196,590) Changes in inventories 515,704 876,052 Changes in trade and other receivables 98,959 2,749,510 Changes in prepayments 370,239 128,844 Changes in contract liabilities 48,667 (115,167) Cash used in operations (2,336,471) (2,216,535) Income taxes paid 7 (30,770) Net cash used in operating activities 2 (2,364,71) (2,247,305) Cash Flows from Investing Activities 5 7 (200,000) Contingent consideration paid 7 (200,000) Contingent consideration paid 6 (59,000) - Net proceeds from disposal of subsidiaries 6(d) 4,531,192 - <t< td=""><td>Write-down of inventories made/(reversed)</td><td>24</td><td>13,910</td><td>(11,248)</td></t<>	Write-down of inventories made/(reversed)	24	13,910	(11,248)
Interest expense on borrowings 25 318,131 313,650 Interest expense on lease liabilities 25 75,827 215,347 Interest income 22 (5,384) (33,869) Operating loss before working capital changes (1,882,637) (3,196,590) Changes in inventories 515,704 876,052 Changes in trade and other receivables 98,959 2,749,510 Changes in prepayments 370,239 128,844 Changes in contract liabilities 48,667 (115,167) Cash used in operations (2,236,471) (2,216,535) Income taxes paid 2 2,36,471) (2,247,305) Net cash used in operating activities 3 2,236,471) (2,247,305) Cash Flows from Investing Activities 5 2 2,236,471) (2,247,305) Acquisition of unquoted equity investment 5 2 (2,622,277) Acquisition of a subsidiary, net of cash acquired 6() (59,000) - Net proceeds from disposal of subsidiaries 6() (59,000) - Proceeds f	Expected credit losses on trade and other receivables	26	373,452	759,756
Interest expense on lease liabilities 25 75,827 215,347 Interest income 22 (5,384) (33,869) Operating loss before working capital changes (1,882,637) (3,196,590) Changes in inventories 515,704 876,052 Changes in trade and other receivables 98,959 2,749,510 Changes in prepayments 370,239 128,844 Changes in trade and other payables (1,387,403) (2,659,184) Changes in contract liabilities 48,667 (115,167) Cash used in operations (2,236,471) (2,216,535) Income taxes paid - (30,770) Net cash used in operating activities - (2,236,471) (2,247,305) Cash Flows from Investing Activities - (2,00,000) Cash Flows from Investing Activities - (200,000) Contingent consideration paid - (2,022,277) Acquisition of a subsidiary, net of cash acquired 6(c) (59,000) - Net proceeds from disposal of subsidiaries 6(d) 4,531,192 - Pro	Bad debts write-off	24	58,299	960,426
Interest income 22 (5,384) (33,869) Operating loss before working capital changes (1,882,637) (3,196,590) Changes in inventories 515,704 876,052 Changes in trade and other receivables 98,959 2,749,510 Changes in prepayments 370,239 128,844 Changes in trade and other payables (1,387,403) (2,659,184) Changes in contract liabilities 48,667 (115,167) Cash used in operations (2,236,471) (2,216,535) Income taxes paid 7 (30,770) Net cash used in operating activities 2 2,34,471 (2,247,305) Cash Flows from Investing Activities 3 2 2 2 2 2 2 2 2 2 2 2 2 2 2 2 2 3 3 7 2 2 2 1 3 3 9 2 2 4 6 2 2 3 9 2 2 2 2 2	Interest expense on borrowings	25	318,131	313,650
Operating loss before working capital changes (1,882,637) (3,196,590) Changes in inventories 515,704 876,052 Changes in trade and other receivables 98,959 2,749,510 Changes in prepayments 370,239 128,844 Changes in trade and other payables (1,387,403) (2,659,184) Changes in contract liabilities 48,667 (115,167) Cash used in operations (2,236,471) (2,216,535) Income taxes paid - (30,770) Net cash used in operating activities - (30,770) Net cash used in operating activities - (2,236,471) (2,247,305) Contingent consideration paid - (200,000) - Contingent consideration paid - (2,622,277) Acquisition of a subsidiary, net of cash acquired 6(c) (59,000) - Net proceeds from disposal of subsidiaries 6(d) 4,531,192 - Proceeds from disposal of property, plant and equipment 632,110 1,030,727 Purchase of property, plant and equipment (414,202) (494,148)	Interest expense on lease liabilities	25	75,827	215,347
Changes in inventories 515,704 876,052 Changes in trade and other receivables 98,959 2,749,510 Changes in prepayments 370,239 128,844 Changes in trade and other payables (1,387,403) (2,659,184) Changes in contract liabilities 48,667 (115,167) Cash used in operations (2,236,471) (2,216,535) Income taxes paid - (30,770) Net cash used in operating activities (2,236,471) (2,247,305) Cash Flows from Investing Activities - (200,000) Contingent consideration paid - (2,622,277) Acquisition of unquoted equity investment - (2,622,277) Acquisition of a subsidiary, net of cash acquired 6(c) (59,000) - Net proceeds from disposal of subsidiaries 6(d) 4,531,192 - Proceeds from disposal of property, plant and equipment 632,110 1,030,727 Purchase of property, plant and equipment (414,202) (494,148) Interest received 5,384 33,869	Interest income	22	(5,384)	(33,869)
Changes in trade and other receivables 98,959 2,749,510 Changes in prepayments 370,239 128,844 Changes in trade and other payables (1,387,403) (2,659,184) Changes in contract liabilities 48,667 (115,167) Cash used in operations (2,236,471) (2,216,535) Income taxes paid - (30,770) Net cash used in operating activities (2,236,471) (2,247,305) Cash Flows from Investing Activities - (200,000) Contingent consideration paid - (2,622,277) Acquisition of a subsidiary, net of cash acquired 6(c) (59,000) - Net proceeds from disposal of subsidiaries 6(d) 4,531,192 - Proceeds from disposal of property, plant and equipment 632,110 1,030,727 Purchase of property, plant and equipment (414,202) (494,148) Interest received 5,384 33,869	Operating loss before working capital changes	_	(1,882,637)	(3,196,590)
Changes in prepayments 370,239 128,844 Changes in trade and other payables (1,387,403) (2,659,184) Changes in contract liabilities 48,667 (115,167) Cash used in operations (2,236,471) (2,216,535) Income taxes paid - (30,770) Net cash used in operating activities (2,236,471) (2,247,305) Cash Flows from Investing Activities - (200,000) Contingent consideration paid - (2,622,277) Acquisition of a subsidiary, net of cash acquired 6(c) (59,000) - Net proceeds from disposal of subsidiaries 6(d) 4,531,192 - Proceeds from disposal of property, plant and equipment 632,110 1,030,727 Purchase of property, plant and equipment (414,202) (494,148) Interest received 5,384 33,869	Changes in inventories		515,704	876,052
Changes in trade and other payables (1,387,403) (2,659,184) Changes in contract liabilities 48,667 (115,167) Cash used in operations (2,236,471) (2,216,535) Income taxes paid - (30,770) Net cash used in operating activities (2,236,471) (2,247,305) Cash Flows from Investing Activities - (200,000) Acquisition of unquoted equity investment - (200,000) Contingent consideration paid - (2,622,277) Acquisition of a subsidiary, net of cash acquired 6(c) (59,000) - Net proceeds from disposal of subsidiaries 6(d) 4,531,192 - Proceeds from disposal of property, plant and equipment 632,110 1,030,727 Purchase of property, plant and equipment (414,202) (494,148) Interest received 5,384 33,869	Changes in trade and other receivables		98,959	2,749,510
Changes in contract liabilities 48,667 (115,167) Cash used in operations (2,236,471) (2,216,535) Income taxes paid - (30,770) Net cash used in operating activities (2,236,471) (2,247,305) Cash Flows from Investing Activities - (200,000) Acquisition of unquoted equity investment - (200,000) Contingent consideration paid - (2,622,277) Acquisition of a subsidiary, net of cash acquired 6(c) (59,000) - Net proceeds from disposal of subsidiaries 6(d) 4,531,192 - Proceeds from disposal of property, plant and equipment 632,110 1,030,727 Purchase of property, plant and equipment (414,202) (494,148) Interest received 5,384 33,869	Changes in prepayments		370,239	128,844
Cash used in operations(2,236,471)(2,216,535)Income taxes paid-(30,770)Net cash used in operating activities(2,236,471)(2,247,305)Cash Flows from Investing Activities-(200,000)Acquisition of unquoted equity investment-(200,000)Contingent consideration paid-(2,622,277)Acquisition of a subsidiary, net of cash acquired6(c)(59,000)-Net proceeds from disposal of subsidiaries6(d)4,531,192-Proceeds from disposal of property, plant and equipment632,1101,030,727Purchase of property, plant and equipment(414,202)(494,148)Interest received5,38433,869	Changes in trade and other payables		(1,387,403)	(2,659,184)
Cash used in operations(2,236,471)(2,216,535)Income taxes paid-(30,770)Net cash used in operating activities(2,236,471)(2,247,305)Cash Flows from Investing Activities-(200,000)Acquisition of unquoted equity investment-(200,000)Contingent consideration paid-(2,622,277)Acquisition of a subsidiary, net of cash acquired6(c)(59,000)-Net proceeds from disposal of subsidiaries6(d)4,531,192-Proceeds from disposal of property, plant and equipment632,1101,030,727Purchase of property, plant and equipment(414,202)(494,148)Interest received5,38433,869	Changes in contract liabilities		48,667	(115,167)
Net cash used in operating activities(2,236,471)(2,247,305)Cash Flows from Investing Activities-(200,000)Acquisition of unquoted equity investment-(2,622,277)Contingent consideration paid-(2,622,277)Acquisition of a subsidiary, net of cash acquired6(c)(59,000)-Net proceeds from disposal of subsidiaries6(d)4,531,192-Proceeds from disposal of property, plant and equipment632,1101,030,727Purchase of property, plant and equipment(414,202)(494,148)Interest received5,38433,869	Cash used in operations	_	(2,236,471)	(2,216,535)
Cash Flows from Investing Activities Acquisition of unquoted equity investment Contingent consideration paid Acquisition of a subsidiary, net of cash acquired Net proceeds from disposal of subsidiaries Proceeds from disposal of property, plant and equipment Purchase of property, plant and equipment Interest received C200,000) - (2,622,277) 6(c) (59,000) - (59,000) - (6d) 4,531,192 - (414,202) (494,148) 1,030,727 (414,202) (494,148)	Income taxes paid		_	(30,770)
Acquisition of unquoted equity investment Contingent consideration paid Acquisition of a subsidiary, net of cash acquired Net proceeds from disposal of subsidiaries Proceeds from disposal of property, plant and equipment Purchase of property, plant and equipment Interest received Acquisition of unquoted equity investment 6(c) (59,000) - (59,000) - (59,000) - (59,000) - (4531,192 - (414,202) (494,148) - (414,202) (494,148)	Net cash used in operating activities	-	(2,236,471)	(2,247,305)
Contingent consideration paid - (2,622,277) Acquisition of a subsidiary, net of cash acquired 6(c) (59,000) - Net proceeds from disposal of subsidiaries 6(d) 4,531,192 - Proceeds from disposal of property, plant and equipment 632,110 1,030,727 Purchase of property, plant and equipment (414,202) (494,148) Interest received 5,384 33,869	Cash Flows from Investing Activities			
Acquisition of a subsidiary, net of cash acquired 6(c) (59,000) – Net proceeds from disposal of subsidiaries 6(d) 4,531,192 – Proceeds from disposal of property, plant and equipment 632,110 1,030,727 Purchase of property, plant and equipment (414,202) (494,148) Interest received 5,384 33,869	Acquisition of unquoted equity investment		_	(200,000)
Net proceeds from disposal of subsidiaries 6(d) 4,531,192 – Proceeds from disposal of property, plant and equipment 632,110 1,030,727 Purchase of property, plant and equipment (414,202) (494,148) Interest received 5,384 33,869	Contingent consideration paid		_	(2,622,277)
Net proceeds from disposal of subsidiaries6(d)4,531,192-Proceeds from disposal of property, plant and equipment632,1101,030,727Purchase of property, plant and equipment(414,202)(494,148)Interest received5,38433,869	Acquisition of a subsidiary, net of cash acquired	6(c)	(59,000)	_
Proceeds from disposal of property, plant and equipment 632,110 1,030,727 Purchase of property, plant and equipment (414,202) (494,148) Interest received 5,384 33,869	Net proceeds from disposal of subsidiaries	6(d)	4,531,192	_
Purchase of property, plant and equipment (414,202) (494,148) Interest received 5,384 33,869	Proceeds from disposal of property, plant and equipment		632,110	1,030,727
Interest received 5,384 33,869	Purchase of property, plant and equipment		(414,202)	(494,148)
	Interest received		5,384	
	Net cash generated from/(used in) investing activities	_	4,695,484	(2,251,829)

For the financial year ended 31 December 2023

	Note	2023 \$	2022 \$ (Restated)
Cash Flows from Financing Activities			
Changes in bank deposit pledged		-	108,084
Proceeds from issuance of shares	14	2,488,463	-
Acquisition of non-controlling interest	6(b)	-	(400,000)
Proceeds from borrowing		5,256,906	9,272,189
Repayment of borrowings		(6,850,505)	(8,925,082)
Repayment of lease liabilities		(785,370)	(1,830,538)
Interest paid	_	(393,958)	(528,997)
Net cash used in financing activities	-	(284,464)	(2,304,344)
Net increase/(decrease) in cash and cash equivalents		2,174,549	(6,803,478)
Cash and cash equivalents at beginning of year		3,218,224	10,162,174
Exchange differences on translation of cash and cash equivalents	_	(228,474)	(140,472)
Cash and cash equivalents at end of year	12	5,164,299	3,218,224

For the financial year ended 31 December 2023

Reconciliation of movements of liabilities to cash flows arising from financing activities, excluding equity items

	Lease liabilities	Bank loans	Bank deposit pledge	Bank overdraft	Bills payable to banks	Total
	\$	\$	\$	\$	\$	\$
At 1 January 2022	4,017,811	3,924,497	(108,084)	13	1,676,779	9,511,016
Cash flows						
- Proceeds from borrowings	-	800,000	-	-	8,472,189	9,272,189
- Repayment of borrowings	-	(1,111,104)	-	-	(7,813,978)	(8,925,082)
- Repayment of lease liabilities	(1,830,538)	-	-	-	-	(1,830,538)
- Change in bank deposit pledged	-	-	108,084	-	-	108,084
- Interest paid	(215,347)	(144,138)	_	(2,137)	(167,375)	(528,997)
	(2,045,885)	(455,242)	108,084	(2,137)	490,836	(1,904,344)
Other changes						
- New leases	542,749	-	-	-	-	542,749
- Terminated leases	(198,874)	-	-	-	-	(198,874)
- Changes in bank overdraft	-	-	-	(13)	-	(13)
- Interest expense	215,347	144,138	-	2,137	167,375	528,997
- Exchange difference on translation	(101,043)	(19,509)	-	-	(68,621)	(189,173)
	458,179	124,629	_	2,124	98,754	683,686
At 31 December 2022	2,430,105	3,593,884	-	-	2,266,369	8,290,358
Cash flows						
- Proceeds from borrowings	-	600,000	-	43,820	4,613,086	5,256,906
- Repayment of borrowings	-	(1,780,222)	-	-	(5,070,283)	(6,850,505)
- Repayment of lease liabilities	(785,370)	-	-	-	-	(785,370)
- Interest paid	(75,827)	(168,046)	_	(4,702)	(145,383)	(393,958)
	(861,197)	(1,348,268)	-	39,118	(602,580)	(2,772,927)
Other changes						
- New leases	107,050	-	-	-	-	107,050
- Terminated leases	(377,429)	-	-	-	-	(377,429)
- Disposal of subsidiaries	(1,323,266)	-	-	(43,820)	(281,595)	(1,648,681)
- Conversion of bills payable to bank loans	_	1,515,625	_	_	(1,515,625)	-
- Interest expense	75,827	168,046	-	4,702	145,383	393,958
- Exchange difference on translation	(20,722)		-	-	(11,952)	(32,674)
	(1,538,540)	1,683,671	-	(39,118)	(1,663,789)	(1,557,776)
At 31 December 2023	30,368	3,929,287		_	_	3,959,655

For the financial year ended 31 December 2023

Reconciliation of non-cash transaction

	\$
31 December 2022	
Acquisition of unquoted equity investment (Note 5)	
Cash paid	200,000
Deposits placed in 2021	250,480
Total consideration	450,480
Acquisition of non-controlling interest in Gainhealth Pte. Ltd. (Note 6b) Cash paid Accrual	400,000 200,000
Issuance of 12,000,000 ordinary shares in Meta Health Limited (Note 14)	360,000
Total consideration	960,000
Contingent consideration paid (Notes 6a and 38)	
Cash	2,622,277
Issuance of 1,951,977 ordinary shares in Meta Health Limited (Note 14)	72,223
Total consideration	2,694,500

For the financial year ended 31 December 2023

1 General information

The financial statements of Meta Health Limited (the "Company") and its subsidiaries (the "Group") for the year ended 31 December 2023 were authorised for issue in accordance with a resolution of the directors on the date of the Statement by Directors.

The Company is incorporated as a limited liability company and is domiciled in Singapore.

The Company is listed on the Catalist of the Singapore Exchange Securities Trading Limited.

The registered office and principal place of business of the Company is located at 7500A Beach Road #12-303 The Plaza, Singapore 199591.

The principal activities of the Company consist of investment holding and healthcare business of telemedicine, nursing services and e-pharmacy. The principal activities of the subsidiaries are disclosed in Note 6 to the financial statements.

1(a) Going concern

As at 31 December 2023, the Group reported net liabilities of \$493,305 (2022 - net assets of \$5,000,728), and the Company reported net liabilities of \$4,793,470 (2022 - net assets of \$3,051,581) and net current liabilities of \$7,214,567 (2022 - \$5,550,092). The Group had \$nil (2022 - \$nil) of available credit facilities at the reporting date. For the year ended 31 December 2023, the Group reported a loss for the year of \$8,341,834 (2022 - \$8,710,396) and net cash used in operating activities of \$2,236,471 (2022 - \$2,247,305). The Group discontinued one of its two segments, the Metal business, during the current year.

The aforementioned events and conditions indicate the existence of a material uncertainty that may cast significant doubt on the ability of the Group to continue as a going concern and the Group may not realise its assets and settle its liabilities in the ordinary course of business at the amounts recorded in the financial statements.

Notwithstanding the above indications, these financial statements have been prepared on a going concern basis on the following premises:

- The Group has reached a settlement agreement with the defendants in a legal suit that the Group has brought against them (Note 39) and expects to receive cash settlement proceeds of \$1,050,000 no later than in June 2024 and \$286,832 no later than in December 2024.
- There is already a plan put in place to reduce staff cost by cutting manpower headcount at the head office and an operating subsidiary.
- A substantial shareholder has provided an undertaking to provide continuing financial support for the Company
 and the Group as and when required for it to meet its liabilities as at the reporting date and its normal
 operating expenses to be incurred up to twelve months from the date of these financial statements.

These financial statements do not include any adjustments to the carrying amounts and classification of assets, liabilities and reported expenses that may otherwise be required if the going concern basis is not appropriate.

2(a) Basis of preparation

The financial statements are drawn up in accordance with the provisions of the Singapore Companies Act 1967 and Singapore Financial Reporting Standards (International) ("SFRS(I)"). The financial statements have been prepared under the historical cost convention except as otherwise described in the notes below.

The financial statements are presented in Singapore Dollar which is the Company's functional currency. All financial information is presented in Singapore Dollar, unless otherwise stated.

The accounting policies used by the Group have been applied consistently to all periods presented in the financial statements.

For the financial year ended 31 December 2023

2(a) Basis of preparation (Cont'd)

Significant accounting estimates and judgements

The preparation of the financial statements in conformity with SFRS(I) requires the use of judgements, estimates and assumptions that affect the reported amounts of assets and liabilities and disclosure of contingent assets and liabilities at the date of the financial statements and the reported amounts of revenues and expenses during the financial year. Although these estimates are based on management's best knowledge of current events and actions, actual results may differ from those estimates. The estimates and underlying assumptions are reviewed on an ongoing basis. Revisions to accounting estimates are recognised in the reporting period in which the estimates are revised and in any future periods affected. The areas involving significant judgement and critical accounting estimates and assumptions used are described below.

The significant accounting estimates and assumptions used and areas involving a high degree of judgement are described below.

Significant judgements in applying accounting policies

The following are the critical judgements, apart from those involving estimations which are presented separately below, that have been made in the process of applying the Group's accounting policies and that have the most significant effect on the amounts recognised in financial statements.

Determination of functional currency

The Group measures foreign currency transactions in the respective functional currencies of the Company and its subsidiaries. In determining the functional currencies of the respective entities in the Group, judgement is required to determine the currency that mainly influences sales prices of goods and services and of the country whose competitive forces and regulations mainly determines the sales prices of its goods and services. The functional currencies of the entities in the Group are determined based on the local management's assessment of the economic environment in which the entities operate and the respective entities' process of determining sales prices.

Determination of indications of impairment of non-financial assets

Management assesses whether there are any indications of impairment of non-financial assets by reviewing internal and external factors and sources of information from economic, financial, industry and business environments affecting the assets. Where there are mixed indicators, management will exercise their judgement to determine, whether these events or circumstances indicate that the carrying amount may not be recoverable and accordingly the assets will be tested for impairment.

Income taxes

The Group and the Company have exposure to income taxes in various jurisdictions. Significant judgement and estimates are involved in determining group-wide provision for income taxes. There are certain transactions and computations for which the ultimate tax determination is uncertain during the ordinary course of business. The Group and the Company recognise liabilities for expected tax issues based on estimates of whether additional taxes will be due. Where the final tax outcome of these matters is different from the amounts that were initially recognised, such differences will affect the income tax and deferred tax provisions in the period in which such determination is made. The carrying amounts of the Group's and the Company's deferred tax assets and liabilities at the end of the reporting period and the Group's income taxes for the year are disclosed in Note 8 and Note 27, respectively, to the financial statements.

For the financial year ended 31 December 2023

2(a) Basis of preparation (Cont'd)

Key sources of estimation uncertainty

Depreciation of property, plant and equipment and right-of-use assets (Notes 3 and 4)

The costs of property, plant and equipment and right-of-use assets are depreciated on a straight-line basis over the estimated economic useful lives of the assets. The Group's business is capital intensive and the annual depreciation of property, plant and equipment and right-of-use assets forms a significant component of total costs charged to profit or loss. Management estimates the useful life of property, plant and equipment and right-of-use assets to be within 3 to 10 years. In particular, management estimates the useful life of plant and machinery to be 5 to 10 years. The carrying amounts of the Group's and the Company's property, plant and equipment and right-of-use assets at the end of the reporting period are disclosed in Note 3 and Note 4 to the financial statements, respectively.

The Group and the Company perform annual reviews on whether the assumptions made on useful lives continue to be valid. As changes in the expected level of usage, maintenance programmes and technological developments could impact the economic useful lives and the residual values of these assets, future depreciation charges could be revised. If depreciation on the Group's and the Company's property, plant and equipment increases/decreases by 10% from management's estimates, the Group's and the Company's loss for the year will increase/decrease by \$66,055 (2022 - \$121,753) and \$939 (2022 - \$2,017), respectively. If depreciation on the Group's and the Company's right-of-use assets increases/decreases by 10% from management's estimates, the Group's and the Company's loss for the year will increase/decrease by \$87,081 (2022 - \$140,949) and \$2,244 (2022 - \$6,031), respectively.

Impairment of property, plant and equipment and right-of-use assets (Notes 3 and 4)

Property, plant and equipment and right-of-use assets are assessed at the end of each reporting period whether there is any indication of impairment. If any such indication exists, the recoverable amounts of the assets are estimated to determine the extent of the impairment loss, if any. The recoverable amount is the higher of an asset's fair-value-less-costs-of-disposal ("FVLCOD") and value-in-use ("VIU"). Such impairment loss is recognised in profit or loss.

Significant judgement and estimates by management are required in the area of asset impairment, particularly in assessing: (i) whether an event has occurred that may indicate that the related asset values may not be recoverable; (ii) whether the carrying value of an asset can be supported by its market value based on comparable assets or the net present value of future cash flows which are estimated based on the continued use of the asset in the business; and (iii) the appropriate valuation techniques and inputs used in fair value measurement and the key assumptions to be applied in preparing cash flow projections including whether these cash flow projections are extrapolated using a suitable growth rate and then discounted using an appropriate discount rate.

Changing the assumptions selected by management to determine the level of impairment could materially affect the recoverable amount determined in the impairment test and as a result may potentially affect the Group's results. The carrying amounts of the Group's and the Company's property, plant and equipment and right-of-use assets at the end of the reporting period and the assumptions used to estimate the recoverable amounts are disclosed in Note 3 and Note 4, respectively, to the financial statements.

Impairment of subsidiaries (Note 6)

The Company assesses at the end of each reporting period whether there is any indication that the investments in subsidiaries may be impaired. If any indication exists, the investment in subsidiary is tested for impairment. The determination of the recoverable amount requires an estimation of the FVLCOD of the underlying assets or the VIU of the CGU. Estimating the FVLCOD requires the Company to make an estimate of the expected selling prices or realisable amounts of the underlying assets and the estimated cash outflows to settle the obligations in respect of the underlying liabilities. Estimating the VIU requires the Company to make an estimate of the expected future cash flows from the CGU, a suitable growth rate to extrapolate the future cash flows, and an appropriate discount rate in order to calculate the present value of the future cash flows. The carrying amount of the Company's investments in subsidiaries at the end of the reporting period and the assumptions used to estimate the higher of VIU and FVLCOD as the recoverable amount are disclosed in Note 6 to the financial statements.

68

For the financial year ended 31 December 2023

2(a) Basis of preparation (Cont'd)

Key sources of estimation uncertainty (Cont'd)

Impairment assessment of goodwill (Note 7)

Goodwill is tested for impairment annually and whenever there is indication that the goodwill may be impaired. The Group recorded a goodwill of \$98,068 on acquisition of TS Medical during the year ended 31 December 2023. Impairment loss amounting to \$98,068 was recognised as the recoverable amount of the CGU is lower than the carrying amount as at 31 December 2023. In performing the impairment assessment of the carrying amount of goodwill, the recoverable amount of the CGU is determined based on VIU calculations. The management uses judgement and estimates relying on market expectation to determine the VIU.

The assumptions for the VIU calculations are those regarding the discount rates, revenue growth rates, terminal growth rate and gross profit margin for the forecasted periods. Management estimates discount rates using pre-tax rates that reflect current market assessments of the time value of money and the risks specific to the CGU. The revenue and terminal growth rates are estimated based on expected growth of CGU. Gross profit margin is based on expectations of future market changes.

The carrying amount of goodwill as at 31 December 2023 and 2022 is \$nil.

Valuation of unquoted equity investments (Note 5)

For unquoted equity investments, the Group elects to measure these equity instruments at fair value through other comprehensive income ("FVOCI") due to the Group's intention to hold these equity instruments for long-term appreciation. The fair value of Medtel Healthcare Private Limited as at 31 December 2023 and 2022 is determined using a market based approach by external valuers. The fair value of Adazal Private Limited as at 31 December 2023 and 2022 is determined to be \$nil by management, as Adazal Private Limited had incurred significant losses and was in a net capital deficit position at the previous year end, and had ceased operations in the current year. The carrying amount of unquoted equity investments as at 31 December 2023 and 2022 are disclosed in Note 5 to the financial statements.

Estimating the fair value is a complex process involving judgements and estimates regarding various inputs and underlying assumptions. This is due to the nature of the underlying assets comprising many categories of assets and liabilities recorded in the investee. The valuation of these investments involves the use of unobservable inputs. The valuations are sensitive to key assumptions applied in deriving the significant unobservable inputs.

Allowance for inventory obsolescence (Note 9)

The Group reviews the ageing analysis of inventories at the end of each reporting period, and makes allowance for obsolete and slow-moving inventory items identified that are no longer suitable for sale. The net realisable values for such inventories are estimated based primarily on the latest invoice prices and current market conditions. Possible changes in these estimates could result in revisions to the valuation of inventories. The carrying amount of the Group's inventories at the end of the reporting period is disclosed in Note 9 to the financial statements. If the net realisable values of the inventories decrease/increase by 10% from management's estimates, the Group's loss for the year will increase/decrease by \$1,421 (2022 - \$332,517).

Provision for expected credit losses of trade receivables (Note 10)

The Group and the Company use a provision matrix to calculate expected credit losses ("ECLs") for trade receivables. The provision rates are based on days past due for groupings of various customer segments that have similar loss patterns.

The provision matrix is initially based on the Group's and the Company's historical observed default rates. The Group and the Company will calibrate the matrix to adjust historical credit loss experience with forward-looking information. At the end of each reporting period, historical default rates are updated and changes in the forward-looking estimates are analysed.

For the financial year ended 31 December 2023

2(a) Basis of preparation (Cont'd)

Key sources of estimation uncertainty (Cont'd)

Provision for expected credit losses of trade receivables (Note 10) (Cont'd)

The assessment of the correlation between historical observed default rates and forecast economic conditions to determine the ECLs is a significant estimate. The amount of ECLs is sensitive to changes in circumstances and of forecast economic conditions. The Group's and the Company's historical credit loss experience and forecast of economic conditions may also not be representative of customer's actual default in the future. If the loss rates increase/decrease by 10% from management's estimates, the Group's and the Company's allowance for impairment of trade receivables will increase/decrease by \$44,392 (2022 - \$728,192) and \$33,679 (2022 - \$195,015), respectively.

Purchase price allocation for business combination (Note 6)

The purchase price allocation ("PPA") is the process whereby the purchase price paid in a business combination is allocated to the assets acquired and liabilities assumed. The PPA involves estimating the fair value of the consideration transferred, identifying assets and liabilities that have not met the recognition criteria before the business combination, and imputing fair value adjustments for assets and liabilities of the acquiree. Goodwill is computed as the difference between the fair value of the net assets acquired and the consideration transferred. The PPA performed to account for business combination requires the determination of valuation assumptions and inputs involving estimation uncertainty. In the year ended 31 December 2023, the Group acquired 100% equity interest in TS Medical (City Gate) Pte. Ltd. from an unrelated third party. Based on the PPA performed, the Group recognised a deferred consideration of \$38,742 and a contingent consideration of \$15,009, and a goodwill arising from acquisition of \$98,068.

2(b) Adoption of new and revised SFRS(I) effective in 2023

On 1 January 2023, the Group has adopted all the new and revised SFRS(I)s and SFRS(I)s INT that are relevant to its operations and effective for annual periods beginning on or after 1 January 2023. The adoption of these new or revised SFRS(I)s and SFRS(I)s INT on 1 January 2023 did not result in changes to the Group's and Company's accounting policies, and has no material effect on the current or prior year's financial statements.

Reference	Description	Effective date (Annual periods beginning on or after)
SFRS(I) 17	Insurance Contracts	1 January 2023
Amendments to SFRS(I) 1-1 and SFRS(I) Practice Statement 2	Disclosure of Accounting Policies	1 January 2023
Amendments to SFRS(I) 1-8	Definition of Accounting Estimates	1 January 2023
Amendments to SFRS(I) 1-12	Deferred Tax related to Assets and Liabilities arising from a Single Transaction	1 January 2023
Amendments to SFRS(I) 1-12	International Tax Reform - Pillar Two Model Rules	1 January 2023

70

For the financial year ended 31 December 2023

2(c) New standards and interpretations not yet adopted

At the date of authorisation of these financial statements, the Group and the Company have not adopted the new and revised SFRS(I), SFRS(I) INT and amendments to SFRS(I) that have been issued but are not yet effective to them. Management anticipates that the adoption of these new and revised SFRS(I) pronouncements in future periods will not have a material impact on the Group's and the Company's accounting policies in the period of their initial application:

Reference	Description	Effective date (Annual periods beginning on or after)
Amendments to SFRS(I) 1-1	Classification of Liabilities as Current or Non-current	1 January 2024
Amendments to SFRS(I) 1-1	Non-current Liabilities with Covenants	1 January 2024
Amendments to SFRS(I) 16	Lease Liability in a Sale and Leaseback	1 January 2024
Amendments to SFRS(I) 1-7 and SFRS(I) 7	Supplier Finance Arrangements	1 January 2024
Amendments to SFRS(I) 1-21	Lack of Exchangeability	1 January 2025
Amendments to SFRS(I) 10 and SFRS(I) 1-28	Sale or Contribution of Assets between an Investor and its Associate or Joint Venture	To be determined

2(d) Summary of accounting policies

Consolidation

The consolidated financial statements comprise the financial statements of the Company and its subsidiaries at the end of the reporting period. The financial statements of the subsidiaries used in the preparation of the consolidated financial statements are prepared for the same reporting date as the Company. Consistent accounting policies are applied to like transactions and events in similar circumstances.

All intra-group balances, income and expenses and unrealised gains and losses resulting from intra-group transactions and dividends are eliminated in full.

Subsidiaries are consolidated from the date of acquisition, being the date on which the Group obtains control and continue to be consolidated until the date that such control ceases.

A subsidiary is an investee that is controlled by the Group. The Group controls an investee when it is exposed, or has rights, to variable returns from its involvement with the investee and has the ability to affect those returns through its power over the investee. Thus, the Group controls an investee if and only if the Group has all of the following:

- power over the investee;
- exposure, or rights or variable returns from its involvement with the investee; and
- the ability to use its power over the investee to affect its returns

The Group reassesses whether or not it controls an investee if facts and circumstances indicate that there are changes to one or more of the three elements of control listed above.

Changes in the Group's ownership interests in subsidiaries that do not result in the Group losing control over the subsidiaries are accounted for as equity transactions. The carrying amounts of the Group's interests and the non-controlling interests are adjusted to reflect the changes in their relative interests in the subsidiaries. Any difference between the amount by which the non-controlling interests are adjusted and the fair value of the consideration paid or received is recognised directly in equity and attributed to the owners of the Company.

For the financial year ended 31 December 2023

2(d) Summary of accounting policies (Cont'd)

Consolidation (Cont'd)

When the Group loses control of a subsidiary, a gain or loss is recognised in profit or loss and is calculated as the difference between (i) the aggregate of the fair value of the consideration received and the fair value of any retained interest and (ii) the previous carrying amount of the assets (including goodwill) and liabilities of the subsidiary, and any non-controlling interests. All amounts previously recognised in other comprehensive income in relation to that subsidiary are accounted for as if the Group had directly disposed of the related assets or liabilities of the subsidiary (i.e. reclassified to profit or loss or transferred to another category of equity as specified/permitted by applicable SFRS(I)). The fair value of any investment retained in the former subsidiary at the date when control is lost is regarded as the fair value on initial recognition for subsequent accounting under SFRS(I) 9, or when applicable, the cost on initial recognition of an investment in an associate.

Consolidation of the subsidiaries in the PRC is based on the subsidiaries' financial statements prepared in accordance with SFRS(I). Profits reflected in the financial statements prepared in accordance with SFRS(I) may differ from those reflected in the statutory financial statements of the subsidiaries prepared for PRC reporting purposes. In accordance with the relevant laws and regulations, profits available for distribution by the subsidiaries are based on the amounts stated in the statutory financial statements.

Business combination

The Group applies the acquisition method to account for business combinations. The consideration transferred for the acquisition of a subsidiary comprises:

- the fair values of the assets transferred;
- the liabilities incurred to the former owners of the acquire;
- the equity interests issued by the Group;
- the fair value of any asset or liability resulting from a contingent consideration arrangement; and
- the fair value of any pre-existing equity interest in the subsidiary.

In determining whether a particular set of activities and assets is a business, the Group assesses whether it includes, at a minimum, an input and substantive process, and whether it has the ability to produce outputs. The Group has an option to apply a 'concentration test' that permits a simplified assessment of whether an acquired set of activities and assets is not a business. The optional concentration test is met if substantially all of the fair value of the gross assets acquired is concentrated in a single identifiable asset or group of similar identifiable assets.

Identifiable assets acquired and liabilities and contingent liabilities assumed in a business combination are measured initially at their fair values at the acquisition date. The Group recognises any non-controlling interests in the acquiree on an acquisition-by-acquisition basis, either at fair value or at the non-controlling interests' proportionate share of the recognised amounts of acquiree's identifiable net assets.

Where settlement of any part of cash consideration is deferred, the amounts payable in the future are discounted to their present value as at the date of exchange. The discount rate used is the entity's incremental borrowing rate, being the rate at which a similar borrowing could be obtained from an independent financier under comparable terms and conditions.

Contingent consideration is classified either as equity or a financial liability. Amounts classified as a financial liability are subsequently remeasured to fair value with changes in fair value recognised in profit or loss.

If the business combination is achieved in stages, the acquisition date carrying value of the acquirer's previously held equity interest in the acquiree is remeasured to fair value at the acquisition date. Any gains or losses arising from such remeasurement are recognised in profit or loss.

For the financial year ended 31 December 2023

2(d) Summary of accounting policies (Cont'd)

Goodwill

Goodwill arising in a business combination is recognised as an asset at the date that control is acquired (the acquisition date). Goodwill is measured as the excess of the sum of the consideration transferred, the amount of any non-controlling interest in the acquiree and the fair value of the acquirer's previously held equity interest (if any) in the entity over net of the acquisition-date amounts of the identifiable assets acquired and the liabilities assumed.

If, after reassessment, the Group's interest in the fair value of the acquiree's identifiable net assets exceeds the sum of the consideration transferred, the amount of any non-controlling interest in the acquiree and the fair value of the acquirer's previously held equity interest in the acquiree (if any), the excess is recognised immediately in profit or loss as a bargain purchase gain.

Goodwill arising from acquisition of associates represents the excess of the cost of the acquisition over the Group's share of the fair value of the identifiable net assets acquired. Goodwill on associates is included in the carrying amount of the investments.

Goodwill is not amortised but is reviewed for impairment at least annually. For the purpose of impairment testing, goodwill is allocated to each of the Group's cash-generating units expected to benefit from the synergies of the combination. Cash-generating units to which goodwill has been allocated are tested for impairment annually, or more frequently when there is an indication that the unit may be impaired. If the recoverable amount of the cash-generating unit is less than its carrying amount, the impairment loss is allocated first to reduce the carrying amount of any goodwill allocated to the unit and then to the other assets of the unit pro-rata on the basis of the carrying amount of each asset in the unit. An impairment loss recognised for goodwill is not reversed in a subsequent period. On disposal of a subsidiary, or an associate, the attributable amount of goodwill is included in the determination of the gain or loss on disposal of the entity or the relevant cash generating unit.

Property, plant and equipment and depreciation

Property, plant and equipment are stated at cost less accumulated depreciation and impairment losses, if any. Depreciation of property, plant and equipment is calculated using the straight-line method to allocate their depreciable amount over their estimated useful lives as follows:

Building improvements and renovations	3 to 5 years
Plant and machinery	5 to 10 years
Furniture and fittings	5 years
Office equipment	5 years
Computers	5 years
Motor vehicles	5 years

The cost of property, plant and equipment includes expenditure that is directly attributable to the acquisition of the items. Dismantlement, removal or restoration costs are included as part of the cost of property, plant and equipment if the obligation for dismantlement, removal or restoration is incurred as a consequence of acquiring or using the asset.

Subsequent expenditure relating to property, plant and equipment that have been recognised is added to the carrying amount of the asset when it is probable that future economic benefits in excess of the standard of performance of the asset before the expenditure was made will flow to the Group and the cost can be reliably measured. Other subsequent expenditure is recognised as an expense during the financial year in which it is incurred.

For acquisitions and disposals during the financial year, depreciation is recognised in profit or loss from the month that the property, plant and equipment are installed and are available for use, and to the month of disposal, respectively. Fully depreciated property, plant and equipment are retained in the books of accounts until they are no longer in use.

Depreciation methods, useful lives and residual values are reviewed, and adjusted as appropriate, at the end of each reporting period as a change in estimates.

For the financial year ended 31 December 2023

2(d) Summary of accounting policies (Cont'd)

Subsidiaries

In the Company's separate statement of financial position, subsidiaries are stated at cost less allowance for any impairment losses on an individual subsidiary basis.

Financial instruments

A financial instrument is any contract that gives rise to a financial asset of one entity and a financial liability or equity instrument of another entity.

Financial assets and financial liabilities are offset and the net amount presented in the statement of financial position when, and only when, the Group currently has a legally enforceable right to set off the recognised amounts; and intends either to settle on a net basis, or to realise the asset and settle the liability simultaneously.

Financial assets

Initial recognition and measurement

Financial assets are recognised when, and only when, the Group becomes party to the contractual provisions of the financial instruments. Financial assets are classified, at initial recognition, and subsequently measured at amortised cost, fair value through other comprehensive income ("FVOCI"), and fair value through profit or loss ("FVTPL").

The classification of financial assets, at initial recognition depends on the financial asset's contractual cash flow characteristics and the Group's business model for managing them. With the exception of trade receivables that do not contain a significant financing component or for which the Group has applied the practical expedient, the Group initially measures a financial asset at its fair value plus, in the case of financial asset not at FVTPL, transaction costs. Trade receivables are measured at the amount of consideration to which the Group expects to be entitled in exchange for transferring promised goods or services to a customer, excluding amounts collected on behalf of third party if the trade receivables do not contain a significant financing component at initial recognition. Refer to the accounting policy on "Revenue from contracts with customers".

In order for a financial asset to be classified and measured at amortised cost or FVOCI, it needs to give rise to cash flows that are solely payments of principal and interest ("SPPI") on the principal amount outstanding. This assessment is referred to as the SPPI test and is performed at an instrument level.

The Group's business model for managing financial assets refers to how it manages its financial assets in order to generate cash flows. The business model determines whether cash flows will result from collecting contractual cash flows, selling the financial assets, or both.

Subsequent measurement

For purposes of subsequent measurement, financial assets are classified in four categories:

- Financial assets at amortised cost (debt instruments)
- Financial assets at FVOCI with recycling of cumulative gains and losses (debt instruments)
- Financial assets designated at FVOCI with no recycling of cumulative gains and losses upon derecognition (equity instruments)
- Financial assets at FVTPL

The Group has no financial assets at FVOCI with recycling of cumulative gain/losses (debt instruments) and at FVTPL.

For the financial year ended 31 December 2023

2(d) Summary of accounting policies (Cont'd)

Financial assets (Cont'd)

Subsequent measurement (Cont'd)

Financial assets at amortised cost (debt instruments)

Subsequent measurement of debt instruments depends on the Group's business model with the objective to hold financial assets in order to collect contractual cash flows and the contractual cash terms of the financial asset give rise on specified dates to cash flows that are solely payments of principal and interest on the principal amount outstanding.

Financial assets that are held for the collection of contractual cash flows where those cash flows represent SPPI are measured at amortised cost. Financial assets are measured at amortised cost using the effective interest method, less impairment. Gains and losses are recognised in profit or loss when the assets are derecognised or impaired, and through amortisation process.

The Group's financial assets at amortised cost comprise trade and other receivables (excluding net input tax) and cash and bank balances.

A receivable represents the Group's right to an amount of consideration that is unconditional (i.e. only the passage of time is required before payment of the consideration is due).

Financial assets designated at FVOCI (equity instruments)

On initial recognition of an equity instruments that is not held for trading, the Group may irrevocably elect to present subsequent changes in FVOCI. The classification is determined on an instrument-by instrument basis. Gains and losses on these financial assets are never recycled to profit or loss. Dividends are recognised as other income in the statement of comprehensive income when the right of payment has been established, except when the Group benefits from such proceeds as a recovery of part of the cost of the financial asset, in which case, such gains are recorded in OCI. Equity instruments designated at fair value through OCI are not subject to impairment assessment.

The Group has equity investments designated as financial asset at FVOCI (equity instruments).

Derecognition

A financial asset is derecognised where the contractual right to receive cash flows from the asset has expired. On derecognition of a financial asset in its entirety, the difference between the carrying amount and the sum of the consideration received and any cumulative gain or loss that had been recognised in other comprehensive income for debt instruments is recognised in profit or loss.

Impairment of financial assets

The Group assesses on a forward-looking basis the expected credit losses ("ECLs") associated with its debt instrument financial assets carried at amortised cost and FVOCI. ECLs are based on the difference between the contractual cash flows due in accordance with the contract and all the cash flows that the Group expects to receive, discounted at an approximation of the original effective interest rate. The expected cash flows will include cash flows from the sale of collateral held or other credit enhancements that are integral to the contractual terms.

ECLs are recognised in two stages. For credit exposures for which there has not been a significant increase in credit risk since initial recognition, ECLs are provided for credit losses that result from default events that are possible within the next 12 months (12-month ECLs). For those credit exposures for which there has been a significant increase in credit risk since initial recognition, a loss allowance is required for credit losses expected over the remaining life of the exposure, irrespective of the timing of the default (lifetime ECLs).

For trade receivables, the Group adopts the simplified approach.

For other receivables and debt instruments at FVOCI, the Group adopts the general approach.

For the financial year ended 31 December 2023

2(d) Summary of accounting policies (Cont'd)

Financial assets (Cont'd)

Impairment of financial assets (Cont'd)

The Group considers a financial asset in default when contractual payments are 90 days past due. However, in certain cases, the Group may also consider a financial asset to be in default when internal or external information indicates that the Group is unlikely to receive the outstanding contractual amounts in full before taking into account any credit enhancements held by the Group.

At the end of each reporting period, the Group assesses whether financial assets carried at amortised cost are creditimpaired. A financial asset is 'credit-impaired' when one or more events that have a detrimental impact on the estimated future cash flows of the financial asset have occurred.

Evidence that a financial asset is credit-impaired includes the following observable data:

- significant financial difficulty of the borrower or issuer;
- a breach of contract such as a default or being more than 90 days past due;
- the restructuring of a loan or advance by the Group on terms that the Group would not consider otherwise;
- it is probable that the borrower will enter bankruptcy or other financial reorganisation; or
- the disappearance of an active market for a security because of financial difficulties.

Loss allowances for financial assets measured at amortised cost are deducted from the gross carrying amount of these assets

A financial asset is written off when there is no reasonable expectation of recovering the contractual cash flows.

Financial liabilities

Initial recognition and measurement

Financial liabilities are recognised when, and only when, the Group becomes a party to the contractual provisions of the financial instrument. The Group determines the classification of its financial liabilities at initial recognition.

Financial liabilities are recognised initially at fair value plus, for an item not at FVTPL, transaction costs that are directly attributable to its acquisition or issue.

The Group's financial liabilities comprise borrowings, lease liabilities and trade and other payables (excluding net output tax and provision for retirement benefits).

After initial recognition, financial liabilities that are not carried at FVTPL, such as interest-bearing borrowings, are subsequently measured at amortised cost using the effective interest method. Gains and losses are recognised in profit or loss when the liabilities are derecognised, and through the amortisation process. Amortised cost is calculated by taking into account any discount or premium on acquisition and fees or costs that are an integral part of the effective interest rate.

For the financial year ended 31 December 2023

2(d) Summary of accounting policies (Cont'd)

Financial liabilities (Cont'd)

Initial recognition and measurement (Cont'd)

Borrowings

Borrowings which are due to be settled more than 12 months after the end of the reporting period are included in current borrowings in the statement of financial position if the loan facility agreements include an overriding repayment on demand clause which gives the lender the right to demand repayment at any time at its sole discretion and irrespective of whether a default event has occurred, or when the Group has defaulted or breached a provision of a long-term loan arrangement on or before the end of the reporting period with the effect that the borrowings become payable on demand, even if the lender agreed after the reporting period and before the authorisation of the financial statements for issue not to demand payment as a consequence of the breach. These borrowings are classified as current because, at the end of the reporting period, the Group does not have an unconditional right to defer its settlement for at least twelve months after that date.

Subsequent measurement

However, those borrowings with breaches or defaults of loan agreement terms are classified as non-current if the lender agreed by the end of the reporting period to provide a period of grace ending at least twelve months after the reporting period, within which the Group can rectify the breach and/or during which the lender cannot demand immediate repayment. Other borrowings due to be settled more than 12 months after the end of the reporting period are included in non-current borrowings in the statement of financial position.

Borrowing costs are recognised in profit or loss using the effective interest method.

Trade and other payables

Trade and other payables are initially measured at fair value, and subsequently measured at amortised cost, using the effective interest method. Finance lease liabilities are measured at initial value less the capital element of lease repayments (see policy on finance leases).

Financial quarantees

The Company has issued corporate guarantees to banks for the borrowings of certain subsidiaries. A financial guarantee contract is a contract that requires the issuer to make specified payments to reimburse the holder for a loss it incurs because a specified debtor fails to make payment when due in accordance with the terms of a debt instrument. Financial guarantees are recognised initially as liability at fair value, adjusted for transaction costs that are directly attributable to the issuance of the guarantees.

Subsequent to initial recognition, financial guarantees are measured at the higher of the amount of the loss allowance determined in accordance with the impairment model under SFRS(I) 9 and the amount initially recognised less, when appropriate, the cumulative amount of income recognised.

Derecognition

A financial liability is derecognised when the obligation under the liability is discharged or cancelled or expires. When an existing financial liability is replaced by another from the same lender on substantially different terms, or the terms of an existing liability are substantially modified, such an exchange or modification is treated as a derecognition of the original liability and the recognition of a new liability, and the difference in the respective carrying amounts is recognised in profit or loss.

For the financial year ended 31 December 2023

2(d) Summary of accounting policies (Cont'd)

Contract liabilities

A contract liability is the obligation to transfer goods or services to a customer for which the Group has received consideration (or an amount of consideration is due) from a customer. If a customer pays consideration before the Group transfers goods or services to the customer, a contract liability is recognised when the payment is made or the payment is due (whichever is earlier). Contract liability is recognised as revenue when the Group performs under the contract.

Provisions

A provision is recognised if, as a result of a past event, the Group has a present legal or constructive obligation that can be estimated reliably, and it is probable that an outflow of economic benefits will be required to settle the obligation. Provisions are determined by discounting the expected future cash flows at a pre-tax rate that reflects current market assessments of the time value of money and the risks specific to the liability. The unwinding of the discount is recognised as finance cost.

Contingencies

A contingent liability is:

- a possible obligation that arises from past events and whose existence will be confirmed only by the occurrence or non-occurrence of one or more uncertain future events not wholly within the control of the Group; or
- a present obligation that arises from past events but is not recognised because it is not probable that an outflow of resources embodying economic benefits will be required to settle the obligation or the amount of the obligation cannot be measured with sufficient reliability.

A contingent asset is a possible asset that arises from past events and whose existence will be confirmed only by the occurrence or non-occurrence of one or more uncertain future events not wholly within the control of the Group.

Contingent liabilities and assets are not recognised in the financial statements, except for contingent liability assumed in a business combination that is a present obligation and for which fair value can be reliably determined.

Inventories

Inventories are stated at the lower of cost and net realisable value. Cost is determined on a weighted average basis, and includes all costs in bringing the inventories to their present location and condition. In the case of manufactured products, cost includes all direct expenditure and production overheads based on the normal level of activity.

Allowance is made for obsolete, slow-moving and defective inventories in arriving at the net realisable value. Net realisable value is the estimated selling price in the ordinary course of business less the estimated costs necessary to make the sale.

Cash and bank balances

Cash and bank balances comprise cash balances and bank deposits.

For the purpose of the consolidated statement of cash flows, cash and cash equivalents are presented net of bank overdrafts which are repayable on demand and which form an integral part of cash management.

For the financial year ended 31 December 2023

2(d) Summary of accounting policies (Cont'd)

Disposal group held-for-sale

The assets and liabilities of a disposal group are classified as held-for-sale and presented separately from other assets and liabilities, respectively, in the statements of financial position, and the disposal group is carried at the lower of carrying amount and fair value less costs to sell, if its carrying amount is recovered principally through a sale transaction rather than through continuing use. The assets are not depreciated or amortised while they are classified as held-for-sale. Any impairment loss on initial classification and subsequent measurement is recognised as an expense. Any subsequent increase in fair value less costs to sell (not exceeding the accumulated impairment loss that has been previously recognised) is recognised in profit or loss. Any cumulative income or expense recognised directly in equity relating to the disposal group classified as held-for-sale is presented separately as other reserve in the consolidated statement of changes in equity.

Discontinued operations

A discontinued operation is a component of the Group's business, the operations and cash flows of which can be clearly distinguished from the rest of the Group and which:

- represents a separate major line of business or geographical area of operations;
- is part of a single co-ordinated plan to dispose of a separate major line of business or geographical area of operations; or
- is a subsidiary acquired exclusively with a view to resale.

Classification as a discontinued operation occurs at the earlier of disposal or when the operation meets the criteria to be classified as held-for-sale. When an operation is classified as a discontinued operation, the comparative statement of profit or loss is re-presented as if the operation had been discontinued from the start of the comparative year.

Share capital

Ordinary shares are classified as equity. Incremental costs directly attributable to the issuance of new ordinary shares are deducted against the share capital account.

Dividends

Final dividends proposed by the directors are not accounted for in shareholders' equity as an appropriation of retained earnings, until they have been approved by the shareholders in a general meeting. When these dividends have been approved by the shareholders and declared, they are recognised as a liability.

Interim dividends are simultaneously proposed and declared, because of the articles of association of the Company grant the directors the authority to declare interim dividends. Consequently, interim dividends are recognised directly as a liability when they are proposed and declared.

Leases

The Group as a lessee

The Group assesses whether a contract is or contains a lease at inception of the contract. The Group recognises a right-of-use asset and a corresponding lease liability with respect to all lease arrangements in which it is the lessee, except for short-term leases (defined as leases with a lease term of twelve months or less) and leases of low-value assets. For these leases, the Group recognises the lease payments as an operating expense on a straight-line basis over the term of the lease (including extension option) unless another systematic basis is more representative of the time pattern in which economic benefits from the leased assets are consumed.

For the financial year ended 31 December 2023

2(d) Summary of accounting policies (Cont'd)

Leases (Cont'd)

The Group as a lessee (Cont'd)

Lease liability

The lease liability is initially measured at the present value of the lease payments that are not paid at the commencement date, discounted by using the rate implicit in the lease. If this rate cannot be readily determined, the Group uses the incremental borrowing rate specific to the lessee. The incremental borrowing rate is defined as the rate of interest that the lessee would have to pay to borrow over a similar term and with a similar security the funds necessary to obtain an asset of a similar value to the right-of-use asset in a similar economic environment.

Lease payments included in the measurement of the lease liability comprise:

- fixed lease payments (including in-substance fixed payments), less any lease incentives;
- variable lease payments that depend on an index or rate, initially measured using the index or rate at the commencement date;
- the amount expected to be payable by the lessee under residual value guarantees;
- exercise price of purchase options, if the lessee is reasonably certain to exercise the options; and
- payments of penalties for terminating the lease, if the lease term reflects the exercise of an option to terminate the lease.

The lease liabilities are presented as a separate line item in the statement of financial position.

The lease liability is subsequently measured at amortised cost, by increasing the carrying amount to reflect interest on the lease liability (using the effective interest method) and by reducing the carrying amount to reflect the lease payments made.

The Group remeasures the lease liability (with a corresponding adjustment to the related right-of-use asset or to profit or loss if the carrying amount of the right-of-use asset has already been reduced to nil) whenever:

- the lease term has changed or there is a significant event or change in circumstances resulting in a change in the assessment of exercise of a purchase option, in which case the lease liability is remeasured by discounting the revised lease payments using a revised discount rate;
- the lease payments change due to changes in an index or rate or a change in expected payment under a
 guaranteed residual value, in which cases the lease liability is remeasured by discounting the revised lease
 payments using the initial discount rate (unless the lease payments change is due to a change in a floating
 interest rate, in which case a revised discount rate is used); or
- a lease contract is modified and the lease modification is not accounted for as a separate lease, in which case
 the lease liability is remeasured by discounting the revised lease payments using a revised discount rate at the
 effective date of the modification.

Right-of-use asset

The right-of-use asset comprises the initial measurement of the corresponding lease liability, lease payments made at or before the commencement day, less any lease incentives received and any initial direct costs. They are subsequently measured at cost less accumulated depreciation and impairment losses.

For the financial year ended 31 December 2023

2(d) Summary of accounting policies (Cont'd)

Leases (Cont'd)

The Group as a lessee (Cont'd)

Right-of-use asset (Cont'd)

Whenever the Group incurs an obligation for costs to dismantle and remove a leased asset, restore the site on which it is located or restore the underlying asset to the condition required by the terms and conditions of the lease, a provision is recognised and measured under SFRS(I) 1-37. To the extent that the costs relate to a right-of-use asset, the costs are included in the related right-of-use asset, unless those costs are incurred to produce inventories.

Depreciation on right-of-use assets is calculated using the straight-line method to allocate their depreciable amounts over the shorter period of lease term and useful life of the underlying asset, as follows:

Properties 3 years
Plant and machinery 3 to 10 years
Office equipment 3 to 5 years
Motor vehicles 5 years

If a lease transfers ownership of the underlying asset or the cost of the right-of-use asset reflects that the Group expects to exercise a purchase option, the related right-of-use asset is depreciated over the useful life of the underlying asset. The depreciation starts at the commencement date of the lease.

The right-of-use assets are presented as a separate line item in the statement of financial position.

The Group applies SFRS(I) 1-36 to determine whether a right-of-use asset is impaired and accounts for any identified impairment loss.

Income taxes

Current income tax for current and prior periods is recognised at the amount expected to be paid to or recovered from the tax authorities, using the tax rates and tax laws that have been enacted or substantively enacted by the end of the reporting period.

Deferred income tax is recognised for all temporary differences arising between the tax bases of assets and liabilities and their carrying amounts in the financial statements except when the deferred income tax arises from the initial recognition of an asset or liability in a transaction that is not a business combination and, at the time of the transaction, affects neither accounting or taxable profit or loss and does not give rise to equal taxable and deductible temporary differences.

Deferred tax assets and liabilities are offset if there is a legally enforceable right to offset current tax liabilities and assets and they relate to income taxes levied by the same tax authorities on the same taxable entity, or on different tax entities, provided they intend to settle current tax liabilities and assets on a net basis or their tax assets and liabilities will be realised simultaneously.

A deferred income tax liability is recognised on temporary differences arising on investments in subsidiaries, except where the Group is able to control the timing of the reversal of the temporary difference and it is probable that the temporary difference will not reverse in the foreseeable future.

A deferred income tax asset is recognised to the extent that it is probable that future taxable profit will be available against which the deductible temporary differences and tax losses can be utilised.

For the financial year ended 31 December 2023

2(d) Summary of accounting policies (Cont'd)

Income taxes (Cont'd)

Deferred income tax is measured:

- at the tax rates that are expected to apply when the related deferred income tax asset is realised or the deferred income tax liability is settled, based on tax rates and tax laws that have been enacted or substantively enacted by the end of the reporting period; and
- based on the tax consequence that will follow from the manner in which the Group expects, at the end of the reporting period, to recover or settle the carrying amounts of its assets and liabilities.

Current and deferred income taxes are recognised as income or expense in profit or loss, except to the extent that the tax arises from a business combination or a transaction which is recognised either in other comprehensive income or directly in equity.

Value-added tax

Revenues, expenses and assets are recognised net of the amount of value-added tax ("VAT"), except where the VAT incurred on a purchase of assets or services is not recoverable from the taxation authorities, in which case the VAT is recognised as part of the cost of acquisition of the asset or as part of the expense item as applicable, and except that trade receivables and trade payables are recorded with the amount of VAT included. The net amount of VAT recoverable from or payable to the taxation authorities are included as part of other receivables or other payables in the statement of financial position.

Employee benefits

Pension obligations

The Group participates in the defined contribution national pension schemes as provided by the laws of the countries in which it has operations. The subsidiaries in Malaysia, Thailand and the PRC are required to provide certain staff pension contributions to their employees under existing regulations. Pension contributions are provided at rates stipulated by the regulations and are contributed to pension funds managed by government agencies, which are responsible for administering these amounts for the subsidiaries' employees. The Company and its Singapore incorporated subsidiary make contributions to the Central Provident Fund, a defined contribution pension scheme regulated and managed by the Government of Singapore.

A defined contribution national pension scheme is a post-employment benefit plan under which an entity pays fixed contribution into a separate entity and will have no legal or constructive obligation to pay further amounts. The contributions to national pension schemes are charged to profit or loss in the period to which the contributions relate.

Employee leave entitlements

Employee entitlements to annual leave are recognised when they accrue to employees. Accrual is made for the unconsumed leave as a result of services rendered by employees up to the end of the reporting period.

Defined benefit plan

A defined benefit plan is a pension plan that defines an amount of pension benefit to be provided, usually as a function of one or more factors such as age, years of service or compensation.

The subsidiary in Thailand operates a defined benefit pension plan according to the requirements of Thai Labour Protection Act B.E. 2541 (1998) to provide retirement benefits to employees based on pensionable remuneration and length of service. The liability in respect of the defined benefit plan is the present value at the end of the reporting period, of the amount of future benefit that employees have earned in return for their service in the current and prior periods. The Group determines the present value of the defined benefit obligation with sufficient regularity such that the amounts recognised in the financial statements do not differ materially from the amounts that would be determined at the end of the reporting period.

For the financial year ended 31 December 2023

2(d) Summary of accounting policies (Cont'd)

Employee benefits (Cont'd)

Employee share option scheme

The Company has an employee share option plan for the granting of non-transferable options.

The Group issues equity-settled share-based payments to certain employees. The fair value of the employee services received in exchange for the grant of options is recognised as an expense in profit or loss with a corresponding increase in the share option reserve over the vesting period. The total amount to be recognised over the vesting period is determined by reference to the fair value of the options granted on the date of the grant. Non-market vesting conditions are included in the estimation of the number of shares under option that are expected to become exercisable on the vesting date. At the end of each reporting period, the Group revises its estimates of the number of shares under option that are expected to become exercisable on the vesting date and recognises the impact of the revision of the estimates in profit or loss, with a corresponding adjustment to the share option reserve over the remaining vesting period.

When the options are exercised, the proceeds received (net of transaction costs) and the related balance previously recognised in the share option reserve is credited to the share capital account when new ordinary shares are issued.

The share option reserve is transferred to retained earnings upon expiry of the options.

Related parties

A related party is defined as follows:

- (a) A person or a close member of that person's family is related to the Group and the Company if that person:
 - (i) has control or joint control over the Company;
 - (ii) has significant influence over the Company; or
 - (iii) is a member of the key management personnel of the Group or the Company or of a parent of the Company.
- (b) An entity is related to the Group and the Company if any of the following conditions applies:
 - (i) the entity and the Company are members of the same group (which means that each parent, subsidiary and fellow subsidiary is related to the others).
 - (ii) one entity is an associate or joint venture of the other entity (or an associate or joint venture of a member of a group of which the other entity is a member).
 - (iii) both entities are joint ventures of the same third party.
 - (iv) one entity is a joint venture of a third entity and the other entity is an associate of the third entity.
 - (v) the entity is a post-employment benefit plan for the benefit of employees of either the Company or an entity related to the Company. If the Company is itself such a plan, the sponsoring employers are also related to the Company.
 - (vi) the entity is controlled or jointly controlled by a person identified in (a).
 - (vii) a person identified in (a)(i) has significant influence over the entity or is a member of the key management personnel of the entity (or of a parent of the entity).
 - (viii) the entity, or any member of a group of which it is a part, provides key management personnel services to the Company or to the parent of the Company.

For the financial year ended 31 December 2023

2(d) Summary of accounting policies (Cont'd)

Related parties (Cont'd)

Key management personnel

Key management personnel are those persons having the authority and responsibility for planning, directing and controlling the activities of the Group. Directors and certain management executives are considered key management personnel.

Impairment of non-financial assets

The carrying amounts of the Group's non-financial assets, other than inventories, are reviewed at the end of each reporting period to determine whether there is any indication of impairment. If any such indication exists, the asset's recoverable amount is estimated.

If it is not possible to estimate the recoverable amount of the individual asset, then the recoverable amount of the cash-generating unit to which the assets belong will be identified.

For the purposes of assessing impairment, assets are grouped at the lowest levels for which there are separately identifiable cash flows (cash-generating units). As a result, some assets are tested individually for impairment and some are tested at cash-generating unit level.

Individual assets or cash-generating units are tested for impairment whenever events or changes in circumstances indicate that the carrying amount may not be recoverable.

An impairment loss is recognised for the amount by which the asset's or cash-generating unit's carrying amount exceeds its recoverable amount. The recoverable amount is the higher of fair value, reflecting market conditions less costs of disposal and value in use, based on an internal discounted cash flow evaluation. Impairment loss recognised for a cash-generating unit is charged pro rata to the assets in the cash-generating unit. With the exception of goodwill, all assets are subsequently reassessed for indications that an impairment loss previously recognised may no longer exist.

Any impairment loss is charged to profit or loss unless it reverses a previous revaluation in which case it is charged to equity.

With the exception of goodwill,

- An impairment loss is reversed if there has been a change in the estimates used to determine the recoverable amount or when there is an indication that the impairment loss recognised for the asset no longer exists or decreases.
- An impairment loss is reversed only to the extent that the asset's carrying amount does not exceed the carrying amount that would have been determined if no impairment loss had been recognised.
- A reversal of an impairment loss is recognised as income in profit or loss.

An impairment loss in respect of goodwill is not reversed, even if it relates to impairment loss recognised in an interim period that would have been reduced or avoided had the impairment assessment been made at a subsequent reporting or end of reporting period.

Revenue from contracts with customers

Revenue from sale of goods and services in the ordinary course of business is recognised when the Group satisfies a performance obligation ("PO") by transferring control of a promised good or service to the customer. The transaction price is allocated to each PO in the contract on the basis of the relative stand-alone selling prices of the promised goods or services. The amount of revenue recognised is the amount of the transaction price allocated to the satisfied PO.

For the financial year ended 31 December 2023

2(d) Summary of accounting policies (Cont'd)

Revenue from contracts with customers (Cont'd)

The transaction price is the amount of consideration in the contract to which the Group expects to be entitled in exchange for transferring the promised goods or services. When consideration is variable, the estimated amount is included in the transaction price to the extent that it is highly probable that a significant reversal of the cumulative revenue will not occur when the uncertainty associated with the variable consideration is resolved.

Revenue may be recognised at a point in time or over time following the timing of satisfaction of the PO. If a PO is satisfied over time, revenue is recognised based on the percentage of completion reflecting the progress towards complete satisfaction of that PO.

Sale of goods

The Group supplies components and tools to manufacturers, and medicine to customers. Revenue from the sale of goods is recognised at a point in time when the goods are delivered to the customer, all criteria for acceptance have been satisfied, and the customer obtains control of the goods, including the legal title to the goods and the significant risks and rewards of ownership of the goods.

Services rendered

The Group provides healthcare services to customers. Revenue from healthcare services is recognised at the point of time when service is completed.

Interest income

Interest income is recognised as it accrues in profit or loss, using the effective interest method.

Government grants

Government grant is recognised at its fair value where there is reasonable assurance that the grant will be received and all attaching conditions will be complied with.

Government grants received are recognised as income over the periods necessary to match them with the related costs which they are intended to compensate, on a systematic basis. Government grants relating to expenses are shown separately as other income.

Functional currencies

Functional and presentation currency

Items included in the financial statements of each entity in the Group are measured using the currency of the primary economic environment in which the entity operates ("functional currency"). The financial statements of the Group and the Company are presented in Singapore Dollar, which is also the functional currency of the Company.

Conversion of foreign currencies

Transactions and balances

Transactions in a currency other than the functional currency ("foreign currency") are translated into the functional currency using the exchange rates at the dates of the transactions. Currency translation differences from the settlement of such transactions and from the translation of monetary assets and liabilities denominated in foreign currencies at the closing rates at the end of the reporting period are recognised in profit or loss.

Foreign currency gains and losses are reported on a net basis as either other income or other expenses depending on whether foreign currency movements are in a net gain or net loss position.

Non-monetary items that are measured in terms of historical cost in a foreign currency are translated using the exchange rates at the dates of the transactions.

For the financial year ended 31 December 2023

2(d) Summary of accounting policies (Cont'd)

Conversion of foreign currencies (Cont'd)

Group entities

The results and financial positions of all the entities (none of which has the currency of a hyperinflationary economy) within the Group that have a functional currency different from the presentation currency are translated into the presentation currency as follows:

- Assets and liabilities are translated at the closing exchange rates at the end of each reporting period;
- Income and expenses for each statement presenting profit or loss and other comprehensive income (i.e. including comparatives) are translated at exchange rates at the dates of the transactions; and
- All resulting currency translation differences are recognised as other comprehensive income in the foreign currency translation reserve in equity.

Operating segments

An operating segment is a component of the Group that engages in business activities from which it may earn revenues and incur expenses, including revenues and expenses that relate to transactions with any of the Group's other components. All operating segments' operating results are reviewed regularly by the Group's Chief Executive Officer ("CEO"), who is the chief operating decision maker, to make decisions about resources to be allocated to the segment and to assess its performance, and for which discrete financial information is available. Additional disclosures on each of these segments are shown in the notes to the financial statements, including the factors used to identify the reportable segments and the measurement basis of segment information.

Segment results that are reported to the CEO include items directly attributable to a segment as well as those that can be allocated on a reasonable basis.

Segment capital expenditure is the total cost incurred during the financial year to acquire property, plant and equipment.

Earnings per share

Basic earnings per share is calculated by dividing the profit or loss attributable to ordinary shareholders of the Company by the weighted average number of ordinary shares outstanding during the financial year.

Diluted earnings per share is determined by adjusting the profit or loss attributable to ordinary shareholders and the weighted average number of ordinary shares outstanding, for the effects of all dilutive potential ordinary shares, which comprise share options granted to employees.

For the financial year ended 31 December 2023

	Building improvements and renovations (at cost)	Plant and machinery (at cost)	Furniture and fittings (at cost)	Office equipment (at cost)	Computers (at cost)	Motor vehicles (at cost)	Total
The Group	↔	∨	∨	∨	₩	∨	•
Cost or valuation							
At 1 January 2022	3,477,697	36,130,539	251,526	637,428	2,329,835	148,215	42,975,240
Additions	136,551	296,560	724	8,619	47,767	3,927	494,148
Disposals	(356,702)	(2,368,410)	(51,915)	(44,115)	(190,613)	(974)	(3,012,729)
Transfer from right-of-use assets (Note 4)	I	368,417	I	I	I	ı	368,417
Exchange difference on translation	(256,824)	(1,029,545)	(18,409)	(21,763)	(73,236)	(8,739)	(1,408,516)
At 31 December 2022	3,000,722	33,397,561	181,926	580,169	2,113,753	142,429	39,416,560
Additions	115,122	288,754	1,972	4,793	3,561	1	414,202
Additions - Business combinations (Note 6(c))	ı	ı	2,580	1	643	ı	3,223
Disposals	(964,601)	(2,582,486)	(62,306)	(53,713)	(283,711)	1	(3,946,817)
Disposal of subsidiaries (Note 6(d))	(1,199,042)	(30,538,633)	(74,833)	(364,615)	(293,873)	(159,649)	(32,630,645)
Transfer from right-of-use assets (Note 4)	ı	3,103,991	1	1	ı	63,993	3,167,984
Transfer to disposal group classified as held- for-sale (Note 13)	(800,101)	(2,948,922)	(36,768)	(95,237)	(152,074)	(39,969)	(4,073,071)
Write-off	(45,252)	(145,655)	(1,634)	(55,368)	(434,589)	ı	(682,498)
Exchange difference on translation	(106,848)	(571,886)	(7,853)	(8,422)	(24,054)	(6,804)	(725,867)
At 31 December 2023	1	2,724	3,084	7,607	929,626	1	943,071
Accumulated depreciation and impairment							
At 1 January 2022	2,743,635	33,009,463	240,624	508,659	2,178,388	104,202	38,784,971
Depreciation	277,807	808,925	15,310	16,302	98,212	926	1,217,532
Impairment loss	I	120,496	I	I	I	I	120,496
Disposals	(321,903)	(1,544,832)	(51,915)	(40,218)	(184,569)	(974)	(2,144,411)
Transfer from right-of-use assets (Note 4)	I	101,427	I	I	I	I	101,427
Exchange difference on translation	(222,363)	(809,629)	(22,093)	(17,508)	(96,956)	(8,322)	(1,146,871)
At 31 December 2022	2,477,176	31,685,850	181,926	467,235	2,025,075	95,882	36,933,144

Property, plant and equipment

For the financial year ended 31 December 2023

	:						
	building improvements and renovations (at cost)	Plant and machinery (at cost)	Furniture and fittings (at cost)	Office equipment (at cost)	Computers (at cost)	Motor vehicles (at cost)	Total
The Group	\$	\$	∨	\$	∨	∨	↔
Depreciation	87,458	535,973	2,191	13,138	18,623	3,167	660,550
Impairment loss	ı	32,745	ı	ı	ı	ı	32,745
Disposals	(866,423)	(1,692,024)	(56,075)	(48,365)	(279,052)	ı	(2,941,939)
Disposal of subsidiaries (Note 6(d))	(826,558)	(29,195,588)	(84,455)	(294,586)	(297,124)	(108, 790)	(30,807,101)
Transfer from right-of-use assets (Note 4)	1	1,595,037	ı	ı	ı	52,028	1,647,065
Transfer to disposal group classified as heldfor-sale (Note 13)	(740,843)	(2,346,911)	(33,095)	(69,760)	(139,658)	(35,972)	(3,366,239)
Write-off	(36,321)	(129,061)	(1,556)	(55,368)	(434,589)	1	(656,895)
Exchange difference on translation	(94,489)	(485,516)	(7,564)	(7,132)	(22,759)	(6,315)	(623,775)
At 31 December 2023	1	202	1,372	5,162	870,516	1	877,555
Carrying amount At 31 December 2023	1	2,219	1,712	2,445	59,140	1	65,516
At 31 December 2022	523.546	1.711.711	I	112.934	88.678	46.547	2.483.416

Property, plant and equipment (Cont'd)

For the financial year ended 31 December 2023

3 Property, plant and equipment (Cont'd)

	Renovations	Furniture and fittings	Office equipment	Computers	Total
The Company	\$	\$	\$	\$	\$
Cost					
At 1 January 2022	8,180	1,430	58,172	1,324,423	1,392,205
Additions	_	_	_	33,780	33,780
Disposals	_	_	_	(1,820)	(1,820)
At 31 December 2022	8,180	1,430	58,172	1,356,383	1,424,165
Write-off	(8,180)	(1,430)	(55,368)	(434,589)	(499,567)
At 31 December 2023	_	_	2,804	921,794	924,598
Accumulated depreciation					
At 1 January 2022	8,180	1,430	55,434	1,272,577	1,337,621
Depreciation	-	-	1,057	19,113	20,170
Disposals	_	_	_	(212)	(212)
At 31 December 2022	8,180	1,430	56,491	1,291,478	1,357,579
Depreciation	-	-	550	8,836	9,386
Write-off	(8,180)	(1,430)	(55,368)	(434,589)	(499,567)
At 31 December 2023	_	_	1,673	865,725	867,398
<u>Carrying amount</u>					
At 31 December 2023	-	-	1,131	56,069	57,200
At 31 December 2022	_	_	1,681	64,905	66,586

Impairment assessment

For the year ended 31 December 2023

Certain machineries in Malaysia CGU that were no longer in use were written down to their fair-value-less-costs-of-disposal which led to an impairment loss of \$32,745 (RM104,242). The related subsidiary was disposed in November 2023 (Note 6(d)).

For the year ended 31 December 2022

Certain machineries in Malaysia CGU that were no longer in use were written down to their fair-value-less-costs-of-disposal which led to an impairment loss of \$120,496 (RM384,000). These machineries were sold subsequent to the year end.

For the financial year ended 31 December 2023

Right-of-use assets

	Properties	Plant and machinery	Office equipment	Motor vehicles	Total
The Group	\$	\$	\$	\$	\$
Cost					
At 1 January 2022	4,963,783	4,189,194	35,179	69,167	9,257,323
Additions	494,634	-	48,115	-	542,749
Disposals	(716,200)	_	-	_	(716,200)
Transfer to property, plant and	(710,200)				(710,200)
equipment (Note 3)	_	(368,417)	_	_	(368,417)
Exchange difference on translation	(320,439)	(216,139)	(3,647)	(3,753)	(543,978)
At 31 December 2022	4,421,778	3,604,638	79,647	65,414	8,171,477
Additions	104,037	5,00 1 ,050	3,013	-	107,050
Disposals	(2,682,898)	(66,532)	(12,555)	_	(2,761,985)
Disposal of subsidiaries (Note	(2,002,070)	(00,332)	(12,555)		(2,701,703)
6(d))	(1,656,524)	(337,517)	(69,043)	-	(2,063,084)
Transfer to property, plant and equipment (Note 3)	-	(3,103,991)	-	(63,993)	(3,167,984)
Exchange difference on translation	(139,126)	(96,598)	(1,062)	(1,421)	(238,207)
At 31 December 2023	47,267		_	_	47,267
Accumulated depreciation and impairment					
At 1 January 2022	1,563,166	1,864,190	22,004	34,123	3,483,483
Depreciation	1,086,891	279,512	30,465	12,619	1,409,487
Disposals	(520,091)	-	_	_	(520,091)
Transfer to property, plant and equipment (Note 3)	_	(101,427)	_	_	(101,427)
Exchange difference on translation	(133,631)	(81,298)	(2,293)	(2,074)	(219,296)
At 31 December 2022	1,996,335	1,960,977	50,176	44,668	4,052,156
Depreciation	644,643	212,260	6,411	7,498	870,812
Disposals	(2,251,206)	(66,532)	(8,209)	_	(2,325,947)
Disposal of subsidiaries (Note 6(d))	(337,019)	(464,476)	(46,976)	_	(848,471)
Transfer to property, plant and equipment (Note 3)	_	(1,595,037)	_	(52,028)	(1,647,065)
Exchange difference on translation	(35,339)	(47,192)	(1,402)	(138)	(84,071)
At 31 December 2023	17,414				17,414
<u>Carrying amount</u>					
At 31 December 2023	29,853		_		29,853
At 31 December 2022	2,425,443	1,643,661	29,471	20,746	4,119,321

For the financial year ended 31 December 2023

4 Right-of-use assets (Cont'd)

The Company	Properties \$
Cost	
At 1 January 2022 and 31 December 2022	185,965
Additions	47,267
Disposals	(185,965)
At 31 December 2023	47,267
Accumulated depreciation	
At 1 January 2022	120,626
Depreciation	60,313
At 31 December 2022	180,939
Depreciation	22,440
Disposals	(185,965)
At 31 December 2023	17,414
Carrying amount	
At 31 December 2023	29,853
At 31 December 2022	5,026

Properties relate to the Group's factory premises and the Company's office premises under leasing arrangements.

Details of the properties in the Group's right-of-use assets as at the reporting date are as follow:

Location	Existing use	Gross floor area	Tenure	The Group's effective equity interest
7500A Beach Road #12-303 The Plaza Singapore 199591	Office	474 sq. ft.	Leasehold	100%

As at 31 December 2023, the carrying amount of the Group's motor vehicles under hire purchase arrangement amounted to \$nil (2022 - \$20,746).

For the year ended 31 December 2023, additions to right-of-use assets amounting to \$107,050 (2022 - \$542,749) was acquired under leasing or hire purchase arrangements. There were \$nil (2022 - \$nil) cash payments made for addition of right-of-use assets.

Information on the Group's leasing activities are disclosed in Note 31.

For the financial year ended 31 December 2023

5 Other investments

	2023	2022
The Group	\$	\$
Unquoted equity instruments at fair value through other comprehensive income:		
At beginning of the year	405,480	2,024,850
Additions	-	450,480
Fair value change	(387,073)	(2,069,850)
At end of the year	18,407	405,480
	2023	2022
The Group	\$	\$
Non-current		
Unquoted equity instruments		
- Adazal Private Limited – incorporated in Singapore (1)	-	_
- Medtel Healthcare Private Limited – incorporated in India (2)	18,407	405,480
	18,407	405,480

- (1) The unquoted equity shares represents investment in corporation which is engaged in online commerce activities, and comprises less than 18.41% ownership interests in the investee.
- (2) The unquoted equity shares represents investment in corporation which is engaged in medication activities, and comprises less than 8.04% ownership interests in the investee.

The above equity investments are not held for trading. Instead, they are held for medium to long-term strategic purposes. Accordingly, the Group has elected to designate them as at FVOCI because the Group views that recognising short-term fluctuations in their fair value in profit or loss is not consistent with the Group's strategy of holding these investments for long-term purposes and realising their performance potential in the long run.

Fair value loss in equity investments at FVOCI recognised in other comprehensive income amounts to \$387,073 (2022 - \$2,069,850).

Information about fair value measurement are disclosed in Note 38.

In the year ended 31 December 2022, Adazal Private Limited had incurred significant losses from its operations and was in a net capital deficit position at the reporting date, which caused a significant decline in its fair value. In the year ended 31 December 2023, Adazal Private Limited had ceased operations.

For the financial year ended 31 December 2023

6 Subsidiaries

The Company	2023 \$	2022 \$
Unquoted equity investments, at cost		
At 1 January	22,298,358	26,647,273
Addition	-	2,000,000
Decrease		(6,348,915)
At 31 December	22,298,358	22,298,358
Allowance for impairment losses		
At 1 January	12,037,092	8,807,728
Allowance made	7,280,986	3,229,364
At 31 December	19,318,078	12,037,092
Carrying amount	2,980,280	10,261,266

During the year ended 31 December 2022, the Company contributed additional capital of \$2,000,000 in its subsidiary, 5Digital Pte Ltd, and the decrease in cost of investments in subsidiaries of \$6,348,915 arose from an internal reorganisation involving the transfer of three subsidiaries, MCE Technologies Sdn Bhd, MCT (Thailand) Co., Ltd and MCE Technologies (Suzhou) Co., Ltd, from the Company to its subsidiary, MCE Technologies Holdings Pte Ltd.

For the aforementioned internal reorganisation, the difference between the carrying amount and net assets value of the subsidiaries transferred is taken to profit or loss, as set out below:

Name of subsidiaries	Date of transfer	Carrying amount	Net assets value	Difference
		\$	\$	\$
MCE Technologies Sdn Bhd	13 September 2022	3,153,526	2,879,005	(274,521)
MCT (Thailand) Co., Ltd.	21 April 2022	2,248,977	3,016,331	767,354
MCE Technologies (Suzhou) Co., Ltd	2 June 2022	8,636,695	1,794,947	(6,841,748)
		14,039,198	7,690,283	(6,348,915)

Impairment assessment

For the year ended 31 December 2023

There were indicators of impairment in investments in 5Digital Pte Ltd and MCE Technologies Holdings Pte Ltd respectively due to their poor business performance. The cost of investments was impaired by \$1,590,856 and \$5,690,130 respectively, as the carrying amount of the investment was higher than its recoverable amount which was based on its value-in-use that was higher than its fair-value-less-costs-of-disposal.

For the year ended 31 December 2022

There were indicators of impairment in investment in 5Digital Pte Ltd due to its poor business performance. The cost of investment was impaired by \$3,229,364 as the carrying amount of the investment was higher than its recoverable amount which was based on its value-in-use that was higher than its fair-value-less-costs-of-disposal.

For the financial year ended 31 December 2023

6 Subsidiaries (Cont'd)

Key assumptions used for value-in-use calculations:

	2023	2022
The Company	%	%
Budgeted gross profit margin	25.3	40.0
Growth rate (1)	6.3	30.0
Terminal growth rate	2.0	1.6
Discount rate (2)	14.5	17.5

⁽¹⁾ Compound annual growth rate

(2) Pre-tax discount rate applied to the pre-tax cash flow projections based on the weighted average cost of capital Details of the subsidiaries are:

Name	Principal activities	Country of incorporation/ Principal place of business	Percentage of equity held by the Group	
			2023	2022
			%	%
Held by the Company				
5Digital Pte Ltd ^(a)	Investment holding	Singapore	100	100
MCE Technologies Holdings Pte Ltd ^{(a) (e)}	Investment holding	Singapore	100	100
Metal Component Engineering (Shanghai) Co., Ltd ^(d)	Metal stamping and manufacturing of tools and fixtures (inactive)	People's Republic of China	100	100
Metal Component Technologies (Wuxi) Co., Ltd ^(d)	Metal stamping and manufacturing of tools and fixtures (inactive)	People's Republic of China	100	100
Held by MCE Technologies Holdings	s Pte Ltd			
MCE Technologies Sdn Bhd (b) (f) (h)	Metal stamping and manufacturing of tools and fixtures	Malaysia	-	100
MCT (Thailand) Co., Ltd. (c) (f) (h)	Metal stamping and manufacturing of tools and fixtures	Thailand	-	100
MCE Technologies (Suzhou) Co., Ltd ^{(d) (f) (i)}	Metal stamping and manufacturing of tools and fixtures	People's Republic of China	100	100
Held by MCE Technologies (Suzhou)	Co., Ltd			
MCE Corporation (Shanghai) Co., Ltd ⁽¹⁾	Trading of tools, components, product assemblies and related products	People's Republic of China	100	100

For the financial year ended 31 December 2023

6 Subsidiaries (Cont'd)

Details of the subsidiaries are: (Cont'd)

Nam	e	Principal activities	Country of incorporation/ Principal place of business	of equi by the	ntage ity held Group
				2023	2022
				%	%
<u>Held</u>	by 5Digital Pte Ltd				
	health Pte Ltd ainhealth") ^{(a) (g)}	Clinics and other general medical services	Singapore	100	100
	edical (City Gate) Pte. Ltd. 5 Medical") ^{(a) (j)}	Clinics and other general medical services	Singapore	100	-
<u>Held</u>	by Gainhealth Pte. Ltd.				
Gain	Foods Pte. Ltd. ^(k)	E-commerce sales and retail sales of health supplement and food products	Singapore	60	60
Gain	health Digital Sdn Bhd ^(b)	E-commerce for medication delivery services and health gain product	Malaysia	100	100
(a)	Audited by Foo Kon Tan LLP, a m	nember firm of HLB International.			
(b)	Audited by HLB Ler Lum Chew N	Malaysia, a member firm of HLB International.			
(c)	Audited by Grant Thornton Limit	ted Thailand.			
/ / \	Aditd b DCM Chi				

- (a
- (b
- (c)
- (d) Audited by RSM China.
- (e) Incorporated on 2 March 2022.
- (f) Transferred from the Company to MCE Technologies Holdings Pte Ltd in an internal reorganisation in 2022.
- Non-controlling interest was acquired in 2022 (Note 6(b)). (g)
- (h) Disposed of in 2023 (Note 6(d)).
- (i) Transferred to disposal group classified as held-for-sale in 2023 (Note 13).
- (j) Acquired in 2023 (Note 6(c)).
- (k) Struck off in 2024.

For the financial year ended 31 December 2023

6 Subsidiaries (Cont'd)

6(a) Acquisition of Gainhealth Pte Ltd

	2021
	\$
Identifiable assets acquired and liabilities assumed at fair value on 13 July 2021	
Cash and cash equivalents	8,000
Property, plant and equipment	1,763
Right-of-use asset	95,471
Inventories	31,220
Receivables	202,600
Payables	(101,254)
Lease liability	(92,300)
Borrowings	(80,000)
Identifiable net assets acquired	65,500
Less: Non-controlling interest	(8,000)
Fair value of identifiable net assets acquired, net of non-controlling interests	57,500
Goodwill arising from acquisition	
Consideration transferred	4,523,000
Add: Contingent consideration	2,583,190
Less: Fair value of identifiable net assets acquired, net of non-controlling interests	(57,500)
Goodwill arising from acquisition	7,048,690
Effect on cash flows of the Group	
Cash consideration paid	(3,769,000)
Less: Cash and cash equivalents in acquiree	8,000
Net cash outflows on acquisition	(3,761,000)

The Group had elected to recognise the 14.9% non-controlling interests in Gainhealth based on its proportionate share in the recognised amounts of identifiable assets acquired and liabilities assumed of the acquiree.

Contingent consideration

During the year ended 31 December 2022, the Group completed the valuation of Gainhealth and determined the contingent consideration of S\$2,694,500. The payment of the contingent consideration was completed during the year ended 31 December 2022 as follows:

- (a) S\$2,622,277 in cash; and
- (b) 1,951,977 ordinary shares of the Company at S\$0.037 per share amounting to S\$72,223.

The fair value of the contingent consideration was determined to be \$\$2,583,190 after discounting to the date of acquisition. The Group had restated the goodwill on acquisition of Gainhealth as at 31 December 2021 based on the contingent consideration measured above.

For the financial year ended 31 December 2023

6 Subsidiaries (Cont'd)

6(b) Acquisition of non-controlling interest in Gainhealth Pte Ltd

On 12 July 2022, the Group further acquired 14.9% of the issued share capital in Gainhealth at a consideration of \$960,000. The consideration to the non-controlling interest comprised \$600,000 in cash of which \$400,000 had been paid during the year and allotment of 12,000,000 new ordinary shares of the Company on 16 August 2022 at an issue price of \$0.03. The fair value of the shares issued was \$360,000. This transaction was completed on 17 August 2022.

The Group recognised a decrease in non-controlling interests of \$75,048 and a decrease in equity attributable to owners of the Company of \$884,952. The effect on the equity attributable to the owners of the Company arising from this transaction with non-controlling interests is summarised as follows:

	2022
The Group	\$
Carrying amount of NCI acquired	75,048
Consideration paid to NCI	(960,000)
Excess of consideration paid recognised within equity attributable to owners of the Company	(884,952)

For the financial year ended 31 December 2023

6 Subsidiaries (Cont'd)

6(c) Acquisition of TS Medical (City Gate) Pte. Ltd.

On 13 March 2023, the Group acquired 100% equity interest in TS Medical from an unrelated third party. The principal activities of TS Medical are those of provision of general medical and clinic services.

Details of the assets acquired and liabilities assumed, the consideration transferred, the goodwill arising, and the effects on the cash flows of the Group at the acquisition date are as follows:

	2023
	\$
Identifiable assets acquired and liabilities assumed at fair value on 13 March 2023	
Cash at bank	11,000
Trade and other receivables	14,002
Inventory	6,223
Plant and equipment	3,223
Trade and other payables	(8,765)
Fair value of identifiable net assets acquired	25,683
Consideration transferred	
Cash consideration paid	70,000
Deferred consideration (i)	38,742
Contingent consideration (ii)	15,009
Total consideration transferred	123,751
Goodwill arising from acquisition	
Consideration transferred	123,751
Less: Fair value of identifiable net assets acquired	(25,683)
Goodwill arising from acquisition (Note 7)	98,068
Effects on cash flows of the Group	
Cash consideration paid	(70,000)
Less: Cash and cash equivalents in acquiree	11,000
Net cash outflows on acquisition	(59,000)

- (i) The deferred consideration comprised the time discounted amount of two tranches of \$20,000 each payable by the Group after four months and after six months from the acquisition date respectively.
- (ii) The contingent consideration arrangement required the Group to pay \$40,000 after one year from the acquisition date if TS Medical generated at least \$300,000 of revenue within twelve months from the acquisition date. The fair value of the contingent consideration payable at the acquisition date was estimated to be \$15,009 based on the present value of the expected future payment.

For the year ended 31 December 2023, TS Medical contributed revenue of \$236,379 and loss of \$239,886 to the Group's results. If the acquisition of TS Medical had occurred on 1 January 2023, management estimates that the Group's revenue and loss for the year would have been increased by \$288,004 and \$196,609, respectively.

For the financial year ended 31 December 2023

6 Subsidiaries (Cont'd)

6(d) Disposal of subsidiaries

On 8 November 2023, the Group disposed all of its equity interests in the subsidiaries, MCE Technologies Sdn Bhd ("MCET") and MCT Thailand Co. Ltd. ("MCT"), of the Metal business segment.

The financial effects of the disposal to the Group are set out below:

	2023
	\$
Carrying amounts of assets and liabilities as at the date of disposal	
Property, plant and equipment	1,823,544
Right-of-use assets	1,214,613
Deferred tax assets	36,677
Inventories	1,379,997
Trade and other receivables	4,745,287
Prepayments	280,791
Cash and bank balances	448,859
Borrowings	(325,415)
Lease liabilities	(1,323,266)
Trade and other payables	(2,956,276)
Provisions	(119,014)
Net assets derecognised	5,205,797
Consideration received	
Consideration received Cash consideration received	E 771 E20
Total consideration received	5,331,520
iotal consideration received	5,331,520
Loss on disposal	
Total consideration received	5,331,520
Less: Net assets derecognised	(5,205,797)
Less: Currency translation differences reclassified to profit or loss on disposal of subsidiaries	(1,146,720)
Less: Cost of disposal	(351,469)
Loss on disposal	(1,372,466)
Cash flows arising from disposal	
Cash consideration received	5,331,520
Less: Cost of disposal paid in cash	(351,469)
Less: Cash and cash equivalents disposed of net cash inflows arising from disposal	(448,859)
Net cash inflows arising from disposal	4,531,192

For the financial year ended 31 December 2023

7 Goodwill

The Group	2023 \$	2022 \$
Cost		
At beginning of year	7,048,690	7,048,690
Goodwill arising from acquisition (Note 6(c))	98,068	_
At end of year	7,146,758	7,048,690
Allowance for impairment		
At beginning of year	7,048,690	7,048,690
Impairment loss	98,068	_
At end of year	7,146,758	7,048,690
Carrying amount		_

During the year ended 31 December 2023, the addition in goodwill of \$98,068 arose from the acquisition of TS Medical (Note 6(c)).

Impairment assessment

As at 31 December 2023, the carrying amount of goodwill of \$98,068 attributable to the Group's cash-generating-unit ("CGU") in TS Medical was tested for impairment. The recoverable amount of the CGU was determined based on its value-in-use ("VIU") calculation. The VIU calculation comprised a discounted cash flow model using cash flow projections based on financial budget prepared by management covering a five-year period with terminal value. Cash flows for the budgeted period were extrapolated using the estimated growth rates stated below. The carrying amount of the CGU was higher than its recoverable amount. An impairment loss of \$98,068 was recognised in the year ended 31 December 2023.

Key assumptions used for VIU calculation:

	TS Medical CGU
	2023
The Group	%
Budgeted gross profit margin	25.3
Growth rate (1)	6.3
Terminal growth rate	2.0
Discount rate (2)	14.5

- (1) Compound annual growth rate
- (2) Pre-tax discount rate applied to the pre-tax cash flow projections based on the weighted average cost of capital

For the financial year ended 31 December 2023

8 Deferred taxation

	2023	2022
The Group	\$	\$
Deferred tax assets:		
At 1 January	64,200	171,812
Recognised in profit or loss (Note 27)	(25,165)	(100,318)
Disposal of subsidiaries (Note 6(d))	(36,677)	-
Exchange difference on translation	(2,358)	(7,294)
At 31 December		64,200
To be settled after one year		64,200
The balance comprises tax on the following temporary differences:		
	2023	2022
The Group	\$	\$
Unused tax losses		64,200

Unrecognised temporary differences relating to investments in subsidiaries

On 22 February 2008, the Ministry of Finance and the State Administration of Taxation of the People's Republic of China ("PRC") issued a joint circular Caishui [2008] No. 1 which states that the distribution of dividends after 1 January 2008 from profits derived before 1 January 2008 will be exempted from withholding tax on distribution to non-resident shareholders. Whereas, dividends distributed out of profits generated thereafter, shall be subject to Enterprise Income Tax ("EIT") at 10% and withheld by foreign invested enterprises, pursuant to Articles 3 and 27 of the EIT Law and Article 91 of its Detailed Implementation Regulations. Non-resident shareholders in countries under double tax treaty with the PRC may enjoy a reduced withholding tax at 5% if certain conditions are met.

Accordingly, there were no deferred tax liabilities arising from undistributed profits of the PRC subsidiaries accumulated up till 31 December 2007 (the "exemption period"). After the exemption period, deferred tax liabilities would be required on profits accumulated from 1 January 2008.

No deferred tax liabilities have been recognised for withholding tax that would be payable on undistributed earnings of the subsidiaries in the PRC as the Group has control over any distribution and has determined that portion of the undistributed earnings of the subsidiaries will not be distributed in the foreseeable future.

At the end of the reporting period, there are no undistributed earnings of the subsidiaries in the PRC.

For the financial year ended 31 December 2023

8 Deferred taxation (Cont'd)

Unrecognised temporary differences relating to unused tax losses and credits

Deferred tax assets have not been recognised in respect of the following items:

	The Group		The Co	mpany
	2023 2022		2023	2022
	\$	\$	\$	\$
Unused tax losses	17,626,011	18,584,013	11,801,519	8,898,563
Unabsorbed capital allowances	1,809,735	1,922,476	1,768,817	1,768,817
	19,435,746	20,506,489	13,570,336	10,667,380
Tax effect on above temporary differences	3,310,481	3,918,843	2,306,957	1,813,455

The unused tax losses and unabsorbed capital allowances are allowed to be carried forward and used to offset against future taxable profits of the Company and its subsidiaries in which the items arose, subject to agreement by the relevant tax authorities and compliance with the applicable tax regulations in the respective countries in which the Company and its subsidiaries operate. Deferred tax assets have not been recognised in respect of these items due to the uncertainty whether future taxable profits will be available against which the Company and its subsidiaries can utilise the benefits.

The above unused tax losses and unabsorbed capital allowances have no expiry date under the respective tax jurisdictions, except for the following amounts of unused tax losses:

	2023	2022
The Group	\$	\$
Expiring in:		
- 2023	-	2,402,730
- 2024	-	47,132
- 2027		528,366
		2,978,228
Inventories		
	2023	2022
The Group	\$	\$
Raw materials (at cost)	-	736,674
Work in progress (at cost)	_	1,010,554

The costs of inventories recognised as expense for raw materials and consumables used together with changes in finished goods and work in progress amounted to \$13,054,186 (2022 - \$18,858,305) for the year ended 31 December 2023

14,213

14,213

1,577,940

3,325,168

Inventories are stated at the lower of cost and net realisable value, after allowance for write-down to their saleable price, which results in inventories write down made of \$13,910 (2022 – reversed of \$11,248).

Finished goods (at net realisable value)

For the financial year ended 31 December 2023

10 Trade and other receivables

		The Group			The Company	
	31 December 2023	31 December 2022	1 January 2022	31 December 2023	31 December 2022	1 January 2022
	\$	\$	\$	\$	\$	\$
		(Restated)	(Restated)		(Restated)	(Restated)
Trade receivables						
- third parties	262,288	7,941,723	11,541,580	80,915	537,924	1,781,703
- subsidiaries	-	_	-	-	1,662,244	2,821,036
- ex-subsidiary	326,470	-	_	326,470	-	
	588,758	7,941,723	11,541,580	407,385	2,200,168	4,602,739
Less: Allowance for impairment						
- third parties	(144,838)	(659,807)	(11,657)	(70,596)	(11,657)	(11,657)
- subsidiaries		_	_	-	(238,361)	(238,361)
	(144,838)	(659,807)	(11,657)	(70,596)	(250,018)	(250,018)
	443,920	7,281,916	11,529,923	336,789	1,950,150	4,352,721
Amounts due from subsidiaries (non-trade)	_	-	-	8,172,396	10,876,721	12,489,830
Less: Allowance for impairment losses	_	_	_	(6,520,749)	(9,897,420)	(8,343,226)
Deposits	389,302	833,251	1,045,932	13,751	16,521	16,290
Other receivables	186,548	172,338	258,643	11,843	43,473	114,930
GST recoverable	529,821	-	_	-	-	-
Less: Allowance for impairment losses	(380,140)	(111,606)	_	-	_	
	725,531	893,983	1,304,575	1,677,241	1,039,295	4,277,824
	1,169,451	8,175,899	12,834,498	2,014,030	2,989,445	8,630,545

As at 1 January 2023, the Group's and the Company's gross trade receivables related to revenue from contracts with customers due from third parties amounted to \$7,941,423 (2022 - \$11,541,580) and \$537,924 (2022 - \$1,781,703), respectively.

The ex-subsidiary comprised a former subsidiary disposed in November 2023 (Note 6(d)) and the trade receivable arose from sale transactions when the disposed entity was a subsidiary of the Group.

As at 31 December 2022, the Group had factored trade receivables with an aggregate carrying amount of \$462,109 to banks in exchange for cash at the end of the reporting period (Note 16.2). The Group had retained their rights to receive cash flows from the trade receivables and all risks and rewards in respect of the trade receivables. The transactions had been accounted for as secured borrowings (bills payable to banks) as the banks had full recourse to the Group in the event of default by the debtors.

The GST recoverable amount of \$529,821 (RM1,843,088) relates to GST paid to the Royal Malaysian Customs Department that management is of the view is recoverable to the Group (Note 33).

ANNUAL REPORT **2023**

For the financial year ended 31 December 2023

10 Trade and other receivables (Cont'd)

The non-trade amounts due from subsidiaries, which represent advances to and payments on behalf of the subsidiaries, are unsecured, interest-free and repayable on demand.

The movement in allowance for impairment losses in respect of trade receivables is as follows:

	The Group		The Company	
	2023	2022	2023	2022
	\$	\$	\$	\$
At 1 January	659,807	11,657	250,018	250,018
Allowance reversed	(397,556)	_	(189,155)	_
Allowance utilised	(250,594)	_	(49,206)	_
Allowance made	133,181	648,150	58,939	
At 31 December	144,838	659,807	70,596	250,018

Trade receivables that have been determined to be impaired at the end of the reporting period relate to debtors that are in financial difficulties or have defaulted on payments. These trade receivables are not secured by any collateral or credit enhancements.

The allowance for impairment loss in respect of the Company's trade receivables mainly relates to a trade balance due from a subsidiary which has been credit-impaired.

The movement in allowance for impairment losses in respect of non-trade receivables is as follows:

	The Group		The Company	
	2023	2022	2023	2022
	\$	\$	\$	\$
At 1 January	111,606	_	-	-
Allowance utilised	(111,606)	_	-	_
Allowance made	380,140	111,606	-	
At 31 December	380,140	111,606		

Included in deposits is an amount of \$380,140 (2022 - \$380,140) placed with PT. Gaido Digital Medika, a company incorporated in Indonesia. The deposit placed is to be converted into ordinary shares of PT Gaido Digital Medika at a later date. This deposit is fully impaired (2022 - not impaired) in the current year.

The movement in allowance for impairment losses in respect of non-trade amounts due from subsidiaries is as follows:

	31 December 2023	31 December 2022	1 January 2022
The Company	\$	\$	\$
		(Restated)	(Restated)
At 1 January	9,897,420	8,343,226	6,242,131
Allowance utilised	(4,938,672)	_	_
Allowance made	1,562,001	1,554,194	2,101,095
At 31 December	6,520,749	9,897,420	8,343,226

104 META HEALTH LIMITED

For the financial year ended 31 December 2023

10 Trade and other receivables (Cont'd)

The allowance for impairment losses relates to non-trade amounts due from certain subsidiaries which have been credit-impaired. Accordingly, an allowance of \$1,562,001 (2022 - \$1,554,194; 2021- \$2,101,095) was made by the Company to impair the non-trade amounts due from these subsidiaries as at 31 December 2023.

Trade and other receivables are denominated in the following currencies:

	The Group		The Company	
	2023	2022	2023	2022
	\$	\$	\$	\$
		(Restated)		(Restated)
Singapore Dollar	698,909	527,022	1,675,894	1,559,409
Malaysian Ringgit	-	138,876	-	9,961
Renminbi	9,018	390,387	332	440,700
Thai Baht	-	1,586,593	-	_
United States Dollar	461,524	5,533,021	337,804	979,375
	1,169,451	8,175,899	2,014,030	2,989,445

The Group and the Company generally extend credit period of 45 to 90 (2022 - 45 to 90) days to customers, depending on the length of business relationship, payment history, background and financial strength of the customers. The Group and the Company actively review the trade receivable balances and follow up on outstanding debts with the customers.

The credit risk for net trade receivables from third parties, including the ex-subsidiary, based on the information provided to key management is as follows:

	The	The Group		ompany
	2023	2022	2023	2022
	\$	\$	\$	\$
		(Restated)		(Restated)
By geographical area				
Southeast Asia	443,920	3,073,881	336,789	334,732
China	-	3,865,394	-	1,673
North America	-	245,694	-	119,239
Others		96,947	-	70,623
	443,920	7,281,916	336,789	526,267

Trade and other receivables that are neither past due nor impaired relate to creditworthy debtors with a good payment record with the Group and the Company.

For the financial year ended 31 December 2023

11 Prepayments

Prepayments mainly relate to payments made to tooling suppliers in advance for goods and services which have not yet been received.

12 Cash and bank balances

	The Group		The Company	
	2023	2022	2023	2022
	\$	\$	\$	\$
Cash in banks	5,164,096	3,218,224	1,214,927	530,351
Cash on hand	203	_	_	
	5,164,299	3,218,224	1,214,927	530,351
Reclassified to disposal group held for sale (Note 13)	(1,797,898)	-	-	
Cash and bank balances in the statement of financial position	3,366,401	3,218,224	1,214,927	530,351

Cash and bank balances are denominated in the following currencies:

	The Group		The Company	
	2023	2022	2023	2022
	\$	\$	\$	\$
Singapore Dollar	3,314,824	664,466	1,200,173	437,322
Malaysian Ringgit	7,445	402,734	-	_
Renminbi	9,931	755,922	-	_
Thai Baht	-	541,171	-	_
United States Dollar	34,201	853,931	14,754	93,029
	3,366,401	3,218,224	1,214,927	530,351

13 Disposal group classified as held for sale

On 20 November 2023, the Group entered into an equity transfer agreement with an unrelated third party for the proposed disposal of its entire equity interest in the wholly owned subsidiaries, MCE Technologies (Suzhou) Co., Ltd ("MCE Suzhou") and MCE Corporation (Shanghai) Co., Ltd ("MCE Shanghai"), for a net consideration of \$344,100 (RMB1,850,000). On 22 December 2023, the shareholders of the Company approved the disposal transaction.

The assets and liabilities of MCE Suzhou and MCE Shanghai are classified as disposal group held-for-sale as at 31 December 2023, and the results of MCE Suzhou and MCE Shanghai are presented in discontinued operations for the years ended 31 December 2023 and 2022.

For the financial year ended 31 December 2023

13 Disposal group classified as held for sale (Cont'd)

The major classes of assets and liabilities comprising the disposal group classified as held-for-sale are as follows:

	2023
The Group	\$
Assets	
	704.073
Property, plant and equipment	706,832
Inventories	1,401,344
Less: Loss on re-measurement of disposal group classified as held-for-sale	(2,108,176)
	-
Trade and other receivables	1,449,660
Cash and bank balances	1,797,898
	3,247,558
Liabilities	
Trade and other payables	2,903,458

The loss on re-measurement of the disposal group classified as held-for-sale of \$2,108,176, which is computed on the basis of the lower of its carrying amount and its fair value less costs to sell, has been applied to reduce the carrying amount of \$706,832 in property, plant and equipment, and \$1,401,344 in inventories within the disposal group.

The cumulative income included in other comprehensive income relating to the disposal group classified as held-forsale are as follows:

	2023
The Group	\$
Currency translation reserve	197,220

On 18 January 2024, the Group received the first instalment of the purchase consideration of \$93,350 (RMB500,000). On 23 January 2024, the disposal transaction was completed and the registration procedures with the relevant authorities were concluded, and MCE Suzhou and MCE Shanghai ceased to be subsidiaries of the Group.

For the financial year ended 31 December 2023

14 Share capital

The Group and The Company

	No. of ordinary share		Amou	ınt
	2023	2022	2023	2022
			\$	\$
Issued and fully paid:				
At 1 January	542,551,517	524,958,323	29,174,587	28,632,172
Issuance of shares pursuant to new subscriptions:				
On 9 May 2022	_	5,593,194	-	190,948
On 16 August 2022	-	12,000,000	-	351,467
On 26 October 2023	488,296,359	_	2,488,463	
	488,296,359	17,593,194	2,488,463	542,415
At 31 December	1,030,847,876	542,551,517	31,663,050	29,174,587

The holders of ordinary shares are entitled to receive dividends as declared from time to time and are entitled to one vote per share at shareholders' meetings. All shares rank equally with regard to the Company's residual assets.

<u>Issuance of ordinary shares during the year ended 31 December 2023</u>

On 26 October 2023, the Company issued 488,296,359 new ordinary shares at an issue price of \$\$0.0055 per share, through a rights issue exercise. Share issuance costs amounted to \$197,167.

Issuance of ordinary shares during the year ended 31 December 2022

On 9 May 2022, the Company issued (i) 1,951,977 new ordinary shares (Note 6(a)) at an issue price of \$\$0.037 per share, as payment of contingent consideration to the vendors of Gainhealth and (ii) 3,641,217 new ordinary shares at an issue price of \$\$0.037 per share, as payment of additional arranger fee pursuant to the sale and purchase agreement for the acquisition of 85.07% of Gainhealth in July 2021. Share issuance costs amounted to \$16,000.

On 16 August 2022, the Company issued 12,000,000 new ordinary shares (Note 6(b)) at an issue price of \$\$0.03 per share, to the vendors of Gainhealth, as payment of the consideration for the further acquisition of 14.9% of Gainhealth in July 2022. Share issuance costs amounted to \$8,533.

For the financial year ended 31 December 2023

15 Reserves

	The Group				The Company	
	31 December 2023	31 December 2022	1 January 2022	31 December 2023	31 December 2022	1 January 2022
	\$	\$	\$	\$	\$	\$
		(Restated)	(Restated)		(Restated)	(Restated)
Share option reserve	647,839	1,067,769	520,545	647,839	1,067,769	520,545
Fair value reserve	(2,456,923)	(2,069,850)	_	-	-	-
Foreign currency						
translation reserve	(569,742)	(1,316,153)	(823,086)	-	-	-
Statutory reserve	565,844	565,844	556,124	-	-	-
Other reserve	(884,952)	(884,952)	_	-	-	-
Accumulated losses	(29,462,421)	(21,474,223)	(12,897,939)	(37,104,359)	(27,190,775)	(13,559,898)
	(32,160,355)	(24,111,565)	(12,644,356)	(36,456,520)	(26,123,006)	(13,039,353)

Share option reserve

Share option reserve represents the equity-settled share options granted to employees. The reserve is made up of the cumulative value of services received from employees recorded on grant of equity-settled share options.

Fair value reserve

Fair value reserve arises from the fair value changes on the other investment designated at fair value through other comprehensive income during the year (Note 5).

Foreign currency translation reserve

Foreign currency translation reserve arises from the translation of financial statements of foreign entities whose functional currencies are different from the Group's presentation currency.

Statutory reserve

In accordance with the relevant laws and regulations of the PRC, each subsidiary in the PRC is required to make appropriation to a Statutory Reserve Fund ("SRF"). At least 10% of the statutory net profit for each year, as determined in accordance with the applicable PRC accounting standards and regulations, must be allocated to the SRF until the cumulative total of the SRF reaches at least 50% of the registered capital. Subject to approval from the relevant PRC authorities, the SRF may be used to offset any accumulated losses or increase the registered capital. The SRF is not available for dividend distribution to owners. The directors have decided that 10% of the net profit, as reported in the statutory financial statements of the PRC subsidiaries, be appropriated each year to the SRF.

Other reserve

Other reserve relates to the excess of fair value of consideration paid to acquire non-controlling interest of a subsidiary.

For the financial year ended 31 December 2023

16 Borrowings

		The Group		The Co	mpany
		2023	2022	2023	2022
	Note	\$	\$	\$	\$
Non-current					
Bank loans	16.1	1,521,064	2,164,629	646,236	1,731,205
Current					
Bank loans	16.1	2,408,223	1,429,255	1,986,391	1,355,216
Bills payable to banks	16.2	_	2,266,369	-	376,767
Loan from subsidiary	16.3	_	_	_	403,380
	_	2,408,223	3,695,624	1,986,391	2,135,363
		3,929,287	5,860,253	2,632,627	3,866,568

16.1 Bank loans

	The Group The Comp		mpany	
	2023	2022	2023	2022
	\$	\$	\$	\$
Short-term bank loans				
- unsecured (a)	900,000	300,000	900,000	300,000
	900,000	300,000	900,000	300,000
Long-term bank loans - secured (b) - unsecured (c)	1,296,660 1,732,627 3,029,287	507,463 2,786,421 3,293,884	- 1,732,627 1,732,627	- 2,786,421 2,786,421
Represented by:				
Current	2,408,223	1,429,255	1,986,391	1,355,216
Non-current	1,521,064	2,164,629	646,236	1,731,205
	3,929,287	3,593,884	2,632,627	3,086,421

Bank loans comprise the following:

- (a) Short-term bank loan, amounting to \$900,000 (2022 \$300,000), with interest rate of 6.65% (2022 6.15%) per annum, is unsecured.
- (b) Long-term bank loans, amounting to:
 - (i) \$344,620 (2022 \$438,723) with interest rate of 4% (2022 4%) per annum repayable in 60 monthly instalments, is secured by a corporate guarantee from the Company;
 - (ii) \$47,621 (2022 \$68,740) with interest rate of 2.5% (2022 2.5%) per annum repayable in 60 monthly instalments, is secured by a personal guarantee from a former director of a subsidiary of the Company; and
 - (iii) \$904,419, comprising a 3-year term loan which the Group had restructured from outstanding bills payable, with interest rate of 2.0% per annum over the prevailing 3-month cost of funds index, is secured by a corporate guarantee from the Company.
- (c) Long-term bank loan, amounting to \$1,732,627 (2022 \$2,786,421), with interest rate of 3% (2022 3%) per annum repayable in 60 monthly instalments, is unsecured.

For the financial year ended 31 December 2023

16 Borrowings (Cont'd)

16.2 Bills payable to banks

	The	The Group		mpany
	2023 2022		2023	2022
	\$	\$	\$	\$
Current				
Bills payable to banks (secured)		2,266,369	-	376,767

As at 31 December 2022, the bills payable to banks bore interest at variable rates ranging from 4.0% to 5.54% per annum for the Group.

As at 31 December 2022, the Group's bills payable to banks of S\$2,266,369 were secured through a corporate guarantee from the Company and/or certain trade receivables of the Group with an aggregate carrying amount of S\$462,109 (Note 10).

16.3 Loan from subsidiary

	2023	2022
The Company	\$	\$
Loan from subsidiary (unsecured)	_	403,380

As at 31 December 2022, the short-term unsecured loan from a subsidiary bore interest at a rate of 6% per annum. The loan was repaid in full on 20 October 2023.

16.4 Currency risk

Borrowings are denominated in the following currencies:

	The Group		The Co	ompany
	2023 2022		2023	2022
	\$	\$	\$	\$
Singapore Dollar	3,929,287	5,400,945	2,632,627	3,086,421
Malaysian Ringgit	-	133,573	-	_
Thai Baht	-	325,735	-	_
United States Dollar	_	_	-	780,147
	3,929,287	5,860,253	2,632,627	3,866,568

For the financial year ended 31 December 2023

16 Borrowings (Cont'd)

16.5 Weighted average effective interest rates

The weighted average effective interest rates of interest-bearing borrowings at the end of the reporting period are as follows:

	The Group		The Company					
	2023 2022		2023 2022 2023		2023 2022	2023	2023	2022
	%	%	%	%				
Bank loans	3.0 - 6.8	2.5 - 4.0	3.0 - 6.8	2.5 - 4.0				
Bills payable to banks	-	4.1 - 5.4	-	4.1 - 5.4				
Loan from subsidiary		-	-	6.0				

16.6 Carrying amounts and fair values

The carrying amounts of short-term borrowings approximate their fair values. The carrying amounts and fair values of long-term borrowings at the end of the reporting period are as follows:

	Carrying amount	Fair value
The Group	\$	\$
2023		
Long-term bank loans	3,029,287	2,914,333
2022		
Long-term bank loans	3,293,884	3,435,164
The Company		
2023		
Long-term bank loans	1,732,627	1,640,413
2022		
Long-term bank loans	2,786,421	2,895,685

The fair values are determined from the discounted cash flow analyses, using the implicit discount rates based upon the borrowing rates which the directors expect would be available to the Group and the Company at the end of the reporting period, as follows:

	2023	2022
The Group	%	%
Long-term bank loans	6.0	4.0
The Company		
Long-term bank loans	6.0	4.0

For the financial year ended 31 December 2023

17 Lease liabilities

	The Group		The Company	
	2023	2022	2023	2022
	\$	\$	\$	\$
Undiscounted lease payments due:				
- Year 1	31,201	1,078,750	31,201	71,344
- Year 2	-	399,328	-	_
- Year 3	-	275,853	-	_
- Year 4	-	234,561	-	_
- Year 5	-	237,327	-	_
- Year 6		540,640	-	
	31,201	2,766,459	31,201	71,344
Less: Unearned interest cost	(833)	(336,354)	(833)	(7,698)
Lease liabilities	30,368	2,430,105	30,368	63,646
Represented by:				
- Non-current	_	1,369,307	_	_
- Current	30,368	1,060,798	30,368	63,646
	30,368	2,430,105	30,368	63,646

Interest expense on lease liabilities of \$75,827 (2022 - \$215,347) is recognised within finance costs in profit or loss.

Rental expenses not recorded in lease liabilities but recognised within other operating expenses in profit or loss are set out below:

	2023	2022
The Group	\$	\$
Short-term leases	77.420	406.488

Total cash outflows for leases amounted to \$938,617 (2022 - \$2,452,373) for the year ended 31 December 2023.

The Group's and the Company's lease liabilities are secured by the lessors' title to the leased assets.

Leasing activities and financial risk management are disclosed in Note 31 and Note 35 respectively.

Lease liabilities are denominated in the following currencies:

	The C	The Group		npany
	2023	2023 2022		2022
	\$	\$	\$	\$
Singapore Dollar	30,368	214,573	30,368	63,646
Malaysian Ringgit	-	1,651,769	-	-
Renminbi	-	477,708	_	-
Thai Baht	-	86,055	_	-
	30,368	2,430,105	30,368	63,646

For the financial year ended 31 December 2023

18 Trade and other payables

		The Group			The Company	
	31 December 2023	31 December 2022	1 January 2022	31 December 2023	31 December 2022	1 January 2022
	\$	\$	\$	\$	\$	\$
		(Restated)	(Restated)		(Restated)	(Restated)
Trade payables						
- third parties	256,461	5,799,089	8,443,808	201,834	587,641	921,629
- subsidiaries	-	-	-	3,768,303	4,348,254	5,802,089
- ex-subsidiary	166,011	-	-	-	-	
	422,472	5,799,089	8,443,808	3,970,137	4,935,895	6,723,718
Amounts due to subsidiaries (non-trade)	-	-	_	2,652,597	1,190,426	2,644,701
Accrued expenses	483,538	2,183,725	2,598,599	265,895	283,444	871,747
Deferred consideration payable	40,000	_	2,638,845	_	_	-
Contingent consideration payable	15,009	-		_	-	_
Financial guarantee liabilities	-	-	-	1,249,039	438,723	-
Other payables	638,823	699,301	261,198	350,630	81,260	96,574
	1,177,370	2,883,026	5,498,642	4,518,161	1,993,853	3,613,022
	1,599,842	8,682,115	13,942,450	8,488,298	6,929,748	10,336,740

The average credit period taken to settle trade payables is approximately 150 days (2022 - 150 days).

The ex-subsidiary comprised a former subsidiary disposed in November 2023 (Note 6(d)) and the trade payable arose from purchase transactions when the disposed entity was a subsidiary of the Group.

The non-trade amounts due to subsidiaries, which represent advances from and payments on behalf by the subsidiaries, are unsecured, interest-free and repayable on demand.

The deferred consideration payable of \$40,000 and contingent consideration payable of \$15,009 relate to the acquisition of TS Medical during the current year (Note 6(c)).

The financial guarantee liabilities of \$1,249,039 (2022 - \$438,723) relate to the expected credit losses for a corporate guarantee issued by the Company to banks for the borrowings of a subsidiary.

Other payables mainly relate to amounts payable for office expenses, utilities, renovations and professional fees.

For the financial year ended 31 December 2023

18 Trade and other payables (Cont'd)

Trade and other payables are denominated in the following currencies:

	The C	The Group		mpany
	2023	2022	2023	2022
	\$	\$	\$	\$
		(Restated)		(Restated)
Singapore Dollar	1,231,243	1,649,113	2,430,486	960,628
Malaysian Ringgit	-	1,702,179	-	-
Renminbi	6,572	3,954,449	1,398,142	1,450,009
Thai Baht	-	421,600	-	-
United States Dollar	346,835	940,264	4,644,478	4,504,601
Euro Dollar	15,192	14,510	15,192	14,510
	1,599,842	8,682,115	8,488,298	6,929,748

19 Provisions

The movement in provision for retirement benefits is as follows:

	2023	2022
The Group	\$	\$
At 1 January	123,303	126,844
Current service cost	(1,074)	1,309
Disposal of subsidiaries (Note 6(d))	(119,014)	-
Exchange difference on translation	(3,215)	(4,850)
At 31 December		123,303

20 Contract liabilities

As at 31 December 2022, the Group's and the Company's contract liabilities related to revenue from contracts with customers amounted to \$123,694 and \$2,825, respectively.

Contract liabilities related to advance billings for tools to be made for customers. The performance obligations that were unsatisfied (or partially unsatisfied) were in respect of contracts that have a period of one year or less.

Changes in contract liabilities related to performance obligations being satisfied and revenue earned. Revenue recognised in the current financial year that was included in contract liabilities at the beginning of the year amounted to \$123,694 (2022 - \$238,861) and \$2,825 (2022 - \$186,562) for the Group and the Company, respectively.

For the financial year ended 31 December 2023

21 Revenue

Significant categories of revenue, excluding intra-group transactions and applicable goods and services tax and value-added tax, are detailed as follows:

	2023	2022
The Group	\$	\$
		(Restated)
From continuing operations:		
Revenue from contracts with customers		
- Sale of goods	4,221,664	10,289,453
- Services rendered	391,730	1,097,887
	4,613,394	11,387,340
Timing of revenue recognition		
At a point in time	4,613,394	11,387,340
From discontinued operations:		
Revenue from contracts with customers		
- Sale of goods	20,086,834	22,450,617
	20,086,834	22,450,617
Timing of revenue recognition		
At a point in time	20,086,834	22,450,617
Other income		
	2023	2022
The Group	\$	\$
From continuing operations:		
Government grants	77,772	96,555
Miscellaneous income	10,965	78,744
Interest income from bank	18	24
	88,755	175,323
From discontinued operations:		
Government grants	165,117	11,787
Miscellaneous income	-	725
Interest income from bank	5,366	33,845
	170,483	46,357

For the financial year ended 31 December 2023

Employee benefits expense 23

From continuing operations: \$ \$ Directors: 116,250 110,000 Directors' fees 116,250 110,000 Directors' remuneration other than fees: 853,819 568,021 - salaries and other related costs 853,819 568,021 - contributions to defined contribution plans 26,666 26,308 - equity-settled share-based payment transactions - 63,975 - salaries and other related costs 254,029 247,618 - contributions to defined contribution plans 18,649 10,680 - equity-settled share-based payment transactions - 480,019 - equity-settled share-based payment transactions - 480,019 Total key management personnel compensation 1,269,413 1,506,621 Other than key management personnel: - 2,2195,010 - contributions to defined contribution plans 85,281 197,825 - equity-settled share-based payment transactions - 83,091 - contributions to defined contribution plans 85,281 197,825 - equity-settled share-based payment transactions		2023	2022
Directors: Directors' fees 116,250 110,000 Directors' remuneration other than fees:	The Group	\$	\$
Directors' fees 116,250 110,000 Directors' remuneration other than fees:	From continuing operations:		
Directors' remuneration other than fees: 853,819 568,021 - salaries and other related costs 853,819 568,021 - contributions to defined contribution plans 26,666 26,308 - equity-settled share-based payment transactions - 63,975 996,735 768,304 Key management personnel (other than directors): - 254,029 247,618 - salaries and other related costs 254,029 247,618 - contributions to defined contribution plans 18,649 10,680 - equity-settled share-based payment transactions - 480,019 272,678 738,317 Total key management personnel compensation 1,269,413 1,506,621 Other than key management personnel: - - 480,019 - salaries and other related costs 1,324,159 2,195,010 - contributions to defined contribution plans 85,281 197,825 - equity-settled share-based payment transactions - 83,091 - quity-settled share-based payment transactions - 83,091 - quity-settled share-based payment transactions	Directors:		
- salaries and other related costs 853,819 568,021 - contributions to defined contribution plans 26,666 26,308 - equity-settled share-based payment transactions - 63,975 996,735 768,304 Key management personnel (other than directors): - salaries and other related costs 254,029 247,618 - contributions to defined contribution plans 18,649 10,680 - equity-settled share-based payment transactions - 480,019 272,678 738,317 Total key management personnel compensation 1,269,413 1,506,621 Other than key management personnel: - salaries and other related costs 1,324,159 2,195,010 - contributions to defined contribution plans 85,281 197,825 - equity-settled share-based payment transactions - 83,091 - quity-settled share-based payment transactions - 83,091 - 1,409,440 2,475,926	Directors' fees	116,250	110,000
- contributions to defined contribution plans	Directors' remuneration other than fees:		
- equity-settled share-based payment transactions - 63,975 996,735 768,304 Key management personnel (other than directors): - salaries and other related costs 254,029 247,618 - contributions to defined contribution plans 18,649 10,680 - equity-settled share-based payment transactions - 480,019 272,678 738,317 Total key management personnel compensation 1,269,413 1,506,621 Other than key management personnel: - - 2,195,010 - salaries and other related costs 1,324,159 2,195,010 - contributions to defined contribution plans 85,281 197,825 - equity-settled share-based payment transactions - 83,091 1,409,440 2,475,926	- salaries and other related costs	853,819	568,021
896,735 768,304 Key management personnel (other than directors): - salaries and other related costs 254,029 247,618 - contributions to defined contribution plans 18,649 10,680 - equity-settled share-based payment transactions - 480,019 272,678 738,317 Total key management personnel compensation 1,269,413 1,506,621 Other than key management personnel: - salaries and other related costs 1,324,159 2,195,010 - contributions to defined contribution plans 85,281 197,825 - equity-settled share-based payment transactions - 83,091 1,409,440 2,475,926	- contributions to defined contribution plans	26,666	26,308
Key management personnel (other than directors): - salaries and other related costs - contributions to defined contribution plans - equity-settled share-based payment transactions - quity-settled share-based payment transactions - 480,019 - 272,678 - 738,317 Total key management personnel compensation - 1,269,413 - 1,506,621 Other than key management personnel: - salaries and other related costs - contributions to defined contribution plans - equity-settled share-based payment transactions - 83,091 - 1,409,440 - 2,475,926	- equity-settled share-based payment transactions		63,975
- salaries and other related costs 254,029 247,618 - contributions to defined contribution plans 18,649 10,680 - equity-settled share-based payment transactions - 480,019 272,678 738,317 Total key management personnel compensation 1,269,413 1,506,621 Other than key management personnel: - 324,159 2,195,010 - salaries and other related costs 1,324,159 2,195,010 - contributions to defined contribution plans 85,281 197,825 - equity-settled share-based payment transactions - 83,091 1,409,440 2,475,926		996,735	768,304
- contributions to defined contribution plans - equity-settled share-based payment transactions - equity-settled share-based payment transactions - 480,019 272,678 738,317 Total key management personnel compensation Other than key management personnel: - salaries and other related costs - contributions to defined contribution plans - equity-settled share-based payment transactions - 83,091 1,409,440 2,475,926	Key management personnel (other than directors):		
- equity-settled share-based payment transactions - 480,019 272,678 738,317 Total key management personnel compensation 1,269,413 1,506,621 Other than key management personnel: - salaries and other related costs - contributions to defined contribution plans - equity-settled share-based payment transactions - 83,091 1,409,440 2,475,926	- salaries and other related costs	254,029	247,618
Total key management personnel compensation 1,269,413 1,506,621 Other than key management personnel: - salaries and other related costs 1,324,159 2,195,010 - contributions to defined contribution plans 85,281 197,825 - equity-settled share-based payment transactions - 83,091 1,409,440 2,475,926	- contributions to defined contribution plans	18,649	10,680
Total key management personnel compensation 1,269,413 1,506,621 Other than key management personnel: - salaries and other related costs 1,324,159 2,195,010 - contributions to defined contribution plans 85,281 197,825 - equity-settled share-based payment transactions - 83,091 1,409,440 2,475,926	- equity-settled share-based payment transactions		480,019
Other than key management personnel: - salaries and other related costs - contributions to defined contribution plans - equity-settled share-based payment transactions - 83,091 - 1,409,440 - 2,475,926		272,678	738,317
- salaries and other related costs 1,324,159 2,195,010 - contributions to defined contribution plans 85,281 197,825 - equity-settled share-based payment transactions - 83,091 1,409,440 2,475,926	Total key management personnel compensation	1,269,413	1,506,621
- contributions to defined contribution plans - equity-settled share-based payment transactions - 83,091 1,409,440 2,475,926	Other than key management personnel:		
- equity-settled share-based payment transactions - 83,091 1,409,440 2,475,926	- salaries and other related costs	1,324,159	2,195,010
1,409,440 2,475,926	- contributions to defined contribution plans	85,281	197,825
	- equity-settled share-based payment transactions		83,091
Total employee benefits expense 2,678,853 3,982,547		1,409,440	2,475,926
	Total employee benefits expense	2,678,853	3,982,547

For the financial year ended 31 December 2023

23 Employee benefits expense (Cont'd)

	2023	2022
The Group	\$	\$
From discontinued operations:		
Directors:		
Directors' remuneration other than fees:		
- salaries and other related costs	26,618	12,156
- contributions to defined contribution plans	2,491	1,420
- equity-settled share-based payment transactions	_	_
	29,109	13,576
Key management personnel (other than directors):		
- salaries and other related costs	-	-
- contributions to defined contribution plans	-	_
- equity-settled share-based payment transactions		
	_	
Total key management personnel compensation	29,109	13,576
Other than key management personnel:		
- salaries and other related costs	6,631,592	7,042,349
- contributions to defined contribution plans	687,732	837,307
- equity-settled share-based payment transactions	-	-
equity section shall bused payment transactions	7,319,324	7,879,656
Total amplayed hanofits avanged		
Total employee benefits expense	7,348,433	7,893,232

For the financial year ended 31 December 2023

24 Other gains and losses

The Group	2023 \$	2022 \$ (Restated)
From continuing operations:		
Bad debts write-off	13,041	960,426
Bad debts recovered	-	(586,299)
Foreign exchange loss, net	35,218	385,038
Loss/(Gain) on disposal of property, plant and equipment	86,825	295
Gain on disposal of right-of-use assets	(3,332)	(2,765)
GST penalties (Note 33)		167,926
Other losses, net	131,752	924,621
From discontinued operations:		
Bad debts write-off	45,258	-
Foreign exchange gain, net	(108,564)	(176,949)
Loss/(Gain) on disposal of property, plant and equipment	285,943	(162,704)
Loss on disposal of right-of-use assets	61,941	_
Impairment of property, plant and equipment	32,745	120,496
Property, plant and equipment write-off	25,603	-
Write-down of inventories made/(reversed)	13,910	(11,248)
GST penalties (Note 33)		157,705
Other losses/(gains), net	356,836	(72,700)
Finance costs		
	2023	2022
The Group	\$	\$
From continuing operations:		
Interest expenses on:		
- bank loans	167,079	118,229
- bank overdraft	1,258	20
- bills payable to banks	121,704	139,960
	290,041	258,209
- lease liabilities	4,676	13,538
	294,717	271,747

For the financial year ended 31 December 2023

25 Finance costs (Cont'd)

The Group	2023 \$	2022 \$
From discontinued operations:		
Interest expenses on:		
- bank loans	967	25,909
- bank overdraft	3,444	2,117
- bills payable to banks	23,679	27,415
	28,090	55,441
- lease liabilities	71,151	201,809
	99,241	257,250

26 Loss for the year

Other than as disclosed elsewhere, loss for the year has been arrived after charging/(crediting):

	2023	2022
The Group	\$	\$
From continuing operations:		
Carriage outwards	-	187
Depreciation of property, plant and equipment	27,811	38,226
Depreciation of right-of-use assets	47,235	204,724
Electricity and water	13,750	25,501
Expected credit losses on trade and other receivables	115,765	648,150
Impairment of goodwill	98,068	_
Legal and professional fees	582,224	862,911
Short-term lease expenses	72,255	9,018
From discontinued operations:		
Carriage outwards	167,096	268,456
Chemical, lubricants and gas	298,195	423,276
Depreciation of property, plant and equipment	632,739	1,179,306
Depreciation of right-of-use assets	823,577	1,204,763
Electricity and water	746,934	892,781
Expected credit losses on trade and other receivables	257,687	111,606
Factory expenses	165,475	273,476
Legal and professional fees	67,245	95,145
Loss on disposal of subsidiaries	1,372,466	_
Loss on re-measurement of disposal group classified as held-for-sale	2,108,176	_
Repair and maintenance	266,865	368,969
Security services	51,542	55,402
Short-term lease expenses	5,165	397,470
Tooling services	141,556	96,816

For the financial year ended 31 December 2023

27 Taxation

	2023	2022
The Group	\$	\$
Current taxation		
- current year		
	-	_
Deferred taxation (Note 8)		
- origination and reversal of temporary differences	25,165	100,318
Tax expense	25,165	100,318
Attributable to:		
- Continuing operations	-	_
- Discontinued operations	25,165	100,318

The tax expense on the results of the financial year varies from the amount of income tax determined by applying the applicable rate of income tax on the accounting income due to the following:

	2023	2022
The Group	\$	\$
		(Restated)
Loss before taxation		
- Continuing operations	(3,330,368)	(7,372,813)
- Discontinued operations	(4,986,301)	(1,237,265)
	(8,316,669)	(8,610,078)
Tax at statutory rates applicable to different jurisdictions	(1,365,291)	(1,509,141)
Tax effect on non-deductible expenses	1,403,718	1,427,665
Tax effect on non-taxable income	(13,262)	(587,429)
Deferred tax assets on temporary differences not recognised		769,223
	25,165	100,318

Non-deductible expenses mainly relate to loss on disposal of subsidiaries and loss on re-measurement of disposal group classified as held-for-sale. Non-taxable income mainly relates to government grants.

Singapore

The corporate income tax rate applicable to the Group is 17% (2022 - 17%) for the financial year ended 31 December 2023.

<u>Malaysia</u>

The corporate income tax rate applicable to the Group is 24% (2022 - 24%) for the financial year ended 31 December 2023.

Thailand

The corporate income tax rate in Thailand is 20% (2022 - 20%) for the financial year ended 31 December 2023. Nonetheless, MCT (Thailand) Co., Ltd. is exempted from corporate income tax up to eight years (i.e. until the financial year ended 31 December 2022), under the Board of Investment of Thailand.

For the financial year ended 31 December 2023

27 Taxation (Cont'd)

The People's Republic of China

In accordance with the Enterprise Income Tax ("EIT") Law of the PRC, the PRC subsidiaries are subject to the applicable EIT rate of 25% (2022 - 25%) for the financial year ended 31 December 2023, except for a PRC subsidiary which is subject to a concessionary tax rate of 15% (2022 - 15%) as a high-tech enterprise established in the Special Economic Zone in Shanghai.

The PRC subsidiaries may have possible tax assessments obligation in the future with the tax authority. As management believes that the tax positions cannot be reliably measured prior to any meaningful discussion with the tax authority, if even necessary, the Group has not recognised any additional tax liability on these tax positions.

28 Discontinued operations

The discontinued operations comprise the subsidiaries, MCE Technologies Sdn Bhd and MCT Thailand Co. Ltd., disposed of during the current year (Note 6(d)) and the subsidiaries, MCE Technologies (Suzhou) Co., Ltd and MCE Corporation (Shanghai) Co., Ltd, in the disposal group classified as held-for-sale as at the reporting date (Note 13). All of the aforementioned subsidiaries are from the Metal business segment.

The results of the discontinued operations and the re-measurement of the disposal group classified as held-for-sale are as follows:

		2023	2022
The Group	Note	\$	\$
Revenue	21	20,086,834	22,450,617
Other income	22	170,483	46,357
Raw materials and consumables used		(9,266,279)	(9,425,794)
Changes in inventories of finished goods and work in progress		_	98,755
Employee benefits expense	23	(7,348,433)	(7,893,232)
Depreciation of property, plant and equipment	26	(632,739)	(1,179,306)
Depreciation of right-of-use assets	26	(823,577)	(1,204,763)
Expected credit losses on trade and other receivables	26	(257,687)	(111,606)
Other gains and losses	24	(356,836)	72,700
Finance costs	25	(99,241)	(257,250)
Other operating expenses	_	(2,978,184)	(3,833,743)
Loss before taxation from discontinued operations		(1,505,659)	(1,237,265)
Tax expense	_	(25,165)	(100,318)
Loss after taxation from discontinued operations		(1,530,824)	(1,337,583)
Loss on disposal of subsidiaries	26	(1,372,466)	_
Loss on re-measurement of disposal group to fair value less costs to sell	26	(2,108,176)	
Loss from discontinued operations for the year		(5,011,466)	(1,337,583)

For the financial year ended 31 December 2023

28 Discontinued operations (Cont'd)

The cash flows relating to the discontinued operations are as follows:

	The Group	2023 \$	2022 \$
	The Group	₽	₽
	Operating cash inflows/(outflows)	1,044,465	(512,970)
	Investing cash inflows	167,105	817,574
	Financing cash outflows	(923,326)	(2,238,439)
	Total cash inflows/(outflows)	288,244	(1,933,835)
29	Loss per share		
		2023	2022
	The Group		(Restated)
	From continuing and discontinued operations:		
	Loss for the year attributable to ordinary shareholders (\$)	(8,408,128)	(8,656,145)
	Weighted average number of ordinary shares:		
	Outstanding for purpose of basic earnings per share	642,514,775	555,036,385
	Outstanding for purpose of diluted earnings per share	642,514,775	555,036,385
	Basic loss per share (Singapore cent)	(1.31)	(1.56)
	Diluted loss per share (Singapore cent)	(1.31)	(1.56)
	From continuing operations:		
	Loss for the year attributable to ordinary shareholders (\$)	(3,396,662)	(7,318,562)
	Weighted average number of ordinary shares:		
	Outstanding for purpose of basic earnings per share	642,514,775	555,036,385
	Outstanding for purpose of diluted earnings per share	642,514,775	555,036,385
	Basic loss per share (Singapore cent)	(0.53)	(1.32)
	Diluted loss per share (Singapore cent)	(0.53)	(1.32)
	From discontinued operations:		
	Loss for the year attributable to ordinary shareholders (\$)	(5,011,466)	(1,337,583)
	Weighted average number of ordinary shares:		
	Outstanding for purpose of basic earnings per share	642,514,775	555,036,385
	Outstanding for purpose of diluted earnings per share	642,514,775	555,036,385
	Basic loss per share (Singapore cent)	(0.78)	(0.24)
	Diluted loss per share (Singapore cent)	(0.78)	(0.24)
		-	

As at 31 December 2023, 4,000,000 (2022 - 42,233,500) outstanding share options are excluded from the calculation of diluted earnings per share because their effect is anti-dilutive as the average market price of the Company's ordinary shares during the period does not exceed the exercise price of the share options.

For calculation of basic and diluted earnings per share, the number of ordinary shares and potentially ordinary shares are adjusted retrospectively for all periods presented to reflect the bonus element in the rights issue undertaken by the Company during the current year.

For the financial year ended 31 December 2023

30 **Equity-settled share-based payment transactions**

The Company adopted the MCE Share Option Scheme since 4 November 2003. The MCE Share Option Scheme is administered by the Remuneration Committee. Options are exercisable at a price based on the average of the last done prices for the shares of the Company on the Singapore Exchange Securities Trading Limited for five consecutive market days preceding the date of grant. The vesting period is one year from the date of grant. If the options remain unexercised after a period of five years for non-executive directors and ten years for executive directors and employees from the date of grant, the options expire. Options are cancelled by forfeiture if any director or employee ceases to be under appointment or employment of the Company or any of its subsidiaries within the Group before the options vest.

The MCE Share Option Scheme expired on or about 3 November 2013. At the Annual General Meeting on 25 April 2014, the MCE Share Option Scheme 2014 was adopted by the Company's shareholders to replace the MCE Share Option Scheme.

Details of options granted to directors and employees under the MCE Share Option Scheme and MCE Share Option Scheme 2014 are as follows:

Date of grant	Balance at 1.1.2022	Options granted	Options forfeited	Options exercised	Balance at 31.12.2022	Options granted	Options forfeited	Options exercised	Balance at 31.12.2023
4.9.2013 ⁽ⁱ⁾	3,020,000	-	(800,000)	-	2,220,000	-	(2,220,000)	-	-
22.6.2018 (ii)	4,635,000		(1,895,000)	-	2,740,000	-	(1,420,000)	-	1,320,000
30.6.2021 ⁽ⁱ⁾	30,092,000	-	(3,695,500)	-	26,396,500	-	(4,868,500)	-	21,528,000
30.11.2021 ⁽ⁱ⁾	11,877,000	-	(1,000,000)	-	10,877,000	-	(9,877,000)	-	1,000,000
	49,624,000	-	(7,390,500)	-	42,233,500	-	(18,385,500)	-	23,848,000

For directors and employees (i)

For employees (ii)

The number and weighted average exercise prices of share options are as follows:

	Weighted average exercise price	Number of options	Weighted average exercise price	Number of options
	2023	2023	2022	2022
	\$		\$	
Outstanding at beginning of year	0.053	42,233,500	0.053	49,624,000
Forfeited during the year	0.053	(18,385,500)	0.049	(7,390,500)
Outstanding at end of year	0.053	23,848,000	0.053	42,233,500
Exercisable at end of year	0.054	23,848,000	0.053	42,233,500

For the financial year ended 31 December 2023

30 Equity-settled share-based payment transactions (Cont'd)

The following table summarises information about options outstanding at the end of the reporting period:

Exercise price	Number of options	Weighted average remaining contractual life (years)	Exercise price	Number of options	Weighted average remaining contractual life (years)
2023	2023	2023	2022	2022	2022
\$0.05	-	-	\$0.05	2,220,000	0.68
\$0.034	1,320,000	5.48	\$0.034	2,740,000	6.48
\$0.055	22,528,000	7.50	\$0.055	37,273,500	8.50
	23,848,000	5.77		42,233,500	6.77

31 Leases

Where the Group is the lessee,

The Group leases factory and office premises for operations. The leases typically run for a period of one to three years, with an option to renew the lease after that date. The Group also leases office equipment with contract terms of one to five years. In addition, the Group leases machineries and motor vehicles under hire purchase arrangement with lease period of three to five years. Some of these machineries are leased by the Company and transferred to its subsidiaries for use in operations. Lease payments are made on a monthly basis and renegotiated every few years to reflect market rentals. There are no externally imposed covenants on the lease arrangements.

Information about leases for which the Group is a lessee is presented in Note 4 and Note 17 to the financial statements.

32 Capital commitments

There are no capital expenditures contracted for at the end of the reporting period but not recognised in the financial statements.

33 GST bills of demand from the Royal Malaysian Customs Department

In between March 2022 and August 2022, the subsidiaries of the Group, Gainhealth Digital Sdn Bhd ("Gainhealth Digital") and MCE Technologies Sdn Bhd ("MCE Technologies"), had each received three bills of demand from the Royal Malaysian Customs Department (the "Customs Authority") for goods-and-services-tax ("GST") and consequential penalties (collectively, the "Claims"). The aggregate amounts demanded by the Customs Authority pursuant to the Claims against Gainhealth Digital and MCE Technologies were approximately RM2,660,000 (S\$798,000) and RM2,370,000 (S\$711,000), respectively.

The Claims were made by the Customs Authority in respect of 6% GST allegedly undercharged on intra group invoices and invoices issued to third party companies which were licensed manufacturing warehouses and a third party company located in the free industrial zone of Malaysia.

The Company, Gainhealth Digital and MCE Technologies disputed the alleged Claims and had appointed Lee Hishammuddin Allen and Gledhill (the "Counsel") for the judicial review applications filed before the Kuala Lumpur High Court to challenge the Claims (the "Judicial Review Applications"). The court hearings for the Judicial Review Applications have been fixed in September 2024. Prior to the court decision, the Group shall continue to make monthly instalment payment of RM125,000 (S\$37,000) for the Claims amounts due to the Customs Authority.

For the financial year ended 31 December 2023

33 GST bills of demand from the Royal Malaysian Customs Department (Cont'd)

The Claims were identified as those being claimed in separately (i) the period prior to 1 January 2017 (the "pre-2017 Claims") and (ii) the period from 1 January 2017 (the "post-2017 Claims"). Based on legal advice from the Counsel, management had determined it to be not probable but also not remote that the Group would be held liable for the post-2017 Claims due to legislative factors, and therefore assessed the post-2017 Claims due to the Customs Authority to be a contingent liability.

Consequently, for the year ended 31 December 2022, the Group recognised in profit or loss the GST penalties of RM1,037,000 (S\$326,000) in respect of the pre-2017 Claims paid to the Customs Authority (Note 24), and as at 31 December 2022, there was a contingent liability of RM3,993,000 (S\$1,183,000) in respect of the post-2017 Claims due to the Customs Authority.

During the year ended 31 December 2023, the Group made instalment payments of RM1,843,000 (S\$530,000) in respect of the post-2017 Claims to the Customs Authority which had been recognised as GST recoverable as at the reporting date (Note 10), and as at 31 December 2023, there was a remaining contingent liability of RM2,150,000 (S\$653,000) in respect of the post-2017 Claims still due to the Customs Authority.

34 Operating segments

The Group has two business segments: Metal and Healthcare. For its metal business, the Group is organised into business units based on their geographical locations, namely Singapore, Thailand, Malaysia and China. For healthcare business, the geographical location is solely in Singapore.

There are no operating segments that have been aggregated to form the above reportable operating segments.

The Group's CEO, who is the chief operating decision maker, monitors the operating results of its business units for the purpose of making decisions about resource allocation and performance assessment.

Information regarding the results of each reportable segment is included in the following tables. Performance is measured based on segment profit (before interest, taxation and unallocated expenses), as included in the internal management reports that are reviewed by the Group's CEO, which in certain respects, as explained in the following tables, is different from profit in the consolidated financial statements. Segment profit is used to measure performance as management believes that such information is the most relevant in evaluating the results of certain segments relative to other entities that operate within these industries.

Inter-segment pricing is determined on an arm's length basis.

The Group's finance costs and income taxes are managed on a group basis and are not allocated to operating segments.

12 F

For the financial year ended 31 December 2023

Operating segments (Cont'd)

			2023		
	Metal (Continuing)	Metal (Discontinued)	Metal Sub-total	Healthcare (Continuing)	The Group
	\$	\$	\$	\$	\$
Total revenue	4,221,691	20,086,834	24,308,525	391,703	24,700,228
Segment loss	(828,553)	(4,887,060)	(5,715,613)	(832,062)	(6,547,675)
Finance costs	(176,025)	(99,241)	(275,266)	(118,692)	(393,958)
Unallocated expenses (i)	(1,354,065)	-	(1,354,065)	(20,971)	(1,375,036)
Loss before taxation	(2,358,643)	(4,986,301)	(7,344,944)	(971,725)	(8,316,669)
Tax expense		(25,165)	(25,165)	_	(25,165)
Loss for the year	(2,358,643)	(5,011,466)	(7,370,109)	(971,725)	(8,341,834)
Other segment information:					
Segment assets	1,075,375	3,247,558	4,322,933	3,651,352	7,974,285
Segment liabilities	3,895,401	2,903,458	6,798,859	1,668,731	8,467,590
Non-current assets:					
Property, plant and					
equipment	57,200	_	57,200	8,316	65,516
Right-of-use assets	29,853	_	29,853	_	29,853
Additions of property, plant and equipment	_	413,786	413,786	3,639	417,425
Additions right-of-use assets	47,266	59,784	107,050	_	107,050
Depreciation of property, plant and equipment	9,386	632,739	642,125	18,425	660,550
Depreciation of right-of-use assets	22,440	823,577	846,017	24,795	870,812
Loss on disposal of property, plant and equipment	-	285,943	285,943	86,825	372,768
Loss/(Gain) on disposal of right-of-use assets	-	61,941	61,941	(3,332)	58,609
Impairment of property, plant and equipment	_	32,745	32,745	_	32,745
Impairment of goodwill	-	_	-	98,068	98,068
Loss on disposal of subsidiaries	-	1,372,466	1,372,466	-	1,372,466
Loss on re-measurement of disposal group classified as held for sale	_	2,108,176	2,108,176	_	2,108,176
Property, plant and equipment write off	-	25,603	25,603	-	25,603
Write-down on inventories made	-	13,910	13,910	-	13,910

⁽i) Unallocated expenses relate to directors' remuneration and other corporate related expenses.

For the financial year ended 31 December 2023

Operating segments (Cont'd) 34

	Metal (Continuing)	Metal (Discontinued)	2022 Metal Sub-total	Healthcare (Continuing)	The Group
	\$	\$	\$	\$	\$
Total revenue	9,353,938	22,450,617	31,804,555	2,033,402	33,837,957
Segment loss	(1,800,787)	(980,015)	(2,780,802)	(3,746,804)	(6,527,606)
Finance costs	(141,320)	(257,250)	(398,570)	(130,427)	(528,997)
Unallocated expenses (i)	(831,491)	_	(831,491)	(721,984)	(1,553,475)
Loss before taxation	(2,773,598)	(1,237,265)	(4,010,863)	(4,599,215)	(8,610,078)
Tax expense	_	(100,318)	(100,318)	_	(100,318)
Loss for the year	(2,773,598)	(1,337,583)	(4,111,181)	(4,599,215)	(8,710,396)
Other segment information:					
Segment assets	2,537,026	18,052,782	20,589,808	1,635,025	22,224,833
Segment liabilities	5,515,247	8,799,161	14,314,408	2,909,697	17,224,105
Non-current assets:					
Property, plant and equipment	66,585	2,188,286	2,254,871	228,545	2,483,416
Right-of-use assets	5,026	3,965,531	3,970,557	148,764	4,119,321
Additions of property, plant and equipment	33,780	218,932	252,712	241,436	494,148
Additions right-of-use assets	_	102,754	102,754	439,995	542,749
Depreciation of property, plant and equipment	20,642	1,179,306	1,199,948	17,584	1,217,532
Depreciation of right-of-use assets	60,313	1,204,763	1,265,076	144,411	1,409,487
Loss/(Gain) on disposal of property, plant and equipment	295	(162,704)	(162,409)	-	(162,409)
Gain on disposal of right-of- use assets	_	_	-	(2,765)	(2,765)
Impairment of property, plant and equipment	_	120,496	120,496	-	120,496
Write-down on inventories reversed	_	(11,248)	(11,248)	-	(11,248)
Share-based payment transactions	627,085	_	627,085	-	627,085

Unallocated expenses relate to directors' remuneration and other corporate related expenses.

For the financial year ended 31 December 2023

35 Financial risk management objectives and policies

The Group and the Company have documented financial risk management policies. These policies set out the Group's and the Company's overall business strategies and its risk management philosophy. The Group and the Company are exposed to financial risks arising from its operations and the use of financial instruments. The key financial risks include credit risk, liquidity risk, interest rate risk, foreign currency risk and market price risk. The Group's and the Company's overall risk management programme focuses on the unpredictability of financial markets and seeks to minimise adverse effects from the unpredictability of financial markets on the Group's and the Company's financial performance.

The Group's and the Company's risk management policies are established to identify and analyse the risks faced by the Group and the Company, to set appropriate risk limits and controls, and to monitor risks and adherence to limits. Risk management policies and systems are reviewed regularly to reflect changes in market conditions and the Group's and the Company's activities. The Group and the Company, through their training and management standards and procedures, aim to develop a disciplined and constructive control environment in which all employees understand their roles and obligations.

There has been no change to the Group's and the Company's exposure to these financial risks or the manner in which they manage and measure the risks. Market risk exposures are measured using sensitivity analysis for interest rate risk and foreign currency risk.

The Group and the Company do not hold or issue derivative financial instruments for trading purposes or to hedge against fluctuations, if any, in interest rates and foreign exchange.

35.1 Credit risk

Credit risk is the risk that one party to a financial instrument will fail to discharge an obligation and cause the Group or the Company to incur a financial loss. The Group's and the Company's exposure to credit risk arises primarily from trade and other receivables. For trade receivables, the Group and the Company adopt the practice of dealing only with those customers of appropriate credit history, and obtaining sufficient security where appropriate to mitigate credit risk. For other financial assets, the Group and the Company adopt the policy of dealing only with high credit quality counterparties.

The Group's and the Company's objective is to seek continual growth while minimising losses incurred due to increased credit risk exposure.

The Group and the Company have established a credit policy under which the creditworthiness of each new customer is evaluated individually before the Group and the Company grant credit to the customer. Credit limits are established for each customer, which represents the maximum open amount without requiring approval from the directors. Payments will be required to be made upfront by customers which do not meet the Group's and the Company's credit requirements.

Amounts due from customers are closely monitored and reviewed on a regular basis to identify any non-payment or delay in payment, and to understand the reasons, so that appropriate actions can be taken promptly. Through on-going credit monitoring and existing collection procedures in place, credit risk is mitigated substantially.

Amount not paid after the credit period granted will be considered past due. The credit terms granted to customers are based on the Group's and the Company's assessment of their creditworthiness and in accordance with the Group's and the Company's policy.

The Group's trade receivables comprise one major debtor (2022 - two major debtors) that represented 55% (2022 - 53%) of trade receivables. The Company's trade receivables (excluding trade amounts due from subsidiaries) comprise one major debtor (2022 - two major debtors) that represented 80% (2022 - 34%) of trade receivables.

For the financial year ended 31 December 2023

35 Financial risk management objectives and policies (Cont'd)

35.1 Credit risk (Cont'd)

The Group and the Company have trade and other receivables and cash and bank balances that are subject to the expected credit loss model.

Trade receivables

The Group and the Company apply the SFRS(I) 9 simplified approach to measuring expected credit losses ("ECLs") which uses a lifetime ECL allowance for all trade receivables.

To measure the ECLs, trade receivables have been grouped based on shared credit risk characteristics and the days past due. The expected loss rates are based on the payment profiles of sales over a period of 36 months and the corresponding historical credit losses experienced within this period. The historical loss rates are adjusted to reflect current and forward-looking information on macroeconomic factors affecting the ability of the customers to settle the trade receivables. The Group and the Company have identified the GDP and the unemployment rate of the countries in which it operates to be the most relevant factors and accordingly adjusts the historical loss rates based on expected changes in these factors.

On that basis, below is the information about the credit risk exposure on the Group's and the Company's trade receivables using provision matrix:

	Current	Past due 0 to 30 days	Past due 31 to 60 days	Past due 61 to 90 days	Past due more than 90 days	Total
The Group	\$	\$	\$	\$	\$	\$
2023						
Gross carrying amount	36,896	15,124	74,354	14,649	447,735	588,758
Expected credit loss rate (%)	-	-	-	-	32.4%	-
Loss allowance	_	_	-	-	144,838	144,838
2022 (Restated)						
Gross carrying amount	6,578,978	160,003	252,044	233,205	717,493	7,941,723
Expected credit loss rate (%)	0,570,770	100,003	232,044	233,203	92.0%	7,771,723
Loss allowance	_	_	_	_	659,807	659,807
2035 attorrained					037,007	037,007
		Past due	Past due	Past due	Past due	
	Current	0 to 30 days	31 to 60 days	61 to 90 days	more than 90 days	Total
The Company	\$	\$	\$	\$	\$	\$
The company	Ψ	Ψ	Ψ	Ψ	Ψ	Ψ
2023						
Gross carrying amount	-	7,373	32,472	-	367,540	407,385
Expected credit loss rate (%)	-	-	-	-	19.2%	-
Loss allowance		_		_	70,596	70,596
2022						
Gross carrying amount	997,495	81,751	103,970	133,766	883,186	2,200,168
Expected credit loss rate (%)	_	_	_	_	28.3%	_
Loss allowance, as restated	_		_		250,018	250,018

For the financial year ended 31 December 2023

35 Financial risk management objectives and policies (Cont'd)

35.1 Credit risk (Cont'd)

Trade receivables (Cont'd)

Trade receivables are written off when there is no reasonable expectation of recovery. Indicators that there is no reasonable expectation of recovery include, among others, the failure of a debtor to engage in a repayment plan with the Group and the Company.

Other receivables

Loss allowance for other receivables which is assessed to have low credit risk is measured at an amount equal to 12-month ECLs. The ECLs on other receivables are estimated by reference to track record of the counterparties, their business and financial conditions where information is available, and knowledge of any events or circumstances impeding recovery of the amounts.

Amounts due from subsidiaries (non-trade)

Except for the non-trade amounts due from certain subsidiaries which are credit-impaired, the non-trade amounts due from subsidiaries are considered to have low credit risk as the Company has control over the operating, investing and financing activities of its subsidiaries. The use of advances to assist with the subsidiaries' cash flow management is in line with the Group's capital management. There has been no significant increase in the credit risk of these non-trade amounts due from subsidiaries since initial recognition. In determining the ECLs, management has taken into account the finances and business performance of the subsidiaries, and a forward-looking analysis of the financial performance of operations of the subsidiaries.

Exposure to credit risk

The Group's and the Company's major classes of financial assets are bank deposits and trade receivables. Cash is held with established financial institutions.

As the Group and the Company do not hold any collateral, the maximum exposure to credit risk for each class of financial instruments is the carrying amount of that class of financial instruments presented on the statements of financial position, except for letters of financial support and corporate guarantee issued by the Company to and on behalf of a subsidiary.

The Company has given formal undertakings, which are unsecured, to provide financial support to certain subsidiaries in the Group.

At the end of the reporting period, the Company has issued corporate guarantee to a bank for the borrowings undertaken by a subsidiary, comprising loan and bills payable. These bank borrowings amounted to \$1,249,039 (2022 - \$1,937,757) at the end of reporting period. The credit risk, being the principal risk to which the Company is exposed, represents the loss that would be recognised upon a default by the subsidiary.

The current interest rates charged by the lender on the loans to the subsidiary are at market rates and are consistent with the borrowing costs of the subsidiary without any corporate quarantee.

At the end of the reporting period, the Company has recognised financial guarantee liabilities of \$1,249,039 (2022: \$438,723) relating to the expected credit losses for a corporate guarantee issued by the Company to banks for the borrowings of a subsidiary.

Management continually monitors the risk and has established processes including performing credit evaluations of the parties for which the Group provides corporate guarantees. Corporate guarantees are only for intra-group financing purposes and given by the Company on behalf of its subsidiaries.

ANNUAL REPORT **2023** META HEALTH LIMITED 13

For the financial year ended 31 December 2023

35 Financial risk management objectives and policies (Cont'd)

35.2 Liquidity risk

Liquidity risk is the risk that the Group and the Company will encounter difficulty in raising funds to meet commitments associated with financial instruments that are settled by delivering cash or another financial asset. Liquidity risk may result from an inability to sell a financial asset quickly at close to its fair value.

The Group's and the Company's exposure to liquidity risk arises primarily from mismatches of the maturities of financial assets and liabilities. The Group's and the Company's objective is to maintain a balance between continuity of funding and flexibility through the use of stand-by credit facilities.

The table below analyses the maturity profile of the Group's and the Company's financial liabilities (excluding those attributable to the disposal group classified as held-for-sale) based on contractual undiscounted cash flows:

	Carrying amount	Contractual cash flows	Less than 1 year	Between 1 and 5 years	More than 5 years
The Group	\$	\$	\$	\$	\$
2023					
Non-derivative financial liabilities					
Borrowings (Note 16)	3,929,287	4,080,653	2,532,193	1,548,460	-
Lease liabilities (Note 17)	30,368	31,201	31,201	-	-
Trade and other payables (Note 18)	1,599,842	1,599,842	1,599,842	_	
	5,559,497	5,711,696	4,163,236	1,548,460	
2022					
Non-derivative financial liabilities					
Borrowings (Note 16)	5,860,253	6,013,132	3,875,853	2,137,279	-
Lease liabilities (Note 17)	2,430,105	2,766,459	1,078,750	1,147,069	540,640
Trade and other payables, as restated (Note 18)	8,682,115	8,682,115	8,682,115	-	
	16,972,473	17,461,706	13,636,718	3,284,348	540,640

For the financial year ended 31 December 2023

35 Financial risk management objectives and policies (Cont'd)

35.2 Liquidity risk (Cont'd)

	Carrying amount	Contractual cash flows	Less than 1 year	Between 1 and 5 years
The Company	\$	\$	\$	\$
2023				
Non-derivative financial liabilities				
Borrowings (Note 16)	2,632,627	2,675,825	2,022,383	653,442
Lease liabilities (Note 17)	30,368	31,201	31,201	-
Trade and other payables (Note 18)	8,488,298	8,488,298	8,488,298	
	11,151,293	11,195,324	10,541,882	653,442
2022				
Non-derivative financial liabilities				
Borrowings (Note 16)	3,866,568	3,982,132	2,208,830	1,773,302
Lease liabilities (Note 17)	63,646	71,344	71,344	-
Trade and other payables, as restated (Note 18)	6,929,748	6,929,748	6,929,748	
	10,859,962	10,983,224	9,209,922	1,773,302

The Group and the Company ensure that there are adequate funds to meet all their obligations in a timely and cost-effective manner. The Group and the Company maintain sufficient level of cash and bank balances and have available adequate amount of committed credit facilities from financial institutions to meet their working capital requirements. The Group and the Company receives continuing financial support from a substantial shareholder.

35.3 Interest rate risk

Interest rate risk is the risk that the fair value or future cash flows of the Group's and the Company's financial instruments will fluctuate because of changes in market interest rates.

The Group's and the Company's exposure to interest rate risk arises primarily from certain bank loans, bank overdraft, bills payable to banks and bank balances at floating rates. Leases and other bank loans bear interest at fixed rates. All other financial assets and liabilities are interest-free.

For the financial year ended 31 December 2023

35 Financial risk management objectives and policies (Cont'd)

35.3 Interest rate risk (cont'd)

At the end of the reporting period, the carrying amount of the interest-bearing financial instruments (excluding those attributable to the disposal group classified as held-for-sale) is as follows:

	The Group		The Co	mpany
	2023	2022	2023	2022
	\$	\$	\$	\$
Fixed rate instruments				
Financial liabilities				
- bank loans	(2,124,868)	(3,293,884)	(1,732,627)	(2,786,421)
- lease liabilities	(30,368)	(2,430,105)	(30,368)	(63,646)
	(2,155,236)	(5,723,989)	(1,762,995)	(2,850,067)
Variable rate instruments				
Financial assets				
- bank balances	3,366,401	3,218,224	1,214,927	530,351
Financial liabilities				
- bank loans	(1,804,419)	(300,000)	(900,000)	(300,000)
- bills payable to banks		(2,266,369)	_	(376,767)
	(1,804,419)	(2,566,369)	(900,000)	(676,767)
	1,561,982	651,855	314,927	(146,416)

Fair value sensitivity analysis for fixed rate instruments

The Group and the Company do not account for any fixed rate assets or liabilities of fair value through profit or loss. Therefore, a change in interest rates at the end of the reporting period would not affect profit or loss.

Cash flow sensitivity analysis for variable rate instruments

At the end of the reporting period, if interest rates had been 100 (2022 - 100) basis points higher/lower with all other variables held constant, the Group's and the Company's loss net of tax and equity would have been \$15,620 (2022 - \$6,519) higher/lower and \$3,149 (2022 - \$1,464) lower/higher, respectively, arising as a result of higher/lower interest expense on floating rate bank loans, bank overdraft and bills payable to banks, offset by higher/lower interest income from floating rate bank balances, and vice versa.

The magnitude represents management's assessment of the likely movement in interest rates under normal economic conditions. This analysis has not taken into account the associated tax effects and assumes that all other variables, in particular foreign currency rates, remain constant.

The Group's and the Company's policy is to obtain the most favourable interest rates available without increasing its interest rate exposure.

For the financial year ended 31 December 2023

35 Financial risk management objectives and policies (Cont'd)

35.4 Foreign currency risk

Foreign currency risk is the risk that the value of a financial instrument will fluctuate due to changes in foreign exchange rates. Foreign currency risk arises when transactions are denominated in foreign currencies.

The Group and the Company have transactional currency exposures arising from transactions that are denominated in a currency other than the respective functional currencies of group entities, namely Malaysian Ringgit, Thai Baht and Renminbi for the subsidiaries in Malaysia, Thailand and the PRC respectively, and Singapore Dollar for the Company and its Singapore incorporated subsidiary. The foreign currency in which these transactions are denominated is primarily United States Dollar. Arising from the Group's and the Company's sales and purchases denominated in United States Dollar, the Group's and the Company's trade receivable and trade payable balances at the end of the reporting period have similar exposures.

At the end of the reporting period, the Company has balances due from/to subsidiaries, which are denominated in Renminbi, Thai Baht and United States Dollar. The Company also holds cash at banks denominated in United States Dollar for working capital purposes. In addition, certain borrowings obtained by the Company for trade financing purposes are denominated in United States Dollar.

Consequently, the Group and the Company are exposed to movements in foreign currency exchange rates.

The Group's and the Company's exposures in financial instruments to the various foreign currencies (other than the respective functional currencies of group entities) are mainly as follows:

	Renminbi	United States Dollar
The Group	\$	\$
2023		
Trade and other receivables	9,018	461,524
Cash and bank balances	9,931	34,201
Trade and other payables	(6,572)	(346,835)
Net exposure	12,377	148,890
2022		
Trade and other receivables	390,387	5,533,021
Cash and bank balances	755,922	853,931
Trade and other payables	(3,954,449)	(940,264)
Net exposure	(2,808,140)	5,446,688

For the financial year ended 31 December 2023

35 Financial risk management objectives and policies (Cont'd)

35.4 Foreign currency risk (Cont'd)

	Renminbi	United States Dollar
The Company	\$	\$
2023		
Trade and other receivables	332	337,804
Cash and bank balances	-	14,754
Trade and other payables	(1,398,142)	(4,644,478)
Net exposure	(1,397,810)	(4,291,920)
2022		
Trade and other receivables	440,700	979,375
Cash and bank balances	_	93,029
Trade and other payables	(1,450,009)	(4,504,601)
Net exposure	(1,009,309)	(3,432,197)

Sensitivity analysis for foreign currency risk

The following table demonstrates the sensitivity to a reasonably possible change in the Renminbi (RMB) and United States Dollar (USD) exchange rates (against Singapore Dollar), with all other variables held constant, of the Group's and the Company's results net of tax and equity.

		The Group		The Company	
		2023	2022	2023	2022
		\$	\$	\$	\$
RMB	- strengthened 5% (2022: 5%)	619	(140,407)	(69,891)	(50,465)
	- weakened 5% (2022: 5%)	(619)	140,407	69,891	50,465
USD	- strengthened 5% (2022: 5%)	7,445	272,334	(214,596)	(171,610)
	- weakened 5% (2022: 5%)	(7,445)	(272,334)	214,596	171,610

35.5 Market price risk

Market price risk is the risk that the value of a financial instrument will fluctuate due to changes in market prices.

The Group and the Company do not hold any quoted or marketable financial instruments, hence, are not exposed to any movement in market prices.

For the financial year ended 31 December 2023

36 Capital management

The Group's and the Company's objectives when managing capital are:

- (a) To safeguard the Group's and the Company's ability to continue as going concern;
- (b) To support the Group's and the Company's stability and growth;
- (c) To provide capital for the purpose of strengthening the Group's and the Company's risk management capability; and
- (d) To provide an adequate return to shareholders.

The Group and the Company actively and regularly review and manage its capital structure to ensure optimal capital structure and shareholder returns, taking into consideration the future capital requirements of the Group and the Company, and capital efficiency, prevailing and projected profitability, projected operating cash flows, projected capital expenditures and projected strategic investment opportunities. The Group and the Company currently do not adopt any formal dividend policy.

There were no changes in the Group's and the Company's approach to capital management during the financial year.

The Group and the Company are not subject to externally imposed capital requirements, except as disclosed below.

The subsidiaries in the PRC are required by the relevant laws and regulations of the PRC to contribute to and maintain a non-distributable statutory reserve fund whose utilisation is restricted. This externally imposed capital requirement has been complied with by the PRC subsidiaries for the financial years ended 31 December 2023 and 2022.

The Group and the Company monitor capital using a gearing ratio, which is net debt divided by total capital plus net debt. Net debt comprises borrowings, lease liabilities and trade and other payables, less cash and bank balances. Total capital represents equity attributable to owners of the Company less the PRC subsidiaries' restricted statutory reserve fund.

	The Group		The Co	mpany
	2023	2022	2023	2022
	\$	\$	\$	\$
		(Restated)		(Restated)
Borrowings (Note 16)	3,929,287	5,860,253	2,632,627	3,866,568
Lease liabilities (Note 17)	30,368	2,430,105	30,368	63,646
Trade and other payables (Note 18)	1,599,842	8,682,115	8,488,298	6,929,748
Total debt	5,559,497	16,972,473	11,151,293	10,859,962
Less: Cash and bank balances (Note 12)	(3,366,401)	(3,218,224)	(1,214,927)	(530,351)
Net debt	2,193,096	13,754,249	9,936,366	10,329,611
Equity attributable to owners of the Company	(497,305)	5,063,022	(4,793,470)	3,051,581
Less: Statutory reserve (Note 15)	(565,844)	(565,844)	_	
Total capital	(1,063,149)	4,497,178	(4,793,470)	3,051,581
Total capital and net debt	1,129,947	18,251,427	5,142,896	13,381,192
Gearing ratio	194%	75%	193%	78%

For the financial year ended 31 December 2023

37 Financial instruments

Accounting classifications of financial assets and financial liabilities

The carrying amounts of financial assets and financial liabilities in each category are as follows:

	Amortised cost	Other financial liabilities at amortised cost	Total
The Group	\$	\$	\$
2023			
Financial assets			
Trade and other receivables (Note 10)	1,169,451	-	1,169,451
Cash and bank balances (Note 12)	3,366,401	_	3,366,401
	4,535,852	_	4,535,852
Financial liabilities			
Borrowings (Note 16)	_	3,929,287	3,929,287
Lease liabilities (Note 17)	_	30,368	30,368
Trade and other payables (Note 18)	_	1,599,842	1,599,842
	_	5,559,497	5,559,497
2022			
<u>Financial assets</u>			
Trade and other receivables, as restated (Note 10)	8,175,899	_	8,175,899
Cash and bank balances (Note 12)	3,218,224	_	3,218,224
	11,394,123	-	11,394,123
Financial liabilities			
Borrowings (Note 16)	_	5,860,253	5,860,253
Lease liabilities (Note 17)	_	2,430,105	2,430,105
Trade and other payables, as restated (Note 18)	_	8,682,115	8,682,115
		16,972,473	16,972,473

For the financial year ended 31 December 2023

37 Financial instruments (Cont'd)

Accounting classifications of financial assets and financial liabilities (Cont'd)

	Amortised cost	Other financial liabilities at amortised cost	Total
The Company	\$	\$	\$
2023			
Financial assets			
Trade and other receivables (Note 10)	2,014,030	-	2,014,030
Cash and bank balances (Note 12)	1,214,927	_	1,214,927
	3,228,957	_	3,228,957
Financial liabilities			
Borrowings (Note 16)	-	2,632,627	2,632,627
Lease liabilities (Note 17)	_	30,368	30,368
Trade and other payables (Note 18)	_	8,488,298	8,488,298
	_	11,151,293	11,151,293
2022			
Financial assets			
Trade and other receivables, as restated (Note 10)	2,989,445	_	2,989,445
Cash and bank balances (Note 12)	530,351	_	530,351
	3,519,796		3,519,796
Financial liabilities			
Borrowings (Note 16)	_	3,866,568	3,866,568
Lease liabilities (Note 17)	_	63,646	63,646
Trade and other payables, as restated (Note 18)		6,929,748	6,929,748
	_	10,859,962	10,859,962

Financial assets and financial liabilities subject to enforceable master netting arrangements that are not otherwise setoff

The Group and the Company regularly purchase raw materials from and sell finished products to two counterparties. The Group and the Company and both counterparties do not have an arrangement to settle the amount due to or from each other on a net basis but have the right to set off in the case of default and insolvency or bankruptcy.

For the financial year ended 31 December 2023

37 Financial instruments (Cont'd)

Financial assets and financial liabilities subject to enforceable master netting arrangements that are not otherwise setoff (Cont'd)

The Group's trade receivables and trade payables subject to an enforceable master netting arrangement that are not otherwise set-off are as follows:

	Related		
	amounts not		
		set off in the	
		statement of	
	Carrying	financial	Net
The Group	amounts	position	amounts
	\$	\$	\$
2023			
Trade receivables	-	-	-
Trade payables	-	-	-
2022			
Trade receivables	2,091,763	(31,658)	2,060,105
Trade payables	31,658	(31,658)	_

Transferred financial assets that are not derecognised in their entirety

	The Group		The Company	
	2023	2022	2023	2022
	\$	\$	\$	\$
Carrying amount of assets:				
Trade receivables (Note 10)	-	462,109	-	-
Carrying amount of associated liabilities:				
Bills payable to banks (Note 16.3)		(2,266,369)	_	(376,767)

38 Fair value measurement

Definition of fair value

SFRS(I) define fair value as the price that would be received to sell an asset or paid to transfer a liability in an orderly transaction between market participants at the measurement date.

Fair value hierarchy

The table below analyses financial instruments carried at fair value, by valuation method. The different levels have been defined as follows:

- Level 1: guoted prices (unadjusted) in active markets for identical assets or liabilities;
- Level 2: inputs other than quoted prices included within Level 1 that are observable for the asset or liability, either directly (i.e. as prices) or indirectly (i.e. derived from prices); and
- Level 3: inputs for the assets or liability that are not based on observable market data (unobservable inputs).

For the financial year ended 31 December 2023

38 Fair value measurement (Cont'd)

Fair value hierarchy (Cont'd)

Financial assets and liabilities measured at fair value

	Level 1	Level 2	Level 3	Total
The Group	\$	\$	\$	\$
2023				
Other investments of FVOCI	-	-	18,407	18,407
Contingent consideration payable	_	-	15,009	15,009
2022				
Other investments of FVOCI	_	_	405,480	405,480
Contingent consideration payable	-	_	_	_

Unquoted equity investments

Unquoted equity investments are valued by applying a market based approach, specifically the guideline publicly trade company method, which applies the enterprise value to sales multiple of identified comparable companies to the financial results of the investee.

Contingent consideration payable

Contingent consideration payable is measured at fair value by discounting the payment back to the acquisition date or to the reporting date.

Financial assets and liabilities not measured at fair value but for which fair values are disclosed

The Group	Level 1 \$	Level 2 \$	Level 3	Total \$
2023 Long-term bank loans	_		2,914,333	2,914,333
2022 Long-term bank loans	-	-	3,435,164	3,435,164
The Company				
2023 Long-term bank loans	-	-	1,640,413	1,640,413
2022 Long-term bank loans	-	_	2,895,685	2,895,685

Long-term bank loans

The carrying amounts of interest-bearing loans that reprice within six months of the end of the reporting period approximate their fair values. The fair values of all other interest-bearing loans are calculated based on discounted expected future principal and interest cash flows.

For the financial year ended 31 December 2023

38 Fair value measurement (Cont'd)

Fair value hierarchy (Cont'd)

Financial assets and liabilities not measured at fair value but for which fair values are disclosed (Cont'd)

Current financial assets and liabilities

The fair value of current financial assets and liabilities, including cash and cash equivalents, trade and other receivables, trade and other payables, and current portion of borrowings, approximate their carrying amounts due to their short-term maturities

39 Irregularities concerning Gainhealth

In March 2023, the Company first discovered the alleged irregularities relating to certain receivables, sales and cost of sales (the "Allegations") of a subsidiary, Gainhealth Pte Ltd ("Gainhealth"), while the group management team was following up on outstanding receivables and collections. The Company was made aware of two police reports on around 25 March 2023 and 27 March 2023 which had been made concerning the Allegations by two customers of Gainhealth, who claimed that the receivable balances due from and sale transactions with them were non-existent. The Allegations involved a key management personnel, who was not a director, (the "Officer") of another subsidiary, 5Digital Pte Ltd ("5Digital"), which was the intermediate holding company of Gainhealth.

In April 2023, based on preliminary internal investigations, the Company had reasonable grounds to believe that the Officer had deceived and/or sought to deceive the Company and its subsidiaries, which contravened the terms of his employment contract and his duties, and constituted gross misconduct. On 11 April 2023, the Officer's employment was terminated with immediate effect, and the Company lodged a police report in respect of the Allegations.

In May 2023, the Company had provided to the relevant investigating officer of the Singapore Police Force additional information and related materials arising from its on-going internal investigations. On 17 May 2023, after consulting with the Company's legal counsel, Gainhealth and 5Digital had commenced legal proceedings in the High Court of Singapore against (i) the Officer; (ii) a former director of a subsidiary (the "Former Director"); and (iii) certain entities which were not part of the Group (the "Entities") (collectively, the "Defendants"), all as allegedly involved in the deceit (the "Suit") to, among others, recover the losses and wrongful payments made in connection thereto which were identified in the course of the on-going internal investigations. The Former Director was the spouse of the Officer, and the Entities were either controlled by the Officer or by individual allegedly related to the Officer. The Entities would pose as a customer or a supplier respectively to engage in sale and purchase transactions with Gainhealth. These transactions only created an appearance of legitimate business substance, while in reality, they were merely exchanging the same money or assets back and forth. The loss suffered by Gainhealth occurred because the cash payments made to the false suppliers exceeded the cash receipts collected from the false customers which incidentally led to the substantial outstanding receivables as at the reporting date.

In September 2023, Gainhealth and 5Digital had obtained judgement against the Entities in the Suit arising from their respective failures to file a notice of intention to contest or not to contest the Suit (the "Judgements"). The damages and costs awarded to Gainhealth and 5Digital were approximately S\$1,363,163 in aggregate, and interest was payable on the damages of approximately S\$1,289,543 from the date the claim was filed until the date of payment at the rate of 5.33% per year. Notwithstanding the Judgements made in favour of Gainhealth and 5Digital, the Company was seeking legal advice on the appropriate course of action to take in the interest of the Group, including any enforcement of the Judgements against the Entities respectively. The Suit was still ongoing against the remaining, including the Officer.

In January 2024, Gainhealth and 5Digital had reached an agreement with the Officer and the Former Director to settle out of court the dispute that was the subject matter of the Suit (the "Settlement"). On 10 January 2024, Gainhealth and 5Digital had entered into and executed a written settlement agreement with the Officer and the Former Director (the "Settlement Agreement").

For the financial year ended 31 December 2023

39 Irregularities concerning Gainhealth (Cont'd)

Pursuant to the Settlement Agreement, the Officer and the Former Director had agreed, among others, to pay the agreed settlement amount to Gainhealth and 5Digital in the manner set out in the Settlement Agreement. The settlement amount represented the full amount of damages that was claimed by Gainhealth and 5Digital in the Suit, together with a contribution towards costs. The settlement amount shall be paid in two tranches, with the first tranche of approximately \$1,050,000 payable upon the completion of the sale by the Officer of his share of a certain property and the second tranche of approximately \$280,000 payable within ten calendar months thereafter or by 31 December 2024, whichever is the earlier.

Subject to the terms of the Settlement Agreement, Gainhealth and 5Digital would, among others, proceed to file a notice of discontinuance in the Suit upon receipt of the first tranche of the settlement amount from the Officer and the Former Director. Thereafter, no further action would be taken by Gainhealth and 5Digital against the Defendants in respect of the matters raised in the Suit, including any further enforcement action arising from any judgements obtained in the Suit by Gainhealth and 5Digital against the Defendants, including the Judgements. Gainhealth and 5Digital would also inform the Singapore Police Force that the Suit had been settled amicably.

If, prior to the discontinuance of the Suit, the Officer and/or the Former Director breaches any of the terms of the Settlement Agreement or default in any payments set out in the Settlement Agreement, the Officer and the Former Director shall be deemed to have irrevocably and unconditionally consented to final judgement being entered against them in the Suit, and they shall have no right to any recourse or defence against such final judgement. If, after the discontinuance of the Suit, the Officer and/or the Former Director breaches any of the terms of the Settlement Agreement or default in any payments set out in the Settlement Agreement, Gainhealth and/or 5Digital shall be entitled to commence a fresh legal action against them arising from and/or in connection with such breach. The Officer and the Former Director shall be deemed to have irrevocably and unconditionally consented to final judgement being entered against them in the fresh legal action, and they shall have no right to any recourse or defence against such final judgement.

Since the discovery in April 2023, management had sought legal advice and conducted internal investigations concerning the irregularities, which included engaging with the employees, customers and suppliers of Gainhealth who were potentially involved in or who might have relevant information on the irregularities. As a result of the internal investigations now concluded, management had assessed that the losses suffered by Gainhealth, representing the excess of cash payments made to false suppliers over cash receipts collected from false customers, had amounted to \$1,289,543 which was also the damages awarded by the courts, as set out below:

	2022	2021	Total
The Group	\$	\$	\$
Reversal of sales	(4,311,694)	(110,900)	(4,422,594)
Reversal of purchases	3,256,389	_	3,256,389
Reversal of trade receivables	2,526,124	_	2,526,124
Reversal of advances to suppliers	767,518	_	767,518
Reversal of advances from customers	(837,894)	_	(837,894)
Losses from irregularities in Gainhealth, representing excess of cash payments over cash receipts	1,400,443	(110,900)	1,289,543

Included in the above schedule was an amount of \$5,652 related to the excess of cash receipts over cash payments which had occurred during the current year. Management has deemed this amount as immaterial for adjustment purposes for the current year's financial statements.

For the purpose of correcting the prior year's financial statements to reflect the losses from the irregularities in Gainhealth, management recorded Prior Period Adjustment A as disclosed in Note 40, which comprised, among others, bad debt write off of \$960,426 and bad debt recovered of \$586,299 that were not included in the above schedule, because management was of the view that they could not be directly attributed as losses from the irregularities in Gainhealth.

For the financial year ended 31 December 2023

39 Irregularities concerning Gainhealth (Cont'd)

The clinic in Gainhealth ceased operations in February 2023. Subsequently Gainhealth became a dormant entity in September 2023 as all of its business activities were then wound down.

Since the Group entered into the Settlement Agreement with the Officer and the Former Director only in January 2024, the settlement amount of approximately \$1,330,000 had not been recognised in these financial statements because it was not virtually certain that the settlement amount would be receivable as at the reporting date.

40 Prior period corrections and reclassifications

Certain corrections and reclassifications have been made to the financial statements of the prior period. The nature of these corrections and reclassifications and their impact to each financial statement line item affected and for the basic and diluted earnings per share information are disclosed as follows:

	As previously reported	Adjustments \$		As restated
The Group				
Consolidated statement of financial position as at 31 De	cember 2022			
Trade and other receivables	8,123,056	70,993	Α	8,175,899
		(18,150)	В	
Prepayments	430,032	3,093	В	433,125
Reserves	24,397,110	(70,993)	Α	24,111,565
		(214,552)	В	
Trade and other payables	8,863,057	(180,942)	В	8,682,115
Contract liabilities	172,361	(48,667)	В	123,694
Consolidated statement of financial position as at 1 Janu	uary 2022			
Trade and other receivables	12,834,456	42	В	12,834,498
Prepayments	558,876	3,093	В	561,969
Reserves	12,828,433	(184,077)	В	12,644,356
Trade and other payables	14,123,392	(180,942)	В	13,942,450
Consolidated statement of profit or loss and other comp 31 December 2022 Continuing operations	rehensive income	for the financial ye	ar ended	
Revenue	11,338,673	48,667	В	11,387,340
Raw materials and consumables used	(9,510,179)	(18,192)	В	(9,528,371)
Other gains and losses	(550,494)	(374,127)	A	(924,621)
Other operating expenses	(3,779,315)	1,845,563	Α	(1,933,752)
Losses from irregularities concerning a subsidiary	-	(1,400,443)	Α	(1,400,443)

For the financial year ended 31 December 2023

40 Prior period corrections and reclassifications (Cont'd)

	As previously reported	Adjustments		As restated
Consolidated statement of profit or loss and other compa	rehensive income	for the financial y	ear ended	
Other comprehensive income:				
Items that may be reclassified subsequently to profit or loss				
- Change in fair value of equity investment at FVOCI	(2,069,850)	2,069,850	C	-
Items that will not be reclassified subsequently to profit or loss				
- Change in fair value of equity investment at FVOCI	-	(2,069,850)	C	(2,069,850)
Loss per share attributable to owners of the Company (S	ingapore cent)			
Continuing and discontinued operations - Basic	(1.58)	0.02	A, B	(1.56)
- Diluted	(1.58)	0.02	A, B	(1.56)
Continuing operations	(1.50)	0.02	7,, 0	(1.30)
- Basic	(1.34)	0.02	A, B	(1.32)
- Diluted	(1.34)	0.02	A, B	(1.32)
Consolidated statement of cash flow for the financial year	ır ended 31 Decen	nber 2022		
Cash flows from investing activities				
- Acquisition of non-controlling interest	(400,000)	400,000	D	-
Cash flows from financing activities				
- Acquisition of non-controlling interest		(400,000)	D	(400,000)

For the financial year ended 31 December 2023

40 Prior period corrections and reclassifications (Cont'd)

	As previously reported	Adjustments		As restated
	\$	\$		\$
The Company				
Statement of financial position as at 31 December 2022				
Trade and other receivables	6,662,884	(18,150)	В	2,989,445
		(3,655,289)	E	
Prepayments	58,601	3,093	В	61,694
Reserves	22,243,546	(214,552)	В	26,123,006
		3,655,289	Е	
		438,723	F	
Trade and other payables	6,671,967	(180,942)	В	6,929,748
		438,723	F	
Contract liabilities	51,492	(48,667)	В	2,825
Statement of financial position as at 1 January 2022				
Trade and other receivables	10,731,598	42	В	8,630,545
		(2,101,095)	Е	
Prepayments	123,711	3,093	В	126,804
Reserves	11,122,335	(184,077)	В	13,039,353
		2,101,095	Е	
Trade and other payables	10,517,682	(180,942)	В	10,336,740

Prior Period Adjustments:

- A. The corrections to the prior year's financial statements to reflect the losses from the irregularities in Gainhealth comprise mainly among others:
 - (i) Recognition for bad debt write off of \$520,958 and bad debt recovered of \$586,299 in "other gains and losses";
 - (ii) Reclassification for bad debt write off of \$439,468 from "other operating expenses" to "other gains and losses"; and
 - (iii) Reclassification for expenses of \$1,406,095 from "other operating expenses" to "losses from irregularities concerning a subsidiary".
- B. The carrying amounts of certain assets and liabilities of the entities in the Metal business segment as at 31 December 2022 and 2021 were overstated as they were not expensed or credited into profit or loss although their related transactions had ended. Therefore, they are now written off in the respective financial periods, resulting in a net decrease of \$30,475 and \$184,077 in net loss incurred for the year ended 31 December 2022 and 2021 respectively.
- C. In the other comprehensive income section, the change in fair value of equity investment at FVOCI of \$2,069,850 was previously classified incorrectly under "items that may be reclassified subsequently to profit or loss", and is now reclassified under "items that will not be reclassified subsequently to profit or loss".

146 META HEALTH LIMITED

For the financial year ended 31 December 2023

40 Prior period corrections and reclassifications (Cont'd)

Prior Period Adjustments: (Cont'd)

- D. The cash outflow from acquisition of non-controlling interest of \$400,000 was previously classified incorrectly under "cash flows from investing activities", and is now reclassified under "cash flows from financing activities".
- E. The expected credit losses for a non-trade receivable due from a subsidiary as at 31 December 2022 and 2021 had previously omitted an allowance of \$1,554,194 and \$2,101,095 respectively, and are now corrected.
- F. The expected credit losses for a corporate guarantee issued by the Company to banks for the borrowings of a subsidiary as at 31 December 2022 had previously omitted an allowance of \$438,723, and is now corrected.

META HEALTH LIMITED 147

ANNUAL REPORT 2023

SHAREHOLDINGS **STATISTICS**

As at 18 March 2024

SHARE CAPITAL

Issued and paid-up capital : S\$32,973,776 (as per the business profile of the Company filed with ACRA)
Number of issued shares : 1,030,847,876
Number of treasury shares : Nil
Number of subsidiary holdings : Nil

Class of shares : Ordinary shares

: 1 vote per ordinary share Voting rights

ANALYSIS OF SHAREHOLDINGS

Range of Shareholdings	No. of Shareholders	%	No. of Shares	%
1 - 99	15	1.27	439	0.00
100 - 1,000	130	11.03	110,895	0.01
1,001 - 10,000	219	18.57	1,221,723	0.12
10,001 - 1,000,000	736	62.43	130,557,372	12.66
1,000,001 and above	79	6.70	898,957,447	87.21
	1,179	100.00	1,030,847,876	100.00

TOP 20 SHAREHOLDERS

No.	Name of Shareholder	No. of Shares	%
1	HSBC (SINGAPORE) NOMINEES PTE LTD	143,680,527	13.94
2	CITIBANK NOMINEES SINGAPORE PTE LTD	123,847,130	12.01
3	BLUE OCEAN CAPITAL PARTNERS PTE LTD	99,470,223	9.65
4	PHILLIP SECURITIES PTE LTD	71,137,603	6.90
5	GKL INVESTMENT HOLDINGS PTE LTD	45,482,500	4.41
6	ROBIN NG ZHI PENG	35,900,000	3.48
7	RAFFLES NOMINEES (PTE) LIMITED	26,017,300	2.52
8	BERNARD NG KEE HUAT	24,500,000	2.38
9	DBS NOMINEES PTE LTD	21,725,085	2.11
10	SIAW TEN TEN	19,809,600	1.92
11	CHUA KHENG CHOON	15,630,666	1.52
12	HENG HOCK LIANG	13,859,000	1.35
13	CHONG HONG KIT	13,000,000	1.26
14	CGS-CIMB SECURITIES (SINGAPORE) PTE LTD	12,987,000	1.26
15	LIM CHIN TONG	12,203,300	1.18
16	LEE CHEE SENG	11,991,778	1.16
17	POON YOKE CHEN	10,000,000	0.97
18	UNITED OVERSEAS BANK NOMINEES PTE LTD	9,635,000	0.94
19	LIM KIAN HONG (LIN JIAN HONG)	9,000,000	0.87
20	OCBC SECURITIES PRIVATE LTD	8,560,731	0.83
		728,437,443	70.66

SHAREHOLDINGS STATISTICS

As at 18 March 2024

SUBSTANTIAL SHAREHOLDERS

(As recorded in the Register of Substantial Shareholders)

		Direct inter	Deemed interest		
No.	Name	No. of Shares	%	No. of Shares	%
1	Blue Ocean Capital Partners Pte Ltd	99,470,223	9.65	-	_
2	Estate of Lin Wei, Daniel	-	-	99,470,223	9.65

Note:

The Estate of Lin Wei, Daniel is the sole shareholder of Blue Ocean Capital Partners Pte Ltd. Accordingly, the Estate of Lin Wei, Daniel is deemed to be interested in all the shares held by Blue Ocean Capital Partners Pte Ltd by virtue of Section 7 of the Companies Act 1967 of Singapore.

Shareholdings Held in Hands of Public

Based on information available to the Company as at 18 March 2024, 87.97% of the issued ordinary shares of the Company is held by the public and therefore Rule 723 of the Listing Manual Section B: Rules of Catalist of the Singapore Exchange Securities Trading Limited has been complied with.

META HEALTH LIMITED 149

ANNUAL REPORT **2023**

NOTICE IS HEREBY GIVEN THAT the Annual General Meeting ("AGM") of Meta Health Limited (the "Company") will be held at Chui Huay Lim Club, 190 Keng Lee Road, Singapore 308409 on Monday, 29 April 2024 at 9.30 a.m. to transact the following business:

AS ORDINARY BUSINESS:

To consider and, if thought fit, to pass the following as Ordinary Resolutions, with or without modifications:

- To receive and adopt the Audited Financial Statements of the Company for the financial year ended 31 December 2023 ("FY2023"), together with the Directors' Statement and the Independent Auditor's Report thereon.
- 2. To re-elect Mr Kelvin Lee Ming Hui who is retiring pursuant to Article 92 of the Company's Constitution and who, being eligible, offers himself for re-election as a director of the Company ("Director"). (See Explanatory Note 1)
- 3. To re-elect Mr Koh Gim Hoe who is retiring pursuant to Article 92 of the Company's Constitution and who, being eligible, offers himself for re-election as a Director.

 (See Explanatory Note 2)

 (Resolution 3)
- 4. To re-elect Ms Lim Qing Ru who is retiring pursuant to Article 97 of the Company's Constitution and who, being eligible, offers herself for re-election as a Director. (See Explanatory Note 3)
- 5. To re-elect Dr Bernard Ng Kee Huat who has voluntarily submitted himself, and who, being eligible, **(Resolution 5)** offers himself for re-election as a Director. *(See Explanatory Note 4)*
- 6. The following Ordinary Resolution shall only be proposed and voted upon subject to and contingent upon passing of Ordinary Resolution 2 or Ordinary Resolution 3 or Ordinary Resolution 4 or Ordinary Resolution 5:
 - To re-elect Mr Law Ren Kai Kenneth who has voluntarily submitted himself, and who, being eligible, offers himself for re-election as a Director. (See Explanatory Note 5)
- 7. To approve the payment of additional Directors' fees of S\$4,167 for FY2023. (Resolution 7) (See Explanatory Note 6)
- 8. To approve the payment of Directors' fees of S\$135,000 for the financial year ending 31 December 2024, to be paid quarterly in arrears, at the end of each calendar quarter (FY2023: S\$114,167, including additional Directors' fees of S\$4,167 referred to in item 7 above).
- 9. To re-appoint Foo Kon Tan LLP as the Company's Auditors and to authorise the Directors to fix their (Resolution 9) remuneration.

AS SPECIAL BUSINESS:

To consider and, if thought fit, to pass the following as Ordinary Resolutions, with or without modifications:

10. Authority to Allot and Issue Shares

(Resolution 10)

That pursuant to Section 161 of the Companies Act 1967 of Singapore ("Companies Act") and Rule 806 of the Listing Manual Section B: Rules of Catalist ("Catalist Rules") of the Singapore Exchange Securities Trading Limited (the "SGX-ST"), approval be and is hereby given to the Directors of the Company to:

15U META HEALTH LIMITED

ANNUAL REPORT 2023

- (a) (i) allot and issue shares in the capital of the Company ("**Shares**") (whether by way of bonus, rights or otherwise); and/or
 - (ii) make or grant offers, agreements or options (collectively, "Instruments") that might or would require Shares to be issued, including but not limited to, the creation and issue of (as well as adjustments to) securities, warrants, options, debentures or other instruments convertible into Shares,

at any time and upon such terms and conditions and for such purposes as the Directors of the Company may in their absolute discretion deem fit provided that:

- (b) (notwithstanding the authority conferred by this Ordinary Resolution may have ceased to be in force) issue Shares in pursuance of any Instruments made or granted by the Directors of the Company while this Ordinary Resolution is in force, provided that:
 - (1) the aggregate number of Shares (including Shares to be issued in pursuance of the Instruments, made or granted pursuant to this Ordinary Resolution) and Instruments to be issued pursuant to this Ordinary Resolution shall not exceed 100% of the total number of issued Shares (excluding treasury shares and subsidiary holdings, if any) in the capital of the Company (as calculated in accordance with sub-paragraph (2) below), of which the aggregate number of Shares to be issued (including Shares to be issued pursuant to the Instruments) other than on a *pro-rata* basis to existing shareholders of the Company shall not exceed 50% of the total number of issued Shares (excluding treasury shares and subsidiary holdings, if any) in the capital of the Company (as calculated in accordance with sub-paragraph (2) below);
 - (2) (subject to such calculation as may be prescribed by the SGX-ST) for the purpose of determining the aggregate number of Shares (including Shares to be issued pursuant to the Instruments) that may be issued under sub-paragraph (1) above, the percentage of the total number of issued Shares shall be calculated based on the total number of issued Shares (excluding treasury shares and subsidiary holdings, if any) in the capital of the Company at the time of the passing of this Ordinary Resolution, after adjusting for:
 - (a) new Shares arising from the conversion or exercise of the Instruments or any convertible securities;
 - (b) (where applicable) new Shares arising from the exercise of share options or vesting of share awards, provided that such share awards or share options (as the case may be) were granted in compliance with Part VIII of Chapter 8 of the Catalist Rules; and
 - (c) any subsequent bonus issue, consolidation or sub-division of Shares, adjustments in accordance with sub-paragraph (2)(a) or sub-paragraph (2)(b) above are only to be made in respect of new Shares arising from convertible securities, share options or share awards which were issued and outstanding or subsisting at the time of the passing of this Ordinary Resolution;
 - (3) in exercising the authority conferred by this Ordinary Resolution, the Company shall comply with the provisions of the Catalist Rules for the time being in force (unless such compliance has been waived by the SGX-ST), all applicable legal requirements under the Companies Act and the Constitution of the Company for the time being in force; and
 - (4) unless revoked or varied by the Company in a general meeting, such authority conferred by this Ordinary Resolution shall continue in force until (i) the conclusion of the next Annual General Meeting of the Company or (ii) the date by which the next Annual General Meeting of the Company is required by law to be held, whichever is earlier."

 (See Explanatory Note 7)

11. Authority to Allot and Issue Shares under the MCE Share Option Scheme 2014 ("2014 Scheme")

(Resolution 11)

"That pursuant to Section 161 of the Companies Act, the Directors of the Company be authorised and empowered to allot and issue from time to time, such number of Shares as may be required to be issued pursuant to the exercise of the share options which were granted and outstanding under the 2014 Scheme, provided that the aggregate number of new Shares which may be issued pursuant to the exercise of such share options under the 2014 Scheme shall not exceed 15% of the total number of issued Shares (excluding treasury shares and subsidiary holdings, if any) from time to time and that such authority shall, unless revoked or varied by the Company in a general meeting, continue in force until the conclusion of the next Annual General Meeting of the Company or the date by which the next Annual General Meeting of the Company is required by law to be held, whichever is earlier." (See Explanatory Note 8)

12. To transact any other ordinary business which may be properly transacted at an AGM.

BY ORDER OF THE BOARD Lee Wei Hsiung Company Secretary Singapore, 13 April 2024

EXPLANATORY NOTES:

- 1. Mr Kelvin Lee Ming Hui will, upon re-election as a Director, remain as an Independent Non-Executive Director, the Chairman of the Nominating Committee, and a member of the Audit Committee and the Remuneration Committee. The Board of Directors of the Company (the "Board") considers Mr Kelvin Lee Ming Hui to be independent for the purpose of Rule 704(7) of the Catalist Rules. Key information on Mr Kelvin Lee Ming Hui required pursuant to Rule 720(5) of the Catalist Rules can be found under the sections entitled "Board of Directors", "Corporate Governance Report Additional Information on Directors Nominated for Re-Election Appendix 7F to the Catalist Rules", and "Directors' Statement" of the Company's Annual Report 2023.
- 2. Mr Koh Gim Hoe will, upon re-election as a Director, remain as the Lead Independent Non-Executive Director, the Chairman of the Remuneration Committee, and a member of the Audit Committee and the Nominating Committee. The Board considers Mr Koh Gim Hoe to be independent for the purpose of Rule 704(7) of the Catalist Rules. Key information on Mr Koh Gim Hoe required pursuant to Rule 720(5) of the Catalist Rules can be found under the sections entitled "Board of Directors", "Corporate Governance Report Additional Information on Directors Nominated for Re-Election Appendix 7F to the Catalist Rules", and "Directors' Statement" of the Company's Annual Report 2023.
- 3. Ms Lim Qing Ru will, upon re-election as a Director, remain as an Independent Non-Executive Director, and a member of the Audit Committee, the Nominating Committee and the Remuneration Committee. The Board considers Ms Lim Qing Ru to be independent for the purpose of Rule 704(7) of the Catalist Rules. Key information on Ms Lim Qing Ru required pursuant to Rule 720(5) of the Catalist Rules can be found under the sections entitled "Board of Directors", "Corporate Governance Report Additional Information on Directors Nominated for Re-Election Appendix 7F to the Catalist Rules", and "Directors' Statement" of the Company's Annual Report 2023.
- 4. Notwithstanding that the term of office of Dr Bernard Ng Kee Huat is not due, he has voluntarily submitted himself for re-election as a Director. Dr Bernard Ng Kee Huat will, upon re-election as a Director, remain as the Executive Chairman and Group Chief Executive Officer. Key information on Dr Bernard Ng Kee Huat required pursuant to Rule 720(5) of the Catalist Rules can be found under the sections entitled "Board of Directors", "Corporate Governance Report Additional Information on Directors Nominated for Re-Election Appendix 7F to the Catalist Rules", and "Directors' Statement" of the Company's Annual Report 2023.
- 5. Ordinary Resolution 6 shall only be proposed and voted upon if Ordinary Resolution 2, Ordinary Resolution 3, Ordinary Resolution 4 or Ordinary Resolution 5 is passed. The Company is required to have at least one Singapore resident Director pursuant to the Companies Act. In the event preceding Directors, who are Singapore residents, were all removed from office, the last Director, who is a Singapore resident, will not be put up for re-election but will continue in office.

Notwithstanding that the term of office of Mr Law Ren Kai Kenneth is not due, he has voluntarily submitted himself for re-election as a Director. Mr Law Ren Kai Kenneth will, upon re-election as a Director, remain as an Independent Non-Executive Director, the Chairman of the Audit Committee, and a member of the Nominating Committee and the Remuneration Committee. The Board considers Mr Law Ren Kai Kenneth to be independent for the purpose of Rule 704(7) of the Catalist Rules. Key information on Mr Law Ren Kai Kenneth required pursuant to Rule 720(5) of the Catalist Rules can be found under the sections entitled "Board of Directors", "Corporate Governance Report – Additional Information on Directors Nominated for Re-Election – Appendix 7F to the Catalist Rules", and "Directors' Statement" of the Company's Annual Report 2023.

6. At the Annual General Meeting of the Company held on 30 April 2023, shareholders of the Company approved the payment of Directors' fees of S\$110,000 for FY2023, to be paid quarterly in arrears.

The proposed payment of additional Directors' fees of S\$4,167 to be approved by shareholders of the Company at this Annual General Meeting of the Company arose due to the appointment of Ms Lim Qing Ru as an additional Director to the Board during FY2023. The appointment of Ms Lim Qing Ru as an Independent Non-Executive Director of the Company took effect from 1 November 2023.

If the proposed payment of additional Directors' fees of \$\$4,167 is approved by shareholders of the Company at the forthcoming Annual General Meeting of the Company, the total payment for Directors' fees for FY2023 will be \$\$114,167.

- 7. Ordinary Resolution 10 proposed in item 10 above, if passed, will authorise and empower the Directors, from the date of passing Ordinary Resolution 10 until the conclusion of the next Annual General Meeting of the Company, or the date by which the next Annual General Meeting of the Company is required by law to be held, or the date such authority is revoked by the Company in a general meeting, whichever is the earliest, to allot and issue Shares, make or grant Instruments convertible into Shares and to issue Shares pursuant to such Instruments, up to a number not exceeding, in total, 100% of the total number of issued Shares (excluding treasury shares and subsidiary holding, if any) in the capital of the Company, of which up to 50% of the total number of issued Shares (excluding treasury shares and subsidiary holding, if any) in the capital of the Company may be issued other than on a pro-rata basis to existing shareholders of the Company. For determining the aggregate number of Shares that may be issued, the percentage of Shares that may be issued (including Shares that are to be issued pursuant to the Instruments) will be calculated based on the issued Shares in the capital of the Company at the time this Ordinary Resolution 10 is passed after adjusting for new Shares arising from the conversion or exercise of the Instruments or any convertible securities, or exercising of share options or vesting of share awards which were issued and outstanding or subsisting at the time of passing of Ordinary Resolution 10 and any subsequent bonus issue, consolidation or subdivision of Shares.
- 8. Ordinary Resolution 11 proposed in item 11 above, if passed, will authorise and empower the Directors, from the date of passing Ordinary Resolution 11 until the conclusion of the next Annual General Meeting of the Company, or the date by which the next Annual General Meeting of the Company is required by law to be held, or the date such authority is revoked by the Company in a general meeting, whichever is the earliest, to allot and issue Shares pursuant to the exercise of share options which were granted and outstanding under the 2014 Scheme, provided that the aggregate number of Shares to be issued shall not exceed 15% of the total number of issued Shares (excluding treasury shares and subsidiary holdings, if any) from time to time. The 2014 Scheme was adopted and approved by shareholders of the Company on 25 April 2014 and will expire on 24 April 2024. Share options previously granted and outstanding under the 2014 Scheme remain valid and exercisable until the end of the relevant exercise period in accordance with the rules of the 2014 Scheme.

NOTES:

General

- The AGM is being convened, and will be held, in a wholly physical format, at Chui Huay Lim Club, 190 Keng Lee Road, Singapore 308409, on Monday, 29 April 2024 at 9.30 a.m. for the purpose of considering and, if thought fit, passing with or without modifications the resolutions set out in the Notice of AGM. There will be no option for shareholders of the Company ("Shareholders") to participate virtually.
- 2. Members may participate in the AGM by:
 - (a) attending the AGM in person;
 - (b) voting at the AGM (i) themselves; or (ii) through their duly appointed proxy(ies); and/or
 - (c) submitting questions in advance of, or at, the AGM,

details as set out in the paragraphs below.

3. Printed copies of the Company's Annual Report 2023, which contains this Notice of AGM and the accompanying Proxy Form, will be sent to Shareholders by post. These documents will also be published on the SGXNet at https://www.sgx.com/securities/company-announcements and the Company's corporate website at http://metahealth.sg/investor-relations/.

Register in person to attend the AGM

- 4. Shareholders and (where applicable) duly appointed proxies can attend the AGM in person. To do so, they will need to register in person at the registration counter(s) outside the AGM venue on the day of the event. Every attendee is required to bring his or her NRIC or passport to enable the Company to verify his or her identity. The Company reserves the right to refuse admittance to the AGM if the attendee's identity cannot be verified accurately. Shareholders are advised not to attend the AGM if they are feeling unwell.
- 5. Shareholders who hold Shares through Relevant Intermediaries (as defined under Section 181(6) of the Companies Act) (other than CFP/ SRS investors) and wish to participate in the AGM in person should approach his or her Relevant Intermediary at least seven (7) working days before the date of the AGM (i.e. by 5.00 p.m. on 17 April 2024) to make the necessary arrangements.

Submission of Questions

- Submission of questions in advance of the AGM: Shareholders can submit substantial and relevant questions relating to the businesses of the AGM, in advance of the AGM, to the Company, in the following manner:
 - in hard copy by post, to be deposited at the registered office of the Company at 7500A Beach Road, #12-303 The Plaza, Singapore (i) 199591; or
 - electronically via email to info@metahealth.sg.

All substantial and relevant questions relating to the businesses of the AGM by the Shareholders must be submitted by 9.30 a.m. on 21 April 2024 (the "Cut-Off Time").

When submitting substantial and relevant questions electronically via email or by post, Shareholders must provide the Company with the following details to enable the Company to verify their status as Shareholders:

- status: individual shareholder or corporate representative; (i)
- (ii) full name/full company name (as per CDP/CPF/SRS/Scrip-based records);
- (iii) NRIC/FIN/Passport No./UEN;
- (iv) email address; and
- (v) contact number (optional).

Persons who hold Shares through Relevant Intermediaries (other than CPF/SRS investors) should contact their respective Relevant Intermediaries through which they hold such Shares to submit their questions relating to the resolutions to be tabled for approval at the AGM based on the abovementioned instructions.

The Company will endeavour to address all substantial and relevant questions received from Shareholders prior to the AGM, before or during the AGM. The responses to substantial and relevant questions received from Shareholders by the Cut-Off Time will be posted on the SGXNet and the Company's corporate website before 9.30 a.m. on 25 April 2024, being at least forty-eight (48) hours prior to the closing date and time for the lodgement of the Proxy Form. The Company will address any subsequent clarifications sought, or substantial and relevant follow-up questions (relating to the resolutions to be tabled for approval at the AGM) received after the Cut-Off Time which have not already been addressed prior to the AGM, as well as those substantial and relevant questions received at the AGM, during the AGM. Where substantially similar questions are received, the Company will consolidate such questions and consequently not all questions may be individually addressed.

7. Submission of questions during the AGM: Shareholders and their proxy(ies) attending the AGM may ask questions in person at the AGM.

Voting

- 8. Shareholders (including CPF/SRS investors) can vote at the AGM themselves or through duly appointed proxy(ies). A Shareholder who wishes to appoint a proxy(ies) must submit an instrument appointing a proxy(ies) (i.e. the Proxy Form) in accordance with the instructions on the Proxy Form.
- 9 If a Shareholder wishes to appoint a proxy(ies) to attend, speak and vote at the AGM on his or her behalf, he or she should submit the Proxy Form to the Company in the following manner:
 - if submitted by post, be deposited at the office of the Company's Share Registrar, B.A.C.S. Private Limited, at 77 Robinson Road, #06-03 Robinson 77, Singapore 068896; or
 - (b) if submitted electronically via email, the Proxy Form must be received by the Company's Share Registrar, B.A.C.S. Private Limited at main@zicoholdings.com,

in either case by 9.30 a.m. on 27 April 2024, being not less than forty-eight (48) hours before the time appointed for holding the AGM, and in default the Proxy Form shall not be treated as valid.

A Shareholder who wishes to submit an instrument appointing a proxy(ies) must complete and sign the Proxy Form, before submitting it by post to the address provided above, or before scanning and sending it electronically via email to the email address provided above.

11. CPF or SRS investors may:

- (a) vote live at the AGM if they are appointed as proxies by their respective CPF Agent Banks or SRS Operators, and should contact their respective CPF Agent Banks or SRS Operators if they have questions regarding their appointment as proxies; or
- (b) appoint the Chairman of the AGM as proxy to vote on their behalf at the AGM, in which case they should approach their respective CPF Agent Banks or SRS Operators no later than **5.00 p.m.** on **17 April 2024** (being seven (7) working days before the date of the AGM).

Other information

- 12. A Shareholder of the Company entitled to attend, speak and vote at the AGM, and who is not a Relevant Intermediary (as defined under Section 181(6) of the Companies Act), is entitled to appoint one (1) proxy or two (2) proxies to attend, speak and vote in his or her place.
- 13. A Shareholder who is a Relevant Intermediary entitled to attend, speak and vote at the AGM is entitled to appoint more than two (2) proxies to attend, speak and vote instead of the Shareholder, but each proxy must be appointed to exercise the rights attached to a different Share or Shares held by such Shareholder. Where such Shareholder appoints more than one (1) proxy, it should annex to the Proxy Form the list of proxies, setting out, in respect of each proxy, the name, address, email address, NRIC/Passport Number and proportion of shareholding (number of Shares and percentage) in relation to which each proxy has been appointed. For the avoidance of doubt, a CPF Agent Bank/SRS Operator who intends to appoint CPF/SRS investors as its proxies shall comply with this note to the Notice of AGM. The appointments shall be invalid unless the Shareholder specifies the number of Shares in relation to which each proxy has been appointed in the Proxy Form.
- 14. The completion and return of a Proxy Form by a Shareholder does not preclude him or her from attending, speaking and voting in person at the AGM should he or she subsequently decide to do so, although the appointment of the proxy(ies) shall be deemed to be revoked by such attendance.
- 15. A Depositor shall not be regarded as a Shareholder of the Company and shall not be entitled to attend the AGM and to speak and vote thereat unless his or her name appears on the Depository Register as certified by CDP as at seventy-two (72) hours before the time appointed for holding the AGM (i.e. **9.30 a.m.** on **26 April 2024**).
- 16. A proxy need not be a Shareholder of the Company. The Chairman of the AGM, as proxy, need not be a Shareholder of the Company.
- 17. A corporation which is a Shareholder of the Company may authorise by resolutions of its directors or other governing body, such person as it thinks fit to act as its representative at the AGM.
- 18. The instrument appointing a proxy(ies) must be signed by the appointor or his or her attorney duly authorised in writing. Where the instrument appointing a proxy(ies) is executed by a corporation, it shall be executed either under its common seal or under the hand of any officer or attorney duly authorised. The power of attorney or other authority, if any, under which the instrument appointing a proxy(ies) is signed on behalf of the Shareholder or duly certified copy of that power of attorney or other authority (failing previous registration with the Company) shall be attached to the instrument appointing a proxy(ies), failing which the instrument appointing a proxy(ies) may be treated as invalid.
- 19. The Company will, within one (1) month after the date of the AGM, publish the minutes of the AGM on the SGXNet and the Company's corporate website, and the minutes will include the responses to substantial and relevant questions received from Shareholders which are addressed during the AGM.

PERSONAL DATA PRIVACY

By submitting an instrument appointing a proxy(ies) and/or representative to attend, speak and vote at the AGM and/or any adjournment thereof, a Shareholder of the Company:

- (a) consents to the collection, use and disclosure of the Shareholder's personal data by the Company (or its agents or service providers) for the purpose of the processing and administration by the Company (or its agents or service providers) of proxies and representatives appointed for the AGM (including any adjournment thereof) and the preparation and compilation of the attendance lists, minutes and other documents relating to the AGM (including any adjournment thereof), and in order for the Company (or its agents or service providers) to comply with any applicable laws, listing rules, regulations and/or guidelines (collectively, the "Purposes");
- (b) warrants that where the Shareholder discloses the personal data of the Shareholder's proxy(ies) and/or representative(s) to the Company (or its agents or service providers), the Shareholder has obtained the prior consent of such proxy(ies) and/or representative(s) for the collection, use and disclosure by the Company (or its agents or service providers) of the personal data of such proxy(ies) and/or representative(s) for the Purposes; and
- (c) agrees that the Shareholder will indemnify the Company in respect of any penalties, liabilities, claims, demands, losses and damages as a result of the Shareholder's breach of warranty.

ANNUAL REPORT **2023** META HEALTH LIMITED 155

Photographic, sound and/or video recordings of the AGM may be made by the Company for record keeping and to ensure the accuracy of the minutes prepared for the AGM. Accordingly, the personal data of a member of the Company (such as his name, his presence at the AGM and any questions he may raise or motions he propose/second) may be recorded by the Company for such purpose.

This notice has been prepared by the Company and its contents have been reviewed by the Company's sponsor, ZICO Capital Pte. Ltd. (the "Sponsor"), in accordance with Rule 226(2)(b) of the Singapore Exchange Securities Trading Limited (the "SGX-ST") Listing Manual Section B: Rules of Catalist.

This notice has not been examined or approved by the SGX-ST and the SGX-ST assumes no responsibility for the contents of this notice, including the correctness of any of the statements or opinions made or reports contained in this notice.

The contact person for the Sponsor is Mr Alex Tan, Chief Executive Officer, ZICO Capital Pte. Ltd. at 77 Robinson Road, #06-03 Robinson 77, Singapore 068896, telephone (65) 6636 4201.

156

META HEALTH LIMITED

(Incorporated in the Republic of Singapore) (Company Registration No.: 198804700N)

PROXY FORM ANNUAL GENERAL MEETING

		NT

- 1. Relevant intermediaries (as defined in Section 181 of the Companies Act 1967 of Singapore) may appoint more than two (2) proxies to attend, speak and vote at the Annual General Meeting ("AGM").
- 2. This Proxy Form is not valid for use by investors who hold shares through relevant intermediaries, including Central Provident Fund Investment Schemes (such investors, the "CPF Investors") and/or Supplementary Retirement Scheme (such investors, "SRS Investors") and shall be ineffective for all intents and purposes if used or purported to be used by them.
- 5. Investors who hold shares of the Company ("Shares") through relevant intermediaries (including CPF Investors and SRS Investors) who wish to vote should approach their relevant intermediaries (including their respective CPF Agent Banks and SRS Operators) to submit their voting instructions at least seven (7) working days before the date of the AGM.

Personal Data Privacy:

By submit	ting an instrument appointing a proxy(ies) and/or representative(s), the member accepts and agrees	s to the personal data privacy terms set out in the	Notice of A	AGM dated 13	April 2024.	
I/We,		(Name)		<i>(</i> N	RIC/Passpo	ert No./UEN.)
of	member/members of META HEALTH LIMITED (the " Company "), her					(Address)
being a	member/members of META HEALTH LIMITED (the "Company"), her	eby appoint:				
Name		NRIC/Passport No.	Prop	oortion of	Sharehold	lings (%)
			No. o	of Shares		%
Addres	S					
and/or	(delete as appropriate)					
Name		NRIC/Passport No.	Pron	portion of	Sharehold	linas (%)
		, ,		of Shares		%
Addres	S					
us on m 2024 at I/We di hereund they wi proxy a	g the person, or either or both of the persons above, the Chairman by/our behalf at the AGM of the Company to be held at Chui Huay 9.30 a.m. and at any adjournment thereof. The rect my/our proxy/proxies to vote for or against the resolutions der. If no specific direction as to voting is given, the proxy/proxies all on any other matter arising at the AGM and at any adjournment not no specific directions as to voting is given in respect of a rescond will be treated as invalid. The resolutions put to vote at the AGM and at any adjournment in the age of the action of the age of the action of the acti	y Lim Club, 190 Keng Lee Road, S s to be proposed at the AGM or s will vote or abstain from voting nt thereof except that where the plution, the appointment of the C	to abs at his/ Chairm	ore 30840 stain from her/their	9 on Mond n voting, a discretion e AGM is a	day, 29 April as indicated , as he/she/ ppointed as
No.	Ordinary Resolutions	IM Shall be decided by poll.		For*	Against*	Abstain*
1.	Adoption of the Audited Financial Statements of the Compar December 2023, together with the Directors' Statement and Inde		31	-		
2.	Re-election of Mr Kelvin Lee Ming Hui as a Director pursua Constitution		ny's			
3.	Re-election of Mr Koh Gim Hoe as a Director pursuant to Article	92 of the Company's Constitution				
4.	Re-election of Ms Lim Qing Ru as a Director pursuant to Article S	97 of the Company's Constitution				
5.	Re-election of Dr Bernard Ng Kee Huat as a Director					
6.	Re-election of Mr Law Ren Kai Kenneth as a Director					
7.	Approval of payment of additional Directors' fees of S\$4,16 December 2023.	7 for the financial year ended	31			
8.	Approval of payment of Directors' fees of S\$135,000 for the finar to be paid quarterly in arrears	ncial year ending 31 December 20)24,			
9.	Re-appointment of Foo Kon Tan LLP as the Company's Auditors their remuneration	and to authorise the Directors to	fix			
10.	Authority to allot and issue new shares					
11.	Authority to allot and issue shares under the MCE Share Option S					
*	If you wish your proxy(ies) to cast all your votes "For" or "Against" a la Alternatively, please indicate the number of votes "For" or "Against" resolution, please indicate an "X" or a "V" in the "Abstain" box. Alternat to abstain from voting. In any other case, the proxy(ies) may vote or voting instruction is specified.	each resolution. If you wish your ively, please indicate the number of	proxy(ie votes t	es) to "Ab: that your p	stain" form proxy(ies) is,	voting on a /are directed
Dated t	this day of 2024					
				Total N	o. of Shar	es Held

X

Signature(s) of member(s) or Common Seal of Corporate Member

IMPORTANT: Please Read Notes Overleaf.

NOTES:

- 1. A member who is unable to attend the AGM and wishes to appoint proxy(ies) to attend, speak and vote at the AGM on his/her/its behalf should complete, sign and return the instrument appointing a proxy(ies) in accordance with the instructions printed thereon.
- 2. If the member has Shares entered against his/her name in the Depository Register (as defined in Section 81SF of the Securities and Futures Act 2001 of Singapore), he/she should insert that number of Shares. If the member has Shares registered in his/her name in the Register of Members, he/she should insert that number of Shares. If the member has Shares entered against his/her name in the Depository Register and Shares registered in his/her name in the Register of Members, he/she should insert the aggregate number of Shares. If no number is inserted, the instrument appointing a proxy(ies) shall be deemed to relate to all the Shares held by the member.
- 3. A member who is not a relevant intermediary is entitled to appoint not more than two (2) proxies to attend, speak and vote at the AGM. Where such member's form of proxy appoints more than one (1) proxy, the proportion of the shareholding concerned to be represented by each proxy shall be specified in the form of proxy.
- 4. A member who is a relevant intermediary is entitled to appoint more than two (2) proxies to attend, speak and vote at the AGM, but each proxy must be appointed to exercise the rights attached to a different Share or Shares held by such member. Where such member's form of proxy appoints more than two (2) proxies, the number and class of Shares in relation to which each proxy has been appointed shall be specified in the form of proxy.
- 5. "Relevant intermediary" has the meaning ascribed to it in Section 181 of the Companies Act 1967 of Singapore.
- 6. A proxy need not be a member of the Company. A member may choose to appoint Chairman of the AGM as his/her/its proxy.
- 7. The instrument appointing a proxy(ies) must be submitted in the following manner:
 - (a) if submitted by post, be deposited at the office of the Company's Share Registrar, B.A.C.S. Private Limited, at 77 Robinson Road, #06-03 Robinson 77, Singapore 068896; or
 - (b) if submitted electronically via email, the instrument appointing a proxy(ies) must be received by the Company's Share Registrar, B.A.C.S. Private Limited at main@zicoholdings.com,

in either case, by no later than **9.30 a.m. on 27 April 2024**, being not less than 48 hours before the time appointed for holding the AGM, and in default the instrument appointing a proxy(ies) shall not be treated as valid.

- 8. The instrument appointing a proxy(ies) must be under the hand of the appointor or of his attorney duly authorised in writing. Where the instrument appointing a proxy(ies) is executed by a corporation, it must be executed either under its seal or under the hand of an officer or attorney duly authorised. Where an instrument appointing a proxy(ies) is signed on behalf of the appointor by an attorney, the letter or power of attorney or a duly certified copy thereof must (failing previous registration with the Company) be lodged together with the instrument appointing a proxy(ies), failing which the instrument appointing a proxy(ies) may be treated as invalid.
- 9. For investors who hold Shares through relevant intermediaries, including Central Provident Fund Investment Schemes (such investors, the "CPF Investors") and/or Supplementary Retirement Scheme (such investors, "SRS Investors") should approach their respective CPF Agent Banks or SRS Operators to submit their votes at least seven (7) working days before the date of the AGM. CPF/SRS Investors should contact their respective CPF Agent Banks or SRS Operators for any queries they may have with regard to the appointment of proxy for the AGM.
- 10. The Company shall be entitled to reject the instrument appointing a proxy(ies) if it is incomplete, improperly completed or illegible or where the true intentions of the appointor are not ascertainable from the instructions of the appointor specified in the instrument appointing a proxy(ies) (including any related attachment). In addition, in the case of members whose Shares are entered against their names in the Depository Register, the Company may reject any instrument appointing the Chairman of the AGM as proxy lodged or submitted if such members are not shown to have Shares entered against their names in the Depository Register 72 hours before the time appointed for holding the AGM, as certified by The Central Depository (Pte) Limited to the Company.

PERSONAL DATA PRIVACY

By submitting an instrument appointing a proxy(ies) and/or representative(s), the member accepts and agrees to the personal data privacy terms set out in the Notice of AGM dated 13 April 2024.



Meta Health Limited

(Incorporated in the Republic of Singapore) (Company Registration No.: 198804700N) 7500A Beach Road #12-303 The Plaza Singapore 199591 Tel and Fax: +65 6759 5565

