



- □ About Us
- ☐ Financial Highlights
 - FY2023
 - Snapshot of past 10 years
- □ Recent Corporate Developments
- □ Growth Strategies
- ☐ Outlook
- **□** Q&A Session

This announcement has been reviewed by the Company's Sponsor, PrimePartners Corporate Finance Pte. Ltd. (the "Sponsor"). It has not been examined or approved by the Singapore Exchange Securities Trading Limited (the "Exchange") and the Exchange assumes no responsibility for the contents of this document, including the correctness of any of the statements or opinions made or reports contained in this document.

The Sponsor has also not drawn on any specific technical expertise in its review of this announcement.


The contact person for the Sponsor is Ms Lim Hui Ling, 16 Collyer Quay, #10-00 Collyer Quay Centre, Singapore 049318, sponsorship@ppcf.com.sg





About Us

- Exploration and mining of gold, and processing of mined ores into gold dore bars
- Gold operations commenced in 2007 with flagship project – Sokor – in Malaysia's Kelantan state
- Listed on SGX Catalist board in October 2011
- Diversified into base metals production in 2022







About Us

3 mining projects in Kelantan



Flagship project

Producing gold since 2010 Producing base metals since 2022



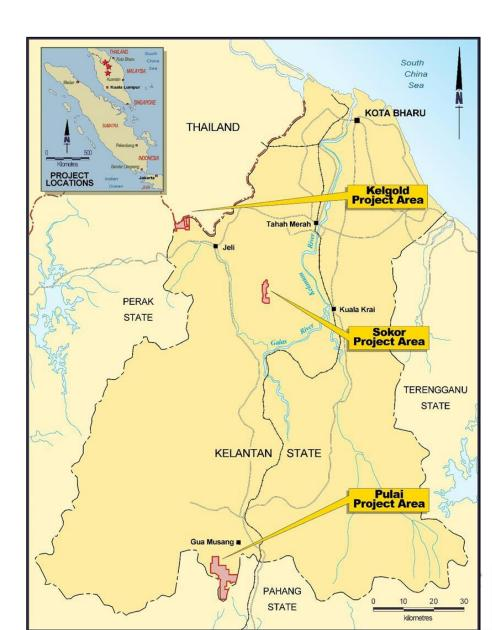
Greenfield asset

Acquired in 2017 In exploration phase



Brownfield asset

Acquired in 2017





FY2023 Financial Highlights

Income Statement	FY2023	FY2022	Change
Revenue (USD mil)	52.17	25.60	104%
Profit after tax (USD mil)	5.07	0.55	819%
Profit attributable to shareholders (USD mil)	4.10	0.12	3,386%
Net profit margin (%)	9.7	2.1	7.6
Earnings per share (US cents)	1.01	0.03	3,267%
Earnings per share (SG cents)	1.36	0.04	3,300%

Net asset value of US\$41.49m

Current ratio of 2.13

Debt/Equity ratio of 0.044

Net cash position of US\$8.93m



FY2023 Revenue Breakdown



Lead in lead concentrate

Gold in lead concentrate

Silver in lead concentrate

Gold equivalent ounces¹

Zinc concentrate

Gold

	FY2023			FY2022		Movement			
UOM	Revenue US\$'000	Volume UOM	Price US\$/UOM	Revenue US\$'000	Volume UOM	Price US\$/UOM	Revenue	Volume	Price
OZ	33,699	17,190.51	1,960	25,600	14,105.92	1,815	32%	22%	8%
t	3,064	1,949.69	1,572	-	-	-	100%	100%	100%
OZ	9,099	5,545.18	1,641	-	-	-	100%	100%	100%
OZ	3,254	216,259.18	15	-	-	-	100%	100%	100%
t	3,053	1,980.58	1,541	-	-	-	100%	100%	100%
•	52,169		•	25,600					
			:						
	52,169	26,616.84	1,960	25,600	14,105.92	1,815	104%	89%	8%

UOM: Unit of Measurement

T: Tonnes **Oz**: Ounces

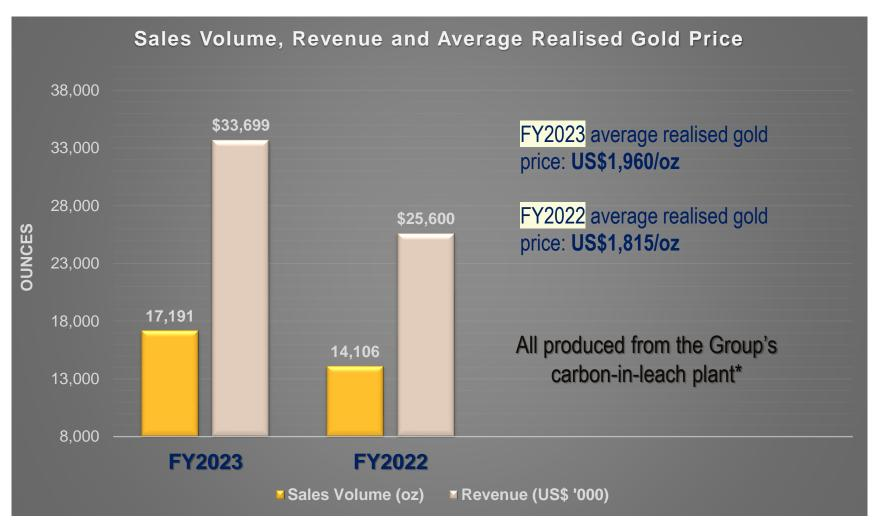








FY2023 Revenue - Gold from CIL Plant



^{*} Does not include gold produced from flotation plant in lead concentrates



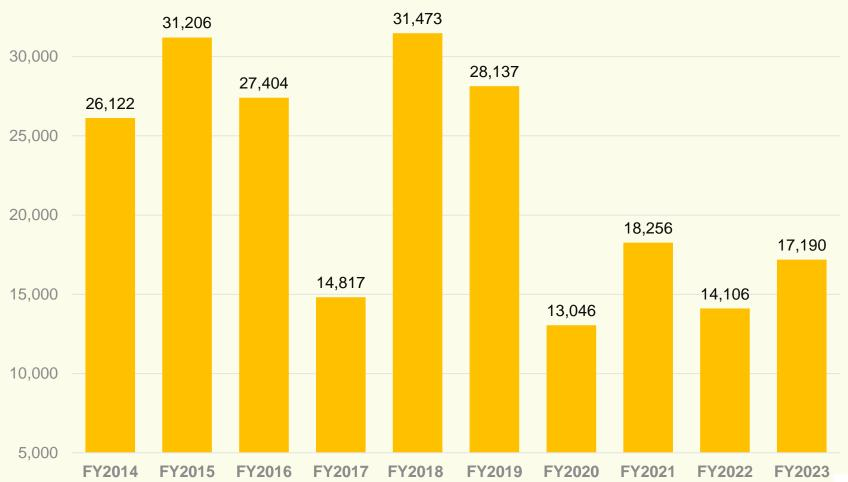
Analysis of All-In Costs for Gold Production at CIL

	US\$ / gold ounce sold			
	FY2023	FY2022	Change (%)	
Sales volume of fine gold (ounces)	17,190	14,106	21.9	
Mining related costs	722	723	(0.1)	
Royalty and tribute expenses	258	243	6.2	
Adjusted operating costs	980	966	1.4	
General and administrative costs	190	129	47.3	
Capital expenditure	38	46	(17.4)	
All-in sustaining costs	1,208	1,141	5.9	
Capital exploration (non-sustaining)	3	40	(92.5)	
Capital expenditure (non-sustaining)	51	171	(70.2)	
All-in costs	1,262	1,352	(6.7)	



Fine-Gold Production*: FY2014 to FY2023

Fine Gold Produced Over Past 10 Years (ounces)

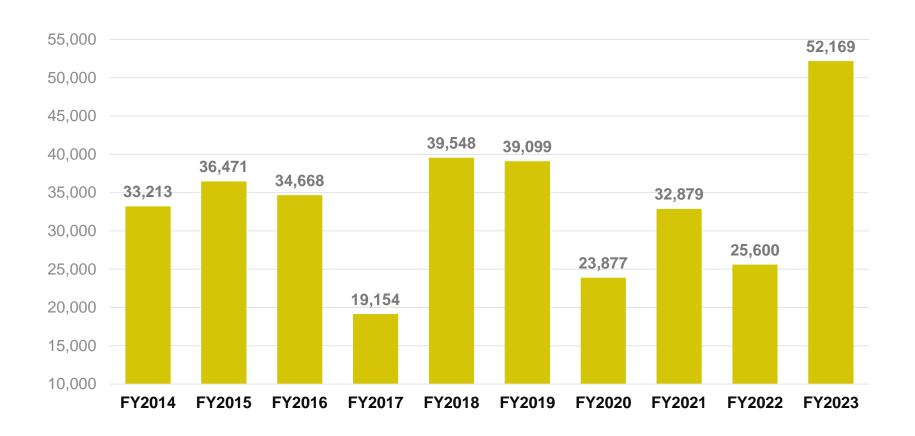


• Does not include gold produced from flotation plant in lead concentrate.



Revenue*: FY2014 to FY2023

Revenue (USD mil)



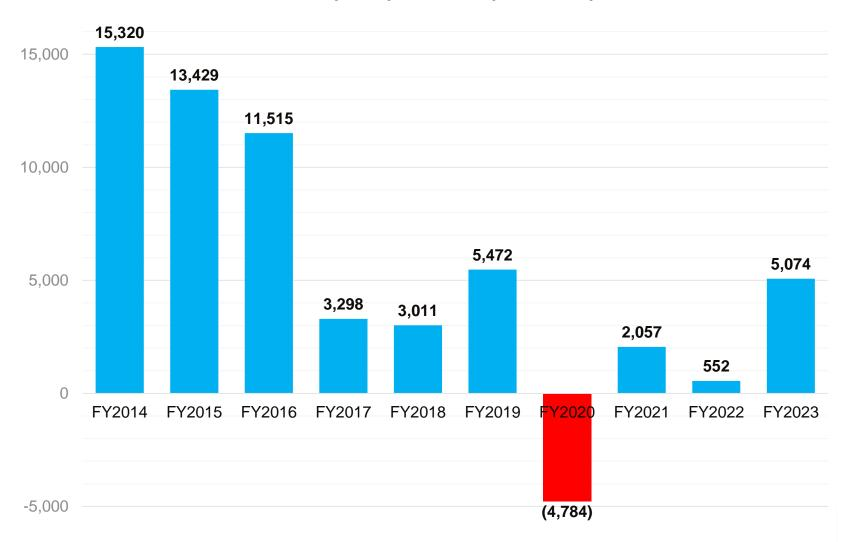
Revenue (USD mil)

Inclusive of revenue from sales of lead & zinc concentrates for FY2023



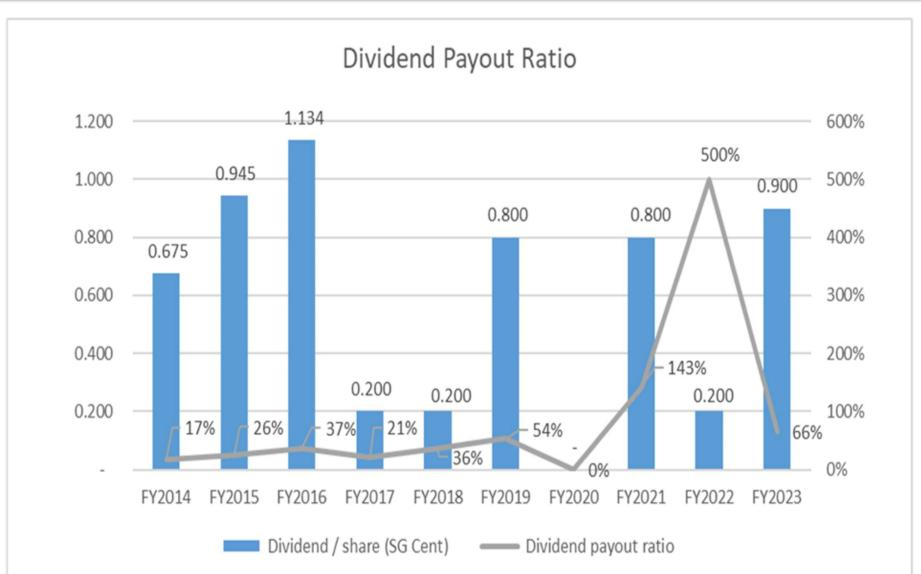
Profit/(Loss) after Tax: FY2014 to FY2023

Profit / (Loss) after Tax (USD '000)





Dividend Payout Ratio Track Record





Entry into 10-year sales agreement

- All lead, zinc and other concentrates or ore produced at Sokor to be sold to Yuchen Resources Co, a Hong Kong-based commodities trader
- Effective from 1 January 2024 to 31 December 2033





Construction of the first of two proposed additional underground gold mining facilities has been completed

- New facility at Sokor has started operation
- Enables mining of more mineral ores located deeper underground



Estimates of Mineral Resources & Ore Reserves

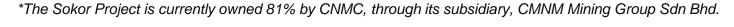
As at 31 December 2023

Total Measured, Indicated and Inferred gold Mineral Resource for Sokor Project: 16,240 kt at 1.7 g/t Au for <u>880,000</u> ounces of contained gold for CIL processing and 38,000 ounces of contained gold for flotation processing

As at 31 December 2022

Total previous Measured, Indicated and Inferred gold Mineral Resource for Sokor Project: 14,180 kt at 1.7 g/t Au for <u>770,000</u> ounces of contained gold

Overall increase of about 14% in terms of contained gold for CIL processing







Growth Initiatives For Sokor

Further boost gold production

- Construction of the second of two additional underground gold mining facilities is underway
- Expected to be ready in 2025





Growth Initiatives For Sokor

Ramp up production of base metals

 10-year sales agreement with Yuchen Resources offers longterm income visibility





Growth Initiatives For Sokor

Tighten cost controls

- Using more energy-efficient power generators to reduce fuel consumption and carbon emissions
- Optimising fuel usage will help lower site and factory expenses, one of the biggest cost items for the Group





Outlook

Outlook for gold generally positive in foreseeable future:

- Fed may start cutting US interest rates in 2024
- Geopolitical uncertainty to have a pronounced impact on gold: World Gold Council*
 - Ongoing conflicts
 - ☐ Trade tensions
 - ☐ More than 60 elections worldwide in 2024

^{* &}quot;Geopolitical and economic uncertainty bolster gold demand and prices in 2023" – World Gold Council, 31 January 2024





Disclaimer

The materials used herein and this presentation (collectively, the "Presentation") have been prepared by CNMC Goldmine Holdings Limited ("CNMC") solely for use at the presentation to be made to qualified investors and investment professionals. By viewing the Presentation, or by reading the materials used at the Presentation, you agree to be bound by the following limitations:

- The Presentation is strictly confidential and may not be copied, published, distributed or transmitted or disclosed by recipients to third parties.
- The Presentation does not constitute or form part of any offer or invitation to sell or issue, or any solicitation of any offer to purchase or subscribe for, any securities or an inducement to enter into any investment activity, nor shall any part or all of the Presentation form the basis of, or be relied on in connection with, any contract or investment decision in relation to any securities.
- The Presentation contains forward-looking statements based on the currently held beliefs and assumptions of the management of the Company, which are expressed in good faith and, in our opinion, reasonable. Forward-looking statements involve known and unknown risks, uncertainties and other factors, which may cause the actual results, financial condition, performance, or achievements of the Company or industry results, to differ materially from the results, financial condition, performance or achievements expressed or implied by such forward-looking statements. Given these risks, uncertainties and other factors, viewers of the Presentation are cautioned not to place undue reliance on these forward-looking statements.
- The Presentation is only directed at qualified investors and investment professionals and other persons should not rely on or act upon the Presentation or any of its contents.
- The Presentation does not constitute a recommendation regarding the securities of the Company. By attending this Presentation you acknowledge that you will be solely responsible for your own assessment of the market and the market position of the Company and that you will conduct your own analysis and be solely responsible for forming your own view of the potential future performance of the business of the Company.
- The Presentation reflects the affairs of the Company as at the date it is presented to the investors. Any further discussions of the Company or any of their respective affiliates with any of the recipients shall not, under any circumstances, create any implication that there has been no change in the affairs of the Company since such date.

