

# SIIC Environment Holdings Ltd. Sustainability Report 2018



## **Contents**

About this Report	1
Reporting Scope	1
Reporting Guideline	1
Data and External Assurance	1
Disclaimer of the Report	1
Comments and Feedback	1
Overview	2
Business Outlook	2
Board Statement	2
Stakeholder Engagement	3
Organisational Governance	5
Anti-corruption	5
Environment	7
Management of Environmental Impacts	7
Promotion of Environmental Protection Concepts	7
Treatment of Waste Gas, Wastewater and Solid Waste	10
Waste Gas	10
Wastewater	12
Solid Waste	14
Environmental Performance Data <sup>,</sup>	16
Wastewater Treatment	16
Water Supply	19
Sludge Treatment	21
Waste Incineration	23
Use of Resources	25
Environment and Natural Resources	26
Clean Water and Sanitation	27
Social	28
Service Quality and Standards	28
Employment and Labour Practices	28
Occupational Health and Safety	32
Training and Development	34
Research and Development	37
Strengthening Communication and Partnerships Within the Industry	38

Social Responsibility	.39
Appendix: Hong Kong Stock Exchange Environmental, Social and Governance Reporting	
Guide Content Index	41

## **About this Report**

## **Reporting Scope**

This Sustainability Report (this "Report") aims to provide investors and related stakeholders with disclosures pertaining to the environmental, social and governance ("ESG") performance of SIIC Environment Holdings Ltd. ("SIIC Environment", the "Company" or "We") during the period 1 January to 31 December 2018 (unless otherwise stated) (the "Reporting Period"). The reporting scope covers the Company's headquarters, as well as projects that were in operation during the Reporting Period, including those of SIIC Environment Holdings (Wuhan) Co. Ltd ("Central China"), Nanfang Water Co. Ltd ("South China"), SIIC Environment Holdings (Weifang) Co., Ltd ("North China"), Longjiang Environmental Protection Group Co., Ltd ("Northeast China") and Shanghai Fudan Water Engineering and Technology Co. Ltd ("East China"), Dazhou Jiajing Environment Renewable Resource Co., Ltd ("Waste Incineration Division") and Ranhill Water (Hong Kong) Limited ("Ranhill Water").

## Reporting Guideline

This Report has been prepared in accordance with the "Comply or Explain" provisions of the ESG Reporting Guide set out in Appendix 27 to the Rules Governing the Listing of Securities on The Stock Exchange of Hong Kong Limited ("SEHK"), and has applied the guidance of the "Comply or Explain" requirements in the Sustainability Reporting Guide issued by the Singapore Exchange Limited ("SGX"). In order to fully understand the ESG performance of the Company, this Report should be read in conjunction with the "Corporate Governance Report" within the Company's Annual Report.

#### Data and External Assurance

SIIC Environment applies a unified approach to data collection and analysis across all of our projects in operation, which ensures that ESG data are recorded into an online ESG data collection system, and verified internally before external reporting. This year, we have not sought independent external assurance for the data in this Report.

#### Disclaimer of the Report

This Report focuses on introducing the Company's sustainability philosophy, as well as the actions and achievements of the Company's sustainability performance during the Reporting Period. All information disclosed in the Report has been sourced from the Company's documents and statistics. The Company's Board of Directors ("Board") is responsible for the reliability, truthfulness, objectivity and completeness of the information disclosed in this Report. This Report is published in English and Traditional Chinese versions. Should there be any discrepancy between the two versions, the English version shall prevail.

#### Comments and Feedback

The Company welcomes all stakeholders to provide valuable comments and suggestions in relation to this Report by contacting us at: <a href="mailto:info@siicenv.com">info@siicenv.com</a>.

#### Overview

SIIC Environment is a leading integrated operator in the People's Republic of China (the "PRC")'s water and environmental industry and encompasses a nationwide portfolio of about 200 water treatment and supply projects, 7 waste incineration projects and 10 sludge treatment projects. These services cover 19 municipalities and provinces in China offered through our Central China, South China, North China, Northeast China, East China, Waste Incineration Division, and Ranhill Water business units. This management structure enables us to manage our day-to-day operations based on specific circumstances, react promptly to developments affecting projects, explore new regional and local opportunities and maintain strong relationships with local governments and communities.

## **Business Outlook**

The Company has developmental strategies of expanding across the environmental industry value chain, improving operational efficiency and exploring opportunities to invest in the PRC and overseas. In line with this strategy, we capitalise on opportunities through successful project bids, active mergers and acquisitions, scaling up organic growth and industry consolidation. During the Reporting Period, the Company won mandates for 24 greenfield concessionary water projects, O&M projects as well as expansion and upgrading of wastewater treatment plants in Guangxi, Zhejiang, Henan, Hunan, Heilongjiang, Changchun, Jilin, Shandong and Jiangxi Provinces, adding up to a design capacity of 1.04 million tonnes/day to the Company's total design capacity that is now an impressive 11.7 million tonnes/day – further cementing our position as one of the leading and largest providers of wastewater treatment and related services in the PRC.

Water quality remains a key focus area in the PRC's environmental sector, in turn supporting demand for wastewater treatment technology and management. Under the 13<sup>th</sup> Five-Year Plan, investments in the construction of urban wastewater treatment and recycling facilities are expected to reach RMB 565.4 billion, and it is anticipated that the PRC will achieve a wastewater treatment rate of 95% in cities and approximately 85% in towns by the end of 2020 – rising national demand for services that the Company is well-poised to tap into.

The State Council of the PRC has also announced new environmental initiatives that include plans for waste reduction and the development of "waste-less cities". The PRC will also accelerate the establishment of a pricing mechanism that can cover the cost of treating sewage, sludge and solid waste. The treatment cost is expected to bring revenue to the businesses that the Company is expected to be a beneficiary of, as we push for downstream integration and further explore opportunities in the sludge treatment and waste-to-energy sectors.

Leveraging on its scalability and competencies, SIIC Environment will continue to expand its business and explore new markets such as industrial wastewater treatment, seawater desalination, soil treatment, renewable energy, water technology and pollution control, thereby strengthening its top-tier position in the PRC's water and environmental industry.

#### **Board Statement**

The Board considers ESG issues as a part of our operational strategy and has reviewed the addressed material ESG issues identified by our stakeholders. The Board will manage and monitor these material ESG issues with the continuation of actively identifying opportunities for sustainable development.

## Stakeholder Engagement

Ongoing communication with stakeholders is an integral part of the Company's day-to-day operations. Communication channels such as meetings, interviews and surveys allow stakeholders to express their ideas, opinions and suggestions to the Company. The Company's identified stakeholders consist of shareholders and investors, government and regulators, business partners and suppliers, media, customers and employees.

Stakeholders	Methods of Communication
Shareholders and Investors	Annual reports, quarterly results, interim reports, public announcements, circulars, press releases, annual and extraordinary general meetings, non-deal roadshows, individual and group meetings
Government and Regulators	Government meetings, supervision, assessments, questionnaires, on-site visits
Business Partners and Suppliers	Partner meetings, questionnaires, seminars, on-site visits
Media	Press releases, interviews and announcements
Customers	Customer meetings, customer satisfaction surveys, on-site visits
Employees	Company meetings and departmental meetings, annual staff meetings, questionnaires, internal emails

In preparation for this Report, the Company reviewed our existing material ESG issues in line with a review of our business strategy, regulatory changes and industry trends during the Reporting Period. We concluded that the 13 material ESG issues identified in the 2017 Sustainability Report (as shown in the table below) remain applicable to the Reporting Period, and hence, the Report. The Board has validated the addressed issues to ensure the rationality, balance and completeness of the Report.

The contents of this Report hence address these 13 ESG issues that are considered material and sufficiently important to employees and management practices at SIIC Environment. These issues potentially affect stakeholders in a direct or indirect way. We anticipate expanding the scope of this materiality assessment in the future by covering our external stakeholders' views so that we can better understand these ESG issues and capture different perceptions of stakeholders towards these issues.

This year, we have also initiated the process of setting targets in relation to each of these material ESG issues, as shown below:

Area	Material Aspect	Target
Environmental	1. Treatment of waste gas, wastewater and solid waste	Actively and continuously exploring opportunities to minimise our adverse impacts on the environment and the depletion of natural resources.
	2. Clean water and sanitation	Meeting public demand for high-quality water through the adherence to higher treatment requirements.
	3. Promotion of environmental protection concepts	Executing our corporate mission, and raising stakeholders' awareness of SIIC Environment's environmental protection concepts.
	4. Management of environmental impacts	Standardising our approach to environmental management, refining our environmental management systems, implementing our environmental management strategy, and ensuring full compliance with regulatory requirements.
Social	5. Employee training and development	Developing our employees' expertise and know-how through continuous training programmes.
	6. Service quality and standards	Delivering outstanding product and service quality as a commitment to our customers.
	7. Research and development	Enhancing our research and development capabilities and introduce new technologies to further improve our operational efficiency and the competitiveness of our existing projects.
	8. Employee benefits	Offering attractive remuneration packages, which include salary, certain welfare and other benefits.
	9. Occupational health and safety	Providing our employees with a safe working environment which includes, among other things, providing adequate protective clothing and gear, providing safety education and training, and having dedicated safety management personnel.
	10. Strengthening communication and partnerships within the industry	Exploring strategic cooperation partnership opportunities.
Governance	11. Organisational governance	Incorporating the expertise and experience of our business operations, and refining our ESG governance structure and system, facilitating the understanding of ESG risks and opportunities.
	12. Business outlook	Expanding our business and exploring new markets such as industrial wastewater treatment, seawater desalination, sludge treatment and handling, soil treatment, renewable energy, water technology and pollution control, thereby strengthening our top-tier position in the PRC's water and environmental industry.
	13. Legal and regulatory compliance	Tightening internal control management, enhancing relevant training we provide to our employees, and strengthening our audits and inspections.

## **Organisational Governance**

At SIIC Environment, we acknowledge that good corporate governance ensures protection of shareholders' interests and enhances corporate performance and accountability. Corporate governance practices in place are in line with recommendations of the *Code of Corporate Governance* issued by Singapore's Ministry of Finance in August 2018 and the applicable provisions of the *Corporate Governance Code* set out in Appendix 14 to the Rules Governing the Listing of Securities on the SEHK.

The Board is obliged to oversee the business and corporate affairs of the Company, including the consideration of sustainability issues. The Board is responsible for evaluating and determining the Company's ESG-related risks, ensuring appropriate and effective ESG risk management and internal control systems, setting management approach, strategies, priorities and objectives of the Company, reviewing the Company's performance periodically, and improving disclosures in the Company's sustainability reports.

The Company's ESG Working Group is comprised of senior management and employees from various departments whom have sufficient knowledge in both ESG matters and the Company's operations. The ESG Working Group is responsible for preparing the Company's annual sustainability reports, coordinating stakeholder engagement materiality assessments, and liaising with business units within the reporting scope to collect and validate ESG data during the Reporting Period.

During the Reporting Period, the Company adopted the use of an online ESG data collection system. Under the guidance of the ESG Working Group, representatives from each of the Company's projects (in operation during the Reporting Period) were required to report their respective performance in 2018 by means of qualitative and quantitative key performance indicators. Submitted information was reviewed internally by representatives from our business units (Central China, South China, North China, Northeast China, East China, Waste Incineration Division, and Ranhill Water) and our headquarters, before being incorporated into this Report. This structure allows us to increase the accuracy and reliability of reported information, and to refine the management and governance of sustainability-related risks as well as opportunities.

#### **Anti-corruption**

The Company places a strong emphasis on corporate integrity and honesty. We strictly comply with the *Criminal Laws of the PRC, Anti-Money Laundering Law of the PRC, Anti-Unfair Competition Law of the PRC, Prevention of Corruption Act* of Singapore and other laws and regulations relating to bribery, extortion, fraud and money laundering.

The Company has implemented its *Fraud and Whistle Blowing Policy* to facilitate the development of controls that aid in the detection of fraud, and to provide a framework for employees to express concerns about wrongdoing, malpractice or possible irregularity within the Group. This policy applies to all directors, officers and employees (including full-time, part-time and contract employees) of the Company, its subsidiaries and associated companies.

Whistle-blowing channels such as telephone hotlines, postal addresses and confidential emails, are available for all employees to report alleged acts of wrongdoing. Audits are also periodically conducted at project companies, covering the departments of finance, procurement, management and production. During the Reporting Period, no reports were received through the Company's whistle-blowing mechanism, and the Company was not

aware of any incident of non-compliance with laws and regulations relating to bribery, extortion, fraud and money laundering.

For more details on the Company's organisational and corporate governance, please refer to the Corporate Governance Report in the Company's 2018 Annual Report.

## **Environment**

## Management of Environmental Impacts

The Company actively adopts effective measures to protect the environment and natural resources in our daily business operations and projects. We identify potential environmental impacts through regular assessing emission from facilities such as air-borne and water-borne pollutants, soil pollution, noise pollution, raw materials and resources usage, etc. We determine these impacts based on established mitigation measures, and identify potential gaps in existing risk prevention and control measures covered in a list of relevant improvement recommendations.

Our environmental management processes and systems are based upon industry-specific guidance and best practices across the industry, and we guide our business units on implementing these processes and systems through internal environmental policies such as the *Environmental Management System (Trial)*. Projects of our business units have implemented or are in the process of adopting the Environmental Management System (ISO 14001). These policies and systems enable us to standardise our approach to environmental management, implement our environmental management strategies, and ensure full compliance with regulatory requirements. We stipulate that the focus of environmental protection is on comprehensive prevention and governance, clean production, control and mitigation of pollutant discharges and emissions. Our environmental and social management departments are responsible for carrying out environmental monitoring, and the environmental management leadership working groups are in charge of conducting environmental assessments of pre-investment projects and managing environmental issues of projects either under construction or in operation.

In response to emergency environmental incidents such as local or regional environmental pollution incidents or ecological damage, our businesses have formulated Environmental Risk Emergency Plans – compiled with reference to the *Environmental Protection Law of the PRC, Production Safety Law of the PRC, Regulations on the Safety Management of Hazardous Chemicals, Emergency Response Law of the PRC* and other relevant laws, regulations and standards – to ensure swift, efficient and methodical on site remedial actions, therefore protecting the lives of residents and employees, plants, surrounding environment, and property safety.

Our commitment to managing environmental impacts is also reflected in the way we collaborate with our business partners. In each established construction project contract, our suppliers are advised to carry out reasonable measures to protect the environment of construction sites, and to take specific and actionable precautions against potential air, water, noise and solid waste pollution.

## Promotion of Environmental Protection Concepts

The Company has a corporate mission of pursuing business growth whilst remaining committed to protecting the planet, conserving the environment and preserving natural resources. To this end, we recognise the importance of passing on these concepts to our internal and external stakeholders. Internally, these concepts are communicated via corporate culture training, talks, environmental knowledge competitions, theatrical displays, websites of the Company and business units, newsletters, and other platforms. Externally, we convey our corporate mission via our websites, press releases, public reports (including sustainability reports), exhibitions, conferences, site visits and open days.

The spirit of the 19<sup>th</sup> National Congress was implemented in full in 2018, a key year for bringing moderate prosperity to society in China. The newly revised *Environmental Protection Law* designates June 5<sup>th</sup> as, and the Ministry of Ecology and Environment determines the theme of "Environment Day" during 2018-2020 as "Beautiful China, I am a Participant". China Environmental News, the only official media channel of the Ministry of Ecology and Environment, carried out environmental education activities on 5 June 2018, and SIIC Environment participated in these activities as a co-organiser. In particular, we advocated:

- The green development philosophy, "lucid waters and lush mountains are invaluable assets", whereby people become self-aware of modifications driven by minor changes in their daily habits;
- Enterprises to strengthen their awareness of integrity, safeguard their environmental protection trustworthiness, be proactive about disclosing environmental information, and accept public scrutiny;
- Enterprises to adhere to the concept of sustainable development, actively participate in environmental protection-related public welfare initiatives, and strive to forge a green public image;
- The commitment to low-carbon travel, car-free days, and taking public transportation;
- Reducing and segregating waste and the refusal of plastic bags, single-use products such as chopsticks, paper cups, tissues; and
- Cultivating a green lifestyle, developing energy-saving habits, and cherishing every kWh of
  electricity, every drop of water, every piece of paper, every litre of oil, and every piece of office
  supply.



Figure 1. 2018 "Environment Day" Poster of SIIC Environment and China Environmental News.

#### **Case Study**

On 5 June 2018, fifty employees from our Waste Incineration Division participated in the "Dazhou 6•5 World Environment Day", "Caring for the Environment Begins with Me, Everyone Has a Responsibility for Developing the Community", and "Beautiful China, I am a Contributor" publicity activities organised by the municipal government of Dazhou, Sichuan Province.



Figure 2. South China business unit 6.5 Environmental Day "Beautiful China, I am a Contributor".

#### **Case Study**

On 10 June 2018, as part of the national "Environment Day" activities, the Harbin City Wenchang Wastewater Treatment Plant of our Northeast China business unit organised an open day for the public, where we offered the public educational tours of our wastewater treatment and sludge treatment processes at the Wenchang Plant. We also held a question and answer (Q&A) session for the public, in which our representatives at the plant replied to the questions proposed by the attendees.



Figure 3. 2018 "Environment Day" activities at the Harbin City Wenchang Wastewater Treatment Plant.

#### Treatment of Waste Gas, Wastewater and Solid Waste

SIIC Environment envisages itself as a leading investor and operator in the environmental industry in the PRC. In the pursuit of sustainable growth, we remain committed to protecting the planet, conserving the environment and preserving natural resources.

The Company strictly abides by the Environmental Protection Law of the PRC, Atmospheric Pollution Prevention and Control Law of the PRC, Energy Conservation Law of the PRC, Water Law of the PRC, Water Pollution Prevention and Control Law of the PRC, Law of the PRC on the Prevention and Control of Environment Pollution Caused by Solid Wastes, National Catalogue of Hazardous Wastes (Revised in 2016)¹ and other laws and regulations regarding air and greenhouse gas emissions, discharges into water and land, and the generation of hazardous and non-hazardous wastes. During the Reporting Period, we were not aware of any significant incidents of non-compliance with the above-mentioned laws and regulations.

#### Waste Gas

Waste gases and air pollutants as emissions from our plants are generated during wastewater treatment and sludge treatment, and fuel burning, respectively. Waste gas and air pollutant emissions can induce a negative impact on the environment and potentially damage human health.

Waste gases emitted from wastewater treatment and sludge treatment plants consist of gases such as ammonia, hydrogen sulphide and methanethiol. Since the concentration of these gases may negatively affect the surrounding environment, we have conducted a series of control measures to minimise the emissions and corresponding impacts:

- Cover and seal disposal tanks to prevent gas leakages;
- Apply biological deodorisation technology utilising a high-pressure spray device to atomise non-toxic and harmless aqueous microbial deodorants into micro-sized droplets. These droplets then distribute throughout a room with odour. Following the suspension of these droplets in the air for an hour, emissions of ammonia and hydrogen sulphide gas are reduced by 95% and 87%, respectively;





Figure 4. Advanced odour treatment technology incorporated at the Fengxian West Wastewater Treatment Plant of our East China business unit.

 Apply advanced odour treatment technology comprised of chemical washing, biofiltration and activated carbon adsorption and deodorisation, and require the output odour emissions to achieve the strictest domestic emission standards.

<sup>&</sup>lt;sup>1</sup> Published by the Ministry of Ecology and Environment (MEE), National Development and Reform Commission (NDRC), and Ministry of Public Security (MPS).

Air emissions from waste incineration processes primarily consist of sulphur dioxide, nitrogen oxides, particulate matter and harmful flue gases (e.g. dioxins). In order to reduce emissions of malodorous gas in the pools of leachate stations, gas is discharged into negative pressure waste storage pits, whereby it is pumped by primary air fans into grate incinerators to support combustion. Flue gas produced from the waste incineration process is emitted through a chimney after deacidification, activated carbon adsorption and dust removal by bag dust collectors.



Figure 5. South business unit deodorization system.

During the Reporting Period, hydrogen sulphide and ammonia emissions from our wastewater treatment projects, and methanethiol and odour emissions from our sludge treatment projects met the respective national standards.

In addition to waste gas, we also generate greenhouse gas ("**GHG**") emissions, of which direct (scope 1) emissions are primarily derived from fuel combustion in our incinerators, and of which indirect (scope 2) emissions are primarily derived from purchased electricity. To offset our GHG emissions, we have planted trees and installed photovoltaic systems across a portion of our business units. On our project sites, we have planted a total of 19,028 trees, equating to GHG emission savings of 437.64 tonnes  $CO_2e^1$  per year. Solar panels installed at the Weifang City Wastewater Treatment Plant of our North China business unit has an average generation of 1,500 kWh per day, which equates to a saving of 484.15 tonnes  $CO_2e$  per year; whereas the solar panels installed at our Dalian Quanshui River Wastewater Treatment Plant has an average generation of 3,600 kWh per day, which is equivalent to a saving of 1,020.85 tonnes  $CO_2e$  per year.



Figure 6. Solar panels installed at the Weifang City Wastewater Treatment Plant of our North China business unit.

 $<sup>^1</sup>$  CO $_2$  offsets were calculated using the methodology outlined in Guidelines to Account for and Report on Greenhouse Gas Emissions and Removals for Buildings (Commercial, Residential or Institutional Purposes) in Hong Kong (2010 Edition) published by the Environmental Protection Department and the Electrical and Mechanical Services Department.

#### Wastewater

Domestic and industrial sewage are two sources of wastewater. Domestic sewage includes discharges from toilets, baths and sinks, while industrial sewage is discharged from businesses, factories and plants. We are continuously exploring ways, such as the use of automation and artificial intelligence (AI), to analyse the water quality in our plants, treat our wastewater efficiently and reduce our emissions in the treatment process. We sample the treated effluent and measure water quality parameters such as COD. Networked instruments continuously monitor all effluent at the final stage of treatment process to ensure that water quality of treated sewage complies with the relevant requirements of the *Discharge Standards of Pollutants for Municipal Wastewater Treatment Plants (GB 18918-2002)*, and *Environment Quality Standards for Surface Water (GB3838-2002)*. Policies that guide the Company's operations regarding these aspects have been set according to the national standards, relevant laws and regulations such as the *Emission Standard of Air Pollutants for Municipal Wastewater Treatment Plants (DB31-982-2016)*.



Figure 7. Harbin City Wenchang Taiping Wastewater Treatment Plant.



Figure 8. Qingpu Second Wastewater Treatment Plant Project (Expansion).



Figure 9. Hanxi Wastewater Treatment Plant.

To improve treatment outcomes and reduce wastewater discharge, we have taken a series of initiatives including:

- The use of an advanced wastewater treatment system with a sand filtration system applies backwashing to pump backwash water to biochemical systems or water distribution stage instead of diverting backwash water to the inlet, which prevents deviations in the volume of inflow and outflow water, and optimises our wastewater emissions;
- The use of Moving Bed Biofilm Reactors (MBBR), high-efficiency sedimentation tanks, denitrification filters and other wastewater treatment facilities to achieve better treatment results;



Figure 10. Advanced ultrafiltration membranes used for wastewater treatment at one of our South China reclaimed water plants.

The use of advanced ultrafiltration membrane in treating reclaimed water used for urban greening, flushing and replenishing rivers.



Figure 11. Qingpu Second Wastewater Treatment Plant Phase IV - greenery cover on top of the biological treatment ponds.

During the Reporting Period, we treated over 1.98 billion tonnes of wastewater and discharged approximately 2.01 billion tonnes treated effluent. We recycled and reused over 89.17 million tonnes of water.

#### Solid Waste

The Company adheres to waste management policies and encourages the conservation of resources based upon the 3Rs (Reduce, Reuse and Recycle). We aim to prevent and control solid waste pollution, conserve and improve the working environment and ecological environment on site, and protect human health. To this end, we have established a *Safety Management Policy*, which stipulates that our administrative departments are responsible for carrying out segregating, recycling and disposing of waste on a daily basis. The entire implementation is supervised by the safety management departments.



Figure 12. Dewatering facility of one of our North China wastewater treatment plants.

Untreated sludge generated from wastewater treatment plants has a water content of over 80%, and contains a large number of pathogenic microorganisms and heavy metals, which are likely to lead to secondary pollution. To address such issues, we gather, collect and transport untreated sludge generated from our wastewater treatment and water supply projects to our own sludge treatment plants as well as third party sludge treatment plants. The treatment plants apply high temperature aerobic fermentation to stabilise organic matter in the sludge, and to kill pathogenic bacteria, parasite eggs and seeds of weeds effectively. Designated personnel conduct regular inspections and surveys with our customers on sludge treated by our sludge treatment plants to ensure that the treated sludge meets standards such as *Quality of Sludge from Municipal Wastewater Treatment Plant (GB24188-2009)*, *Disposal of Sludge from Municipal Wastewater Treatment Plant - Quality of Sludge used in Land Improvement (GB/T 24600-2009)* and *Disposal of Sludge from Municipal Wastewater Treatment Plant - Quality of Sludge used in Land Improvement (GB/T 24600-2009)* and *Disposal of Sludge from Municipal Wastewater Treatment Plant - Quality of Sludge used in Separate Incineration (GB/T 24602-2009)*. Sludge classified as "hazardous" according to the definitions outlined in the *National Catalogue of Hazardous Wastes (Revised in 2016)* is rendered innocuous via treatment by third party contractors.

In our wastewater treatment and water supply projects, we incorporate bioleaching and dewatering processes in sludge treatment to reduce its water content to  $^{\sim}40\%$  (which can reduce the mass of sludge by over 90%), and we apply high temperature aerobic fermentation to detoxify and render sludge harmless. To reduce the generation of non-hazardous waste, we repurpose final-state sludge as fuels (blended or biofuels), construction materials, organic fertilisers, etc. The Company at the same time entered into agreements with brick-making plants to reuse generated sludge as bricks.



Figure 13. Bioleached and dewatered sludge at one of our Northeast China wastewater treatment plants.

Fly ash and activated carbon are the main wastes generated from our waste incineration projects. Fly ash is treated by impurity removal and solidification. Prior to treatment along

with fly ash, waste gas is adsorbed to the activated carbon and sent to landfill sites for disposal. These processes are conducted in line with the requirements set out in the *Standard for Pollution Control on the Landfill Site of Municipal Solid Waste (GB16889-2008)*. To reduce the amount of generated non-hazardous waste, we recycle waste metals and other recyclables from slag derived from waste incineration processes; moreover, we screen the waste for materials that can be potentially used as construction materials (approximately 65% of waste slag is reused as construction materials). We also reuse slag generated from waste incinerators in wastewater sedimentation tanks to avoid the generation of additional waste.



Figure 14. Central business unit Fenton process handling tanks.

To reduce the amount of generated hazardous waste efficiently, the Company installs networked monitoring facilities to record the volume of liquids containing hazardous waste to a higher degree of accuracy. We also apply corresponding mitigation measures to hazardous waste accordingly. We preserve hazardous liquids (such as chemicals) in spill-proof containers, and centralise the storage of such waste in warehouses in accordance with regulatory requirements. A third party then collects and disposes of waste accordingly.



Figure 15. Dazhou Integrated Solid Waste and Wastewater Treatment System.

#### **Environmental Performance Data**<sup>1,2</sup>

#### Wastewater Treatment

<b>Emissions</b>					
Emission Type	Indicator	Unit	2018	2017	
Greenhouse gases	Indirect emissions (Scope 2) <sup>3</sup>	'000 tonnes CO₂e	372.84	301.17	
Wastewater	Wastewater discharged	'000,000 tonnes	1,941.01	1,839.38	
	COD discharged	'000 tonnes	48.98	79.75	
	Ammonia nitrogen discharged		2.44	3.79	
	Total suspended solids		15.41	Not Reported	
Hazardous wastes <sup>4</sup>	Hazardous sludge		1.32	22.18	
	Other hazardous wastes <sup>5</sup>	tonnes	18.33	9.95	
Non-hazardous	Sludge	'000 tonnes	1,231.07	1,126.07	
wastes	Other non-hazardous wastes <sup>6</sup>		7.96	1.37	
	Initiatives and prod	cesses to reduce emissions/discharges			
Initiative and	Indicator	Unit	2018	2017	
Processes					
Trees	Number of trees	trees	15,493	8,483	
	Amount of CO <sub>2</sub> offset <sup>7</sup>	tonnes CO <sub>2</sub> e	356.34	195.11	

<sup>&</sup>lt;sup>1</sup>Due to the characteristics of the Company's business operations, the air pollutant emissions and direct greenhouse gas emissions (Scope 1) indicators are not material to the operations of wastewater treatment, sludge treatment and water supply business segments. Thus, these indicators have only been disclosed for the waste incineration business segment.

<sup>&</sup>lt;sup>2</sup> In order to better reflect the environmental performance of different business segments of the company and improve the comparability of data over the years, the calculation method for the intensity of environmental performance will be revised from the beginning of this Reporting Period. The 2018 intensity calculation is based on the total daily design capacity of the projects disclosed in each business segment. Among them, the intensity of wastewater treatment business and water supply business uses 10,000 tonnes of treatment capacity per day as the denominator, and the sludge treatment business and solid waste business use treatment capacity per day in tonnes as the denominator. Besides, since the 2017 intensity is calculated using the operating income of each business segment as the denominator, it is not applicable in this report.

<sup>&</sup>lt;sup>3</sup> Scope 2 emissions were calculated using the 2011–2012 Regional Power Grid Average CO<sub>2</sub> Emission Factors in China guideline published by the National Development and Reform Commission of the PRC. Scope 2 emissions were from electricity purchased during the Reporting Period.

<sup>&</sup>lt;sup>4</sup> Hazardous wastes were defined according to the *Directory of National Hazardous Wastes* published by the Ministry of Ecology and Environment of the PRC.

<sup>&</sup>lt;sup>5</sup>Other hazardous wastes generated during the Reporting Period consisted primarily of laboratory waste liquids, waste liquids from online monitoring instruments, waste motor oil.

<sup>&</sup>lt;sup>6</sup>Other non-hazardous wastes generated during the Reporting Period consisted primarily of screenings and grit, domestic waste, wooden cartons, and cardboard boxes, with more types of non-hazardous wastes as compared to 2017. The non-hazardous wastes in 2017 mainly consisted of domestic waste and paper.

<sup>&</sup>lt;sup>7</sup> CO₂ offsets were calculated using the methodology outlined in *Guidelines to Account for and Report on Greenhouse Gas Emissions and Removals for Buildings (Commercial, Residential or Institutional Purposes) in Hong Kong (2010 Edition)* published by the Environmental Protection Department and the Electrical and Mechanical Services Department.

Wastewater	COD reduced after treatment	'000 tonnes	420.54	251.78
treatment	BOD reduced after treatment		164.22	Not Reported
	Ammonia nitrogen reduced after treatment		39.63	24.91
Reusing water	Reused reclaimed water		73,581.12	29,440
	Other reused water		13,202.61	6,446.09
Recycling sludge	Reused sludge		412.11	Not Reported
		Use of Resources		
Resource Type	Indicator	Unit	2018	2017
nergy consumption	Electricity	'000 megawatt hours	536.58	442.22
		megawatt hours/10,000 tonnes of daily designed capacity	815.22	Not Applicable
	Natural gas	'000 cubic metres	183.69	130.38
		'000 cubic metres/10,000 tonnes of daily designed capacity	0.28	Not Applicable
	Petrol	'000 litres	294.01	205.98
		'000 litres/10,000 tonnes of daily designed capacity	0.45	Not Applicable
	Diesel	'000 litres	83.52	55.62
		'000 litres/10,000 tonnes of daily designed capacity	0.13	Not Applicable
	Coal	'000 tonnes	1.29	2.53
		'000 tonnes/10,000 tonnes of daily designed capacity	1.96 x 10 <sup>-3</sup>	Not Applicable
	Solar energy	'000 megawatt hours	0.94	Not Reported
		megawatt hours/10,000 tonnes of daily designed capacity	1.43	
Water consumption <sup>1</sup>	Purchased freshwater	'000 tonnes	1,088.32	1,085.68
	Water consumption intensity	'000 tonnes/10,000 tonnes of daily designed capacity	1.65	Not Applicable

 $^{1}$  During the Reporting Period, the Company did not experience any issues in sourcing water that was fit for purpose.

Raw materials	Hydrogen peroxide	tonnes	2,770.66	Not Reported
consumption	Adsorbents		1,092.04	
	Carbon sources		27,651.81	
	Coagulants and flocculants		252,072.74	
	Acid-base regulators		15,556.42	

## Water Supply

117	<b>Emissions</b>				
Emission Type	Indicator	Unit	2018	2017	
Greenhouse gases	Indirect emissions (Scope 2) <sup>1</sup>	'000 tonnes CO₂e	78.80	87.53	
Wastewater	Wastewater discharge	'000 tonnes	18,524.48	12,530.00	
Hazardous wastes <sup>2</sup>	Naturally dissolving matter and water purification agents	tonnes	655.00	Not Reported	
Non-hazardous	Sludge		17,305.00		
wastes	Other non-hazardous wastes <sup>3</sup>		289.00	303.78	
	Initiatives and	processes to reduce emissions/discharges			
Initiatives and Processes	Indicator	Unit	2018	2017	
Trees	Number of trees	trees	3,448	2,691	
	Amount of CO <sub>2</sub> offset	tonnes CO <sub>2</sub> e	79.30	61.89	
Reusing Water	Amount of recycling water	'000 tonnes	2,018.90	1,786.41	
		Use of Resources			
Resource Type	Indicator	Unit	2018	2017	
Energy	Electricity	'000 megawatt hours	116.52	130.83	
consumption		megawatt hours/10,000 tonnes of daily designed capacity	717.05	Not Applicable	
	Natural gas	'000 cubic metres	859.01	567.20	
		'000 cubic metres/10,000 tonnes of daily designed capacity	5.29	Not Applicable	
	Petrol	'000 litres	143.07	207.92	
		'000 litres/10,000 tonnes of daily designed capacity	0.88	Not Applicable	
	Diesel	'000 litres	53.41	20.72	

<sup>&</sup>lt;sup>1</sup> Scope 2 emissions were calculated using the 2011–2012 Regional Power Grid Average CO<sub>2</sub> Emission Factors in China guideline published by the National Development and Reform Commission of the PRC. Scope 2 emissions were from electricity purchased during the Reporting Period.

<sup>&</sup>lt;sup>2</sup> Hazardous wastes were defined according to the *Directory of National Hazardous Wastes* published by the Ministry of Ecology and Environment of the PRC.

<sup>&</sup>lt;sup>3</sup> Other non-hazardous wastes generated during the Reporting Period consisted primarily of domestic waste, paper, and organic waste and coal slag.

		'000 litres/10,000 tonnes of daily designed capacity	0.33	Not Applicable
	Coal	tonnes	498.00	2,940.00
		tonnes/10,000 tonnes of daily designed capacity	3.06	Not Applicable
Water	Surface water	'000 tonnes	363,747.12	259,487.23
consumption <sup>1</sup>	Groundwater		2,527.71	4,915.15
	Water consumption intensity	'000 tonnes/10,000 tonnes of daily designed	2254.00	Not Applicable
		capacity		
Raw materials	Coagulants and flocculants	tonnes	4,795.17	Not Reported
consumption				

<sup>1</sup> During the Reporting Period, the Company did not experience any issues in sourcing water that was fit for purpose.

## Sludge Treatment

	Em	issions		
Emission Type	Indicator	Unit	2018	2017
Greenhouse gases	Indirect emissions (Scope 2) <sup>1</sup>	'000 tonnes CO₂e	13.27	7.27
Wastewater	Wastewater discharged	'000 tonnes	7,320.84	Not Reported
	Ammonia nitrogen	tonnes	70.14	
	COD emissions		548.75	
	Total suspended solids		177.88	
Waste gas <sup>2</sup>	Ammonia gas		47.72	
	Hydrogen sulphide		458.99	
Hazardous wastes	Other hazardous wastes <sup>3</sup>		0.86	
Non-hazardous wastes	Sludge		116,052.21	101,661.00
	Initiatives and processes to	reduce emissions/discharges		
Initiatives and Processes	Indicator	Unit	2018	2017
Trees	Number of trees	trees	70	Not Reported
	Amount of CO <sub>2</sub> offset	tonnes CO₂e	1.61	
Reusing water	Reused reclaimed water	'000 tonnes	35.04	91.25
Recycled sludge	Sludge reused as clinker		9.26	Not Reported
	Sludge reused for greening		20.79	
	Use of	Resources		
Resource Type	Indicator	Unit	2018	2017
<b>Energy consumption</b>	Electricity	'000 megawatt hours	18.92	10.31
		megawatt hours/tonnes of daily	11.97	Not Applicable
		designed		
	Natural gas	'000 cubic metres	251.53	227.80
		'000 cubic metres/tonnes of daily	0.16	Not Applicable
		designed		

<sup>&</sup>lt;sup>1</sup> Scope 2 emissions were calculated using the 2011–2012 Regional Power Grid Average CO<sub>2</sub> Emission Factors in China guideline published by the National Development and Reform Commission of the PRC. Scope 2 emissions were from electricity purchased during the Reporting Period.

<sup>&</sup>lt;sup>2</sup> Quantitative data monitoring systems for a number of sludge treatment projects are currently undergoing development, and hence, the figures here have not captured all projects' emissions. However, during the Reporting Period, all emissions met discharge standards.

<sup>&</sup>lt;sup>3</sup> Hazardous waste generated during the Reporting Period primarily consisted of laboratory liquid waste and waste oil.

	Petrol	'000 litres	14.14	10.26
		'000 litres/ tonnes of daily designed	8.95 x 10 <sup>-3</sup>	Not Applicable
	Diesel	'000 litres	223.72	93.33
		'000 litres/tonnes of daily designed	0.14	Not Applicable
Water consumption <sup>1</sup>	Purchased freshwater	'000 tonnes	88.64	Not Reported
	Water consumption intensity	'000 tonnes/tonnes of daily designed	0.06	
Raw materials consumption	Straw	'000 tonnes	31.16	
	Rice husk		23.29	

<sup>1</sup> During the Reporting Period, the Company did not experience any issues in sourcing water that was fit for purpose.

#### **Waste Incineration**

	Emissions			
Emission Type	Indicator	Unit	2018	2017
Air pollutants <sup>1</sup>	SO <sub>x</sub>	tonnes	23.06	26.58
	NO <sub>x</sub>		182.47	174.22
	CO		4.85	Not Reported
	Smoke		7.93	Not Applicable
	Dioxins	kilogrammes	0.02	0.02
Greenhouse gases	Direct emissions (Scope 1) <sup>2</sup>	'000 tonnes CO₂e	64.07	65.01
	Indirect emissions (Scope 2) <sup>3</sup>		1.97 x 10 <sup>-2</sup>	0.24
Wastewater	Wastewater discharged	tonnes	125,318.00	Not Reported
	COD discharged <sup>4</sup>		8.64	0.52
	Ammonia nitrogen		0.56	3.26 x 10 <sup>-3</sup>
Hazardous wastes <sup>5</sup>	Fly ash from domestic waste (HW18; 772-002-18)	'000 tonnes	3.27	3.59
	Activated carbon from treatment of waste gases	tonnes	77.51	75.12
	generated during waste incineration (HW18; 772-005-18)			
Non-hazardous wastes	Domestic waste		34.50	36.50
	Slag	'000 tonnes	39.74	44.38
	Initiatives and processes to reduce emi	ssions/discharges		
Initiatives and Processes	Indicator	Unit	2018	2017
Trees	Number of trees	trees	17	Not Reported
	Amount of CO₂ offset	tonnes CO₂e	0.39	
Reusing Water	Amount of recycling water	'000 tonnes	332.61	Not Reported
Generating waste from	Electricity generated	'000 megawatt hours	82.43	83.32
electricity				

<sup>&</sup>lt;sup>1</sup> Air pollutants included those emitted from waste incineration during the Reporting Period.

<sup>&</sup>lt;sup>2</sup> Scope 1 emissions were calculated using the *Greenhouse Gas Accounting Tool for Chinese Cities (Pilot Version 1.0)* published by the Greenhouse Gas Protocol. Scope 1 emissions were generated from waste incineration processes during the Reporting Period.

<sup>&</sup>lt;sup>3</sup> Scope 2 emissions were calculated using the 2011–2012 Regional Power Grid Average CO<sub>2</sub> Emission Factors in China guideline published by the National Development and Reform Commission of the PRC. Scope 2 emissions were from electricity purchased during the Reporting Period.

<sup>&</sup>lt;sup>4</sup>The substantial increase in amount of COD and ammonia nitrogen was mainly due to the corresponding emissions from the operating of the 400 tonnes/per day integrated treatment facility and the upgraded leachate treatment facility.

<sup>&</sup>lt;sup>5</sup> Hazardous wastes were defined according to the Directory of National Hazardous Wastes published by the Ministry of Ecology and Environment of the PRC.

Recycling/reusing waste	Reusing slag	'000 tonnes	29.74	Not Reported		
Use of Resources						
Resource Type	Indicator	Unit	2018	2017		
Energy consumption	Electricity	'000 megawatt hours	3.74 x 10 <sup>-2</sup>	0.45		
		megawatt hours/ tonnes	0.05	Not Applicable		
		of daily designed				
	Diesel	'000 litres	84.94	46.26		
		'000 litres/tonnes of daily	0.12	Not Applicable		
		designed				
Water consumption <sup>1</sup>	Purchased freshwater	'000 tonnes	425.96	Not Reported		
	Water consumption intensity	'000 tonnes/tonnes of	0.61			
		daily designed				

 $^{1}$  During the Reporting Period, the Company did not experience any issues in sourcing water that was fit for purpose.

#### **Use of Resources**

With an aim of high operational efficiency, SIIC Environment strives to utilise resources such as raw materials, energy and water effectively. The Company monitors and reviews energy and water consumption of all projects to identify areas for improvement. In addition, we have strived to refine our energy management plans in order to consume energy efficiently, implement energy conservation and emission reduction policies, and reduce operational costs. The management plan covers installation, selection and operation of transformers, pumps and valves in waterworks. The plan also addresses pipe network layout, the application of variable frequency speed control technology and automatic control systems across our plants, and methods in identifying ways to conserve resource use across our links in our production line. Furthermore, our Safety Management Policy advises subsidiaries to formulate water and energy saving measures, and to promote water-saving awareness such as advocating against faucets and lights running for a long time. The Safety Management Policy also requires the Company to fix tap dripping and pipe leakages, and carry out regular inspections on such issues.

In addition to following water and energy consumption requirements of our facilities, we set feasible annual targets according to industry guidance, laws, regulations and notices. For example, projects based in Shanghai adhere to the Water-use Quota of Shanghai Municipality (for trial implementation), and the Regulation of Shanghai Municipality on the Supply and Use of Electricity. Moreover, the Company follows the municipal notices such as the Measures for Rewarding the Reporting of Violations of Environmental Laws in Shanghai to lower adverse impacts on the environment.

A range of initiatives have been implemented to reduce our resource consumption across our wastewater treatment plants:

- The use of reduced pumping pressure during off-peak seasons of water supply or drainage, as well as repair and maintenance of pump motors to conserve electricity consumption without degrading operating performance;
- The use of variable frequency drives in electric motors to conserve energy;
- The retrofitting of air pressure supply equipment in Dissolved Air Flotation and Filtration (DAFF) systems, and increasing the size of gas storage tanks to save energy equivalent to 15 kWh per hour;
- Comprehensive use of tailwater (i.e. water that has been treated and ready to be discharged)
   from wastewater treatment plants in cleaning dewatering facilities;
- The use of reclaimed water in production processes;



Figure 16. Use of reclaimed water in thermal hydrolysis processes at the Mudanjiang First Water Plant of our Northeast China business unit.

Exploration of raw material substitutes (such as new carbon sources to replace sodium acetate and glucose) to improve the rate and efficiency of denitrification.



Figure 17. New carbon sources explored by our Northeast China business unit.

#### **Environment and Natural Resources**

As a company engaged in the sectors of wastewater treatment, water supply, waste incineration and sludge treatment, SIIC Environment provides solutions to conserving the environment, optimising resource management and protecting the planet. The Company is aware of its potential impacts of operations on the environment and natural resources, and is committed to bolstering the green and sustainable development of our projects.

We generally outsource plant construction from third-party contractors that manage labour, machinery, and other input costs independently. Such contractors are selected following procedures outlined in policies such as the Project Company On-site Procurement Management System, Material Supplier Review and Management System, Bidding Management Approach. The selection of the contractors is also based on factors such as quality and charge of their products and services, financial position, company history, scale, organisational structure, technological expertise, etc. These factors are recorded and rated in our Office Automation (OA) System. All projects under construction are required to submit environmental impact assessment documents in accordance with the Environmental Protection Law of the PRC, the Environmental Impact Assessment Law of the PRC, Construction Project Environmental Protection and other relevant laws and regulations. In the event of significant environmental impacts, the Company must conduct a comprehensive assessment on the suspected impacts which is reported in an environmental impact assessment. We must obtain approvals from relevant administrative departments before commencing construction. Following the completion of construction projects, supplementary facilities of those which have been conducted with environmental impact assessment will not be put into production until the projects have passed inspection on environmental protection facilities.

Furthermore, internal policies such as the *Notice on the Publication of the Group's Environmental Management System, Environmental Factor Identification and Evaluation Management System* and *Construction Project Contracts* have been established to manage potential environmental impacts arising from construction and operation of projects. For example, where possible, ongoing works are scheduled during the day and before/after lunch hours to minimise disturbance to surrounding communities. Project contractors and supervisors are required to take preventive measures for such environmental impacts, in accordance with regulatory requirements.

#### Clean Water and Sanitation

We highly value the quality of water that we provide to our esteemed customers, particularly given that water quality can induce potential impacts on their health. Our water supply plants possess state-of-the-art membrane technology to increase the quality of supplied water. Water supply projects source raw water from natural water bodies such as groundwater and surface water given proper and requisite approvals from regulatory authorities. The Company conducts daily testing on incoming water from the sources and outgoing water from plants and municipal pipelines to ensure that the water we supply meets the *National Drinking Water Standards (GB5749-2006)* and other national standards. Similarly, the reclaimed water that we supply for applications in agriculture, forestry, landscaping cleaning, fire control, construction and other purposes is required to meet the *Reclaimed Water Quality Standard (SL368-2006)*, *Quality Standard for Municipal Wastewater Reclamation for Municipal Multi-Purpose Uses (GB/T18920-2002)*, *Quality Standard for Municipal Wastewater Reclamation for Scenic and Environmental Uses (GB/T18921-2002)* and other relevant standards. Furthermore, the Company has strict quality management systems which involve timely inspections and real-time monitoring to ensure the fulfilment of required water quality standards.

With regard to sanitation, our business units have established a set of indicators to assess, monitor and track the hygiene and sanitary conditions of office environments, production areas, washrooms, canteens, outdoor areas and company vehicles. In addition, we also inspect the extent to which relevant management rules and regulations, and delegations of responsibilities, have been implemented on-site, in order to ensure adequate management of such aspects.

## Social

## Service Quality and Standards

SIIC Environment strives to deliver high-quality products and services to our customers and continually seek ways to improve quality by enhancing customer communication, which includes providing them with factual and accurate information on these products and services. In addition, we value and respect our customers' privacy by strictly preventing the unauthorised disclosure of their personal information. We strictly comply with laws and regulations regarding health and safety, advertising, labelling and privacy matters relating to products and services provided and methods of redress, such as the *Advertising Law of the PRC*, the *Trademark Law of the PRC*, and the *Patent Law of the PRC*. During the Reporting Period, we were not aware of any incidents of non-compliance with the above-mentioned laws and regulations. Projects of our business units have implemented or are in the process of adopting the Quality Management System (ISO 9001).

Our business units assign procurement teams to follow a prescribed procedure for purchasing equipment to ensure the quality of our principal equipment, parts and components. We regularly review the list of our contracted suppliers in accordance with procedures set out in policies such as *Project Company On-site Procurement Management System*, and *Material Supplier Review and Management System*. These policies include the use of routine and spontaneous on-site inspections, ratings and evaluations of their performance. Suppliers that are deemed satisfactory remain as our contractors, whilst those unsatisfactory supplies will be dismissed.

Internally, our Audit Committee and Risk and Investment Management Committee oversee regular inspections, evaluate and manage risks arising from our operations, and ensure the effectiveness of key internal controls. The two committees report findings to the Board of Directors for them to review. Through these procedures, we ensure full implementation of our policies and the absence of breaching relevant regulatory requirements or applicable laws. We maintain our operations in a good condition as we control the quality of treated effluent and supplied tap water, and take measures to prolong the service life of our facilities.

SIIC Environment maintains a project management system and operational management procedures applicable to the Company as a whole. We hold quarterly meetings whereby our business operations are required to report their operational performance, significant fluctuations of water input and water supply, and material incidents to our headquarters. Interactions at these meetings assist us in identifying opportunities to improve the quality of our services. The senior management team of each project company is responsible for customer-relationship management.

#### **Employment and Labour Practices**

The Company is committed to talent management and adheres to a "people-oriented" spirit. As described in *Recruitment Management Measures, Employee Relations Management Measures* and other internal policies, we provide open and equal employment opportunities to attract talented people, and bear no discriminations toward gender, age, race or religion of the applicants. Furthermore, we ensure that employees are fairly compensated through the assessment of individual contributions, corporate performance, market trends and other factors stipulated in the *Compensation Management System, Employee Recognition Management System* and other internal policies. In addition to offering competitive remuneration and bonuses, we provide employees with medical allowances, regular physical examinations, paternity and maternity leave, marriage leave, personal accident insurance as well as retirement benefits, as outlined in *Attendance and Holiday Management Measures*,

Personnel Management System, Employee Benefit System, Welfare Management System and other internal policies.

Staff manuals in the Company set out clear policies and codes of conduct for office procedures, reporting duty, attendance, performance appraisals, rewards and penalties, compensation and benefits as well as training and employee rights. The Company strongly believes that our employees are the most important asset to the Company, as their work influences our corporate culture and business growth. We strictly comply with the Labour Law of the PRC, Labour Contract Law of the PRC, Regulation on the Implementation of the Labour Contract Law of the PRC, Employment Act of Singapore, Employment of Foreign Manpower Act of Singapore and other laws and regulations relating to compensation and dismissal, recruitment and promotion, working hours, rest periods, equal opportunity, diversity, anti-discrimination and other benefits and welfare. During the Reporting Period, we were not aware of any incidents of non-compliance with the above laws and regulations. Furthermore, the Company has a zero-tolerance approach toward child labour or forced labour, and we resolutely prevent such incidents by obeying the laws and regulations mentioned above. Employment contracts are signed with employees on the basis of equality and mutual benefit. The termination of employment contracts and dismissal of employees are carried out in strict compliance with the relevant laws and regulations, and we fully protect the rights and obligations of both the employees and the Company.

The Company had 5,924 employees by the end of 2018, and we continue to improve our talent recruitment, retention and development strategies by ensuring due recognition is awarded to employees' efforts. A breakdown of our employees by age, gender, employment grade and geographical region are shown below:

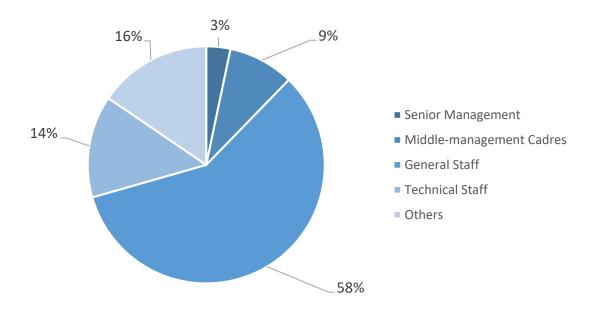


Figure 18. Employee breakdown by employment grade.

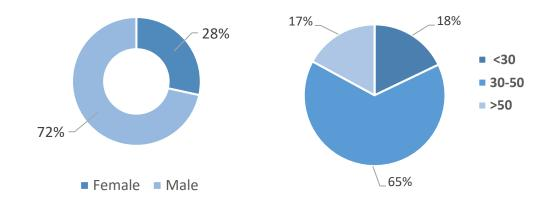


Figure 19. Employee breakdown by gender (left) and age group (right).

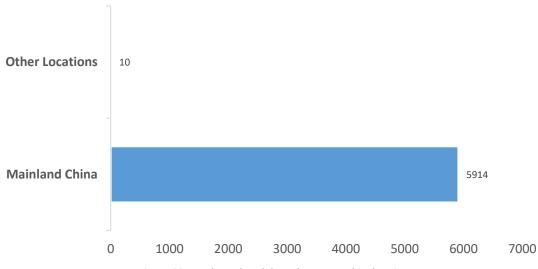


Figure 20. Employee breakdown by geographical region.

A breakdown of our employee turnover rate by age group, gender and geographical region are shown below:

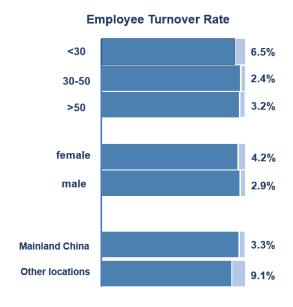


Figure 21. Employee turnover rate by age group (top), gender (middle) and geographical region (bottom).

#### **Case Study**

To enrich our employees' recreational lifestyle and build stronger relationships between employees, we organised table tennis and badminton competitions at the Anxi County Longmen Town Wastewater Treatment Plant of our South China business unit during the Reporting Period, which fostered communication and collaboration amongst our employees.



Figure 22. Table tennis and Badminton competitions hosted at the Anxi County Longmen Town Wastewater Treatment Plant of our South China business unit.

#### **Case Study**

On 12 March 2018, members of the party branch at our Central China business unit participated in the "2018 National Tree Planting Volunteer Event" at Songyang Forest Farm in Caidian District, Wuhan City. Under the guidance of on-site technicians, participants used tools to plant Chinese tallow seeds in order to add greenery to Jiang City, Wuhan. All participants expressed that they would constantly contribute their energy and will to volunteer for tree planting activities, with an environmental mission to practically forge green communities and protect the environment.



Figure 23. 2018 National Volunteer Tree Planting Activity" at Songyang Forest Farm.

## Occupational Health and Safety

Safety is our top priority at SIIC Environment. We strictly comply with the *Law of the PRC on Work Safety, Law of the PRC on the Prevention and Control of Occupational Diseases* and other laws and regulations relating to providing a safe working environment and protecting employees from occupational hazards. During the Reporting Period, we were not aware of any incidents of non-compliance with the above laws and regulations. Projects of our business units have implemented or are in the process of adopting the Occupational Health and Safety Assessment Series (OHSAS 18001).

The mechanisms of production safety in our workplace are based on three main aspects: strengthening the development, supervision and control of our safety systems, providing employees with safety education and training, and enhancing employees' awareness in emergency preparedness and response capabilities. These mechanisms are incorporated into our health and safety policies across our operating facilities. For example, the *Safety Management System* of our Waste Incineration Division elaborates our safe production principles, safe production targets, safety monitoring system, safety supervision system, safety education and training requirements, workflows and requirements, etc. Similarly, the *Safe Production Management System* of our Northeast China business unit addresses the roles and responsibilities of the safe production committee, including ensuring compliance with laws and regulations relating to safe production, monitoring the implementation of the system, organising safety training, and recording and reporting safety incidents, etc.

The occupational health and safety (OHS) training that we provide to employees focuses on 8 key areas, namely: 1) national and regional OHS laws, regulations and standards; 2) the Company's OHS policies; 3) foundations and professional technical knowledge of OHS management; 4) the Company and facilities' characteristics of production and main hazards; 5) safety procedures and safety precautions; 6) knowledge on the use of safety, hygiene, environmental protection, and fire-prevention tools and protective equipment; 7) common accident case studies, accident prevention and emergency management; and 8) healthcare, self-help, mutual-help and common knowledge on preventing occupational diseases.

From a supervisory perspective, the Company adheres to national standards such as the Standard for Supervision on Operation of Municipal Solid Waste Incineration Plants, the Measures for the Supervision and Administration of Employers' Occupational Health Surveillance, Regulations on the Reporting, Investigation and Disposition of Work Safety Accidents and other relevant laws and regulations. We supervise employee engagement in operating facilities, equipment and systems and monitor their potential exposure to occupational health hazards. We also check the health condition of our employees at work, during work, after work, and in emergencies to make sure that they are suitable to perform their duties. In addition, we have standardised our safety accident reporting procedures to ensure that accidents are reported to supervisory personnel and regulatory authorities in a timely manner. Moreover, the self-assessments of the Company reflect our management of potential OHS hazards. We submit reports to regulatory authorities on a regular basis disclosing the results of self-assessments on OHS hazards. Recommendations provided by regulatory authorities lay a foundation for us to further improve our safety standards.

The Company implements fire evacuation drills and other emergency simulations to enhance employees' health and safety awareness. We also provide protective equipment to employees in specialist and technical positions, and check the equipment on a regular basis to ensure optimal working environments for the employees. The equipment is required to meet applicable national or industrial standards with respect to their design, manufacturing,

installation and usage. The Company has established specialist teams, which are responsible for coordinating, planning, organising, developing and promoting health and safety matters. In order to guide employees to take sufficient OHS precautions and enforce warning systems for potential OHS hazards, we place warning signs, instructions and other visual aids at eyecatching positions close to equipment.



Figure 24. Emergency drills in Huizhou City Nanfang Water Co. (left), and Zhanjiang City Nanfang Water Co. of South China business unit (right).

## **Case Study**

On 7 September 2018, our Shangzhi City Wastewater Treatment Plant of our Northeast China business unit organised a flood control and safety evacuation exercise. The drill enacted a scenario of a torrential rainfall event with the precipitation exceeding 50 mm per hour, resulting in the waterlogging and overload of drainage wells in the factory. In order to mitigate the flood, the participants carried out a level two response plan. The aim of the exercise was to improve the capability of plant leaders and relevant departments of flood control and prevention so that we can evacuate people from areas affected by floods in a timely and orderly manner.



Figure 25. Flood control safety exercise at the Shangzhi wastewater treatment plant of our Northeast China business unit

#### **Case Study**

On 18 May 2018, the Jiangxi Province Yihuang Industrial Park Wastewater Treatment Plant of our Ranhill Water division invited the local Fire Safety Committee to conduct a fire drill and

training exercise. These exercises educated our employees with fire instruction and emergency training included demonstration of a fire extinguisher. The fire drill served as an opportunity to raise awareness of fire prevention and safety among our employees.



Figure 26. Fire drill demonstrations at the Jiangxi Province Yihuang Industrial Park Wastewater Treatment Plant of our Ranhill Water division

## **Training and Development**

SIIC Environment views professional development and training of its employees as a way to broaden employees' horizons and assist them in realising their own value and potential. In line with internal policies such as the *Safe Production Education and Training Management System, Occupational Disease Prevention and Education Training System,* we have provided a range of internal and external training programmes for our employees. During the Reporting Period, a total of 4,571 employees received approximately 60,000 hours of training, equivalent to an average of 13.1 hours per employee. A breakdown of this training is provided below.



Figure 27. Percentage of employees trained by gender and average number of training hours.

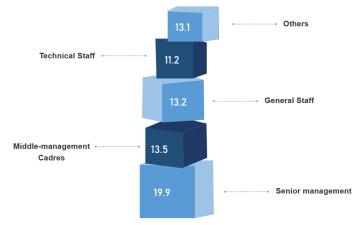


Figure 28. Average training hours of employees by employment grade.

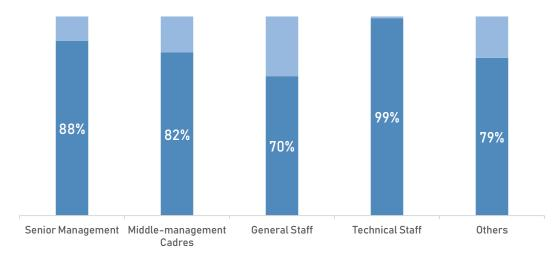


Figure 29. Percentage of trained employees by employment grade.

#### **Case Study**

On 3 April 2018, our East China business unit organised its first training session on compliance with environmental protection and safety, and risk prevention. Employees from the headquarter and subsidiary project companies of this business unit took part in the training. Hosted by the audit and risk management control department, and the training session were mainly given by the legal counsel team. The session consisted of lectures, on-stage and off-stage interactive sessions, case study analysis, and situational dialogues on the trends of environmental legislation and legal enforcement, environmental criminal liability and prevention, environmental administrative responsibility and prevention, environmental civil liability and prevention, etc.



Figure 30. Training session on compliance organised by our East China business unit.

#### **Case Study**

During 22-24 August 2018, our East China business unit held a "Wastewater Treatment Technology and Operation Management" training session at Fengxian West Wastewater Treatment Plant in Shanghai. More than 60 participants took part in the session, including managers, key personnel and laboratory monitors from our East China business unit and over 10 of its subsidiaries. Lectures were given by renowned industry experts, university professors and business partners. The topics of these lectures covered "The Importance of Delicate Management in Wastewater Treatment Plants in the Context of Urban Drainage Development in China", "Problems Encountered in Stable Operations for Grade 1A Standard Wastewater Treatment Plants and Remedial Solutions", "Technical Selection and Analysis of the Calibration and Upgrading of New Wastewater Treatment Plants", etc.



Figure 31. "Wastewater Treatment Technology and Operation Management" training session at Fengxian West Wastewater Treatment Plant **of** our East business unit.

#### **Case Study**

During 16-17 October 2018, our North China business unit held an employee skills competition at the headquarter of this business unit in Weifang to promote the mission of "Year of Practising the Spirit of Craftsmanship", for the sake of continuing and steady development. Over 28 technical employees from four water supply and six wastewater treatment plants took part in the competition. Combining the actual work of the production process, the competition with theoretical and practical questions was tailored into three categories, which were tests for laboratory workers, electricians, and welders. The top three performers in each category were presented with awards. The competition also presented a grand "Most Beautiful Craftsmanship" prize.



Figure 32. Employee skills competition held at the headquarter of our North China business unit in Weifang, Shandona Province.

#### Research and Development

We actively explore opportunities to develop our core technologies which put us in a strong position to improve our operational efficiency, lower operating costs, develop and commercialise new technologies in areas anticipated with a strong growth potential. We believe that sustaining innovations will improve the processes of wastewater treatment, water supply, waste incineration and sludge treatment, thus leading to an increase of the competitiveness in our existing projects.

Across our projects, we are exploring the use of automation and AI to reduce our costs, and raise our productivity, efficiency and reliability. This technology is used for monitoring and analysing water quality indicators, cleaning sludge, and maintaining and repairing equipment in our plants. If these applications are successfully developed, we plan to upscale and introduce the applications across a wider range of our plants.

During the Reporting Period, our expenditure on research activities amounted to RMB3.8 million. Our investments of research and development were mainly in core technologies across our businesses. We also strive to protect our innovations by encouraging the development of intellectual property.

#### **Case Study**

Our East China business unit has cooperated with Shanghai SIIC-LongChuang Smarter Energy Technology Co., Ltd to apply Internet of Things (IoT) technology across wastewater treatment plants to automate the collection of key production and operational indicators, realise real-time monitoring, conduct data mining and analytics. Through the application of IoT, we anticipate a rising competitiveness by means of our technology-driven products and workforce. We have also invested in methodology of improving our evaluation of the effectiveness and the optimisation of wastewater treatment at our Fengxian West Wastwater Treatment Plant. We expect the technology to better capture fluctuations in water quality and response times of biochemical processes with an aim of maintaining the stable operation of the plant.

#### **Case Study**

Excess sludge from wastewater treatment plants, kitchen waste and other forms of organic solid waste have become a serious burden on the environment. The Research and Development Centre of our Northeast China business unit has worked in conjunction with the Qingshan Environmental Bureau to research and develop the use of new reactive oxygen species to treat organic solid waste with an efficient energy use.



Figure 33. New reactive oxygen species developed by our Northeast China Research and Development Centre.

In the traditional aeration process used in biochemical pools, the large bubbles formed by gases gradually rise to the water surface, which reduces utilisation efficiency and lowers sewage treatment capacity. Collaborating with a Japanese company, our Northeast China Research and Development Centre developed an ultra-fine bubble (UFB) technology replacing traditional aeration processes so that we are able to improve oxygen transmission efficiency, effectively activate microorganisms in sludge, and increase sewage treatment capacity.



Figure 34. Ultra-microbubble technology developed by our Northeast China Research and Development Centre.

## Strengthening Communication and Partnerships Within the Industry

SIIC Environment also values the environment and social performance of our business partners and contracted suppliers. Our partnership with business partners and suppliers is built upon a foundation of cooperation and mutual benefits by realising a common developmental goal for SIIC Environment.

In order to minimise potential supply chain risks, each project has an individual supplier management and self-assessment system, which ensures that suppliers and procured materials meet assessment standards. Procedures and criteria for assessing suppliers are stipulated in the *Material Supplier Review and Management System* and other policies across our projects. We aim to confirm that supplied products meet the requirements and standards set out in contract agreements as well as all applicable laws and regulations. The Company updates the list of suppliers at regular time intervals with a scoring system to evaluate the performance of suppliers. Transparent evaluation rules create a fair and open bidding process for the sake of high-quality and efficiency at our procurement departments. These activities are also performed in accordance with the *Bidding Law of the PRC* and the *Regulation on the Implementation of the Bidding Law of the PRC* and other related laws and regulations.

#### **Case Study**

In November 2018, representatives from our Dazhou City Municipal Household Waste Incineration Power Generation Project of our Waste Incineration Division reported the operational situation of the plant to officials from Sichuan Provincial Energy Bureau and the Sichuan Provincial Government. Following governmental coordination and approval, the load curve of the plant was adjusted as appropriate to reduce environmental risks and guarantee a smooth operation.

#### **Case Study**

On 29 November 2018, a delegation from the Hong Kong Water Resources and Water Quality Advisory Committee and the Water Supplies Department visited the Pudixia Wastewater Treatment Plant of our South China business unit, and received a tour of projects either in operation or under construction. The delegates paid attention to our ongoing efforts in improving flood control standards, and upgrading the wastewater collection and transportation system. These efforts have had a positive impact on water quality in the upper reaches of the Shenzhen Reservoir.



Figure 35. Site visit at the Pudixia Wastewater Treatment Plant of our South China business unit.

#### **Case Study**

On 29-30 November 2018, the 13<sup>th</sup> China International Conference on Urban Water Development and New Technology and Equipment Expo was hosted in Chongqing. Over 60 leaders and experts from 39 cities and counties from Heilongjiang Province were present at the conference. Our Northeast China business unit was invited to the conference. The attendees comprised representatives from the Ministry of Housing and Urban-rural Development, the Ministry of Ecology and Environment, the International Water Associated (IWA) China Committee, the China Urban Science Research Association, the China Water Association, provincial water associations and industry representatives. The conference highlighted technology and equipment used in the industry, and fostered collaborative opportunities amongst professionals in the water industry by shedding light on hot research topics.

## Social Responsibility

SIIC Environment has a strong presence in society and we strive to build a rapport with local communities where we operate. To this end, employees are encouraged to participate in community services and utilise available corporate resources to help those in need. Our social responsibility work mostly focuses on helping the poor and participating in community development such as supporting educational opportunities for those in need.

#### **Case Study**

On 23 March 2018, SIIC Environment was listed on the Main Board of SEHK; instantly, the Company made a generous donation of HK\$1,000,000 to The Community Chest of Hong Kong. The Community Chest of Hong Kong has fundraised over HK\$278 million in the 2017/18 period from 245 other individuals and organisations. The received donations will be used to support 162 social-welfare agencies that reach out to over two million beneficiaries in Hong Kong in six major areas of services: children and youth; elderly, family and child welfare; medical and health; rehabilitation and aftercare; and community development.



Figure 36. Donation made by SIIC Environment to the Community Chest of Hong Kong.

#### **Case Study**

On 27 September 2018, volunteers from our Chenzhou City Linwu County Wastewater Treatment Plant of our South China business unit organised a charity donation event at Jiahe County Special Education School. With the theme of "Helping Poverty Alleviation and Protecting the Disabled", we regarded fundraising as a means of promoting traditional Chinese virtues, fostering a spirit for community service, and setting an example for party members in the spirit of dedication, friendship and mutual assistance. Volunteers interacted with the children in the activities and bestowed gifts to the children. A "heart of thanksgiving" sign language dance was performed by the children to express their gratitude. The business unit donated several thousand yuan to the school, and advocated social respect to the disabled and support to the development of special education.



Figure 37. Charity donation activity held at Jiahe County Special Education School.



Figure 38. East business unit visiting the blind orphan children centre.

## Appendix: Hong Kong Stock Exchange Environmental, Social and Governance Reporting Guide Content Index

General Disclosures and Key Performance Indicators (KPI)	Description	Relevant Section	Page Number
Environmental			
Aspect A1: Emissions			
General Disclosure	(a) Policies; and (b) compliance with relevant laws and regulations that have a significant impact on the issuer relating to air and greenhouse gas emissions, discharges into water and land, and generation of hazardous and non-hazardous waste.	Treatment of Waste Gas, Wastewater and Solid Waste	10-15
KPI A1.1	The types of emissions and respective emissions data.	Environmental Performance Data	16, 19, 21, 23
KPI A1.2	Greenhouse gas emissions in total (in tonnes) and, where appropriate, intensity (e.g. per unit of production volume, per facility).		16, 19, 21, 23
KPI A1.3	Total hazardous waste produced (in tonnes) and, where appropriate, intensity (e.g. per unit of production volume, per facility).		16, 19, 21, 23
KPI A1.4	Total non-hazardous waste produced (in tonnes) and, where appropriate, intensity (e.g. per unit of production volume, per facility).		16, 19, 21, 23
KPI A1.5	Description of measures to mitigate emissions and results achieved.	Treatment of Waste Gas, Wastewater and Solid	10-17, 19, 21, 23, 26
KPI A1.6	Description of how hazardous and non-hazardous wastes are handled, reduction initiatives and results achieved.	Waste	
Aspect A2: Use of Resou	irces		
General Disclosure	Policies on the efficient use of resources, including energy, water and other raw materials.	Use of Resources	25
KPI A2.1	Direct and /or indirect energy consumption by type (e.g. electricity, gas or oil) in total (kWh in '000s) and intensity (e.g. per unit of production volume, per facility).	Environmental Performance Data	17, 19-22, 24
KPI A2.2	Water consumption in total and intensity (e.g. per unit of production volume, per facility).		17, 20, 22, 24
KPI A2.3	Description of energy use efficiency initiatives and results achieved.	Use of Resources	25
KPI A2.4	Description of whether there is any issue in sourcing water that is fit for purpose, water efficiency initiatives and results achieved.	Use of Resources, Environmental Performance Data	17, 20, 22, 24
KPI A2.5	Total packaging material used for finished products (in tonnes) and, if applicable, with reference to per unit produced.	Not applicable	
Aspect A3: The Environm	ment and Natural Resources		
General Disclosure KPI A3.1	Policies on minimising the issuer's significant impact on the environment and natural resources.  Description of the significant impacts of activities on the environment and natural resources and	Management of Environmental Impacts, and Environmental Resources	7, 26
KLI MO'T	the actions taken to manage them.	Liviloiiiieilai Nesouices	

Social			
Employment and Labou	ır Practices		
Aspect B1: Employme	nt		
General Disclosure	<ul> <li>(a) Policies; and</li> <li>(b) compliance with relevant laws and regulations that have a significant impact on the issuer relating to compensation and dismissal, recruitment and promotion, working hours, rest periods, equal opportunity, diversity, anti-discrimination, and other benefits and welfare.</li> </ul>	Employment and Labour Practices	28-29
KPI B1.1	Total workforce by gender, employment type, age group and geographical region.		29-30
KPI B1.2	Employee turnover rate by gender, age group and geographical region.		30
Aspect B2: Health and	Safety		
General Disclosure	<ul><li>(a) Policies; and</li><li>(b) compliance with relevant laws and regulations that have a significant impact on the issuer</li><li>relating to providing a safe working environment and protecting employees from occupational hazards.</li></ul>	Occupational Health and Safety	32-33
KPI B2.3	Description of occupational health and safety measures adopted, how they are implemented and monitored		32-33
Aspect B3: Developme	ent and Training		
General Disclosure	Policies on improving employees' knowledge and skills for discharging duties at work. Description of training activities.	Training and Development	34-35
KPI B3.1	The percentage of employees training by gender and employee category (e.g. senior management, middle management).		34
KPI B3.2	The average training hours completed per employee by gender and employee category.		34
Aspect B4: Labour Sta	ndards		
General Disclosure	<ul><li>(a) Policies; and</li><li>(b) compliance with relevant laws and regulations that have a significant impact on the issuer</li><li>relating to preventing child and forced labour.</li></ul>	Employment and Labour Practices	28-29
Operating Practices			
Aspect B5: Supply Cha	in Management		
General Disclosure	Policies on managing environmental and social risks of the supply chain.	Strengthening Communication and Partnerships Within the Industry	38
Aspect B6: Product Re	sponsibility		
General Disclosure	(a) Policies; and (b) compliance with relevant laws and regulations that have a significant impact on the issuer relating to health and safety, advertising, labelling and privacy matters relating to products and	Service Quality and Standards	28

	services provided and methods of redress.			
Aspect B7: Anti-Corruption				
General Disclosure	<ul><li>(a) Policies; and</li><li>(b) compliance with relevant laws and regulations that have a significant impact on the issuer</li><li>relating to bribery, extortion, fraud and money laundering.</li></ul>	Anti-corruption	5-6	
KPI B7.2	Description of preventive measures and whistle-blowing procedures, how they are implemented and monitored.		5-6	
Community				
Aspect B8: Community Investment				
General Disclosure	Policies on community engagement to understand the needs of the communities where the issuer operates and to ensure its activities take into consideration the communities' interests.	Social Responsibility	39	
KPI B8.1	Focus areas of contribution (e.g. education, environmental concerns, labour needs, health, culture, sport).		39-40	