

Disclaimer

This presentation does not constitute, or form any part of any offer for sale or subscription of, or solicitation of any offer to buy or subscribe for, any securities in Audience Analytics Limited ("Audience Analytics" or the "Company", and together with its subsidiaries, the "Group") in Singapore or any other jurisdiction nor shall it or any part of it form the basis of, or be relied on in connection with, any investment decision, contractor commitment whatsoever in this or any jurisdiction.

This presentation may contain forward-looking statements that involve risks and uncertainties. Actual future performance, outcomes and results may differ materially from those expressed in forward-looking statements as a result of a number of risks, uncertainties and assumptions.

The forward-looking statements reflect the current views of Management on future trends and developments. The information and opinions mentioned in this presentation is provided as at the date of this presentation and are subject to change without notice.

The information contained in this presentation has not been independently verified. No representation or warranty expressed or implied is made as to, and no reliance should be place on, the fairness, accuracy, completeness or correctness of the information or opinions contained in this presentation.

Neither Audience Analytics nor any of its affiliates, advisers or representatives shall have any liability whatsoever (in negligence or otherwise) for any loss howsoever arising, whether directly or indirectly, from any use, reliance or distribution of this presentation or its contents or otherwise arising in connection with the presentation.

You are cautioned not to place undue reliance on these forward-looking statements, if any. If you are in doubt as to the action you should take, you should consult your legal, financial, tax or other professional adviser(s) immediately.

This presentation has been prepared by Audience Analytics Limited and its contents have been reviewed by the Company's sponsor, ZICO Capital Pte. Ltd. (the "Sponsor"), in accordance with Rule 226(2)(b) of the Singapore Exchange Securities Trading Limited ("SGX-ST") Listing Manual Section B: Rules of Catalist.

This presentation has not been examined or approved by the SGX-ST and the SGX-ST assumes no responsibility for the contents of this presentation, including the correctness of any of the statements or opinions made or reports contained in this presentation.

The contact person for the Sponsor is Ms Leong Huey Miin, Director, ZICO Capital Pte. Ltd., at 77 Robinson Road, #06-03 Robinson 77, Singapore 068896, telephone (65) 6636 4201.





Datuk William NgChairman & Managing Director



Dato' Ryan Ooi Executive Director



Elaine BehLead Independent Director



Adj. Prof. Paul W Chan Independent Director



Datuk Alexandra ChinIndependent Director



Financial Highlights -Overview

Established in 2002, Audience Analytics is a well-established business enabler, with a presence in Singapore, Cambodia, China, Hong Kong, India, Indonesia, Macau, Malaysia, the Philippines, South Korea, Sri Lanka, Taiwan, Thailand, United Arab Emirates and Vietnam.

3 main business segments:



Exhibitions

Connecting corporates with future talents



Business Impact Assessment and Recognition

Recognising best practices and celebrating the achievements of corporates



Business Media

Content research and raising awareness of corporates



15

Markets across Asia, and growing



S\$0.017 | 5.4%

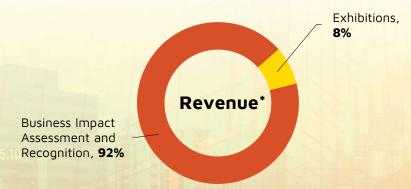
Proposed Dividend per share and Yield as of 31 Dec 2023



15.0% | 19.3%

Revenue and Net
Profit Growth
CAGR

FY2023 AT A GLANCE



*Revenue from Business Media is less than 1% of the total revenue of the Group in FY2023

Revenue	S\$14.6M	15.0% CAGR <i>FY2019-FY2023</i>	
Gross Profit	S\$8.0M	21.8% CAGR FY2019-FY2023	
Net Profit	S\$4.6M	19.3% CAGR <i>FY2019-FY2023</i>	

\$\$0.1106 Net Cash/share** (As of 31 Dec 2023)

**Net Cash = Cash and Cash Equivalents – Total Borrowings

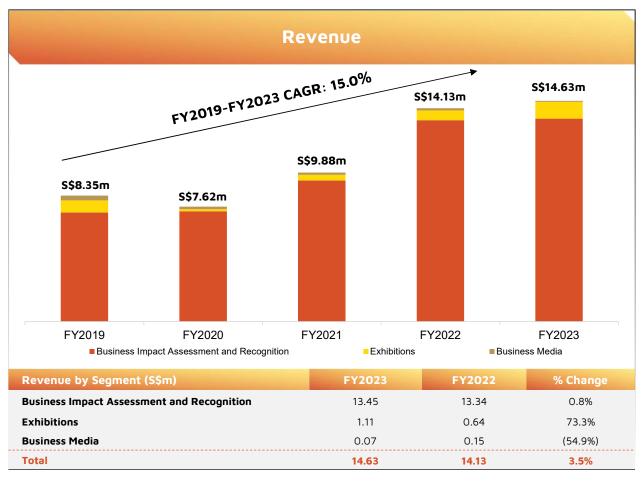


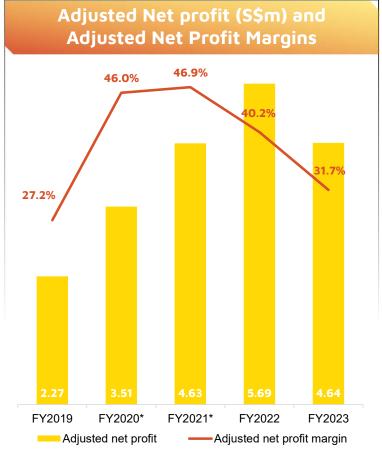
Annual Financial Performance

		FY2023	vs FY2022
	Revenue	S\$14.6 million	
	Net Profit	S\$4.6 million	√ (18.4%)
%	Proposed Dividend per share	S\$0.017	(5.6%)
	Net cash/share	S\$0.1106	☆ 7.5 %



FY2023 Revenue And Profitability





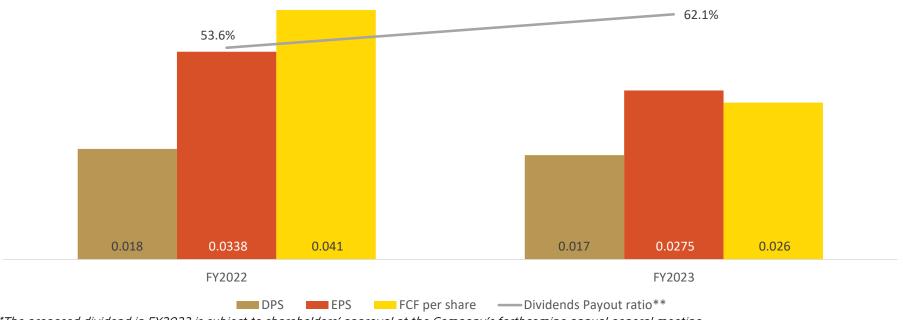
*Excluding one-off listing expenses of \$\$0.4m and \$\$0.6m in FY2021 and FY2020, respectively.



Financial Performance

Dividends Proposed*

supported by profits and free cash flow generation



^{*}The proposed dividend in FY2023 is subject to shareholders' approval at the Company's forthcoming annual general meeting.

DPS: Dividend per share (In S\$)

EPS: Basic Earnings per share (In S\$)

FCF: Free cash flow (defined as net cash from operating activities less purchase of property, plant and equipment, and intangible asset) (In S\$)

^{**} The payout ratio is calculated based on dividends declared, 168.2 million shares as of 31 December 2022 and 169.3 million shares as of 31 December 2023.



Balance Sheet

Group

S\$m (except for per share figures)	31 Dec 2023	Y-o-Y % Change	31 Dec 2022
Total Assets	20.86	1 7.9%	19.33
Total Liabilities	2.94	[(11.3%)	3.31
Total Equity	17.92	11.9%	16.01
Net Asset Value per share (S\$ cents)*	10.59	11.2%	9.52
Cash and Cash Equivalents	18.95	1 8.9%	17.41
Borrowings**	(0.23)	120.5%	(0.10)
Net Cash	18.72	1 8.9%	17.30

^{*}Computed based on 169.3 million shares for 31 Dec 2023 and 168.2 million shares for 31 Dec 2022

^{**} Include hire purchases of motor vehicles



Net cash as of 31 Dec 2023 forms 35.1% of the Group's total market cap***

***Based on share price of S\$0.315 as of 31 Dec 2023



Free Cash Flow

S\$m	FY2023	FY2022	FY2021	FY2020	FY2019
Net cash generated from operating activities	4.5	7.2	3.7	3.7	3.8
Net cash generated from/ (used in) investing activities	0.1	(0.3)	_***	0.1	0.1
Net cash (used in)/ generated from financing activities	(3.2)	(2.2)	3.1	(1.6)	(3.1)
Net increase in cash and cash equivalents	1.5	4.7	6.9	2.3	0.7
Cash at end of financial year	19.0	17.4	12.8	5.9	3.7
Free cash flow generated*	4.3	6.8	3.7	3.7	3.8
Free cash flow yield**	8.1%	14.5%	10.1%	7.4%	7.4%

^{*}Free cash flow generated = Net cash from operating activities – purchase of property, plant and equipment, and intangible asset

**Free cash flow yield = Free cash flow/Market cap. Market Cap is based on the end-of-year closing price for FY2021-2023 and the IPO
price of \$\$0.30 for FY2019 and FY2020.



10

^{***} Less than \$\$50,000

Unlocking Our Value, Pursuing Growth

The Company will continue pursuing growth via:

- OID Deepening our presence in markets we are currently operating in.
 - Creating localized programs for clients in our existing markets.
 - Increasing the number of employees dedicated to servicing each market.
 - 02

Potential JVs and acquisitions

- We continue to explore potential JVs and acquisitions in our operating markets and in adjacent and complementary business segments to diversify the Company's growth and further unlocking our value.
- To deepen its presence in Vietnam, the Group is currently in preliminary discussions with a company in Vietnam to acquire a 30% equity stake in the said company for a proposed consideration of VND17.5 billion (or approximately S\$0.90 million). These terms are subject to change as the negotiation progress. The said company is in the business of management consultancy and event organisation. Announcement(s) will be made on the SGXNet if there are material developments, in compliance with the Catalist Rules.
 - Optimising our pricing in existing markets
 - Management is constantly seeking ways to optimise our pricing in existing markets by delivering substantial value to our new and existing clients.



Proposed Resolutions

RESOLUTION 1

To receive and adopt the Directors' Statement and the Audited Financial Statements of the Company and of the Group for the financial year ended 31 December 2023 ("FY2023"), together with the Independent Auditor's Report thereon.

RESOLUTION 2

To declare and approve the payment of a first and final tax exempt (one-tier) dividend of S\$0.017 per ordinary share in respect of FY2023.

RESOLUTION 3

To re-elect the following Directors of the Company (the "**Directors**"), who are retiring by rotation pursuant to Regulation 100 of the Constitution of the Company (the "**Constitution**") and who, being eligible, offer themselves for re-election as Directors:

(a) Datuk William Ng Yan Meng



Proposed Resolutions

RESOLUTION 4

To re-elect the following Directors of the Company (the "**Directors**"), who are retiring by rotation pursuant to Regulation 100 of the Constitution of the Company (the "**Constitution**") and who, being eligible, offer themselves for re-election as Directors:

(b) Adj. Prof. Paul Chan Wan Siew

RESOLUTION 5

To approve the payment of Directors' fees of \$\\$54,000 for the financial year ending 31 December 2024 ("**FY2024**"), to be paid half yearly in arrears (FY2023: \$\\$54,000).

RESOLUTION 6

To re-appoint Messrs Baker Tilly TFW LLP as the Independent Auditors of the Company to hold office until the next AGM and to authorise the Directors of the Company to fix their remuneration.

Proposed Resolutions

RESOLUTION 7

Authority to allot and issue shares in the capital of the Company

RESOLUTION 8

Authority to offer and grant awards, and to allot and issue Shares under the Shared Purpose and Prosperity Incentive Plan ("SPRINT")

RESOLUTION 9

Authority to offer and grant options, and to allot and issue Shares under the Group Employee Share Option Scheme ("**Group ESOS**")



