



1









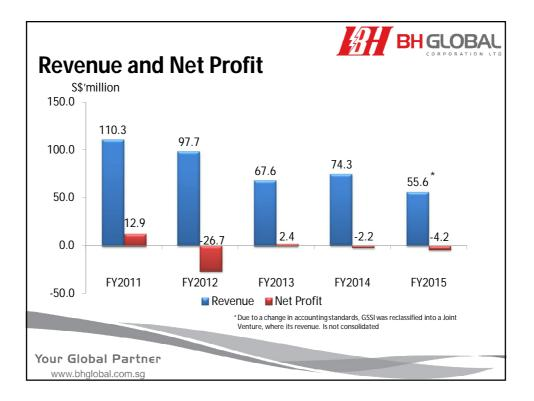


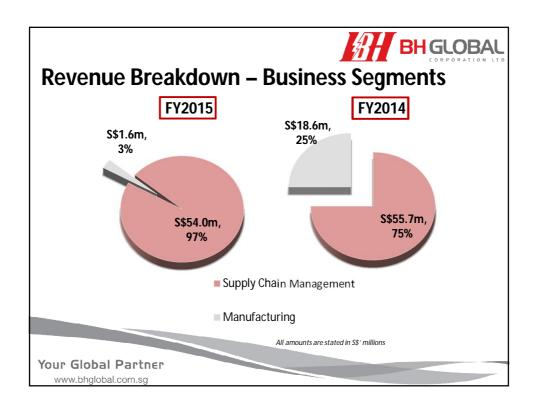


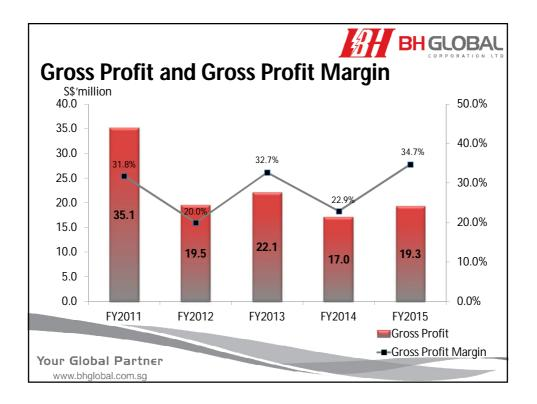












	31 Dec 2015 (S\$'000)	31 Dec 2014 (S\$'000)
Property, Plant & Equipment	16,499	19,109
Inventories	30,123	32,761
Cash & Cash Equivalents	5,718	5,037
Total Borrowings	9,310	13,255
Total Equity	67,289	71,207
Gross Gearing Ratio	13.8%	18.6%
Net Gearing Ratio <sup>1</sup>	5.3%	11.5%
Net Asset Value per Ordinary Share (Singapore Cents)	60	66
: Net Gearing Ratio is calculated based on (Total Borrowings – Cash & Cash Equivalent	ts) / Total Equity	

