

FY2023 Results Analyst and Media Briefing

Loh Boon Chye, Chief Executive Officer Ng Yao Loong, Chief Financial Officer

17 August 2023

Singapore Exchange

Commodities | Equity Derivatives | Fixed Income | FX | Indices | Securities

Forward Looking Statements

This presentation may contain forward-looking statements that involve assumptions, risks and uncertainties. Statements in this presentation that are not historical facts are statements of future expectations with respect to the financial conditions, results of operations and businesses, and related plans and objectives. These forward-looking statements are based on SGX's current intentions, plans, expectations, assumptions and views about future events and are subject to risks, uncertainties and other factors, many of which are outside SGX's control. Because actual results, performance or events could differ materially from SGX's current intentions, plans, expectations, views and assumptions about the future, such forward-looking statements are not, and should not be construed as a representation as to future performance of SGX. It should be noted that the actual performance of SGX may vary significantly from such statements.

This presentation is being made available to certain authorised recipients for their general information only.

While SGX and its affiliates have taken reasonable care to ensure the accuracy and completeness of the information provided in this presentation, they will not be liable for any loss or damage of any kind (whether direct, indirect or consequential losses or other economic loss of any kind) suffered due to any omission, error, inaccuracy, incompleteness, or otherwise, any reliance on such information. Neither SGX nor any of its affiliates shall be liable for the content of information provided by or quoted from third parties. Examples provided are for illustrative purposes only. The information in this presentation is subject to change without notice.

Any recirculation, transmission or distribution of this presentation or any part thereof by any third party requires the prior written permission of SGX. SGX and its affiliates disclaim all responsibility and liability arising in connection with any unauthorised recirculation, transmission or distribution of this presentation or any part thereof.

© Singapore Exchange Limited



Agenda

1 FY2023 – Financial Highlights and Performance

2 Business Update

3 Questions and Answers



FY2023

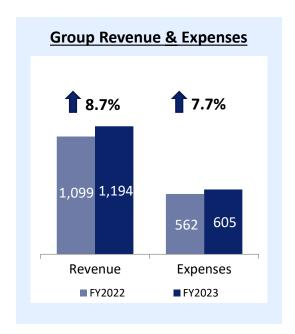
Financial Highlights and Performance

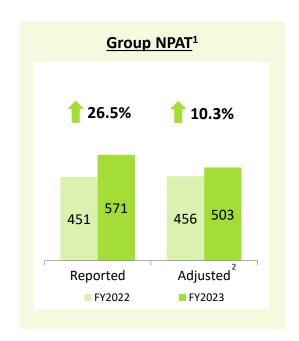
Ng Yao Loong, Chief Financial Officer

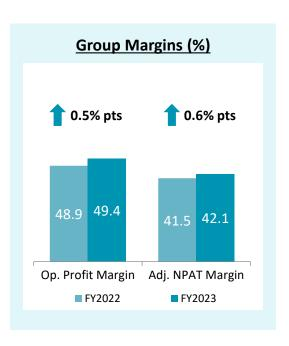


FY2023 Highlights

Resilient growth in a challenging macroeconomic environment







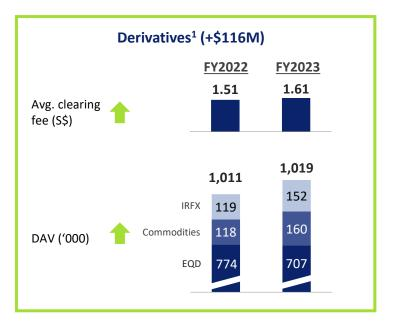
² Adjusted NPAT excludes certain non-cash and non-recurring items that have less bearing on SGX's operating performance. Hence, they better reflect the group's underlying performance. Adjusted figures are non-SFRS(I) measures. Please refer to Section 8 of our financial results for reconciliations between the adjusted and their equivalent measures.

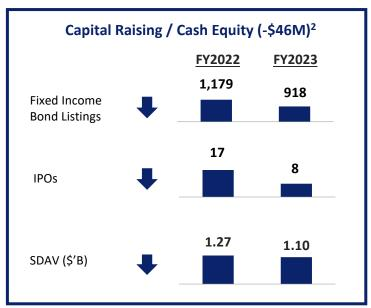


¹NPAT relates to 'Net profit attributable to equity holders of the Company'.

Revenue growth driven by our Derivatives business

- Higher Derivatives revenue and associated Treasury Income
- Decline in revenue from Capital Raising and Cash Equity





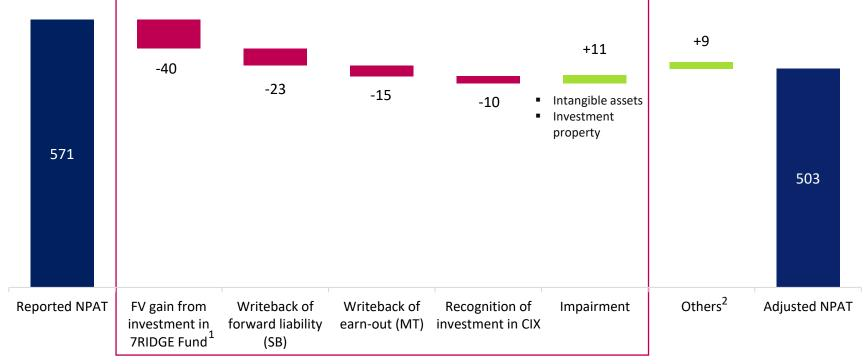
¹ Derivatives revenue includes Equities Derivatives, Currencies and Commodities futures and options trading and clearing revenue and associated treasury income. Derivatives contributed 45% to Group revenues in FY2023.

² Fixed Income Listing revenue and total Equities – Cash revenue



NPAT includes non-cash adjustments from investments

Non-cash adjustments



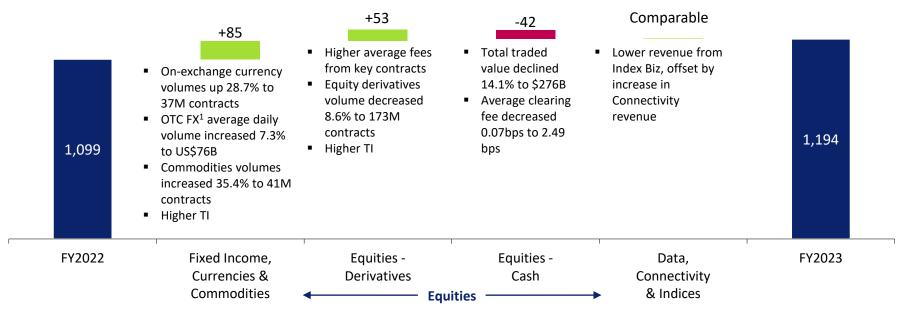
¹ Closed-end fund managed by 7RIDGE, that acquired global trading software provider Trading Technologies

² Others include amortisation of acquired intangible assets, associated income tax adjustments and other one-off items



FY2023 Revenue up 8.7% to \$1,194M

- FICC revenue, accounting for 28.3% of total revenue, up 33.8% from growth in Currencies & Commodities
 - Excluding MaxxTrader, FICC revenue up 30.6%
- Average fee per contract for Equity, Currency and Commodity derivatives increased 6.4% from \$1.51 to \$1.61



¹ OTC FX comprise BidFX, MaxxTrader and SGX CurrencyNode in 2H FY2022 and FY2023, but only BidFX and SGX CurrencyNode for 1H FY2022 as MaxxTrader was acquired in January 2022.



Impact to SGX derivatives average clearing fees from GIFT Connect

- Beginning FY2024, royalties expense for GIFT Nifty will no longer be applicable
- Revenue share with NSE will be netted-off against Trading & Clearing revenue
 - FY2023 Pro-forma Derivatives average clearing fee will be ~3% lower if Nifty royalties (licensing) expense was netted-off against Trading & Clearing revenue

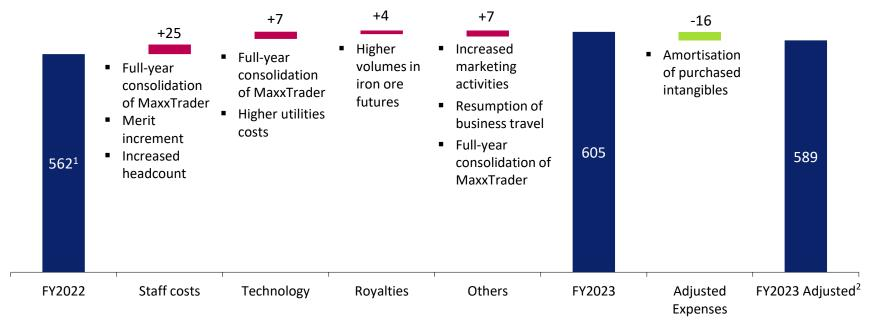


FY2023	Actual	Pro-forma
1Q	\$1.62	\$1.55
2Q	\$1.55	\$1.50
3Q	\$1.65	\$1.59
4Q	\$1.62	\$1.58



FY2023 Total Expenses up 7.7% to \$605M

Additional 6 months of expenses from the full-year consolidation of MaxxTrader in FY2023 contributed 2.2% points to the expense increase



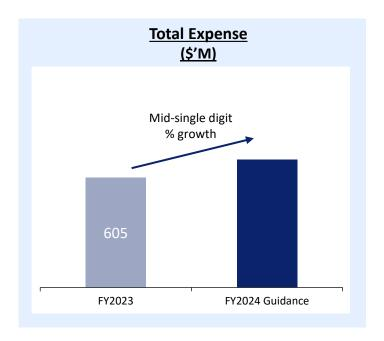
¹ Adjusted FY2022 total expenses was \$544M.

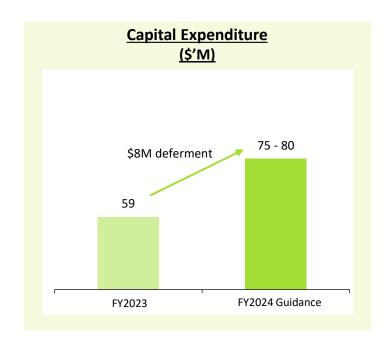
² Adjusted figures presented are non-SFRS(I) measures. Please refer to Section 8 of our financial results for reconciliations between the adjusted and their equivalent measures. Adjustments exclude amortisation of purchased intangibles, acquisition related expenses and other one-off costs.



FY2024 expense and capex guidance

- Invest for growth; maintain cost discipline
- Increase in projected capital expenditure in part due to \$8M of capex deferred from FY2023

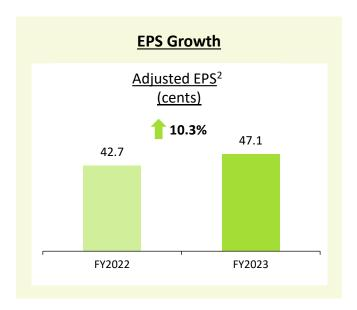


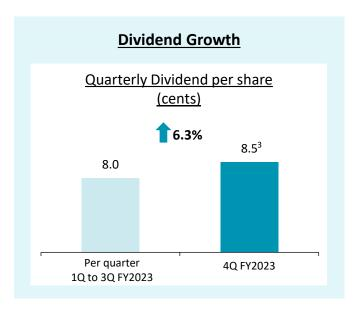




Delivering shareholder returns

- Maintain healthy leverage ratio Gross Debt to EBITDA¹ ratio at 1.1x, down from 1.2x a year ago
- Final quarterly dividend of 8.5 cents per share, if approved at our upcoming AGM in October, would represent an annualised increase of 6.3%





¹ Gross debt includes both borrowings and lease liabilities; EBITDA is net of rental expenses and over the last 12 months

³ 4Q FY2023 dividend per share is subject to approval by shareholders at our AGM on 5 Oct 2023.



² Adjusted figures presented are non-SFRS(I) measures. Please refer to Section 8 of our financial results for reconciliations between the adjusted and their equivalent measures.

Business Update

Loh Boon Chye, Chief Executive Officer



Asia remains a bright spot in the world economy

We are playing to our strengths in the current challenging macroenvironment

Asia's dynamic economic growth



China and India are forecast to generate about half of global growth this year¹



Southeast Asian countries are projected to remain resilient²



SGX Group as a multi-asset hub



Trusted and proven pan-Asian access market platform



Global leadership in Asian derivatives across commodities, currencies and equities



¹ Source: International Monetary Fund

² Source: Ministry of Trade and Industry, Singapore

Powering ahead: Another milestone year for iron ore





35% Growth in Commodities DAV¹ to 160k in FY2023



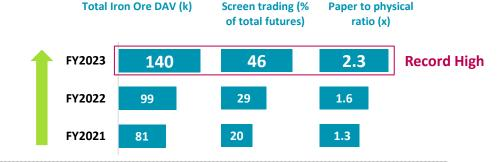
Access to fast-growing Asia



Achieved another record year in iron ore; strong momentum in further increasing financial participation

Expanded client base with more financial clients

Strong T+1 activity growth in EU/US time zones





Pole position as the #1 largest clearing venue for dry FFAs complementing our leadership in bulk commodities

World's largest dry
FFA venue

Enhanced FFA product suite

66% SGX FFA FY2023 Market Share

Record performance strengthens SGX FX franchise



28.7% growth in Currency Futures Volume

7.3% growth in OTC FX¹ ADV²

Our CNH and INR contracts are among the **top 10 traded listed FX futures globally**.

Growth in broader major Asian Currency Futures, including KRW, SGD, TWD, and THB, beyond CNH and INR.

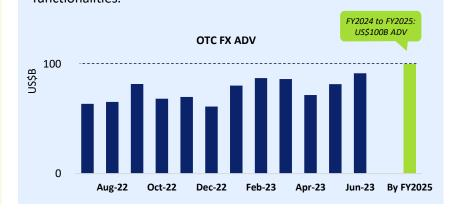


Our OTC FX franchise recorded an ADV of US\$75.8 Billion in FY2023, and will achieve US\$100 Billion ADV by FY2025 or earlier.

An integrated SGX FX franchise that is differentiated

Gateway to the global FX ecosystem, anchored by the world's most liquid Asian FX futures exchange, together with cutting-edge technology and workflow solutions and electronic communications network.

Fruits of integration – a unified sales strategy and increased functionalities.





¹ MaxxTrader was acquired in January 2022, figure includes MaxxTrader ADV from January 2022 onwards

² Average daily volume

Cementing our position as the preferred venue for Asian equity derivatives



Widening suite of products to meet evolving market needs

World's most liquid and activelytraded contracts covering largest Asian economies Positive momentum and growing liquidity in other key Asian contracts

Expanding sustainable derivatives shelf to meet evolving investment mandates



Solidified international market share in SGX FTSE A50 futures



~US\$9 Billion Nifty Open Interest migrated to GIFT Connect¹

Growth in SGX FTSE Taiwan futures volume market share and OI, deepening our franchise with launch of options

Growth in SiMSCI volumes from greater volatility and increased adoption

Launched the first global shelf of futures tracking MSCI Climate Action Index

Newly-listed futures contract tracking the Nikkei 225 Climate Change 1.5°C Target Index

Rising interest in SGX FTSE Blossom Japan Index Futures



Enabling multi-asset access via data and connectivity

Strengthen business by fortifying index capabilities



Continued growth momentum in Data and Connectivity

Growth in Connectivity business from more value-added services and new GIFT-related co-location and network services.

Market Data growth attributed to increase in non-display usage licenses and distribution of Commodities data.



Fortifying Index capabilities

Focus on creating growth and scale through partnerships with customers, data providers, and distribution channels.

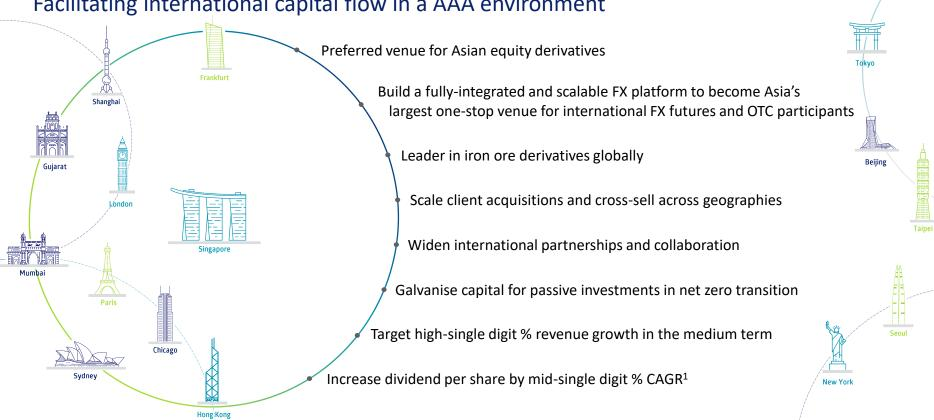
Expansion of offerings such as Scientific Beta's Climate Impact offerings and iEdge's sustainability indices.

Drive partnerships with issuers/intermediaries on expanding ETF offerings.



Multi-asset growth hub in a thriving Asia

Facilitating international capital flow in a AAA environment





¹ Subject to earnings growth

Questions and Answers

Loh Boon Chye, Chief Executive Officer

Ng Yao Loong, Chief Financial Officer

Michael Syn, Head of Equities

Lee Beng Hong, Head of Fixed Income, Currencies & Commodities

Ng Kin Yee, Head of Data, Connectivity & Indices

Pol De Win, Head of Global Sales & Origination







Thank you

Singapore Exchange

Commodities | Equity Derivatives | Fixed Income | FX | Indices | Securities

sgx.com

This material is not intended for distribution to, or for use by or to be acted on by any person or entity located in any jurisdiction where such distribution, use or action would be contrary to applicable laws or regulations or would subject Singapore Exchange Limited ("SGX") and/or its affiliates (collectively with SGX, the "SGX Group Companies") to any registration or licensing requirement. This material is not an offer or solicitation to buy or sell, nor financial advice or recommendation for any investment product. This material has been published for general circulation only. It does not address the specific investment objectives, financial situation or particular needs of any person. Advice should be sought from a financial adviser regarding the suitability of any investment product before investing or adopting any investment strategies. Use of and/or reliance on this material is entirely at the reader's own risk. Investment products are subject to significant investment risks, including the possible loss of the principal amount invested. Past performance of investment products is not indicative of their future performance. Any forecast, prediction or projection in this material is not necessarily indicative of the future or likely performance of the product. Examples (if any) provided are for illustrative purposes only. While each of the SGX Group Companies have taken reasonable care to ensure the accuracy and completeness of the information provided, each of the SGX Group Companies disclaims any and all guarantees, representations and warranties, expressed or implied, in relation to this material and shall not be responsible or liable (whether under contract, tort (including negligence) or otherwise) for any loss or damage of any kind (whether direct, indirect or consequential losses or other economic loss of any kind, including without limitation loss of profit, loss of reputation and loss of opportunity) suffered or incurred by any person due to any omission, error, inaccuracy, incompleteness, or otherwise, any reliance on such information, or arising from and/or in connection with this material. The information in this material may have been obtained via third party sources and which have not been independently verified by any SGX Group Company. No SGX Group Company endorses or shall be liable for the content of information provided by third parties (if any). The SGX Group Companies may deal in investment products in the usual course of their business, and may be on the opposite side of any trades. Each of SGX, Singapore Exchange Securities Trading Limited and Singapore Exchange Bond Trading Pte. Ltd. is an exempt financial adviser under the Financial Advisers Act 2001. The information in this material is subject to change without notice. This material shall not be reproduced, republished, uploaded, linked, posted, transmitted, adapted, copied, translated, modified, edited or otherwise displayed or distributed in any manner without SGX's prior written consent. Please note that the general disclaimers and jurisdiction specific disclaimers found on SGX's website at https://www.sgx.com/terms-use are also incorporated into and applicable to this material. © Singapore Exchange Limited