

## CONTENTS

F١	71		
 _	V 4 I	_	V. V.

27

1	Company Background
2	Chairman Statement
4	CEO Statement
7	Milestone
12	Board of Directors
16	Senior Management & Organization
	Structure
20	Financial Highlights
22	Sustainable Development and
7.4	Corporate Social Responsibility

**Corporate Governance Statement** 

## FINANCIALS

71	Directors' Statement
76	Independent Auditor's Report
83	Consolidated Statement of
26	Comprehensive Income
84	Consolidated Statement of Financia
E1 :	Position
86	<b>Consolidated Statements of Changes</b>
	in Equity
88	Consolidated Statement of Cash
	Flows
90	Notes to the Financial Statements
178	Statistics of Shareholdings
180	Notice of General Meeting
186	Proxy Form
188	Corporate Information



## SAMPOERNA KAYOE

## **COMPANY BACKGROUND**

Samko Timber Limited (The "Company" or "Samko" or "Samko Timber") and its subsidiaries (the "Group" or "Sampoerna Kayoe") is Indonesia's leading vertically intergrated wood resource prosessor. Samko operates 6 timber processing plants, eleven satelite veneer plants, and a chemical glue facility spread across Java, Sumatra, and Sulawesi with an annual production capacity of +/- 900,000m<sup>3</sup>.

With unrelenting focus on excellence at every stage of its supply chain, the Group has garnered international environmental accreditations as a testament of its long term commitment to quality and sustainability. The Research and Development department is tasked with ongoing process improvement, wood maximization and product innovation, setting the stage for value creation and growth.

With more than 40 years of experience and industry knowledge condensed into its primary and secondary processed timber products, the Group's products are found in residential, commercial and industrial applications in the form of plywood, wood-decking wood-doors, wood-flooring, piano and truck parts. The Group's products enjoy a dominant market share in Indonesia, and are distributed in 33 countries across the world, including the Asia Pacific region, Europe, the Middle East, the South East Asia, Australia and the United States of America.

## CHAIRMAN STATEMENT

### **DEAR SHAREHOLDERS**

## **OVERVIEW OF THE YEAR**

2022 welcomed an easing of the COVID-19 pandemic in most parts of the world. With the decrease in rate of infections, and successful vaccination rollouts, countries worldwide gradually lifted lockdowns and travel restrictions, including China, which lifted its zero-Covid policy in December 2022. The global loosening of pandemic-rela ted restriction was hugely encouraging for communities and businesses worldwide. Despite various setbacks, notably, the energy crisis in Europe, and the disruption in global supply chain, 2022 is marked by a sense of optimism and imminent recovery. The International Monetary Fund (IMF) announced an economic growth of 3.4% in 2022, higher than previous outlook for the year. In line with this trend, they predict a downward trend in inflation from the 8.8% observed in 2022 to 6.6% in 2023.

This sense of optimism has also been felt in Indonesia. In 2022, Indonesia's economy soared to its strongest in nine years, attaining a growth in gross domestic product ("GDP") by 5.3%, comfortably exceeding prior estimates, and the pre-pandemic level of 5% annual GDP expansion. Aside from the revived spending from the lifting of pandemic restrictions, this economic rise was

greatly spurred by the high global commodity prices, resulting from the Russia-Ukraine war. Annual household income grew 4.93% year-on-year, far surpassing the 2021 level of 2.02%. Correspondingly, the unemployment rate in Indonesia continues its downward trend, from 6.49% in 2021 to 5.86% in 2022.

Indonesia's comprehensive and swift response to the pandemic has played a pivotal role in accelerating our economic recovery, and fostering resilience amid global turmoil. The Ministry of Health identified the nationwide vaccination program as one of the key pillars to minimize pandemic-induced fatality and to safeguard the economy. The vaccination drive, implemented throughout 2021 and 2022 has been highly successful in our collective strive towards these objectives.

## **LOOKING AHEAD**

The ongoing national economic recovery is expected to persist. In 2023, the Indonesian economy is expected to grow at a rate of 4.5% to 5.3%. In spite of significant global risks, Indonesia is expected to sustain robust growth. Bank Indonesia plans to implement a mix of monetary policies in 2023, prioritizing stability and resilience, meanwhile, creating a conducive policy for growth. Macroeconomic stability will be maintained with inflation under control, and targeted at 3+/-1%.

With the widespread re-opening of markets and lifting of travel restrictions, the Group forecasts a rebound in our export sales in 2023. The US and Japan remains as key markets, along with the sales footprint we have established in Far-east Asia, South-east Asia, the Middle East, Africa, Eastern and Western Europe.

Meanwhile, the Group will continue to focus on the optimization of our operations, as well as innovation of new high-value added products. Our commitment to farmers are manifested in the launching of the Forest Stewardship Council (FSC) Certification Program in 2018. The program supports farmer cooperatives to receive FSC Small and Low-Intensity Managed Forest (SLIMF) certification. We currently manage a total of 1,093 farmers and 40 community forest-farmer groups under our forestry program in Jambi Province and Jombang Regency, East Java Province also maintaining our FSC Chain of Custody ("CoC") certification covering our plywood mills in

## SAMKO TIMBER LIMITED - ANNUAL REPORT 2022

Jambi, Jambi Province, Jombang, East Java Province and Salatiga, Central Java Province. Key milestones of the Group looks forward to in 2023 is the startup of our new facility in Mangole, which is to be partly powered by solar energy, in line with our continuous effort to prioritize sustainability and decarbonization.

## **APPRECIATION**

I would also like to express our appreciation to our shareholders, staffs, business partners and customers for their dedication and unwavering support.

## **Eka Dharmajanto Kasih**

Non-Executive Chairman

## CEO STATEMENT

## **DEAR SHAREHOLDERS**

I hereby present the annual report of Samko Timber Limited for the financial year ended 31 December 2022 ("FY2022"). Year 2022 was a challenging year for the Group. Nonetheless, in my seventh year as the Chief Executive Officer, with the support of the Board and a steadfast team, I am proud to lead the Group in navigating through this post-pandemic period, and strengthening our position as a leader in the global plywood industry.

## **FINANCIAL REVIEW**

For FY2022, the Group's sales decreased 8% year-on-year ("yoy") to Rp 3.6 trillion. The decrease in sales revenue was largely driven by the downturn in our export markets, especially in the US, in which revenue decreased by 37%, brought about by the downturn in the housing and recreational vehicle market. The Group had undertaken prompt actions to dampen the impact of this loss, expanding our presence in other markets, especially in the Middle East.

The Group's selling expenses for FY2022 increased by 6% to Rp 285.6 billion, mainly due to the increase in logistics costs in the first half of the year. However, in FY2022, the Group attained significant impact in the optimization of our operations, thus, reducing our general and administrative expenses by 10% to Rp 289.7 billion. Finance expenses, which is related to interest expense, increased 26% to Rp 155.5 billion due to the incurrence of additional loans for working capital.

## **OPERATIONAL REVIEW**

On a positive note, Year 2022 brought along an easing of the COVID-19 pandemic, as countries worldwide gradually lifted their lockdowns and travel restrictions. However, market recovery has been impeded by a series of factors. Global supply chain was severely strained, thus, affecting the passage of goods to customers. Furthermore, the drastic rise in inflation dented consumer purchasing power and demand.

Amidst the challenges and unpredictability of the business climate, the Group has relentlessly pursued various initiatives in order to accelerate our post-pandemic growth. Firstly, the Group has embarked on a rejuvenation of our existing production footprint. In addition to the increase in productivity and the consistency in product quality. This initiative has been critical in the development of new valued-added products, e.g. UV-coated Birch plywood in our mill in Balaraja, Tangerang, Banten Province.

Secondly, the Group continues to focus on strategic expansion plans, making great strides towards the completion and commissioning of Mangole factory, in North Maluku Province, Indonesia, scheduled to begin operations in Q3 2023. Given the recent uptake in demand in our key markets, the schedule of Mangole start-up will place the Group in a strong position to fully capitalize on the forecasted positive market momentum.

As part of the Group's continued commitment towards sustainability, we successfully maintain Forest Stewardship Council (FSC) Chain of Custody (CoC) certification for our biggest plywood mills, located in Jambi, Jambi Province, Jombang, East Java Province, and Salatiga, Central Java Province. The Group commits to build the future of responsible forestry by expanding the implementation of best management practices for our Group-managed farmers community, working with more smallholder farmers to obtain FSC Small and Low Intensity Managed Forest (SLIMF) certification. We currently manage a total of 1,093 farmers and 40 community

forest-farmers group under our forestry program in Jambi Province and Jombang Regency, East Java Province.

In continuing our sustainability journey, the Group is also in the process of reaching an international sustainable forest management certification for its timber plantation with total of 11,780 hectares. Our continuous commitment towards sustainability has attracted interest worldwide. Having been invited as the first plywood company to present our sustainability roadmap in COP26 UNFCC in FY2021, our wholesome effort and commitment once again earned plaudit and recognition, as the Group was invited as keynote speaker in COP27 UNFCC held in Sharm El-Sheikh, Egypt, in 2022.

Extrapolating the success in the implementation of our pioneer solar PV project in Jombang, East Java Province, the Group is in the process of rolling out our solar PV installation, with Mangole factory as the next site in our project pipeline. Covering a land area of 12 hectares, this installation will provide Mangole with an energy capacity of 10.1 MWp, spearheading our unwavering drive towards clean energy.

## **2023 OUTLOOK**

In spite of the challenges and uncertainty, the Indonesian economy remains resilient. Bank Indonesia projects national economic growth in Indonesia in 2023 in the 4.5% – 5.3% range, driven by an increase in private consumption, investment and a robust export performance. Bank Indonesia Governor, Perry Warjiyo, at the hybrid Bank Indonesia Annual Meeting (PTBI) 2022 cited economic resilience and revival as the underlying national theme of 2023, to be achieved broadly by synergy and innovation. Given the backdrop of global economic unpredictability, Bank Indonesia will implement a mix of monetary policies, so as to maintain stability, meanwhile, accelerating national economic recovery. With the support from the Government, coupled with the ongoing internal initiatives in operational improvement and strategic expansion, the Group enters FY 2023 with a widely optimistic outlook.

## **APPRECIATION**

It has always been the Group's vision to champion a sustainable future for all. Therefore, every year, the Group continuously channels all its efforts into the development of a strong business and operating model, enabling us to continuously expand our processing capacity while maintaining sustainability in production. We would like to extend our a ppreciation to all our business partners, customers and shareholders who have been accompanying us on our journey throughout the years.

I would like to extend my gratitude to our Board members for guiding the Group dutifully with their valuable foresight and knowledge.

Last but not least, I would like to take this opportunity to thank our management team and staff for their dedication and contribution to the Group.

## **Riko Setyabudhy Handoko**

Executive Director and Chief Executive Officer



## **MILESTONE**

## 1978

Mr Koh Boon Hong (Hasan Sunarko), Founder of Samko, started business activities in plywood and veneer production

## 1989

Acquisition of PT PUPP (PT Panca Usaha Palopo Plywood) shares (processing facilities in Palopo - Sulawesi)

## 1993

Acquisition of PT PSUT (PT Putra Sumber Usaha Timber) shares (processing facilities in Jambi - Sumatera)

## 1999

Establishment of PT SGS (PT Sumber Graha Sejahtera) (processing facilities in Tangerang - Banten/Jawa Barat)

## 2002

Acquisition of PT SLJ Global Tbk (PT Sumalindo Lestari Jaya Tbh) shares

## 2004

Establishment of PT SUB (PT Sejahtera Usaha Bersama)

## 2005

Establishment of Samko Timber Limited (Holding Company in Singapore)

## 2006

Samko Timber Limited takes over PT SGS (PT Sumber Graha Sejahtera) shares, the holding company in Indonesia. Sampoerna Forestry Limited acquired 42.6% of Samko Timber Limited shares

## 2008

Listing of Samko Timber Limited shares in SGX - Singapore (IPO)

## 2009

Establishment of Samko Trading Pte. Ltd. (Distribution Company in Singapore)

## 2010

Completion of the First Rights Issue of Samko Timber Limited Deconsolidation of PT SLJ GLobal Tbk through dilution of 51.62% а out shareholding to 31%. SLJ was less in а favorable financial condition and the deconsolidation strengthens Samko's financial position

## 2011

Establishment of Samkowood Products Sdn. Bhd. (Distribution Company in Malaysia) Commencement of the development of our own industrial forest plantation in Jambi to sustain our future needs for raw material. Announcement of the proposed acquisition of Bioforest Pte. Ltc from Temasek Life Sciences. Ptc. Ltd. is biotechnology Bioforest а company that focuses on the research development of high-performance tree species for our plantations Establishment of Samko USA LLC (Distribution Company in the USA)

## 2012

Completion of the 100% acqusition of Bioforest Pte. Ltd. Completion of the 65% acquisition of PT Cipta Graha Kreasindo ("CGK"). CGK will on behalf of Samko provide construction and installation services for our products and also provies Samko with faster access to the housing market

## 2013

Strengthening the capital structure of Samko Trading Pte. Ltd. by way of debt to equity conversion by Samko

## 2014

Securing the license and approval from the Minister of Forestry of the Republic of Indonesia for a concession of industrial timber plantation (HTI Forestry License) at Central Bangka

## 2015

Establishment of PT Nusantara Mitra Sejahtera, a joint venture company between Samko Trading Pte. Ltd. and a partner from Japan for Wood Truck Body production

## 2016

Appointment of Mr Riko Setyabudhy Handoko, as the new CEO of Samko Timber Limited. Completion of Second Rights Issue of Samko Timber Limited, in this rights issue exercise, Sampoerna Forestry Limited subscribed for certain number of new shares issued by

Samko Timber Limited and subsequently became the holder of approximately 64% of shares of Samko Timber Limited. Disposal of all shares of PT SLJ Global Tbk (PT Sumalindo Lestari Jaya Tbk)

## 2017

Completion of reorganization of the Group, including the merger of PT SGS (PT Sumber Graha Sejahtera), a direct subsidiary of the company, and its 13 subsidiaries, whereby PT SGS became he surviving company Disposal of one factory of PT SGS (PT Sumber Graha Sejahtera) (processing facilities in Tangerang - Banten) Launch of our new brand, "Sampoerna Kayoe"

## 2018

Completion of the second phase of reorganization of the Group, i.e. merger of PT SGS (PT Sumber Graha Sejahtera) a direct subsidiary of the company and its 2 subsidiaries, whereby PT SGS became the surviving company New brand I aunch, "Sampoerna Kayoe" with the campaign theme 'Unlimit Possibilities" and "Sustainability"

## 2019

Samko Timber Limited, through its wholyowned subsidiary, PT Sempurna Graha Abadi, entered into an agreement PT Barito Wanabiman Indonesia and PT Graha Maluku to subscribe 51% Sumber PT shares in Sumber Graha Maluku (and its subsidiaries), a group of companies engaging in the business of industrial forest plantations and plywood factories, which holds the forestry concession rights to approximately 59.138 hectares in Maluku Utara Province. Indonesia

## 2020

The establishment of the Environmental and Sustainability Development Division focused on long-term environmental and social programs across the Group's supply chain and operations. Launch of the Sustainable Forest Management Certification Program. Creating partnerships with smallholder farmers in Java and Sumatra to aid them in obtaining Forest Stewardship Council (FSC) and Low-Intensity Forest Management (SLIME) certification

## 2021

PT Sumber Graha Maluku (and its subsidiaies) have started the construction of the plywood factory buildings and infrastructures, to become a fully integrated plywood production facility collated in North Maluku Province, which encompasses the forest concessions and the manufacturing plant

## 2022

The Group was invited as keynote speaker in the 27th Conference of the Parties to the United Nations Framework Convention on Climate Change (COP27) held in Sharm El-Sheikh, Egypt





NEVY Door product aplication



## **HIGH QUALITY**

Our products have gone through rigorous quality control process and are ISO-, JAS-, CE- and FSC-certified.

## **SUSTAINABLE**

Our products are made fromeasily replanted and fast growing trees, and entirely sourced from legal areas, 90% of which are community forests across Indonesia.

## **CUSTOMIZABLE**

Be it plywood, LVL, or deck, our products are fully customizable to meet your outdoor and indoor construction needs.

location : ARBOREA Cafe - Ministry of Environment and Forestry (Kementerian Lingkungan Hidup dan Kehutanan), Jakarta-Indonesia

# possibility of Innovating but also maintaining the sustainability of our natural resources

At Sampoerna Kayoe, we believe in the importance of maintaining balance between innovation and sustainability, between design and functionality, between dreams and hard work. When these balances are kept, we know that our Sustainable principle is working.

## **BOARD OF DIRECTORS**

## Mr Eka Dharmajanto Kasih

Non-Independent and Non-Executive Chairman

Aged 72, Mr Eka Dharmajanto Kasih has served on the board since April 2006. Before joining the Group, he was a commissioner and a director of PT H.M. Sampoerna Tbk, and also a director of Sampoerna International Finance Company, BV., and Sampoerna International Pte Ltd. Mr. Kasih holds a bachelor's degree in economics from the University of Indonesia.

## Mr Riko Setyabudhy Handoko

Executive Director and Chief Executive Officer

Aged 50, Mr Riko Setyabudhy Handoko has served on the board since June 2016. He holds a master of business administration from INSEAD, France, and Singapore and bachelor of economics from Trisakti University, Indonesia. Before ioinina Group, Mr. Handoko worked for Kimberly Clark Corporation in Asia Pacific from 2009. He held several positions with them such as group general manager in Asia and managing director for China and India for Kimberly Clark Professional, and managing director in Taiwan for Kimberly Clark International.

Before that, Mr. Handoko also worked for Asia Pulp and Paper ("APP") and served as global tissue BU directorIn that role, he led APP's consumer and professional tissue business from 2003 to 2008.

Date of first appointment as a director: 26 April 2006

Date of the last re-election as a director: 5 June 2020

## Present directorship:

Other Listed Companies PT Sampoerna Agro Tbk President Commissioner PT Apexindo Pratama Tbk Independent

## **Other Principal Commitments:**

MK 3 Investment Pte Ltd
Chairman
Templeton Pte Ltd
Non-Executive Director
PT Union Sampoerna
Commissioner
Sampoerna Forestry Limited
Director
PT Sampoerna Strategic
Director
PT Sampoerna Investama
Director

Past directorships in listed companies held over the preceding three years:
Nil

Date of first appointment as director: 27 June 2016

Date of the last re-election as director: 29 April 2022

## Present directorship:

Other Listed Companies Nil

Other principal commitments:

Nil

Past directorships in listed companies held over the preceding three years:

Nil

## Mr Michael Joseph Sampoerna

Non-Independent and Non-Executive Director

Aged 44, Mr Michael Joseph Sampoerna has served on the board since August 2007. He possesses extensive board and management experience, having previously served on the board of various local and overseas compnies, including as president director of PT H. M. Sampoerna Tbk. Mr Sampoerna studied at Millfield school in Somerset, England, then attended the London school of economics focusing on business and finance.

## Mr Ng Cher Yan

Independent and Non-Executive Director

Aged 64, Mr Ng Cher Yan was appointed to the board in December 2007. He started his career with an international accounting firm and is currently practicing as a chartered accountant at PLUS LLP.

Mr Ng holds directorships in several companies listed on the Singapore Exchange Trading Securities Limited. Mr Ng holds a bachelor of accountancy from the National University of Singapore and is also qualified as a Chartered Accountant Australia and New Zealand.

Mr Ng is a fellow member of the institute of chartered accountants in Singapore and a member of Chartered Accountants in Australia and New Zealand.

Date of first appointment as a director: 30 August 2007

Date of the last re-election as a director: 5 June 2020

Present directorship: Other Listed Companies Nil

Other principal commitments:

Putera Sampoerna Foundation Member of the board of patrons

Past directorships in listed companies held over the preceding three years:
Nil

Date of first appointment as a director: 14 December 2007

Date of the last re-election as a director: 29 April 2022

Present directorship:

Other Listed Companies
Vicplas International Ltd
Independent director
MoneyMax Financial Services Ltd
Independent Director
Serial System Ltd
Independent director

Other principal commitments:

PLUS LLP Partner

Past directorships in listed companies held over the preceding three years:

Bull Will Co. Ltd. Non-executive director

## Mr Sim Idrus Munandar

Independent and Non-Executive Director

Aged 68, Mr Sim Idrus Munandar was appointed Aged 70, Mr Ito Sumardi was appointed to the to the board in December 2007. Before 2005, board in April 2021. Mr Sumardi has extensive he was President Director of PT Bina Danatma experience both in the corporate/private Finance Tbk, a publicly listed company in sector, and military/governmental sector. Indonesia engaged in the financing business. Mr Sim holds а bachelor's dearee economics from the University of Indonesia public companies in Indonesia (2019-now), and had been a lecturer at the Sekolah as well as the ambassador of LBBP for the Tinggi Ekoknomi (STIE) Jayakarta from 1981 to republic of Indonesia in Myanmar (2014-2004.

## Mr Ito Sumardi

Independent and Non-Executive Director

Before joining the Group, he served as in president commissioner in several private and 2019). Mr Sumardi also spent more than 30 years in police/military services (1978-2011), with the latest position as head of the criminal detective division of the national police (Mabes).

He holds among others the following degrees:

- Doctoral/Ph.D. degree of law from Pajajaran University, Bandung - 2008
- Master's degree of law from Pajajaran University, Bandung - 2005
- Master's degree of human resources management from Bramshill college, UK - 1998
- Master's degree of business administration of Institut Pengembangan Wiraswasta Indonesia, Jakarta - 1997
- A bachelor degree of the law of Islam

## Date of first appointment as a director: 14 December 2007

Date of the last re-election as a director: 30 April 2021

## Present directorship:

Other Listed Companies Kencana Agri Limited Independent director PT Kencana Energi Lestari Tbk Independent commissioner PT Wintermas Offshore Marine Tbk Commissioner

## Other principal commitments:

Nil

Past directorships in listed companies held over the preceding three years: Nil

## Date of first appointment as a director: 1 April 2021

Date of the last re-election as a director: 30 April 2021

## Present directorship:

Other Listed Companies PT FKS Food Sejahtera Tbk Independent commissioner PT Japfa Comfeed Tbk Independent commissioner

## Other principal commitments:

PT Paramount Land President commissioner

Past directorships in listed companies held over the preceding three years:

## Mr. Hadi Daryanto

Independent and Non-Executive Director

Aged 66, Mr Hadi Daryanto has been appointed to the board from 1 April 2021. Mr. Daryanto has extensive education in forestry and experience in various forestry sectors in Indonesia. Before joining the Group, he held various positions in the ministry of forestry office of the Republic of Indonesia, among others:

- Senior Advisor to the Minister of Environment and Forestry (2017-2018)
- Director General of Social Forestry and Partnership of the MoEF (2015-2017)
- Secretary general of the ministry of forestry (2010-2015)
- Director General of Forest Utilization ("DGFU") of MOF (2009-2010)
- Trade Ministry Special Staff (2022)

In addition, Mr Daryanto also spends significant time in non-democratic positions, among others:

- Member of the board of trustee RECOFTC

   The Center for People and Forest in Bangkok, Thailand (an international NGO) (2016-2020)
- Chairman of Board of Commissioners State Own Enterprise Perum Perhutani (2009-2015)

He holds the following degrees:

- Doktor Ingenieur (Dr. Ing), Wood science at de Institut National Polytechnique de Lorraine (I.N.P.L.) of Nancy, France, 1998
- Diplôme Etudiante D'approfodies (D.E.A.),
   Wood Science 1985
- A bachelor degree of forest management, Bogor Agricultal University, Bogor Indonesia - 1981

Date of first appointment as a director: 1 April 2021

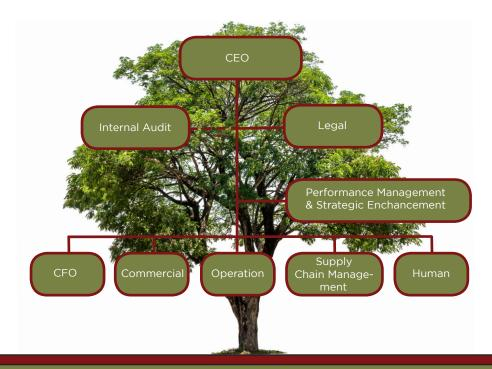
Date of the last re-election as a director: 29 April 2022

Present directorship: Other Listed Companies Nil

Other principal commitments: Nil

Past directorships in listed companies held over the preceding three years:
Nil

## SENIOR MANAGEMENT & ORGANIZATION



Under the Senior Management Organization Structure, the Group will be led by CEO (i.e. Mr Riko Setyabudhy Handoko), who will get direct reporting from ten Senior Managers, namely:

- Chief Financial Officer and Head of Finance & Accounting Division Mr Johanes Ibrahim Tjendana
- Head of Commercial Division Mr Edward Timbokan
- Head of Operations Mr Rudiyanto Tan
- Head of Supply Chain Management Division Mr Andrew Wardoyo

- Head of Human Resources Division Mr Fredson Kotamena
- Head of Internal Audit Division Mr Hendry Susanto
- Head of Legal and Corporate Affairs Division Mr Arief Zakaria
- Head of Performance Management & Strategic Enchancement Division
   Mr Alvin Puspowidjono

Mr Riko Setyabudhy Handoko is the executive director and chief executive officer of Samko Timber Limited. He joined the Group in 2016. Before joining the Group, Mr. Handoko worked for Kimberly Clark Corporation in Asia from 2009. He held several positions with Kimberly Clark Corporation such as group general manage in Asia and managing director for China and India for Kimberly Professional, and managing director Taiwan for Kimberly Clark International. Before that, Mr. Handoko also worked for Asia Pulp and Paper ("APP") and served as global tissue BU director. In that role, he led APP's consumer and professional tissue businesses from 2003 to 2008. Mr Handoko graduated from Trisakti University Jakarta with a bachelor's degree in economics and accounting. He also received his master of business administration from INSEAD in 2002.

Mr Johanes Ibrahim Tjendana joined the Group in 2018. He holds a bachelor of accounting degree from Trisakti University Jakarta in 1995. He started his career as an auditor in Arthur Andersen/Prasetio Utomo & Co. until 1998. Mr. Johanes possesses 20 years of experience at the senior management level in various palm oil companies. Previously served at PT SMART Tbk (2004-2014) with the last position as vice president of finance and accounting and before joining the Group, Mr. Johanes was finance director in Kencana Group.

Mr Edward Tombokan joined the Group in 2017 and is managing the commercial division. Before joining the Group, Mr Tombokan possesses 13 years of experience in the pulp and paper industry. He held several different positions under APP such as general manager of APP Vietnam, deputy mill head at PT Indah Kiat Pulp and Paper Tbk, and senior

vice president of sales at Asia Pulp and Paper. Before that, Mr Tombokan spent some years in corporate finance of PT Enseval Tbk in the treasury division. He holds a bachelor of science in business administration degree majoring in marketing from the University of Arizona, USA.

Mr Rudiyanto Tan joined the Group in 2015 and is responsible for managing the operations division. Before joining the Group, Mr. Tan was a general manager at PT Holcim Tbk, one of the largest cement producers in the world. He spent 10 years in Holcim and held various positions across sales and marketing divisions. Before that, he had consulting experience with McKinsey & Company. He holds a bachelor of engineering degree from Bandung Institute of Technology, Indonesia, and an executive master of business administration from INSEAD and Tsinghua University.

Mr Andrew Wardoyo has been with the Group since November 2019. He earned a master of engineering from the University of Toronto in 2009. Before joining the Group, Mr. Wardoyo served as a chief executive officer of The Door Store of America Inc. The Door Store is a subsidiary company of one of the oldest wooden door manufacturers in Asia. previously, Mr Wardoyo served as the chief operations officer at PT Dian Bahari Sejati for 4 years.

PT Dian Sejati owns, manages, and operates offshore support vessels. His career also allowed him to serve as floating crane operations manager at PT Mitra Bahtera Segara Sejati Tbk (MBSS), a publicly listed company focused on coal logistics and transshipment services. Mr Wardoyo possesses management experience focusing largely on ensuring operational excellence, logistics, and vlagus compliance and efficiency across various industries.

Mr Fredson Kotamena joined the Group in 2012 and is responsible for the human resources division. He holds a bachelor of marine engineering degree from Pattimura University, and a master of education degree from Pelita Harapan University, Indonesia.

specializing He is an HR professional in organizational development, people & talent management with development the extensive work experience in distribution manufacturing and consumer

business sector at Orang Tua Group, and the natural resources industry business sector such as pulp & paper, palm oil plantations, and EPC, as well as airplane and shipping management business sector, at Royal Golder Eagle International.

Mr Hendry Susanto joined the Group in 2016 and is the head of the internal audit division. Before joining the Group, he was a department head of internal audit at PT Sampoerna Strategic from 2011. Before that, he had worked at PT Siemens Indonesia and KPMG. He holds a bachelor's in accounting from Gadjah Mada University, Indonesia.

Mr Arief Zakaria joined the Group in 2013 as head of the legal and corporate affairs division. He holds a bachelor of law degree from Parahyangan Catholic University. Bandung,Indonesia, and possesses extensive experience as a professional lawyer for more than 10 years, practicing in general corporate. company acquisition, banking, and financing. Before serving the Group, Mr Zakaria was joining respectively Lubis, Ganie. Surowidjojo Law Firm (LGS), and Assegaf Hamzah & Partners Law Firm (AHP), both are one of the largest and leading law firms in Indonesia. Mr. Zakaria has also possessed the experience to serve as head of the legal division of PT Bank OCBC Indonesia, and deputy notary of the notary public of some foreign joint venture banks in Indonesia, including, among others, Deutsche AG, Jakarta branch, PT Sanwa Indonesia Bank, PT Bank Societe Generale Indonesia, and PT Bank Credit Lyonnais Indonesia.

Mr Alvin Puspowidjono has been with the Group since 2018. He holds a bachelor of psychology from the University of New South Wales, Australia, having graduated in 2010. Before joining the Group, Mr. Puspowidjono was in Asia Pulp and Paper, Sinarmas Group. began his career as a business analyst overseeing their pulp operations, following advanced to roles in sales which, he management and product management in the photocopier paper business. In 2017-2018, Mr Puspowidjono earned а scholarship program to pursue his MBA degree at Said Business school, University of Oxford.



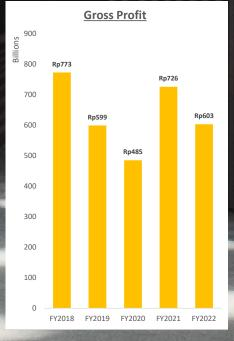


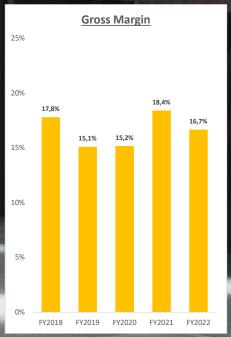
## FINANCIAL HIGHLIGHTS

## Create inspiration with wood

Driven by our commitment towards sustainability, Sampoerna Kayoe has developed an innovative technology that allows us to turn rubber plantation waste into high quality processed timber products.







## Innovative Design with Sustainable timber

Sampoerna Kayoe produces innovative and world-class engginered wood solutions while ensuring sustainable natural resources. Whatever visions you have for your projects, the future of our planet is essured.

location: By The Sea - Pantai Indah Kapuk, North Jakarta-Indonesia

## Sustainable forestry





## Community Forest:

As a member of the Forest Stewardship Council (FSC) economic chamber, the Group direct ly contributes to FSC standards and committed to shape the future of responsible forestry by expanding our support to smallholder farmers with the aim of building a wider family of suppliers whose raw materials are FSC certified. Until this year, there are 743 farmers who have successfully received FSC Small and Low Intensity Managed Forest (SLIMF) certification after 350 farmers receiving assistance in 2021. We are currently managing a total of 1,093 farmers and 40 community forest farmers under our forestry program in Jambi province and Jombang regency. Our forestry program encompasses:

- Continuously expanding best practices in sustainable forest management programs
- Capacity building of community forest farmer members in order to implement responsible forest management.
- Enabling new access to potential resources that can be used directly by the community as an alternative source of income to improve welfare
- Enhancing technical and managerial skills to support forest management and new business opportunities
- Managing resources, facilities, and infrastructure to enhance production, social, and environmental actions









## **Timber Plantation Forest:**

Currently, the Group are in the process of reaching an international sustainable forest management certification for its timber plantation in North Maluku. Simultaneously, to

achieve its business sustainability, we are also continuing develop infrastructures, construction of public facilities and creating jobs to improve lives and grow our business, engaging and collaborating with the local community every step of the way.

## Conservation





## **High Conservation Value:**

The Group carries out its commitment in maintaining healthy ecosystem by preserving forest biodiversity and conservation values. We have conducted several activities to prove our efforts in restoring and improving the condition of forest, land ecosystems, and reduction in forest and land-based greenhouse gas emissions through:

- Planting program to decrease potential erosion,
- · Natural water sources treatment,
- Managing culture heritage,
- Tree planting around riverside, and
- · Protection of conservation areas.





the Group will continue ensuring the zero net loss of conservation value and zero raw materials sourced from high conservation values areas.

## **Endangered Species:**

When a species becomes endangered, it is a sign that the ecosystem is slowly falling apart. The Group expanding their conservation efforts to include the protection of endangered species that will contribute to a significant role in the ecosystem. The Group believes a well-balanced ecosystem will keep the environment healthy, ensuring all living creatures have access to fresh air, clean water, and fertile land to remain healthy. In order to maintain the ecological values, we will continue to preserve the diversity of life in this planet.

## People

























## **Community Engagement:**

Our programs reflect the interdependence of economic, environmental, education, health, and social issues by acknowledging within and around our operational areas. The engagement involves how we work to strengthening our relationship with individuals, groups and organisation that are both directly and indirectly affected by our business. The Group believes by the right adjustment, deep connection and trust between communities and organization, enable us to develop a new path towards a long-term and well-function democracy that is relevant to all stakeholders.

The Group is committed to supporting community-based activities which are both in line with our business objectives and beneficial to the societies in various voluntary activities throughout the year:

- Contributing variety of seedlings for free to support forest regeneration
- Implementing and encouraging involvement of community forest farmers in forestry bes management practices program
- Develop a product innovation for farmers to increase individual farmer income
- Contributing wood wastes as construction materials for public facilities including mosques, churches, health clinics, and roads within and around our operational areas
- Offering scholarships to best performing students
- Supporting health program including free medical check-up and blood donors
- Supporting various social activities conducted surrounding our factories including necessities supplies, religious ceremonial, national cultural and sport event







## **Employee Welfare**





The Group conducts the business in a fair and equal manner which places people at the core of what we do. As a labour-intensive company operating in developing and remote regions, forced labour and child labour are prominent risks in our industry. The Group has a strict policy against forced labour and child labour of any form in all our operations. In regards to occupational health and safety, the Group reinforces the importance of compliance with standard working procedure for all employees in the organization. We comply with national manpower laws, government regulations and provide benefits such as: health insurance, BPJS Kesehatan (Government Health Security), BPJS Ketenagakerjaan (Government National Social Security), pension fund for permanent employees, maternity leave and childbirth supports.

The Group has various training programs in place to equip our employees with the necessary hard and soft skills required to excel at their respective roles. The 2022 program implementation include managerial skills, non-technical skills, technical skills, and functional skills. The Group also continue to launch Batch VIII of the Operational Acceleration Program (OAP) in 2023, includes PT. Sumber Graha Maluku in Mangole, North Maluku.

We are committed to ensure all employees get their rights in the acquisition of allowances and compensation, health and safety, adequate working environment, career advancement, and training and development to build their potential. The Group defines itself as a workplace of great diversity and always strive to create a workplace that truly suits employees' aspirations.

## **Production**



## Water Management

The Group realize that water is one of the planet's most important resources to all aspects of life and business. Likewise, water management is a crucial element to ensure sustainable use of resources and safeguard in our business continuity. We strive to improve water efficiency by taking several actions to increase water recycling rate by reusing water to support our operational activities in the log pond area. We remain committed to continuously enhance efficiency in our production process, encouraging our employees to taking water usage into their account responsibly, measuring our water consumption and strengthen our data collection process in subsequent years to implement more robust systems to monitor our performance.





## **Waste Management**

We continuously utilize most of our production waste as feedstock for our boilers to power our plants and decompose the rest in several landfills. Waste oil produced from our production machinery are stored in a temporary shelter for hazardous waste before it is handled by our licensed third-party waste processors. We are mindful of handling different types of waste carefully to prevent pollution and safety hazards and comply with the relevant prevailing regulation. The Group is committed to use material resources efficiently by cutting down on the amount of waste produced and where waste is generated. We will actively be dealing with it in a way that is impactful to the social, economic, and environmental goals of sustainable development.







## **Emissions & Energy**

This year, the Group committed to less energy consumption and the reduction of greenhouse gases released by using renewable energy from solar panels in Jombang factories. The CO2 emission reduction recorded 951.04 tCO2e yearly, as a form of our contribution to sustainable energy sources.

The Group will remain committed to drive the change for cleaner world, reduce the risk of air pollution and promote innovations for sustainable solutions.



## CORPORATE INFORMATION

## **BOARD OF DIRECTORS**

Executive:

Riko Setyabudhy Handoko (Chief Executive Officer)

Non-Executive:

Eka Dharmajanto Kasih

(Non-Independent Non-Executive Chairman)

Michael Joseph Sampoerna (Non-Independent Director)

Ng Cher Yan

(Lead Independent Director)

Sim Idrus Munandar (Independent Director)

Hadi Daryanto

(Independent Director)

Ito Sumardi

(Independent Director)

## **AUDIT COMMITTEE**

Ng Cher Yan (Chairman) Sim Idrus Munandar Hadi Daryanto

## NOMINATION COMMITTEE

Sim Idrus Munandar (Chairman) Ng Cher Yan

Ito Sumardi

## REMUNERATION COMMITEE

Ito Sumardi (Chairman)

Ng Cher Yan

Sim Idrus Munandar

## **BOARD RISK COMMITTEE**

Sim Idrus Munandar (Chairman)

Eka Dharmajanto Kasih Riko Setyabudhy Handoko

Ng Cher Yan Ito Sumardi

Hadi Daryanto

## **SECRETARY**

Kiar Lee Noi

## **REGISTERED OFFICE**

7500A Beach Road #08-305/307 The Plaza

Singapore 199591 Tel: 6298 2189

Fax: 6298 2187

## SHARE REGISTRAR/SHARE TRANSFER AGENT

Boardroom Corporate & Advisory Services Pte. Ltd.

1 Harbourfront Avenue Keppel Bay Tower, #14-07

Singapore 098632 Tel: 6536 5355

Fax: 6536 1360

## **AUDITORS**

Moore Stephens LLP 10 Anson Road #29-15 International Plaza Singapore 079903

## **AUDIT PARTNER-IN-CHARGE**

Willy Ng

(Appointed on 21 October 2019)



## INTRODUCTION

The board of directors (the "Board" or the "Directors") of Samko Timber Limited (the "Company" and together with its subsidiaries, the "Group") recognized the importance of sound corporate governance practices and are committed to setting and maintaining high standard of corporate governance to ensure greater corporate transparency, accountability, performance and integrity. This is a fundamental part of their responsibilities to protect and enhance shareholders' value and the financial performance of the Group.

This report describes the key aspects of the Company's corporate governance framework and practices that were in place throughout the financial year ended 31 December 2022 ("FY2022"), with specific reference made to the principles and provisions of the Code of Corporate Governance 2018 (the "Code") and accompanying practice guidance (the "Practice Guidance"), which form part of the continuing obligations of the listing rules (the "Listing Rules") of the Singapore Exchange Securities Trading Limited ("SGX-ST") and the Companies Act 1967 of Singapore (the "Companies Act"). The focus shall be on areas such as internal controls, risk management, financial reporting internal and external audits.

The Board is pleased to confirm that for FY2022, the Company has complied with the principles and provisions as set out in the Code and the Practice Guidance, where applicable. In areas where the Company's practices vary from any of the provisions of the Code and the Practice Guidance, the Company has stated herein the provision of the Code and the Practice Guidance (as applicable) from which it has varied, and appropriate explanations are provided for the variations, and how the practices the Company had adopted are consistent with the intent, aim and philosophy of the relevant principles of the Code and the Practice Guidance. The Company will continue to assess its needs and implement appropriate practices accordingly.

## (I) BOARD MATTERS

## THE BOARD'S CONDUCT OF ITS AFFAIRS

Principle 1: The company is headed by an effective Board which is collectively responsible and works with Management for the long-term success of the company.

## Provision 1.1

## Principle Duties of the Board

The Board oversees the business affairs of the Group and is responsible for setting the strategic direction of the Group establishing goals for management team of the Company ("Management"). In addition, the Board works with Management to achieve these goals set for the Group.

Apart from the statutory responsibilities, the Board is responsible for the overall management of the Group and the review and monitoring of the Group's operations, including:

- (a) The review of the Group's financial performance;
- (b) Consider sustainability issues as part of the Group's strategic formulation;
- (c) Responsibility for corporate governance;
- (d) Establish a framework of prudent and effective controls which enable risks to be assessed and managed;
- (e) Review management performance;

- (f) Set the Group's corporate values and standards which include ethical standards and ensure that obligations to shareholders and others are understood and met; and
- (g) Ensure that the Group maintains a sound system of risk management and internal controls to safeguard shareholders' interests and the Group's assets.

All Directors exercise reasonable diligence and independent judgement when making decisions and are obliged to act honestly and consider the best interests of the Company at all times.

## Code of Business Conduct and Ethics

The Company strives to uphold the highest levels of business conduct and integrity in all transactions and interactions. All Directors objectively discharge their duties and responsibilities at all times as fiduciaries in the interests of the Company. The Company is committed to ensuring that its affairs are conducted with the highest standard of probity and in compliance with any applicable law, legislation or Listing Rules of the SGX-ST.

Directors are encouraged to bring questions about particular circumstances that may implicate one or more provisions of the business conducts and ethics to the attention of the Board. No code or policy can anticipate every situation that may arise. Accordingly, each Director must carry out their duties and responsibilities, including but not limited to:

- (a) Avoid any conflicts of interest with the Company;
- (b) Maintain confidential or proprietary information about the Company or other parties that have dealings with the Company;
- (c) Comply with the Company's guidelines and all laws, rules and regulations applicable to the Company;
- (d) Endeavor in any dealing with the Company's customers, suppliers, competitors and employees in a fair manner:
- (e) Practice and promote ethical behavior and encourage the employees of the Company to report any illegal or unethical behavior to the Board; and
- (f) Communicate any suspected violations promptly to the Board so that investigation can be carried out and appropriate action will be taken.

This serves as a guide to the Directors on the areas of ethical risk and sets a framework where integrity and accountability are paramount.

### Conflict of Interests

The Board acts in good faith and in the best interests of the Company by exercising due care, skills and diligence, and avoiding conflicts of interest. The Directors are cognizant of their fiduciary duties at law. When a potential conflict of interest situation arises, the affected Director will recuse himself or herself from the discussion and decisions involving the areas of potential conflict, unless the Board is of the opinion that his or her participation is necessary. Where such participation is permitted, the conflicted Director excuses himself or herself for an appropriate period during the discussions to facilitate full and frank exchange by the other Directors and shall in any event recuse himself or herself from the decision-making.

Pursuant to Section 156 of the Companies Act, each director is required to declare if he or she have conflict of interest in any of the corporate transactions. Each director is also required to submit details of his or her associates for the purpose of monitoring interested persons transactions (the "IPT") annually. Where a director has a conflict or potentially conflict of interest in relation to any matter, he or she should immediately

declare his or her interest when the conflict-related matter is discussed, unless the Board is of the opinion that his or her presence and participation is necessary to enhance the efficacy of such discussion. Nonetheless, he or she is abstained from voting in relation to the conflict-related matters.

## Provision 1.2

## **Director Competencies**

All Directors have a good understanding of the Group's business as well as their directorship duties (including their roles as executive, non-executive and independent directors).

While the duties imposed by law are the same for all directors, a listed board of directors will generally have different classes of directors with different roles:

- Executive Directors (EDs) are usually members of the management who are involved in the day-to-day running of the business. Executive Directors are expected to:
  - (a) provide insights on the company's day-to-day operations, as appropriate;
  - (b) provide the management's views without undermining the management's accountability to the board of directors; and
  - (c) collaborate closely with Non-Executive Directors for the long-term success of the company.
- Non-Executive Directors (NEDs) are not part of the management. They are not employees of the company and do not participate in the company's day-to-day management. Non-Executive Directors are expected to:
  - (a) be familiar with the business and stay informed of the activities of the company;
  - (b) constructively challenge the management and help develop proposals on strategy;
  - (c) review the performance of the management in meeting agreed goals and objectives; and
  - (d) participate in decisions on the appointment, assessment and remuneration of the Executive Directors and key management personnel ("**KMP**") generally.
- Independent Directors (IDs) are Non-Executive Directors who are deemed independent by the board of directors. Independent Directors have the duties of the Non-Executive Directors, and additionally provide independent, and objective advice and insights to the board of directors and the management.

Directors are expected to develop their competencies to effectively discharge their duties and are provided with opportunities to develop and maintain their skills and knowledge at the Company's expense.

## Appointment Letter

Upon appointment of each Director, the Company shall provide a formal letter of appointment to the Director, setting out the Director's roles, obligations, duties and responsibilities, and the expectations of their contribution to the Company as a member of the Board.

## Continuous Training and Development of Directors

The Company does not have a formal training program for the Directors but all incoming Directors will undergo a comprehensive and tailored induction on joining the Board. This includes his or her duties as a Director and how to discharge those duties, and an orientation programme to ensure that he or she is familiar

with the Group's business and governance practices. To get a better understanding of the Group's businesses, the incoming Director(s) will also be given the opportunity to meet with Management.

The Company will also arrange for first-time Director(s) to attend relevant training in relation to the roles and responsibilities of a Director of a public listed company in Singapore as prescribed by the SGX-ST and in areas such as accounting, legal and industry-specific knowledge as appropriate. The training of Directors will be arranged and funded by the Company.

The Board values on-going professional development and recognises that it is important that all Directors receive regular training so as to be able to serve effectively on and contribute to the Board. The Board will consider adopting a policy on continuous professional development for Directors.

To keep pace with new laws, regulations, changing commercial risks and financial reporting standards, all Directors are encouraged to be members of the Singapore Institute of Directors ("SID") and attend specifically tailored training conducted by professionals at least annually. Directors are also encouraged to attend, at the Company's expense, relevant and useful seminars for their continuing education and skills improvement courses that are conducted by external organisations. The Company Secretary will bring to the Directors' attention information on seminars that may be of relevance or use to them.

All Directors are provided with regular briefings from time to time on changes in the relevant laws and regulations in relation to accounting standards, Listing Rules, corporate governance and other regulations or statutory requirements. Briefings, updates and trainings for the Directors in FY2022 included the following:

- (i) The External Auditors ("EA") had briefed the AC and the Board on changes and/or amendments to accounting standards; and
- (ii) The Company Secretary had briefed the Board on the continuing obligations under the Listing Rules as well as periodic updates on the listing manual (the "Listing Manual") of the SGX-ST, where necessary.

## Provision 1.3

## Internal Guidelines on Matters Requiring Board's Approval

The Company has adopted internal guidelines setting forth matters that require the Board's approval. Under the guidelines, all new investments, any increase in investment in businesses and subsidiaries, and any divestments by any of the Group's companies, and all commitments to term loans and lines of credit from banks and financial institutions by the Company require the approval of the Board.

In addition, the following matters are specifically reserved for the Board's decision and approval:

- (a) Financial results announcements;
- (b) Annual reports and financial statements;
- (c) Nomination/appointment of Directors and KMP;
- (d) Major funding proposal;
- (e) Corporate strategies and financial restructuring; and
- (f) Major investment or acquisition/disposal proposals, including any other transactions of a material nature requiring announcements under the Listing Manual of the SGX-ST.

## Provision 1.4

## Delegation of Authority to Board Committees

To ensure smooth operations, facilitate decision-making and ensure proper controls, the Board has delegated some of its powers to its committees. The Board is supported by four Board committees, namely, the Audit Committee (the "AC"), the Nomination Committee (the "NC"), the Remuneration Committee (the "RC") and the Board Risk Committee (the "BRC") (collectively, the "Board Committees"). Each Board Committee has its own specific terms of reference (the "Terms of Reference") setting out the scope of its duties and responsibilities, rules and regulations, and procedures governing the manner in which it is to operate and how decisions are to be taken. The Chairman of the respective Board Committees will report to the Board on the outcome of the committees' meetings and their recommendations on the specific agendas mandated to the committees by the Board.

The Board Committees, which operate within clearly defined Terms of Reference, are actively engaged and play important roles in ensuring good corporate governance.

## Provision 1.5

## Meetings of Board and Board Committees

Since the Company ceased to report earnings on a quarterly basis, the Board conducts at least two (2) meetings on a half yearly basis to review the Group's financial results and where necessary, additional Board meetings are held to address significant issues or transactions.

During FY2022, the Board met two (2) times to review the Company's half year and full year results and to consider proposed corporate actions by the Company. Ad-hoc meetings are held to address significant issues or transactions. In addition to the scheduled meetings, the Board would have informal discussions on corporate events and/or actions, which would then be formally confirmed and approved by circulating resolutions in writing. The Board members also communicate frequently with Management to discuss the business operations of the Group.

The Company's Constitution allow a Board meeting to be conducted by way of a telephone conference and/or by means of similar communication equipment where all Directors participating in the meeting are able to hear each other. Decision of the Board and Board Committees may also be obtained through circular resolutions.

The attendance of the Directors at the Board and Board Committees meetings as well as the general meetings held in 2022 is set out in the table below:

		Board Committees				
	Board	Audit Committee	Nomination Committee	Remuneration Committee	Board Risk Committee	General Meeting
No. of meetings held	2	2	1	1	2	1
Name of Director		No. of meetings attended				
Eka Dharmajanto Kasih	2	1*	1*	1*	2	1

Riko Setyabudhy Handoko	2	1*	1*	1*	2	1
Michael Joseph Sampoerna	2	-	-	-	1*	1
Ng Cher Yan	2	2	1	1	2	1
Sim Idrus Munandar	2	2	1	1	2	1
Ito Sumardi	1	1*	1	1	2	1
Hadi Daryanto	1	2	1*	1*	2	1

<sup>\*</sup> Attendance by invitation of the relevant Board Committees

The Board is of the view that the contribution of each Director should not be focused only on his or her attendance at meetings of the Board and/or Board Committees. A Director's contribution may also extend beyond the confines of the formal environment of such meetings, through the sharing of views, advices, experiences and strategic networking relationships which would further the interests of the Company.

## Multiple Board Representations

The NC is of the view that the effectiveness of each of the Directors is best assessed by a qualitative assessment of the Director's contributions, after considering his or her other principal commitments. The NC also believes that it is for each Director to assess his or her own capacity and ability to undertake other obligations or commitments together with serving on the Board effectively. The NC does not wish to omit from consideration outstanding individuals who, despite the demands on their time, have the capacity to participate and contribute as members of the Board.

All Directors are required to declare their board representations on an annual basis and as soon as is practicable after the relevant facts have come to his or her knowledge. When a Director has multiple board representations, the NC considers whether or not the Director is able to and has adequately carried out his or her duties as a Director of the Company, taking into consideration the Director's number of listed company board representations and other principal commitments.

Based on the individual Director's confirmation provided to the NC in FY2022 on his ability to carry out his duties as a Director of the Company and to address any competing time commitments that may arise, the NC believes that it would not be necessary to put a maximum limit on the number of listed company board representations of each Director. The Board and the NC will review the requirement to determine the maximum number of listed company board representations as and when they deem fit.

The NC has evaluated the competing time commitments faced by Directors serving on multiple boards during FY2022 and is satisfied that the Directors are able to and have adequately carried out their duties as Directors of the Company, as well as sufficient time and attention are given to the affairs of the Company, after taking into consideration each of the Directors' number of listed company board representations and other principal commitments in FY2022.

## Provision 1.6

## Access to Information

The Board is free to request for further clarification and information from Management on all matters within their purview. The schedule of all the Board Committees' meetings for the financial year is usually given to all the Directors well in advance.

To enable the Board to function effectively and to fulfil its responsibilities, Management recognises its obligation to supply the Board and Board Committees with complete, adequate information in a timely manner. In addition, all relevant information on the Group's annual budgets, financial statements, material

events and transactions complete with background and explanations are circulated to Directors as and when they arise. A system of communication between Management and the Board has been established and will improve over time.

Each Director has been provided with the up-to-date contact particulars of the Company's KMP and the Company Secretary to facilitate access to any required information. The Company Secretary and her representatives attend all meetings of the Board and Board Committees and are responsible in ensuring that Board procedures and all other rules and regulations applicable to the Company are complied with.

The Board receive half yearly financial management reports, annual budgets and explanation pertaining to the operational and financial performance of the Group, including updates on the Group's financial performance and position, cash flow position and operational performance of the Group's assets.

The Board will also be updated on the industry trends and developments surrounding the Group's various business segments to enable them to oversee the Group's operational and financial performance as well as risks faced by the Group.

## Provision 1.7

## Access to Management and Company Secretary

The Directors have separate and independent access to Management and the Company Secretary, who are responsible for ensuring that Board procedures are followed and that applicable rules and regulations are complied, at all times through email, telephone and face-to-face meetings.

The Directors are also entitled to request for additional information and Management shall provide them on a timely basis. Any additional materials or information requested by the Directors to make informed decisions is promptly furnished.

The Company Secretary assists the Chairman and the Chairman of each Board Committee in the development of the agendas for the various Board and Board Committees meetings. The Company Secretary and/or her representatives attends all meetings of the Board and Board Committees. The Company Secretary prepares the minutes after each meeting and ensures that good information flows within the Board and its Board Committees and between Management and Non-Executive Directors. The Company Secretary also facilitates the orientation of the Board and Management and assists with professional development as and when required. The appointment and removal of the Company Secretary is subject to approval of the Board as a whole.

## Access to Independent Professional Advice

In furtherance of their duties, the Directors, individually or as a group, may seek independent professional advice on matters relating to the businesses of the Group, at the Company's expense, subject to approval by the Board.

## **BOARD COMPOSITION AND BALANCE**

Principle 2: The Board has an appropriate level of independence and diversity of thought and background in its composition to enable it to make decisions in the best interests of the company.

## Provision 2.1

# Director Independence

The criterion for independence is based on the definition set out in the Code and Practice Guidance, and taking into consideration whether the Director falls under any circumstances pursuant to Rule 210(5)(d) of the Listing Manual of the SGX-ST. The Board considers an "independent" Director as one who has no relationship with the Company, its related corporations, its substantial shareholders or its officers that could interfere, or be reasonably perceived to interfere, with the exercise of the Director's independent business judgment with a view to the best interests of the Company.

The NC conducted its annual review of the Directors' independence according to the Code and Rule 210(5)(d) of the Listing Manual of the SGX-ST. In its deliberation as to the independence of a Director, the NC takes into consideration whether a Director has any business relationships with the Group, and if so, whether such relationships could interfere, or be reasonably perceived to interfere, with the exercise of the Director's independent judgement in the best interest of the Company. The Independent Directors constructively challenge and assist in the development of proposals on strategy and assist the Board in reviewing the performance of Management in meeting agreed goals and objectives, and monitor the reporting of performance.

For FY2022, the Independent Directors, Messrs Ng Cher Yan, Sim Idrus Munandar, Ito Sumardi and Hadi Daryanto, have confirmed that they or their immediate family members do not have any relationship with the Company or any of its related corporations, its substantial shareholders or its officers that could interfere, or be reasonably perceived to interfere, with the exercise of the Directors' independent business judgment with a view to the best interests of the Company, and do not fall under any of the circumstances pursuant to Rule 210(5)(d)(i) and (ii) of the Listing Manual of the SGX-ST. The Independent Directors did not own shares of the Company and were not in foreseeable situation that could compromise their independence of thought and decision. The Board, based on the review conducted by the NC, has determined that the said Directors are independent.

## **Duration of Independent Directors' Tenure**

The Board recognises that Independent Directors may over time develop significant insights in the Group's business and operations and can continue to provide noteworthy and valuable contribution objectively to the Board as a whole. The independence of the Independent Directors must be based on the substance of their professionalism, integrity, and objectivity, and not merely based on form; such as the number of years which they have served on the Board. Nevertheless, when there are Directors who have served beyond nine (9) years from the date of their first appointment, the Board will rigorously review their continuing contributions and independence and decide if they should continue with the appointment.

As at the end of FY2022, Mr Ng Cher Yan and Mr Sim Idrus Munandar, who were first appointed on 14 December 2007, have served on the Board for more than nine (9) years from the date of their first appointment. The NC and the Board have conducted a rigorous review of their independence and contribution to the Board to determine if they still remained independent and carry out their duties objectively. Under such rigorous review, each of Mr Ng Cher Yan and Mr Sim Idrus Munandar has confirmed that neither he nor any of his immediate family has any relationship or business dealings with a controlling shareholder, Director or KMP or their associates that would give rise to a conflict of interest or impairment of the Independent Director's independence. The NC and the Board are of the view that Mr Ng Cher Yan and Mr Sim Idrus Munandar possess valuable experience and knowledge, as well as maintained their objectivity and

independence at all times in the discharge of each of their duties and should therefore continue to be deemed as an Independent Director of the Company.

The separate resolutions of Mr Ng Cher Yan's and Mr Sim Idrus Munandar's had also been tabled, voted and carried at the AGM of the Company held on 30 April 2021 by (i) all shareholders; and (ii) all shareholders excluding shareholders who are also the associates of the Directors or the CEO (and their associates) pursuant to Listing Rule 210(5)(d)(iii) of the Listing Manual of the SGX-ST (the "Two-Tier Voting Mechanism").

With effect from 11 January 2023, the Two-tier Voting Mechanism had been removed and a nine-year hard tenure limit for Independent Directors under Listing Rule 210(5)(d)(iv) of the Listing Manual of the SGX-ST was imposed, which take effects for a listed issuer's annual general meeting for the financial year ending on or after 31 December 2023 (the "**Transitional Period**"). During the Transitional Period, an Independent Director whose tenure exceeds the nine-year limit can continue to be deemed independent until the conclusion of the Company's next AGM held for the financial year ending on or after 31 December 2023.

In view of the above, Mr Ng Cher Yan and Mr Sim Idrus Munandar will remain as Independent Directors until the Company's AGM in 2024.

#### Provision 2.2

## **Proportion of Independent Directors**

As at the date of this report, the Board consists of one (1) Executive Director and six (6) Non-Executive Directors of which four (4) are Independent Directors. The Company has complied with Provision 2.2 of the Code as Independent Directors made up a majority of the Board where the Non-Executive Chairman is not independent.

The Board is able to exercise objective judgments on corporate affairs independently and constructively challenge key decision, taking into consideration the long-term interest of the Group and its shareholders. Further, the Company has in place an internal guideline for matters requiring Board's approval. Therefore, no individual or a small group of individuals be allowed to dominate the Board's decision making.

## Provision 2.3

## **Proportion of Non-Executive Directors**

A majority of six (6) out of seven (7) Directors on the Board are Non-Executive Directors.

# Provision 2.4

## **Board Composition and Size**

As at the date of this report, the Board comprises the following seven (7) Directors, one (1) of whom is Executive Director and six (6) of whom are Non-Executive Directors of which four (4) are Independent Directors:

## **Executive Director**

Riko Setyabudhy Handoko CEO

## Non-Executive Directors

Eka Dharmajanto Kasih Non-Executive Chairman ("**Chairman**")
Michael Joseph Sampoerna Non-Independent Director

Michael Joseph Sampoerna Non-Independent Director Ng Cher Yan Lead Independent Director

Sim Idrus Munandar Independent Director Ito Sumardi Independent Director Hadi Daryanto Independent Director

The profiles of the Directors are set out on pages 12 to 15 of this Annual Report.

The NC is responsible for examining the size and composition of the Board and Board Committees. Having considered the scope and nature of the Group's operations, the requirements of the businesses and the need to avoid undue disruptions from changes to the composition of the Board and Board Committees, the Board, in concurrence with the NC, believes that its current Board size and the existing composition of the Board Committees effectively serve the Group. It provides sufficient diversity of skills, experience and knowledge of the Group without interfering with efficient decision-making.

## **Board Diversity**

With a view to achieving a sustainable and balanced development, the Company sees diversity at the Board level as an essential element in supporting the attainment of its strategic objectives and its sustainable development. The Company is accordingly committed to promoting diversity of the Board. The Company has adopted its diversity policy (the "Board Diversity Policy"). In designing the Board's composition, the Board Diversity Policy requires the NC and the Board to consider a number of aspects, including but not limited to gender, age, nationalities, ethnicity, cultural background, educational background, experience, skills, knowledge, independence and length of service. Any search firm engaged, where required, to assist the Board or a committee in identifying candidates for appointment to the Board will be specifically directed to include diverse, experienced and reputable candidates.

The Board recognize that the importance and benefits of diversity in all ways, regardless of genders, age groups, skillsets, experiences, background and other distinguishing factors/qualities, is to have an effective and diverse Board. The main objective of the Board Diversity Policy is to continue to maintain the appropriate balance of perspectives, skills and experience on the Board to support the long-term success of the Company.

The Board Diversity Policy applies to the Board and to the Group's workforce. The Board is aware that the Board Diversity Policy should include the following:

- (a) the Company's targets to achieve diversity on its Board;
- (b) the Company's accompanying plans and timelines for achieving the targets;
- (c) the Company's progress towards achieving the targets within the timelines; and
- (d) a description of how the combination of skills, talents, experience and diversity of its directors services the needs and plans of the Company.

The ages of Directors range from 45 to 73. The Directors of the Company come from diverse backgrounds and possess core competencies, qualifications and skills, all of whom as a group, provides the Board with a good mix of the necessary experience and expertise to direct and lead the Group. Their combined wealth and diversity of experience enable them to contribute effectively to the strategic growth and governance of the Group.

Notwithstanding that the Board comprises members of the same gender, the Board Diversity Policy provides that the NC and the Board shall endeavour to enable gender diversity to be included for consideration when identifying candidates to be appointed as new directors, in achieving gender equality.

In identifying nominees for directorship, the Board Diversity Policy aims to have an appropriate mix of expertise with complementary skills, core competencies and experience for facilitating effective decision

making. Each Director has been appointed based on his skills, experience and knowledge, and is expected to bring forth his experience and expertise to the Board for the continuous development of the Group. The Board Diversity Policy provides that the NC will consider all aspects of diversity in reviewing the Board composition and succession planning.

All Directors possess the right core competencies and diversity of experience that enable them to effectively contribute to the Board. Their varied experiences are particularly important in ensuring that the strategies proposed by Management are fully discussed and examined, taking into account the long-term interests of the Company, the Group and shareholders.

The NC is of the view that the current Board comprises members with diverse competencies, experience and skills that match the demands of the Group. The Board comprises Directors who provide core competencies in accounting and finance, business experience, industry knowledge, strategic planning and customer-based experience and knowledge.

After considering the experience of the Board members as shown in Directors' profiles in this Annual Report, the Board believes that no action at this time would give additional benefits to the Company. Accordingly, the NC has not recommended that any measurable quantitative objectives in relation to diversity be adopted at this stage of Company's development. Neither the Board nor NC has identified any discriminatory practices in the Company. The NC reviews its targets for diversity from time to time and may recommend changes or additional targets to achieve greater diversity. In addition, the NC reviews the Company's Board Diversity Policy from time to time, as appropriate, to ensure its continued effectiveness and relevance, and any revisions, where necessary, will be recommended to the Board for approval.

#### **Board Guidance**

An effective and robust Board, whose members engage in open and constructive debate and challenge Management on its assumptions and proposals, is fundamental to good corporate governance. A Board should also aid in the development of strategic proposals and oversee effective implementation by Management to achieve set objectives.

The Directors, in particular the Non-Executive Directors, are kept informed of the Company's business and affairs as well as about the industry in which the Company operates in. This knowledge is essential for the Directors to engage in informed and constructive discussions. To ensure that Non-Executive Directors are well supported by accurate, complete and timely information, Non-Executive Directors have unrestricted access to Management. Besides receiving regular Board briefings on latest market developments and trends, and key business initiatives, periodic information papers, industry and market reports, the Non-Executive Directors are regularly briefed by Management on major decisions and prospective business deals.

## Provision 2.5

## Meeting of Independent Directors without Management

Although all Directors have equal responsibility for the performance of the Group, the role of the Independent Directors is particularly important in ensuring that the strategies proposed by Management are constructively challenged, fully discussed and rigorously examined, assessing the performance of Management in meeting the agreed goals and objectives, as well as monitoring the reporting of performance.

The Independent Directors are encouraged to meet regularly without the presence of Management, so as to facilitate a more effective check on Management. During FY2022, the Independent Directors have met informally at least once without the presence of Management to discuss matters such as the Group's financial performance, corporate governance initiatives, board processes, succession planning as well as leadership development and the remuneration of Directors and KMP. Thereafter, the Chairman of such meeting will provide feedback to the Board and/or Chairman of the Company as appropriate.

## **CHAIRMAN AND CHIEF EXECUTIVE OFFICER**

Principle 3: There is a clear division of responsibilities between the leadership of the Board and the Management, and no one individual has unfettered powers of decision-making.

## Provision 3.1

# Separation of the Role of Chairman and CEO

The Chairman of the Board and the CEO should in principle be separate persons to maintain an appropriate balance of power and authority, increased accountability and greater capacity of the Board for independent decision making. There is a clear division of responsibilities, as set out in writing and agreed by the Board, between the leadership of the Board and Management responsible for managing the Group's business operations. Mr Eka Dharmajanto Kasih is our Chairman and Mr Riko Setyabudhy Handoko is our CEO.

## Provision 3.2

#### Role of Chairman and CEO

Different individuals assumed the Chairman's and the CEO's roles and the division of responsibilities between the Chairman and the CEO have been clearly established:

- (a) To maintain effective supervision and ensure a balance of power and authority; and
- (b) To ensure an appropriate balance of power, increased accountability and greater capacity of the Board for independent decision-making.

The Chairman, Mr Eka Dharmajanto Kasih, brings with him a wealth of experience, leads the Board and bears responsibility for the working of the Board. He ensures that the Board receives accurate, timely and clear information and that the Board meetings are held as and when necessary, and sets agenda of the Board meetings in consultation with the other Directors and Management. He assists in ensuring compliance with the Group's guidelines on corporate governance and facilitating the effective contribution of Non-Executive Directors.

The CEO, Mr Riko Setyabudhy Handoko, has full executive responsibilities in the business directions and operation efficiency of the Group. He oversees execution of the Group's corporate and business strategies and is responsible for the day-to-day running of the business. The performance and remuneration package of the CEO is reviewed periodically by the NC and RC. As the majority of the members of the Board Committees comprises Independent Directors, the Board believes that there are sufficient strong and independent elements and adequate safeguards in place against an uneven concentration of power and authority in a single individual.

#### Provision 3.3

## Lead Independent Director

The Board has a Lead Independent Director, Mr Ng Cher Yan, to provide leadership in situations where the Chairman, who is not independent, is conflicted. The Lead Independent Director is a key member of the Board, representing the views of the Independent Directors and facilitating a two-way flow of information between shareholders, the Chairman and the Board.

The Lead Independent Director's role may include chairing Board meetings in the absence of the Chairman, working with the Chairman in leading the Board, and providing a channel to Non-Executive Directors for confidential discussions on any concerns and to resolve conflicts of interest as and when necessary.

In addition, the Lead Independent Director may also help the NC conduct annual performance evaluation and development of succession plans for the Chairman and CEO.

The Lead Independent Director also makes himself available at all times when Shareholders have concerns and for which contact through the normal channels of the Chairman, the CEO or Management have failed to resolve or is inappropriate. The Lead Independent Director makes himself available to shareholders at the Company's general meeting.

There were no query or request on any matters which requires the Lead Independent Director's attention received in FY2022.

## Independent Director Meetings in Absence of Other Directors

Where necessary, the Lead Independent Director shall lead the meetings among the Independent Directors without the presence of other Directors. The Lead Independent Director shall provide feedback to the Chairman of the meeting after such meetings, if it is necessary. During FY2022, the Independent Directors have met unofficially at least once to discuss the Company's matters without the presence of the other Directors, and the Lead Independent Director has also provided the feedback to the Chairman after such meetings.

## **BOARD MEMBERSHIP**

Principle 4: The Board has a formal and transparent process for the appointment and reappointment of directors, taking into account the need for progressive renewal of the Board.

# Provision 4.1

#### Roles and Duties of NC

The Board established the NC with written Terms of Reference which clearly set out its authority and duties, and report to the Board directly.

The responsibilities and principal functions of the NC, as set out in its Terms of Reference, include:

- (a) regularly and strategically review the structure, size and composition (including the skills, gender, age, qualification, experience and diversity) of the Board and Board Committees;
- (b) identifying and nominating candidates to fill Board vacancies as they occur;
- (c) request nominated candidates to disclose any existing or expected future business interests that may lead to a conflict of interest. This disclosure is to be included in any recommendations to the Board;
- (d) send the newly-appointed Director a formal appointment letter which clearly sets out his or her roles and responsibilities, authority, and the Board's expectations in respect of his or her time commitment as a Director of the company;
- (e) recommends the membership of the Board Committees to the Board;
- (f) reviews the independent status of Non-Executive Directors (in accordance with Rules 210(5)(d)(i), (ii), and (iv) of the Listing Manual of the SGX-ST and the Provision 2.1 of the Code) and that of the alternate Director, if applicable, annually, or when necessary, along with issues of conflict of interest;

- (g) develops the performance evaluation framework for the Board, the Board Committees and individual Directors and propose objective performance criteria for the Board, the Board Committees and individual Directors:
- (h) recommend that the Board removes or reappoints a Non-Executive Director at the end of his or her term, and recommend the Directors to be re-elected under the provisions of the Company's Constitution on the policy of retirement by rotation. In making these recommendations, the NC should consider the Director's performance, commitment and his or her ability to continue contributing to the Board:
- (i) review other directorships held by each Director and decide whether or not a Director is able to carry out, and has been adequately carrying out, his or her duties as a Director;
- (j) identify and develop training programmes/schedules for the Board, assist with similar programmes for the Board Committees and ensure that all Board appointees undergo appropriate induction programme;
- (k) review and ensure that there is a clear division of responsibilities between the Chairman and CEO of the Company in place;
- review the Board with its succession plans for the Board Chairman, Directors, CEO and KMPs of the Company;
- (m) keep up to date with developments in corporate governance initiatives, changes to relevant legislations, strategic issues and commercial changes that may affect the Company and the industry in which it operates; and
- (n) undertake such other functions and duties as may be required by the Board under the Code, statute or the Listing Manual of the SGX-ST (where applicable).

#### Provision 4.2

## NC Composition

As at the date of this report, the NC comprises the following three (3) members, all of whom, including the NC Chairman, are Non-Executive and Independent Directors, and one of whom is the Lead Independent Director:

Sim Idrus Munandar Chairman Ng Cher Yan Member Ito Sumardi Member

#### Provision 4.3

# Nomination and Selection of Directors

Where a vacancy arises pursuant to an expansion of the Board or such other circumstances as they may occur, or where it is considered that the Board would benefit from the services of a new Director with particular skills, the NC, in consultation with the Board, determines the selection criteria and selects candidates with the appropriate expertise and experience for the position. The search for a suitable candidate is drawn from the contacts and networks of existing Directors. The NC can also approach relevant institutions such as SID, professional organisations or business federations to source for a suitable candidate. New Directors will be appointed by way of a Board resolution, after the NC makes the necessary recommendation to the Board and the Board approves such appointment.

The NC is responsible for identifying candidates and reviewing all nominations for the appointments of new Directors, amongst others, to consider succession planning and refresh the Board membership progressively and in an orderly manner, to avoid losing institutional memory.

When an existing Director chooses to retire or the need for a new Director arises, either to replace a retiring Director or to enhance the Board's strength, the NC, in consultation with the Board, evaluates and determines the selection criteria so as to identify candidates with the appropriate expertise and experience for the appointment as new Director. The selection criterion includes integrity, diversity of competencies, expertise, industry experience and financial literacy.

#### Re-election of Directors

In accordance with Article 94 of the Company's Constitution, every Director shall retire from office once every three (3) years and at each AGM, one-third of the Directors shall retire from office by rotation. In addition, Article 95 provides that the retiring Directors are eligible to offer themselves for re-election and Article 100 provides that all newly appointed Directors shall hold office only until the next AGM and are eligible to offer themselves for re-election.

In addition, all Directors must submit themselves for re-nomination and re-appointment at least once every three (3) years, in accordance with Rule 720(5) of the Listing Manual of the SGX-ST.

In respect of re-nominations, the NC will consider the individual Director's contribution and performance and whether the Director has adequate time and attention to devote to the Company, in the case of Directors with multiple board representations.

Accordingly, the Board has accepted the NC's nomination of the retiring Directors who have given their consent for re-election at the forthcoming AGM of the Company. The retiring Directors at the forthcoming AGM of the Company are Mr Eka Dharmajanto Kasih, Mr Michael Joseph Sampoerna and Mr Ito Sumardi, who will retire pursuant to Article 94 of the Constitution of the Company and/or Rule 720(5) of the Listing Manual of the SGX-ST.

In making the recommendation, the NC has considered the Directors' overall contributions and performance. Each member of the NC shall abstain from making any recommendation and/or participating in any deliberation of the NC in respect of the assessment of their own performance or re-election as a Director.

Pursuant to Rule 720(6) of the Listing Manual of the SGX-ST, the information relating to the retiring Directors as set out in Appendix 7.4.1 of the Listing Manual of the SGX-ST is disclosed below:

Name of Director	Eka Dharmajanto Kasih	Michael Joseph Sampoerna	Ito Sumardi
	,		
Date of Appointment	26 April 2006	30 August 2007	1 April 2021
Date of last re-appointment (if	5 June 2020	5 June 2020	30 April 2021
applicable)			•
Age	72	44	70
Country of principal	Indonesia	Indonesia	Indonesia
residence			
The Board's comments on	The re-election of Mr Eka	The re-election of Mr Michael	The re-election of Mr Ito
this appointment (including	Dharmajanto Kasih as the Non-	Joseph Sampoerna as the Non-	Sumardi as the Non-
rationale, selection criteria,	Executive and Non-Independent	Executive and Non-Independent	Executive and
and the search and	Chairman of the Company was	Director of the Company was	Independent Director of
nomination process)	recommended by the NC and the	recommended by the NC and	the Company was
. ,	Board has accepted the	the Board has accepted the	recommended by the NC
	recommendation, after taking into	recommendation, after taking	and the Board has
	consideration his qualifications,	into consideration his	accepted the
	expertise, past experiences and	qualifications, expertise, past	recommendation, after
	overall contribution since he was	experiences and overall	taking into consideration
	appointed as a Director of the	contribution since he was	his qualifications,
	Company.	appointed as a Director of the	expertise, past
		Company.	experiences and overall
		·	contribution since he

Name of Director	Eka Dharmajanto Kasih	Michael Joseph Sampoerna	Ito Sumardi
			was appointed as a Director of the Company.
Whether appointment is executive, and if so, the area of responsibility	Non-Executive.	Non-Executive.	Non-Executive.
Job Title (e.g. Lead ID, AC Chairman, AC Member etc.)	Non-Independent Non-Executive Chairman     Board Risk Committee (Member)	Non-Independent Non- Executive Director	Non-Executive and Independent Director • Remuneration Committee (Chairman) • Nominating Committee (Member) • Board Risk Committee (Member)
Professional qualifications	Bachelor's Degree in Economics (University of Indonesia)		Doctoral of Law Master of Law Master of Human Resources Management Master of Business Administration Bachelor of Law Bachelor of Police Science
Working experience and occupation(s) during the past 10 years	PT Sampoerna Agro Tbk (as Commissioner)	PT Sampoerna Agro Tbk (as President Commissioner)	Ambassador of LBBP for the Republic of Myanmar – 2014 to 2019
	PT Apexindo Pratama Tbk (as Commissioner)	PT Sampoerna Strategic (as Director)	
	MK3 Investment Pte Ltd (as Chairman)	PT Sampoerna Investama (as Director)	
	Templeton Pte Ltd (as Non Executive Director)	PT Sampoerna Telekomunikasi Indonesia (as President Commissioner)	
	PT Union Sampoerna (as Commissioner)	Putera Sampoerna Foundation (as member of Board of	
	Sampoerna Forestry Limited (as Director)	Patrons)	
	PT Sampoerna Strategic (as Commissioner)	PT Vata Surya Nirvana (as Commissioner)	
	PT Sampoerna Investama (as Commissioner)	PT Arundaya Surya Timur (as Commissioner)	
	Twinwood International Holding Ltd (as Director)	PT Vata Kirana Nirvana (as Commissioner)	
	New Part International Ltd (as Director)	PT Kharisma Putra Adwaya (as Commissioner)	
	PT Vata Surya Nirvana (as Director)	PT Sahya Sakha Sandana (as Director)	
	PT Arundaya Surya Timur (as Director)	PT Anggarda Sampoerna (as Commissioner)	
	PT Vata Kirana Nirvana (as Director)	PT Sampoerna Telemedia Indonesia (as President Commissioner)	
	PT Vata Nitya Kartala (as Commissioner)	PT Putera Nitya Reswara (as Commissioner)	

Name of Director	Eka Dharmajanto Kasih	Michael Joseph Sampoerna	Ito Sumardi
	PT Kharisma Putra Adwaya (as Director)	Orient Distributor Network Pte Ltd (as Director)	
	PT Sahya Sakha Sandana (as Commissioner)	Sampoerna Foundation (Singapore) Pte Ltd (as Director)	
	PT Anugerah Sinar Sejahtera (as Commissioner)	San Pao Lin Holdings Ltd (as Director)	
	PT Anggarda Sampoerna (as Director)	Twinwood Enterprises Ltd (as Director)	
	PT Putera Nitya Reswara (as Director)	PT Sumber Graha Sejahtera (as President Commissioner)	
	PT Sumber Graha Sejahtera (as Commissioner)	Samko Timber Ltd (as Non Independent and Non Executive	
	Samko Timber Ltd (as Chairman - Non Independent and Non Executive Director)	Director)	
Shareholding interest in the	None	63.97 % through Sampoerna	No
listed issuer and its subsidiaries	NOTE	Forestry Ltd	INO
Any relationship (including immediate family relationships) with any existing director, existing executive officer, the issuer and/or substantial	None	None	None
shareholder of the listed issuer or of any of its principal subsidiaries			
Conflict of interest (including any competing business)	None	Office lease transaction with PT Sampoerna Land	Nil
Undertaking (in the format set out in Appendix 7.7) under Rule 720(1) has been submitted to the listed issuer	Yes	Yes	Yes
Other Principal Commitment			
	the same meaning as defined in the le for announcements of appointment		
Past (for the last 5 years)	PT Sampoerna Agro Tbk (as Commissioner)	PT Sampoerna Agro Tbk (as President Commissioner)	Not applicable
	PT Apexindo Pratama Tbk (as Commissioner)	PT Sampoerna Strategic (as Director)	
	MK3 Investment Pte Ltd (as Chairman)	PT Sampoerna Investama (as Director)	
	Templeton Pte Ltd (as Non Executive Director)	PT Sampoerna Telekomunikasi Indonesia (as President Commissioner)	
	PT Union Sampoerna (as Commissioner)	Putera Sampoerna Foundation (as member of Board of Patrons)	
	Sampoerna Forestry Limited (as Director)		
	PT Sampoerna Strategic (as Commissioner)		

Name of Director	Eka Dharmajanto Kasih	Michael Joseph Sampoerna	Ito Sumardi
	PT Sampoerna Investama (as Commissioner)		
Present	PT Sampoerna Agro Tbk (as President Commissioner)	Putera Sampoerna Foundation (as member of Board of Patrons)	President Commissioner of PT Paramount Land
	PT Apexindo Pratama Tbk (as Commissioner)	Orient Distributor Network Pte Ltd (as Director)	Independent Commissioner of PT Japfa Comfeed Tbk
	MK3 Investment Pte Ltd (as Chairman)	Twinwood Enterprises Ltd (as Director)	Independent Commissioner of PT
	Templeton Pte Ltd (as Non Executive Director)		Tiga Pilar Sejahtera Food Tbk
	New Park International Ltd (Director)		Commissioner of PT Sumber Graha Sejahtera
	Twinwood International Holdings Ltd (Director)		Independent Member of Supervisory Board of KSP Sampoerna
	PT Union Sampoerna (as Commissioner)		campoonia
	Sampoerna Forestry Limited (as Director)		
	PT Sampoerna Strategic (as Commissioner)		
	PT Sampoerna Investama (as Director)		
	PT Vata Surya Nirvana (as Director)		
	PT Arundaya Surya Timur (as Director)		
	PT Vata Kirana Nirvana (as Director)		
	PT Vata Nitya Kartala (as Commissioner)		
	PT Kharisma Putra Adwaya (as Director)		
	PT Anugerah Sinar Sejahtera (as Commissioner)		
	PT Anggarda Sampoerna (as Director)		
	PT Putera Nitya Reswara (as Director)		
	PT Sumber Graha Sejahtera (as President Commissioner)		
	Samko Timber Ltd (as Chairman - Non Independent and Non Executive Director)		

Name of Director	Eka Dharmajanto Kasih	Michael Joseph Sampoerna	Ito Sumardi
(a) Whether at any time	No	No	No
during the last 10 years, an	140	140	140
application or a petition under			
any bankruptcy law of any			
jurisdiction was filed against			
him or against a partnership			
of which he was a partner at			
the time when he was a			
partner or at any time within 2			
years from the date he			
ceased to be a partner?			
(b) Whether at any time	No	No	No
during the last 10 years, an	INO	NO	INO
application or a petition under			
any law of any jurisdiction			
was filed against an entity			
(not being a partnership) of			
which he was a director or an			
equivalent person or a key			
executive, at the time when			
he was a director or an			
equivalent person or a key			
executive of that entity or at			
any time within 2 years from			
the date he ceased to be a			
director or an equivalent			
person or a key executive of			
that entity, for the winding up			
or dissolution of that entity or,			
where that entity is the trustee			
of a business trust, that			
business trust, on the ground			
of insolvency?			
(c) Whether there is any	No	No	No
unsatisfied judgment against			
him?			
(d) Whether he has ever been	No	No	No
convicted of any offence, in			
Singapore or elsewhere,			
involving fraud or dishonesty			
which is punishable with			
imprisonment, or has been			
the subject of any criminal			
proceedings (including any			
pending criminal proceedings			
of which he is aware) for such			
purpose?			
(e) Whether he has ever been	No	No	No
convicted of any offence, in			
Singapore or elsewhere,			
involving a breach of any law			
or regulatory requirement that			
relates to the securities or			
futures industry in Singapore			
or elsewhere, or has been the			
subject of any criminal			
proceedings (including any			
pending criminal proceedings			
of which he is aware) for such			
breach?			
(f) Whether at any time during	No	No	No
the last 10 years, judgment			
has been entered against him			
in any civil proceedings in			
Singapore or elsewhere			
involving a breach of any law	<u> </u>		

Name of Director	Eka Dharmajanto Kasih	Michael Joseph Sampoerna	Ito Sumardi
or regulatory requirement that	Ena Briannajamo Naom	Wilding Coopii Campoonia	no cumarar
relates to the securities or			
futures industry in Singapore			
or elsewhere, or a finding of			
fraud, misrepresentation or			
dishonesty on his part, or he has been the subject of any			
civil proceedings (including			
any pending civil proceedings			
of which he is aware)			
involving an allegation of			
fraud, misrepresentation or			
dishonesty on his part?			
(g) Whether he has ever been	No	No	No
convicted in Singapore or			
elsewhere of any offence in connection with the formation			
or management of any entity			
or business trust?			
(h) Whether he has ever been	No	No	No
disqualified from acting as a			
director or an equivalent			
person of any entity			
(including the trustee of a			
business trust), or from taking			
part directly or indirectly in the management of any entity or			
business trust?			
(i) Whether he has ever been	No	No	No
the subject of any order,			
judgment or ruling of any			
court, tribunal or			
governmental body,			
permanently or temporarily			
enjoining him from engaging			
in any type of business practice or activity?			
(j) Whether he has ever, to his			
knowledge, been concerned			
with the management or			
conduct, in Singapore or			
elsewhere, of the affairs of :-			
(i) any corporation which has	No	No	No
been investigated for a			
breach of any law or regulatory requirement			
regulatory requirement governing corporations in			
Singapore or elsewhere; or			
(ii) any entity (not being a	No	No	No
corporation) which has been			
investigated for a breach of			
any law or regulatory			
requirement governing such			
entities in Singapore or elsewhere; or			
(iii) any business trust which	No	No	No
has been investigated for a	110	110	140
breach of any law or			
regulatory requirement			
governing business trusts in			
Singapore or elsewhere; or			
(iv) any entity or business	No	No	No
trust which has been			
investigated for a breach of any law or regulatory			
requirement that relates to			
roquiromoni mai relates to		1	1

Name of Director	Eka Dharmajanto Kasih	Michael Joseph Sampoerna	Ito Sumardi
the securities or futures			
industry in Singapore or			
elsewhere, in connection with			
any matter occurring or			
arising during that period			
when he was so concerned			
with the entity or business			
trust?			
(k) Whether he has been the	No	No	No
subject of any current or past			
investigation or disciplinary			
proceedings, or has been			
reprimanded or issued any			
warning, by the Monetary			
Authority of Singapore or any			
other regulatory authority,			
exchange, professional body			
or government agency,			
whether in Singapore or			
elsewhere?			

#### Alternate Director

During FY2022, there were no alternate Director on the Board.

## Provision 4.4

# Continuous Review of Directors' Independence

The Company has put in place a process to ensure the continuous monitoring of the independence of the Directors whereby the Directors must immediately report any changes in their external appointments that could affect their independence on the Board.

The NC reviews the independence of each Director annually in accordance with the definition of independence in the Code, Practice Guidance and Rule 210(5)(d) of the Listing Manual of the SGX-ST. Each Independent Director has submitted their confirmation of independence for the NC's reviews on an annual basis. For FY2022, the NC has reviewed and confirmed the independence of the Independent Directors of the Company, Messrs Ng Cher Yan, Sim Idrus Munandar, Hadi Daryanto and Ito Sumardi, the Board is of the view that they are independent, taking into account the circumstances set forth in the Code, Rule 210(5)(d) of the Listing Manual of the SGX-ST and any other salient factors.

#### Provision 4.5

## Onboarding Process for New Director

The NC ensures that new directors are aware of their duties and obligations. The NC also decides if a director is able to and has been adequately carrying out his or her duties as a Director of the company.

## **Directors' Time Commitments**

Each director is required to confirm annually to the NC as to whether he or she has any issue with competing time commitments which may impact his or her ability to provide sufficient time and attention to his or her duties as a director of the Company. Based on the Directors' annual confirmation and the Directors' commitments and contributions to the Company, which are also evident in their level of attendance and participation at the Board and Board Committees' meetings, the NC and the Board are satisfied that all the Directors were able to and have been adequately carrying out their duties as Directors of the Company in FY2022.

In addition to the current procedures for the review of the attendance records and analysis of directorships, a policy has also been put in place for the Directors to notify the Board of any changes in their external appointments. This would allow the Director to review his or her time commitments with the proposed new appointment and in the case of an Independent Director, to also ensure that his or her independence would not be affected.

The profile and relevant Information of the members of the Board are set out in the "Board of Directors" section of the Annual Report. In addition, information of the interests of the Directors who held office at the end of the financial year in shares, debentures and share options/awards in the Company and its related corporations (other than the wholly-owned subsidiaries) are set out in the "Directors' Statement" section of the Annual Report.

## **BOARD PERFORMANCE**

Principle 5: The Board undertakes a formal annual assessment of its effectiveness as a whole, and that of each of its board committees and individual directors.

## Provision 5.1 and 5.2

## Performance Criteria

The Board, through the NC, has used its best effort to ensure that Directors appointed to the Board and Board Committees, whether individually or collectively, possess the background, experience, knowledge in the business, competencies in finance and management skills critical to the Group's business. It has also ensured that each Director, with his or her special contributions, brings the Board an independent and objective perspective to enable sound, balanced and well-considered decisions to be made.

The NC has been tasked to assist the Board to develop a performance evaluation framework for the Board, Board Committees and individual Directors, proposed performance criteria and assist in the conduct of the evaluation, analyses the findings and reports the results to the Board.

The NC, together with the Board, has established a formal process setting out the performance criteria for assessing the effectiveness of the Board as a whole and its Board Committees, and for assessing the contribution by each individual Director to the effectiveness of the Board to align with the applicable principles and provisions set out in the Code.

The assessment parameters for each Director include his or her knowledge and abilities, attendance records at the meetings of the Board and Board Committees, and the intensity and quality of participation at meetings. The NC and the Board have relied on the abovementioned parameters to evaluate the Directors' contribution individually and have taken such evaluation into consideration for the re-nomination of the Directors.

On an annual basis, all the Directors are required to complete the following:

- (a) Board Performance Evaluation Questionnaire;
- (b) Individual Director Self-Assessment Form;
- (c) Board Committees Performance Evaluation Questionnaire; and
- (d) Board Competency Matrix.

For FY2022, the NC conducted a formal review of the performance evaluation of the Board, Board Committees and individual Directors, by way of circulating the questionnaires to the Board and Board Committees and self-assessment form to each individual Director for completion. The summary of findings of each evaluation together with the feedback and recommendations from the Board, Board Committees and

each individual Director had been discussed and reviewed by the NC.

#### **Board Evaluation Process**

The evaluation serves to assess the effectiveness of the Board as a whole on the following parameters:

- (a) Board composition;
- (b) Board conduct of affairs;
- (c) Internal controls and risk management;
- (d) Board accountability;
- (e) CEO performance; and
- (f) Standard of conduct of the Board.

Based on the summary of findings of the evaluation for FY2022 together with the feedback and recommendations from each Director, the NC is satisfied that the Board as a whole had met its performance objective in FY2022.

#### **Board Committees Evaluation Process**

The evaluation serves to assess the effectiveness of the Board Committees on the following parameters:

- (a) Establishment of the Board Committees including the membership and duties as recommended by the Code;
- (b) Objective and duties as required under each Terms of Reference;
- (c) Meetings and participation;
- (d) Authority to investigate;
- (e) Access to any information and full discretion to invite any Director or executive officer to attend its meetings;
- (f) Support to enable each ember to discharge its functions properly;
- (g) Duties performed as required under the relevant principles and provisions of the Code; and
- (h) Training and resources.

Based on the summary of the evaluation for FY2022 together with the feedback and recommendations from members of the respective Board Committees, the NC is satisfied that each of the Board Committees had met its performance objective in FY2022.

The primary objective of the Board evaluation exercise is to create a platform for the Board and Board Committees members to provide constructive feedback on the Board procedures and processes and the changes which should be made to enhance the effectiveness of the Board and Board Committees.

The NC has, without the engagement of external facilitator, assessed the Board and Board Committees overall performance to-date and is of the view that the performance of the Board as a whole and Board Committees were satisfactory.

#### Individual Directors Evaluation Process

The evaluation serves to assess the effectiveness of the individual Directors on the following parameters:

- (a) Attendance at Board and related activities;
- (b) Adequacy of preparation for Board meetings;
- (c) Quality and value of contribution for the meetings;
- (d) Contribution to development of strategy and to risk management;
- (e) Up to date with the corporate governance requirements;
- (f) Knowledge; and
- (g) Interaction with stakeholders.

Based on the summary of the evaluation for FY2022 together with the feedback and recommendations from the respective individual Directors, the NC is satisfied that each of the individual Directors had met its performance objective in FY2022.

The individual Director evaluation exercise assists the NC in determining whether to re-nominate Directors who are due for retirement at the forthcoming AGM of the Company, and in determining whether Directors with multiple board representations are able to and have adequately discharged their duties as Directors of the Company.

Each member of the NC shall abstain from voting on any resolutions in respect of the assessment of his performance or his re-nomination as Director.

The NC reviewed the mix of skills and experiences of the Directors that the Board requires to function competently and efficiently in achieving the Group' strategic objectives. When reviewing the Board's performance for FY2022, the NC is satisfied that the Board has a good mix of skills and expertise to meet the needs of the Group and noted the following points:

- (i) Feedback received from the Directors and acted on their comments accordingly; and
- (ii) Individual Director's attendance at meetings of the Board, Board Committees and general meetings, individual Director's functional expertise and his commitment of time to the Company.

The Chairman, in consultation with the NC, will, if necessary, propose steps to be undertaken to strengthen the Board's leadership so as to improve the effectiveness of the Board's oversight of the Company.

## (II) REMUNERATION MATTERS

# PROCEDURES FOR DEVELOPING REMUNERATION POLICIES

Principle 6: The Board has a formal and transparent procedure for developing policies on director and executive remuneration, and for fixing the remuneration packages of individual directors and KMPs. No director is involved in deciding his or her own remuneration.

## Provision 6.1

#### Roles and Duties of RC

The Board established the RC with written Terms of Reference which clearly set out its authority and duties, and report to the Board directly.

The responsibilities and principal functions of the RC, as set out in its Terms of Reference, include:

- (a) determining the Company's remuneration policies. In doing so, it should also consider the Company's risk appetite and ensure that the policies are aligned to long-term goals;
- (b) ensure that the level and structure of remuneration of the Board and KMP are appropriate and proportionate to the sustained performance and value creation of the Company;
- (c) set the remuneration policy for Directors (both Executive Directors and Non-Executive Directors) and KMP:
- (d) recommend proposed Non-Executive Directors' fees for shareholders' approval;
- (e) monitor the level and structure of remuneration for KMP relative to the internal and external peers and competitors;
- (f) ensure that the remuneration of the Non-Executive Directors is appropriate to the level of contribution;
- (g) review the remuneration of employees related to the Directors, CEO or substantial shareholders, if any, to ensure that their remuneration packages are in line with staff remuneration guidelines and commensurate with their respective job scopes and level of responsibilities;
- (h) review the ongoing appropriateness and relevance of the Company's remuneration policy (including but not limited to Directors' fees, salaries, allowances, bonuses, options, share-based incentives and awards and benefits-in-kind are covered) and other benefit programmes (where appropriate);
- (i) obtain reliable, up-to-date information on the remuneration practices of other companies and the relevant market benchmarks through the appointment of external consultants;
- (j) oversee any major changes in employee benefits or remuneration structures;
- (k) review the design of all long-term and short-term incentive schemes for approval by the Board and shareholders;
- ensure that the contractual terms and any termination payments are fair to the individual and the Company. Poor performance should not be rewarded;
- (m) set performance measures and determine targets for any performance-related pay schemes operated by the Company;

- (n) ensure that a significant and appropriate proportion of Executive Directors' and KMP remuneration is structured so as to link rewards to corporate and individual performance;
- (o) work and liaise, as necessary, with all other Board Committees on any other matters connected with remuneration matters; and
- (p) undertake such other functions and duties as may be required by the Board under the Code, statute or the Listing Manual of the SGX-ST (where applicable).

The RC recommends to the Board for endorsement, a framework of remuneration and the specific remuneration packages and terms of employment for each Director and KMP, to ensure that Directors are adequately but not excessively remunerated.

## Provision 6.2

## **RC Composition**

As at the date of this report, the RC comprises the following three (3) members, all of whom, including the RC Chairman, are Non-Executive and Independent Directors:

Ito SumardiChairmanNg Cher YanMemberSim Idrus MunandarMember

## Provision 6.3

## Remuneration Packages and Framework

The RC reviews and recommends to the Board the remuneration packages or policies for the Executive Director/CEO and the KMP based on the performance of the Group, the individual Director and the KMP. No Director individually decides or is involved in the determination of his or her own remuneration. The RC's recommendations are submitted for endorsement by the Board.

The RC reviews the terms and conditions of service agreements of the CEO before their execution. In the course of such review, the RC will consider the Group's obligations arising in the event of termination of Executive Director and KMP, to ensure that the service agreements contain fair and reasonable termination clauses and are not overly generous so as to avoid rewarding poor performance.

The service agreement entered into with the CEO is renewable automatically every three (3) years, such renewal being subject to the confirmation of the Board. None of the Non-Executive Directors is on a service contract with the Company.

# Provision 6.4

# Engagement of Remuneration Consultants

The RC has access to advice from the internal human resource department and, if necessary, the RC may seek advice from external professionals in the field of executive compensation and related matters of which the expenses will be borne by the Company. No external consultant was engaged by the Company in FY2022.

#### LEVEL AND MIX OF REMUNERATION

Principle 7: The level and structure of remuneration of the Board and KMPs are appropriate and proportionate to the sustained performance and value creation of the company, taking into account the strategic objectives of the company.

## Provision 7.1

#### Remuneration of Executive Directors and KMP

The Group's remuneration policy is to provide compensation packages at market rates which reward successful performance and to attract, retain and motivate Directors and KMP. It also motivates the Directors to provide good stewardship of the company and KMP to successfully manage the Company for the long term. The remuneration packages take into account the performance of the Group, the individual Directors and individual KMP.

The remuneration structure of the Executive Director and KMP comprises both fixed and variable components. The variable component is linked to the Group/Company's performance as well as the performance of the individual personnel. Such performance-related remuneration is designed to align with the interests of shareholders and other stakeholders and promote long-term success of the Group.

Having reviewed and considered the variable components in the remuneration packages of the Executive Director and KMP, the RC is of the view that the remuneration packages of the Executive Director and KMP, which include a fixed component and a variable component linked to the Company's performance, is aligned to the interest of shareholders and are not excessive. The variable portion is linked to individual performance, and is dependent on the performance of the Group, as well as the contribution of the individual to the Group's performance.

The annual reviews of the compensation are carried out by the RC to ensure that the remuneration of the Executive Director/CEO, and KMP commensurate with their performance and that of the Company, giving due regard to the financial and commercial health and business needs of the Group. The performance of the Executive Director/CEO (together with other KMP) is reviewed periodically by the RC and the Board.

## Samko Timber Performance Share Plan

Samko Timber Performance Share Plan (the "Samko PSP") was approved by the shareholders at the extraordinary general meeting ("EGM") of the Company held on 27 April 2018.

The Samko PSP is a performance incentive share plan which forms an integral part of the Group's incentive compensation program. The Samko PSP aims to promote higher performance goals, and recognise and reward the contributions made by the eligible CEO and/or an Executive Director. The Samko PSP contemplates the contingent award of fully-paid shares after certain pre-determined benchmarks have been met.

The Samko PSP is administered by the administration committee comprising members of the NC and RC of the Company ("Administration Committee") in its absolute discretion, with such powers and duties as are conferred on it by the Board. The Administration Committee determines and approves the allocation of the share awards, the date of grant and the price thereof under the Samko PSP. Details of the Samko PSP were set out in the Company's Circular dated 12 April 2018.

Details of the Samko PSP are disclosed in the Directors' Statements on pages 70 to 74 and in the notes to the financial statement on pages 92 to 179.

#### Claw-back Provisions

The Company does not use contractual provisions to allow the Group to reclaim incentive components of remuneration from the CEO and KMP in exceptional circumstances of misstatement of financial results, or of misconduct resulting in financial loss to the Company. The CEO owes a fiduciary duty to the Company. The Company should be able to avail itself to remedies against the CEO in the event of such breach of fiduciary duties.

# Provision 7.2

#### Remuneration of Non-Executive Directors

The Board comprises of 6 (six) Non-Executive Directors. Directors' fees are set in accordance with a remuneration framework based on the level of responsibility and scope of work. The CEO does not receive any Directors' fee, whilst the Non-Executive Directors are paid Directors' fees in accordance with their level of contributions, taking into account factors such as efforts and time spent, as well as responsibilities and obligations of the Directors. The Independent Directors have not been over-compensated to the extent that their independence is compromised. Directors' fees are recommended by the Board for approval by the shareholders at the AGM of the Company. The Board has endorsed the remuneration framework.

For FY2022, the RC had met to review, determine, and recommend to the Board, the payment of Directors' fees for the financial year ending 31 December 2023, payable quarterly in arrears, which are subject to the shareholders' approval at the forthcoming AGM of the Company.

## Provision 7.3

## Comparative, Attractive, and Motivative Remuneration Package

The RC also considered, in consultation with the CEO, amongst other things, their responsibilities, skills, expertise and contributions to the Group's performance and whether the remuneration packages are competitive and sufficient to ensure that the Group is able to attract and retain and motivate Directors and KMP. The remuneration packages take into account the performance of the Group, the individual Directors and individual KMP.

The Company advocates a performance-based remuneration system for Executive Director and KMP that is flexible and responsive to the market, comprises primarily a basic salary component, an annual supplement equivalent to one month basic salary during each Muslim Hari Raya month and a variable component which is inclusive of bonuses and other benefits based on the Group's performance and the individual's performance such as management skills, process skills, people skills and business planning skills. This is designed to align remuneration with the interests of shareholders and link rewards to corporate and individual performance so as to promote the long-term sustainability of the Group.

# **DISCLOSURE ON REMUNERATION**

Principle 8: The company is transparent on its remuneration policies, level and mix of remuneration, the procedure for setting remuneration, and the relationships between remuneration, performance and value creation.

#### Provision 8.1

# Remuneration Criteria

The compensation packages for employees including the Executive Director/CEO and the KMP comprised a fixed component (base salary), a variable component (cash-based annual bonus) and benefits-in-kind,

where applicable, taking into account amongst other factors, the individual's performance, the performance of the Group and industry practices.

An annual review of the compensation is carried out by the RC to ensure that the remuneration of the Executive Director/CEO and KMP commensurate with their performance and that of the Company, giving due regard to the financial and commercial health and business needs of the Group. The performance of the Executive Director/CEO (together with other KMP) is reviewed periodically by the RC and the Board. In structuring the compensation framework, the RC also takes into account the risk policies of the Group, the need for the compensation to be symmetric with the risk outcomes and the time horizon of risks.

Notwithstanding that it is a variation from Provision 8.1 of the Code, the Company wishes to disclose the remuneration of the Executive Director in bands of \$\$250,000 for FY2022. The Company is of the view that the intent of Principle 8 was met, as the remuneration policies and the procedure for setting remuneration applicable to the Executive Director/CEO and the KMP are described above, and the level and mix of remuneration is disclosed in the table below.

#### Disclosure on Fees and Remuneration of Directors

A breakdown of the level and mix of the remuneration payable to each individual Director for FY2022 are set out below:

Name of Director	Salary <sup>(1)</sup> (%)	Bonus <sup>(1)</sup> and/or profit sharing (%)	Directors' fee (%)	Allowances and other benefits (%)	Total (%)
Present Director					
S\$1,000,000 to below S\$1,250,000 Riko Setyabudhy Handoko <sup>(2)</sup>	50.1	29.2	-	20.7	100%
Below S\$250,000					
Michael Joseph Sampoerna	-	-	100	-	100%
Eka Dharmajanto Kasih	-	-	100	-	100%
Ng Cher Yan	-	-	100	-	100%
Sim Idrus Munandar	-	-	100	-	100%
Ito Sumardi	-	-	100	-	100%
Hadi Daryanto	-	-	100	-	100%

## Note:

The aggregate remuneration paid to the Directors is set out on page 161 of this Annual Report.

## Disclosure on Remuneration of KMP

A breakdown of the ranges of gross remuneration paid in FY2022 to the Group's KMP (who are not Directors or the CEO) in the Company and in the Group's subsidiaries, excluding any associated companies are set out below:

<sup>(1)</sup> The salary and bonus amounts shown are inclusive of Singapore Central Provident Fund ("CPF") contributions.

<sup>(2)</sup> Mr Riko Setyabudhy Handoko is also the CEO of the Company.

Name of KMP	Salary <sup>(1)</sup> (%)	Allowances and other benefits (%)	Total (%)
S\$250,000 to below S\$500,000			
Edward Tombokan	71.3	28.7	100%
Rudiyanto Tan	71.7	28.3	100%
Johanes Ibrahim Tjendana	69.5	30.5	100%
Andrew Wardoyo	70.3	29.7	100%
Fredson Kotamena	71.0	29.0	100%
Below S\$250,000			
Hendry Susanto	71.3	28.7	100%
Arief Zakaria	75.4	24.6	100%
Alvin Puspowidjono	70.8	29.2	100%

#### Note:

The RC will review the remuneration of the Directors and KMP from time to time.

Save as disclosed above, the Code recommends that:

- (a) the Company should fully disclose the remuneration of each individual Director and the CEO on a named basis;
- (b) the Company should disclose the details of the remuneration of employees who are substantial shareholders of the Company, or are immediate family members of a Director, the CEO or a substantial shareholder, in incremental bands of S\$100,000; and
- (c) the Company should disclose in aggregate the total remuneration paid to at least the top five (5) KMP (who are not Directors or the CEO).

The total remuneration paid to the top eight (8) KMP is set out on page 161 of this Annual Report.

All Directors and KMP are remunerated on an earned basis and there were no termination, retirement and post-employment benefits granted during FY2022.

The Board supports and is aware of the need for transparency. However, after deliberation and debate, the Board is of the view that as the remuneration packages are confidential and sensitive in nature, full disclosure of the specific remuneration of each individual Director and the CEO is not in the best interest of the Company. *Inter alia*, the Board has taken into account the very sensitive nature of the matter, the relative size of the Group, the highly competitive business environment the Group operates in, the competitive pressures in the talent market and the irrevocable negative impact such disclosure may have on the Group and which would place the Group in a competitively disadvantageous position.

After taking into account the reasons for non-disclosure stated above, the Board is of the view that the current disclosure of the remuneration presented herein in this report is sufficient to provide shareholders information on the Group's remuneration policies, as well as the level and mix of remuneration. The Board has determined that there is sufficient transparency on the Company's remuneration policies, level and mix of remuneration, the procedure for setting remuneration and the relationships between remuneration, performance and value creation. Accordingly, the Board believes that the existing practices adopted by the

<sup>(1)</sup> The salary and bonus amounts shown are inclusive of Singapore CPF contributions.

Company are consistent with the intent of Principle 8 of the Code.

## Provision 8.2

# Disclosure on Remuneration of Employee related to Directors/CEO/Substantial Shareholders

There were no employees who are substantial shareholders of the Company, or are immediate family members of a Director, the CEO or a substantial shareholder of the Company, and whose remuneration exceeded \$\$100,000 during FY2022.

#### Provision 8.3

## Details of Employee Share Scheme

No share awards under Samko PSP was granted in FY2022.

No remuneration or compensation was paid or is to be paid in the form of share options, since the Company does not currently have any plan to implement share option.

# (III) ACCOUNTABILITY AND AUDIT

## RISK MANAGEMENT AND INTERNAL CONTROLS

Principle 9: The Board is responsible for the governance of risk and ensures that Management maintains a sound system of risk management and internal controls, to safeguard the interests of the company and its shareholders.

#### Provision 9.1

#### Nature and Extent of Risks

The Board is responsible for the governance of risk and sets the direction for the Group in the way risks are managed in the Group's businesses. The Board believes in the importance of maintaining a sound system of internal controls, including financial, operational, compliance and information technology controls, and risk management systems to safeguard the interests of the shareholders and the Group's assets. To achieve this, internal reviews are constantly being undertaken to ensure that the system of internal controls maintained by the Group is sufficient to provide reasonable assurance that the Group's assets are safeguarded against loss from unauthorised use or disposition, transactions are properly authorised and proper financial records are being maintained.

## **Board Risk Committee**

The Board had established a BRC to assist the Board to ensure that the Group maintains a robust and effective system of internal controls and to evaluate the adequacy of the Group's internal controls that address the Group's financial, operational, compliance and information technology controls, and risk management systems.

The BRC comprises the following six (6) members, four (4) of whom, including the BRC Chairman, are Non-Executive and Independent Directors:

Sim Idrus Munandar Chairman Eka Dharmajanto Kasih Member Riko Setyabudhy Handoko Member Ng Cher Yan Member

Ito Sumardi Member Hadi Daryanto Member

The responsibilities and principal functions of the BRC, as set out in its Terms of Reference, include:

- (a) oversee and review the adequacy and effectiveness of the Company's risk management function;
- (b) overseeing Management in establishing the risk management framework of the Company;
- (c) regularly review the risk management framework; and
- (d) undertake and perform other responsibilities and reporting of the Company.

The BRC met two (2) times during FY2022 to review the enterprise risk management which focused on the operational, financial, compliance and information technology aspects of the Group. The Chairman of the BRC had reported the findings and recommendations to the Board during the Board meetings.

The BRC has reviewed the Group's financial controls and risk management policies and processes and based on its assessment and reports of the external auditors and internal auditors, the BRC is assured that adequate and effective internal controls are in place.

As for the operational and compliance controls, the Group has periodically reviewed these control areas through the various heads of department and has continuously made improvements with the assistance of the in-house internal audit team.

#### Provision 9.2

# Assurance from the CEO, Chief Financial Officer ("CFO") and KMPs

The Board and the AC has reviewed, with the assistance of the internal and external auditors, the adequacy and effectiveness of the Group's internal controls, including financial, operational, compliance and information technology controls, and risk management systems annually. The assessment considered issues dealt with in reports reviewed by the Board during FY2022 together with any additional information necessary to ensure that the Board has considered all significant aspects of risks and internal controls for the Group for FY2022.

The Board has received written assurance from the CEO and CFO that, as at 31 December 2022, the Group's financial records have been properly maintained and the financial statements give a true and fair view of the Group's operations and finances.

The Board has also received written assurance from the CEO and the representative of KMPs that the system of internal controls (including financial, operational, compliance and information technology controls) and risk management systems in place were adequate and effective as at 31 December 2022 to address the risks that the Group considers relevant and material to its business operations.

Based on the internal controls maintained by the Group, work performed by the internal audit team and the BRC during the financial year under review, as well as the statutory audit by the external auditors, and the reviews performed by Management, the Board, with the concurrence of the AC, is of the opinion that the system of internal controls in place by the Group, is adequate and effective to address all material aspects of the financial, operational, compliance and information technology controls, and the risk management systems, are adequate and effective to meet the needs of the Group for the type and volume of businesses conducted in the current business environment.

The system of internal controls and risk management established by the Group provides reasonable, but not absolute, assurance that the Group will not be adversely affected by any event that can be reasonably

foreseen as the Group strives to achieve its' business objectives. However, the Board also notes that no system of internal controls and risk management can provide absolute assurance in this regard, or absolute assurance against the occurrence of material errors, poor judgment in decision-making, human error, losses, fraud or other irregularities.

Information in relation to the Group's risk management objectives and policies is disclosed in the notes to the financial statement on pages 161 to 170.

# **AUDIT COMMITTEE**

Principle 10: The Board has an Audit Committee which discharges its duties objectively.

## Provision 10.1

#### Roles and Duties of Audit Committee

The Board established the AC with written Terms of Reference which clearly set out its authority and duties, and report to the Board directly.

The responsibilities and principal functions of the AC, as set out in its Terms of Reference, include:

- (a) review the financial reporting issues and judgements so as to ensure the integrity of financial statements, and of announcements on the Company's financial performance and recommend changes;
- (b) oversee and review the adequacy and effectiveness of the Company's risk management function;
- (c) overseeing Management in establishing the risk management framework of the Company;
- (d) review and report to the Board at least annually on the adequacy and effectiveness of the Company's risk management and internal controls;
- (e) review the adequacy, effectiveness, independence, scope and results of the Company's internal audit function;
- (f) review the scope and results of the external audit, and the independence and objectivity of the external auditors:
- (g) recommend to the Board the appointment, reappointment and removal of the external auditors, and its remuneration and terms of engagement;
- (h) ensure that the Company complies with the requisite laws and regulation;
- (i) ensure that the Company has programmes and policies in place to identify and prevent fraud;
- (j) oversee the establishment and operation of the whistleblowing process in the Company;
- (k) review all IPT and related party transactions; and
- (I) undertake such other functions and duties as may be required by the Board under the Code, statute or Listing Manual of the SGX-ST (where applicable).

Apart from the duties listed above, the AC will:

- (a) Commission and review the findings of internal investigations into any matters where there is any suspected fraud or irregularity, or failure of internal controls or infringement of any Singapore law, rule or regulation which has or is likely to have a material impact on the Company's operating results and/or financial position; and
- (b) Ensure that the appropriate follow-up actions are taken.

#### External Audit Function

The AC reviews the scope and results of the audit carried out by the external auditors, the cost effectiveness of the audit and the independence and objectively of the external auditors. It always seeks to balance the maintenance of objectivity of the external auditors and their ability to provide value-for-money professional services.

Messrs Moore Stephens LLP ("**MS**") was re-appointed as the external auditors at the last AGM held on 29 April 2022 until the conclusion of the forthcoming AGM of the Company. The aggregate amount of audit fees paid to MS in FY2022 was S\$154,050. There were no non-audit fees paid to MS in FY2022.

The AC recommends to the Board the appointment, re-appointment and removal of external auditors, and approves the remuneration and terms of engagement of the external auditors. The re-appointment of the external auditors is always subject to shareholders' approval at the AGM of the Company.

In reviewing the nomination of MS for re-appointment for the financial year ending 31 December 2023, the AC has considered the adequacy of the resources, experience of their audit engagement partner and competence of audit team assigned to the Group's audit, given the size and complexity of the Group. The AC has also taken into account the Audit Quality Indicators relating to MS firm level and on the audit engagement level. Consideration was also given to the experience of the engagement partner and key team members in handling the audit. The Board also considered the audit team's ability to work in a cooperative manner with Management whilst maintaining integrity and objectivity and to deliver their services professionally and within agreed timelines.

MS has confirmed that they are a Public Accounting Firm registered with Accounting and Corporate Regulatory Authority and provided a confirmation of their independence to the AC.

On the basis of the above, the AC and the Board are satisfied with the standard and quality of work performed by MS and that the appointment of external auditors is in compliance with the requirements of Rule 712 of the Listing Manual of the SGX-ST. Accordingly, the AC has recommended the re-appointment of MS as external auditors for the ensuing year be tabled for shareholders' approval at the forthcoming AGM of the Company.

In accordance with the requirements of Rule 715 of the Listing Manual of the SGX-ST, the AC and the Board, having reviewed the appointment of different auditors for the Company's subsidiaries, are satisfied that these appointments would not compromise the standard and effectiveness of the audit of the Group.

# Whistle Blowing Policy

The Company has adopted a Whistle-Blowing Policy which provides well-defined and accessible channels in the Group through which employees and others may raise concerns about possible improprieties in matters of financial reporting or other matters which they become aware and to ensure that:

(i) independent investigations are carried out in an appropriate and timely manner;

- (ii) appropriate action is taken to correct the weakness in internal controls and policies which allowed the perpetration of fraud and/or misconduct and to prevent a recurrence; and
- (iii) administrative, disciplinary, civil and/or criminal actions that are initiated following the completion of investigations are appropriate, balance and fair, while providing reassurance that employees and others will be protected from reprisals or victimisation for whistle-blowing in good faith and without malice.

The Group also extended the Whistle-Blowing Policy to members of the public as well by means of the Company's corporate website where employees of the Group and external parties may make a report to the Chairman of the AC via email to raise their potential concerns under the Whistle-Blowing Policy. The objective for such arrangements is to ensure independent investigation of matters raised and to allow appropriate actions to be taken. All such investigations are undertaken by an appointed manager, if appropriate, who reports directly to the Chairman of the AC.

The Group will treat all information received confidentially and protect the identity and the interest of all whistleblowers, and the whistleblower will not be subject to detrimental or unfair treatment. The Whistle-Blowing Policy and procedures are reviewed by the AC from time to time to ensure they remain relevant. The AC reports to the Board on such matters at the Board meetings. Should the AC receive reports relating to serious offences and/or criminal activities in the Group, the AC and the Board have access to the appropriate external advice where necessary. Where appropriate or required, a report shall be made to the relevant government authorities for further investigation or action.

The AC did not receive any reports of whistle-blowing incidents during FY2022 and up to the date of this report.

## Provisions 10.2 and 10.3

## **Audit Committee Composition**

The AC comprises the following three (3) members, all of whom, including the AC Chairman, are Non-Executive and Independent Directors:

Ng Cher Yan Chairman Sim Idrus Munandar Member Hadi Daryanto Member

The Board is of the opinion that the AC members are appropriately qualified to discharge their responsibilities. Two (2) of the members, Mr Ng Cher Yan and Mr Sim Idrus Munandar, have accounting or related financial management background, while Mr Hadi Daryanto's expertise are in forestry plantation and forestry industry. All AC members have many years of experience in accounting and/or finance related expertise and experience.

As the Lead Independent Director and the AC Chairman, Mr Ng Cher Yan's scope of works also include leading the AC in its' role in reviewing IPT undertaken by the Group and being available to shareholders where they have concerns which have been raised through the normal channels of the Chairman or the CFO and Head of Finance and Accounting but have not been resolved or for which such contact is inappropriate. The AC members take measures to keep abreast of changes of accounting standards and issues which have a direct impact on financial statements through attending training and seminars as well as receiving updates from the Group's external auditors.

None of the AC members is a former partner or Director of the Company's existing auditing firm or auditing corporation within a period of two (2) years commencing on the date of his ceasing to be partner of the auditing firm or a Director of the auditing corporation; and in any case, a person has any financial interest in the auditing firm or auditing corporation.

#### Provision 10.4

#### Internal Audit Function

The Board recognises the importance of maintaining a sound system of risk management and internal controls to safeguard the shareholders' investments and the Group's assets. The AC has been assigned to oversee and ensure that such a system has been appropriately implemented and monitored.

The Company has an in-house internal audit team to review the effectiveness of the Group's internal controls, including the adequacy of the Group's internal financial, operational, compliance and information technology controls. Internal audit findings, recommendations and actions taken by Management on the recommendations were reported to the AC. The in-house internal audit team is independent and carries out its activities in accordance with the Standards for the Professional Practice of Internal Auditing.

The in-house internal audit team primary line of reporting is to the AC Chairman and the AC will continue on an annual basis:

- 1. To review the adequacy of the Group's internal controls;
- 2. To review the adequacy of the internal audit function, its activities and organizational structure to ensure that no unjustified restrictions or limitations are imposed;
- 3. To review and approve the annual internal audit plan to ensure that there is sufficient coverage of the Group' activities; and
- 4. To oversee the implementation of the internal audit plan and ensure that Management provides the necessary co-operation to enable the in-house internal audit team to perform its functions and duties. All improvements to controls recommended by the in-house internal audit team and accepted by the AC will be monitored for implementation.

The AC is satisfied that the in-house internal audit team or Head of Internal Audit is a qualified and experienced personnel. The in-house internal audit team comprises five (5) employees including the Head of Internal Audit who possess the relevant qualifications and experience. The internal audit function has unfettered access to all Company's documents, records, properties, including the AC.

The in-house internal audit team plans its internal audit schedules in consultation with, but independent of, Management. The audit plan is submitted to the AC for approval prior to the commencement of the internal audit work.

The AC reviews the activities of the in-house internal audit team on a regular basis, including overseeing and monitoring the implementation of the improvements required on internal control weaknesses identified. The AC reviews the adequacy and effectiveness of the internal audit functions on an annual basis and is satisfied with its adequacy and effectiveness.

## Access Information by Internal Audit Function

The AC is authorised by the Board to investigate any matters within its Terms of Reference. It has unrestricted access to information pertaining to the Group, to both internal and external auditors, and to all employees of the Group. Reasonable resources have been made available to the AC to enable it to discharge its duties properly.

#### Provision 10.5

# Meeting Auditors without the Management

The AC met at least two (2) times to review the audit plan/report, the audit findings, the reports on IPT, the reports on internal audit activities for the year (including updates on the findings in relation thereto) and the announcements of the half year and full-year results before being approved by the Board for release to the SGX-ST.

The AC met with the external auditors and Head of Internal Audit, without the presence of the Company's Management at least once year. The AC had reviewed the independence of the external auditors and is satisfied that the nature and extent of the non-audit services provided by the external auditors will not prejudice the objectivity and independence of the external auditors.

#### **Audit Committee Activities**

In FY2022, the AC had, among others, carried out the following activities:

- (a) reviewed the half year and full year financial statements announcements of the Group, and recommended to the Board for approval and release to the SGX-ST via SGXNet;
- (b) reviewed the adequacy and effectiveness of the Group's internal controls, including financial, operational, compliance and information technology controls, and risk management systems;
- (c) reviewed IPT of the Group;
- (d) reviewed and approved the annual audit plan of the external auditors;
- (e) reviewed and approved the internal audit plan of the internal auditors, having considered the scope of the internal audit procedures;
- (f) reviewed the effectiveness of the Group's internal audit function;
- (g) reviewed the audit findings of the internal auditors and Management's responses to those findings;
- (h) reviewed the independence of the external auditors;
- (i) reviewed the annual re-appointment of the external auditors and determined their remuneration, and made a recommendation for the Board's approval; and
- (j) met with the external auditors and Head of Internal Audit once without the presence of Management.

In the review of the financial statements, the AC has discussed with Management the accounting principles that were applied and their judgment of items that might affect the integrity of the financial statements. The significant matter impacting the financial statements was discussed with Management and the external auditors, and was reviewed by the AC, as further described in Page of this 75 Annual Report.

## (IV) SHAREHOLDER RIGHTS AND ENGAGEMENT

## SHAREHOLDER RIGHTS AND CONDUCT OF GENERAL MEETINGS

Principle 11: The company treats all shareholders fairly and equitably in order to enable them to exercise shareholders' rights and have the opportunity to communicate their views on matters affecting the company. The company gives shareholders a balanced and understandable assessment of its performance, position and prospects.

The Company treats all shareholders fairly and equitably in order to enable them to exercise shareholders' rights and have the opportunity to communicate their views on matters affecting the Company. The Company gives shareholders a balanced and understandable assessment of its performance, position and prospects.

In light of the unprecedented situation due to the Coronavirus pandemic ("COVID-19") and to support the health and well-being of the shareholders, employees and communities, the AGMs of the Company held in 2020, 2021 and 2022 were held in a virtual-only meeting format via "live" audio-visual webcast or "live" audio-only stream as set out in the COVID-19 (Temporary Measures) Act 2020 passed on 7 April 2020 and COVID-19 (Temporary Measures) (Alternative Arrangements for Meetings for Companies, Variable Capital Companies, Business Trusts, Unit Trusts and Debenture Holders) (Amendment) Order 2020 passed on 13 April 2020.

The forthcoming AGM to be held in respect of FY2022 will be convened and held by way of electronic means with real-time electronic voting and real-time electronic communication pursuant to the directive issued by Singapore Exchange Regulation Pte Ltd on 23 May 2022. Shareholders will be allowed to participate by

- (a) attendance at the AGM via electronic means (including arrangements by which the AGM can be electronically accessed via "live" audio-visual webcast or "live" audio-only stream);
- (b) submission of questions in advance of the AGM and addressing of substantial and relevant questions in advance of the AGM in relation to any resolutions set out in this Notice of AGM;
- (c) submission of text-based questions "live" at the AGM by clicking the "Ask a Question" feature and then clicking "Type Your Question" to input their queries in the questions text box; and
- (d) "live" voting or appointing proxy(ies) or the Chairman of the AGM as proxy to attend and vote on their behalf of the AGM.

In addition, the Company is not required to distribute physical copies of the Annual Report for FY2022, the notice of the forthcoming AGM and related meeting documents. Such documents are available for download from the Company's corporate website and the SGX-ST's website.

Further details about the arrangements for participation in the forthcoming AGM are set out and explained in the Notice of AGM and related announcements, copies of which can be downloaded from the Company's corporate website or the SGX-ST's website.

## Provision 11.1

## Shareholders' Participation in General Meetings

The Company is open to meetings with investors and analysts, and in conducting such meetings, the Company is mindful of the need to ensure timely, accurate, fair and transparent disclosure of information.

All general meetings are conducted physically and all registered shareholders attending such meetings are entitled to vote in accordance with established voting rules and procedures which are explained during the general meetings. Rules governing general meetings are also explained during the general meetings.

Shareholders are informed of shareholders' meetings through notices contained in annual reports or circulars sent to all shareholders. Copies of the annual report, the circular and the notices of the AGM and/or EGM, where applicable, are sent to every shareholder of the Company. The notices of the general meetings are also published in a major local newspaper and announced via SGXNet and made available on the Company's corporate website at https://www.sampoernakayoe.co.id.

In order to provide ample time for the shareholders to review, the notice of AGM, together with the annual report, is distributed to all shareholders fourteen (14) days before the scheduled AGM date. Shareholders are encouraged to attend the general meetings to ensure a high level of participation and accountability.

The Company allows any shareholder (who is not a relevant intermediary), who is unable to attend the general meetings in person, to appoint not more than two (2) proxies to attend and vote in his or her place at the general meetings via proxy forms submitted in advance (i.e. not less than forty-eight (48) hours before the time appointed for holding the general meeting). The proxy form is sent with the notice of general meetings to all shareholders.

On 3 January 2016, the legislation was amended, among other things to allow certain members, defined as "relevant intermediary" to attend and participate in general meetings without being constrained by the two-proxy requirements. Relevant intermediary includes corporations holding licenses in providing nominee and custodial services and Central Provident Fund Board which purchases shares on behalf of the Central Provident Fund investors. A proxy need not be a member of the Company.

The Company strongly encourages shareholder participation during the AGMs and/or EGMs, if any. Shareholders are able to proactively engage the Board and Management on the Group's business activities, financial performance and other business-related matters. Shareholders are invited to put forth any questions they may have on the motions to be debated and decided upon.

## Provision 11.2

## Conduct of Resolutions and Voting

In support of greater transparency of the voting process and to enhance shareholders' participation, the Company puts all resolutions proposed at the general meetings to vote by poll since 2016.

Each distinct issue requiring shareholders' approval is proposed as a separate resolution at the general meetings. In addition, shareholders' participation is encouraged at the general meetings to ensure a high level of accountability and to be informed of the Group's strategy and goals.

Shareholders who are present in person or represented by proxies will be entitled to one vote for each share held. A scrutineer is appointed to count and validate the votes cast at the general meetings. The total number of votes cast for and against each resolution and the respective percentage are announced and released to the SGX-ST via SGXNet.

Resolutions are passed through a process of voting by poll and shareholders are entitled to vote in accordance with established voting rules and procedures. Shareholders are informed of the voting procedures prior to the commencement of voting by poll. The poll results in favour and against for each resolution put forth are presented during the AGMs and/or EGMs.

#### Provision 11.3

#### Interaction with Shareholders

At general meetings, shareholders are given the opportunity to raise questions to the Directors and Management relating to the Company's business or performance. Management, as well as the respective

Chairmen of the Board, AC, NC, RC and BRC will be present to assist the Directors in addressing all comments or queries raised by shareholders at such general meetings. The external auditors will also be present at the AGM to address shareholders' queries on the conduct of the audit and the preparation and content of the auditor's report.

## Provision 11.4

# Absentia Voting

Voting in absentia, which is currently not permitted, may only be possible following careful study to ensure that the integrity of information and authentication of the identity of shareholders through the web are not compromised, and legislative changes are effected to recognise remote voting.

The Company has decided, for the time being, not to implement voting in absentia through mail, electronic mail or fax until security, integrity and other pertinent issues are satisfactorily resolved.

## Provision 11.5

## Minutes of General Meetings

The proceeding of each of the general meetings will be properly recorded, including substantial or relevant comments or queries from Shareholders relating to the agenda of the general meetings and responses from the Board and Management. All minutes of the general meetings will be available on the Company's corporate website and SGXNet within one (1) month from the general meetings.

#### Provision 11.6

## **Dividend Policy**

The Company does not have a formal dividend policy. Any future dividends that the Directors may recommend or declare in respect of any particular financial year or period will depend on the Group's earnings, financial position, results or operations, capital needs, plans for expansion, and other factors as the Board may deem appropriate.

The Board has not declared or recommended dividends for FY2022, as the Directors are of the view that it can be better use the cash for working capital to support the business operation of the Group at this juncture.

## **ENGAGEMENT WITH SHAREHOLDERS**

Principle 12: The company communicates regularly with its shareholders and facilitates the participation of shareholders during general meetings and other dialogues to allow shareholders to communicate their views on various matters affecting the company.

## Provision 12.1

## Communication with Shareholders

The AGM is the principal forum for dialogue with shareholders. The Company recognises the value of feedback from shareholders. During the general meetings, shareholders are given ample time and opportunities to air their views and concerns. All the Directors will endeavour to attend the AGMs and EGMs, and shareholders will be given the chance to share their thoughts and ideas or ask questions relating to the resolutions to be passed or on other corporate and business issues.

The Company believes in regular, effective and fair communication with its shareholders and is committed to hearing shareholders' views and addressing their concerns where possible. The Company's officers

promptly communicate with its shareholders and analysts whenever appropriate and attend to their queries or concerns. The Company's officers also manage the dissemination of corporate information to the media, public, institutional investors and public shareholders, and act as a liaison point for such entities and parties.

The Company believes in maintaining regular dialogue with shareholders and it encourages shareholders' participation at general meetings and analyst briefings which also act as a platform to solicit and understand the views of shareholders and to address shareholders' concerns.

# Provisions 12.2 and 12.3

#### Investor Relations Practices

The Company does not have an Investor Relations Policy in place. However, the Board's policy is that all Shareholders should be informed simultaneously in an accurate and comprehensive manner regarding all material developments that impact the Group via SGXNet on an immediate basis, in line with the Group's disclosure obligations pursuant to the Listing Manual of the SGX-ST and the Companies Act. There is no dedicated investor relations team in place as the Board was of the view that the current communication channels are sufficient and cost-effective.

The Company will assess the need to have such a policy as and when there is a substantial increase in such correspondence.

#### Disclosures of Information

The Group is committed to providing shareholders with adequate, timely and sufficient information pertaining to changes and challenges in the Group's business which could have a material impact on the share price or value.

The Board understands its responsibility and provides to the shareholders on a timely basis a balanced and understandable assessment of the Group's performance, position and prospects when presenting interim and other price sensitive public reports, and reports to regulators (if required). The Board also ensures full disclosure of material information to shareholders in compliance with statutory requirements and the Listing Rules, including the release of the Group's half year and full year financial statements results announcements. Strong emphasis is placed on removing technical jargon and using simple language for clarity. Where there is inadvertent disclosure made to a selected group, the Company will make the same disclosure publicly as soon as practicable.

In line with the continuous disclosure obligations of the Company, under the Listing Manual of the SGX-ST and the Companies Act, the Board has established a policy to inform shareholders promptly of all major developments that may impact materially on the Company and/or the Group.

Communication to Shareholders is normally made through:

- (a) annual reports that are prepared and issued to all Shareholders;
- (b) annual and half year financial statements announcements containing a summary of the financial information and affairs of the Group for the period;
- (c) notices and explanatory memoranda for general meetings;
- (d) disclosures to the SGX-ST via SGXNet; and
- (e) press/media releases.

The Board recognises that it is accountable to shareholders for the Group's performance. The Board believes in transparency and strives towards timeliness in the dissemination of material information to the Company's shareholders and the public on a timely and non-selective basis. Pertinent information will be disclosed to shareholders through the SGXNet and press releases (if any) in a fair and equitable manner.

The Company does not practice selective disclosure of material information. The Group makes all necessary disclosures to the public via SGXNet. The Group values dialogue with its shareholders and believes in regular, effective and fair communication with its shareholders and is committed to hearing shareholders' views and addressing their concerns where possible.

All material information relating to the Group's and Company's performance and developments are disclosed in a timely, accurate and comprehensive manner through SGXNet. The Company's corporate website also contains salient information relating to the Group, including details about its current property development project as well as the contact details for stakeholders to contact the Group's corporate headquarters in Singapore. The Company does not practice selective disclosure of material information.

## (V) MANAGING STAKEHOLDERS RELATIONSHIPS

# Engagement with Stakeholders

Principle 13: The Board adopts an inclusive approach by considering and balancing the needs and interests of material stakeholders, as part of its overall responsibility to ensure that the best interests of the company are served.

## Provision 13.1

## Stakeholders' Engagement

The Company and the Group has regularly engaged its stakeholders through various medium and channels to ensure that the business interests are aligned with those of the stakeholders, to understand and address the concerns so as to improve services and products' standards, as well as to sustain business operations for long-term growth.

The stakeholders have been identified as those who are impacted by the Group's business and operations and those who are similarly are able to impact the Group's business and operations. Six (6) stakeholders' groups have been identified through an assessment of their significance to the business operations. They are namely, employees, investors/shareholders, customers and consumers, local communities, suppliers and service providers, and government and regulators.

## Provision 13.2

# Strategy and Key Areas of Focus

The Company and the Group have undertaken a process to determine the economic, environmental, social and governance issues, which important to these stakeholders. These issues form the materiality matrix upon which targets, performance and progress are reviewed and endorsed by the Board annually.

# Sustainability Reporting

The Board believes that it is integral for the Group's success to have long-term growth and development in a sustainable manner and considers sustainability issues as part of its strategic formulation.

The Company upholds high standards of responsible, sustainable and socially aware business practices and is committed to incorporating sustainability in its corporate culture and improving the economic,

# CORPORATE GOVERNANCE STATEMENT

environmental and social wellbeing of our stakeholders. The Company balances economic viability with sustainability and social progress for future generations. The Company is also cognisant of the challenges caused by the COVID-19 pandemic and remain committed to ensuring the safety of its guests and employees.

Detailed approach to the stakeholder engagement and materiality assessment (including commitments, key areas of focus and activities) will be disclosed in the 2022 Sustainability Report, which will be issued by 28 April 2023 and will also be published on the Company's corporate website and made available on the SGXNet.

## Provision 13.3

# Corporate Website

To promote regular, effective and fair communication with Shareholders, the Company maintains a corporate website at <a href="https://www.sampoernakayoe.co.id">https://www.sampoernakayoe.co.id</a> through which Shareholders are able to access up-to-date information on the Group. The corporate website provides annual reports, financial information, stock information, profiles of the Group, and contact details of the investor relations of the Group.

# (VI) DEALINGS IN SECURITIES

The Company has adopted an internal Code of Best Practices on dealings in the securities to provide guidance to the officers, including Directors, of both the Company and its subsidiaries with regard to dealings in the Company's securities.

The Code of Best Practices prohibits the officers of the Group from dealing in the Company's securities during the period commencing one (1) month before the announcement of the Company's half-year and full-year financial results and ending on the date of announcement of such results on the SGX-ST, or when they are in possession of the unpublished price sensitive information of the Group. Notifications of the 'closed window' periods are sent to all officers concerned.

The Directors are also required to notify the Company of any dealings in the Company's securities within two (2) days of the transaction and to submit an annual confirmation on their compliance with the Code of Best Practices.

In addition, the Directors and Officers of the Group are discouraged from dealing in the Company's securities on short-term considerations.

# (VII) INTERESTED PERSON TRANSACTIONS

The Company has established internal control procedures to ensure the transactions with interested persons are properly reviewed and approved by the AC and conducted at arm's length basis, on normal commercial terms and will not be prejudicial to the interests of the Company and its minority shareholders.

The aggregate value of all transactions with interested persons (as defined in Chapter 9 of the Listing Manual of the SGX-ST) for FY2022 are set out below:

# CORPORATE GOVERNANCE STATEMENT

Name of interested person	Nature of relationship	Aggregate value of all interested person transactions during the financial period under review (excluding transactions less than \$100,000 and transactions conducted under shareholders' mandate pursuant to Rule 920)	Aggregate value of all interested person transactions conducted during the financial period under review under shareholders' mandate pursuant to Rule 920 (excluding transactions less than \$100,000)
		Rp'million	Rp'million
PT Sampoerna Land - Office rental	Mr Michael Joseph Sampoerna, a Director of the Company, together with his immediate family, holds more than 30% of the	7,163	-
PT Bank Sahabat Sampoerna - Finance expense shareholding interests (direct and indirect)		7,107	-

# (VIII) MATERIAL CONTRACTS

Save as disclosed in the above IPT section, the service agreement between the CEO and Executive Director and the Company, and the financial statements, there were no other material contracts of the Company or any of its subsidiaries, involving the interests of the CEO, Directors or controlling shareholders subsisting at the end of FY2022 or have been entered into since the end of the previous financial year.

#### AND ITS SUBSIDIARY COMPANIES

#### **DIRECTORS' STATEMENT**

#### FOR THE FINANCIAL YEAR ENDED 31 DECEMBER 2022

The directors present their statement to the members of Samko Timber Limited (the "Company") together with the audited consolidated financial statements of the Company and its subsidiaries (collectively, the "Group") for the financial year ended 31 December 2022 and the statement of financial position of the Company as at 31 December 2022.

In the opinion of the directors,

- (a) the consolidated financial statements of the Group and the statement of financial position of the Company are drawn up so as to give a true and fair view of the consolidated financial position of the Group and the financial position of the Company as at 31 December 2022 and of the consolidated financial performance, consolidated changes in equity and consolidated cash flows of the Group for the year then ended; and
- (b) at the date of this statement, the financial statements have been prepared on a going concern basis after taking into consideration the availability of bank facilities which will enable the Group and the Company to pay their debts as and when they fall due, and that the Group will continue to improve its operating performance and generate sufficient cash flows from its operations to meet its working requirements, as disclosed in Note 3(b) to the financial statements.

#### 1 Directors

The directors of the Company in office at the date of this statement are:

Eka Dharmajanto Kasih
Riko Setyabudhy Handoko
Michael Joseph Sampoerna
Ng Cher Yan
Sim Idrus Munandar
Ito Sumardi
Hadi Daryanto

Non-Independent and Non-Executive Officer
Non-Independent and Non-Executive Director
Lead Independent Director and Non-Executive Director

# 2 Arrangements to Enable Directors to Acquire Shares or Debentures

Neither at the end of nor at any time during the financial year was the Company a party to any arrangement whose objects are, or one of whose objects is, to enable the directors of the Company to acquire benefits by means of the acquisition of shares in, or debentures of, the Company or any other body corporate, except as disclosed in Note 3 and Note 4 of this statement.

#### AND ITS SUBSIDIARY COMPANIES

#### **DIRECTORS' STATEMENT**

#### FOR THE FINANCIAL YEAR ENDED 31 DECEMBER 2022

#### 3 Directors' Interests in Shares or Debentures

According to the register of directors' shareholdings kept by the Company under section 164 of the Singapore Companies Act 1967 (the "Act"), the directors of the Company who held office at the end of the financial year had no interests in the shares or debentures of the Company and related corporations except as stated below.

	<u>Direct i</u>	nterest	Deemed interest		
Name of directors	At the beginning of year	At the end of year	At the beginning of year	At the end of year	
<b>The Company</b> Number of ordinary shares Riko Setyabudhy Handoko	25,589,458	38,056,990	-	-	

There was no change in any of the above-mentioned interests between the end of the financial year and 21 January 2023.

Except as disclosed above, no directors who held office at the end of the financial year had interests in shares or debentures of the Company and related corporations, either at the beginning of the financial year or at the end of the financial year.

#### 4 Samko Timber Performance Share Plan

Samko Timber Performance Share Plan (the "Samko PSP") of the Company was approved by the shareholders of the Company at the Extraordinary General Meeting held on 27 April 2018. The duration of the Samko PSP is 10 years commencing from 27 April 2018.

The Samko PSP is a performance incentive share plan which forms an integral part of the Group's incentive compensation program. The Samko PSP aims to promote higher performance goals, and recognise and reward the contributions made by the eligible Chief Executive Officer and/or Executive Directors (including any Executive Director(s) to be appointed). Non-Executive Directors (including Independent Directors), and Controlling Shareholders and their Associates are not eligible to participate in the Samko PSP. The Samko PSP contemplates the contingent award of fully-paid shares after certain pre-determined benchmarks have been met. The Samko PSP is administered by the administration committee comprising members of the Nomination Committee and Remuneration Committee of the Company ("Administration Committee") in its absolute discretion, with such powers and duties as are conferred on it by the Board of Directors of the Company. The Administration Committee determines and approves the allocation of the share awards, the date of grant and the price thereof under the Samko PSP. Full details of the Samko PSP were set out in the Company's Circular dated 12 April 2018.

#### AND ITS SUBSIDIARY COMPANIES

#### **DIRECTORS' STATEMENT**

#### FOR THE FINANCIAL YEAR ENDED 31 DECEMBER 2022

## 4 Samko Timber Performance Share Plan (cont'd)

On 29 August 2018, the Company had granted 21,653,058 of share awards ("2018 Awards") under the Samko PSP to Riko Setyabudhy Handoko, Executive Director and Chief Executive Officer of the Company (the "CEO") for his performance from 2016 to 2018, subject to certain vesting periods. On 13 September 2019, the Company had granted an additional 12,467,532 of share awards ("2019 Awards") under the Samko PSP to the CEO for his performance in 2019, subject to a vesting period.

No share awards were granted during the current financial year.

Performance share awards granted and released during the financial year, and share awards outstanding as at the end of the financial year, are as follows:

	At the		Share	
	beginning	Share	awards	At the
Name of director	<u>of year</u>	awards granted	<u>released</u>	end of year
The Company				
<u>2019 Awards</u>				
Riko Setyabudhy Handoko	12,467,532	-	(12,467,532)	

Further details of the Samko PSP are disclosed in Note 31(a) to the financial statements.

# 5 Share Options

Except as disclosed in Note 4 of this statement,

## **Options Granted**

During the financial year, there were no share options granted to subscribe for unissued shares of the Company or any corporation in the Group.

# Options Exercised

During the financial year, there were no shares issued by virtue of the exercise of options to take up unissued shares of the Company or any corporation in the Group.

#### **Options Outstanding**

At the end of the financial year, there were no unissued shares of the Company or any corporation in the Group under option.

#### AND ITS SUBSIDIARY COMPANIES

#### **DIRECTORS' STATEMENT**

#### FOR THE FINANCIAL YEAR ENDED 31 DECEMBER 2022

#### 6 Audit Committee

The Audit Committee ("AC") comprises the following independent directors at the date of this statement:

Ng Cher Yan (Chairman) Sim Idrus Munandar Hadi Daryanto

The AC carried out its functions in accordance with Section 201B(5) of the Singapore Companies Act 1967, the Singapore Exchange Securities Trading Limited ("SGX-ST") Listing Manual and the Code of Corporate Governance and assists the Board of Directors (the "Board") of the Company in the execution of its corporate governance responsibilities within its established terms of reference.

The duties of the AC, amongst other things, include:

- (a) review the audit plans of the internal and external auditors of the Company, and review the internal auditors' evaluation of the adequacy of the Group's/Company's system of internal accounting controls and the assistance given by the Group's/Company's management to the external and internal auditors;
- (b) review the half yearly announcement of financial statements and annual financial statements and the auditor's report on the annual consolidated financial statements of the Company and its subsidiaries before their submission to the Board;
- (c) review the effectiveness of the Group's/Company's material internal controls, including financial, operational, compliance and information technology controls and risk management via reviews carried out by the internal auditors;
- (d) meet with the external and internal auditors, other committees, and management in separate executive sessions to discuss any matters that these groups believe should be discussed privately with the AC;
- (e) review legal and regulatory matters that may have a material impact on the financial statements, related compliance policies and programs and any reports received from regulators;
- (f) review the cost effectiveness and the independence and objectivity of the external auditors, and the nature and extent of non-audit services provided by the external auditors;
- (g) recommend to the Board the external auditors to be nominated, approve the compensation of the external auditors and review the scope and results of audit;

### AND ITS SUBSIDIARY COMPANIES

#### **DIRECTORS' STATEMENT**

#### FOR THE FINANCIAL YEAR ENDED 31 DECEMBER 2022

6 Audit	Committee	(cont'd)	١
---------	-----------	----------	---

The duties of the AC, amongst other things, include: (cont'd)

- (h) report actions and minutes of the AC to the Board with such recommendations as the AC considers appropriate;
- (i) review interested person transactions in accordance with the requirements of the SGX-ST Listing Manual; and
- (j) undertake such other functions and duties as may be agreed to by the AC and the Board.

The AC is satisfied with the independence and objectivity of the external auditors and has recommended to the Board that the auditors, Moore Stephens LLP, be nominated for re-appointment as auditors at the forthcoming Annual General Meeting of the Company.

Further information regarding the AC are detailed in the Report on Corporate Governance set out in the Annual Report of the Company.

# 7 Independent Auditors

The independent auditors, Moore Stephens LLP, have expressed their willingness to accept reappointment as auditors.

On behalf of the Board of Directors,	
Eka Dharmajanto Kasih	Riko Setyabudhy Handoko
Non-Executive Chairman	Executive Director and Chief Executive Officer
14 April 2023	

# SAMKO TIMBER LIMITED (Incorporated in Singapore)

### Report on the Audit of the Financial Statements

#### Opinion

We have audited the financial statements of Samko Timber Limited (the "Company") and its subsidiaries (collectively, "the Group"), which comprise the consolidated statement of financial position of the Group and the statement of financial position of the Company as at 31 December 2022, and the consolidated statement of comprehensive income, consolidated statement of changes in equity and consolidated statement of cash flows of the Group for the year then ended, and notes to the financial statements, including a summary of significant accounting policies.

In our opinion, the consolidated financial statements of the Group and the statement of financial position of the Company are properly drawn up in accordance with the provisions of the Companies Act 1967 (the "Act") and Singapore Financial Reporting Standards (International) ("SFRS(I)s") so as to give a true and fair view of the consolidated financial position of the Group and the financial position of the Company as at 31 December 2022 and of the consolidated financial performance, consolidated changes in equity and consolidated cash flows of the Group for the year ended on that date.

# Basis for Opinion

We conducted our audit in accordance with Singapore Standards on Auditing ("SSAs"). Our responsibilities under those standards are further described in the *Auditor's Responsibilities for the Audit of the Financial Statements* section of our report. We are independent of the Group in accordance with the Accounting and Corporate Regulatory Authority ("ACRA") *Code of Professional Conduct and Ethics for Public Accountants and Accounting Entities* ("ACRA Code") together with the ethical requirements that are relevant to our audit of the financial statements in Singapore, and we have fulfilled our other ethical responsibilities in accordance with these requirements and the ACRA Code. We believe that the audit evidence we have obtained is sufficient and appropriate to provide a basis for our opinion.

#### Material Uncertainty Related to Going Concern

We draw attention to Note 3(b) in the financial statements, which indicates that the Group incurred a net loss of Rp252,423 million and a total comprehensive loss of Rp284,299 million during the financial year ended 31 December 2022 and, as of that date, the Group's current liabilities exceeded its current assets by Rp311,154 million, of which the Group has short-term bank loans amounting to Rp1,435,813 million, as disclosed in Note 28 to the financial statements, which are due within the next twelve months from 31 December 2022. The Group also has a deficit in equity attributable to owners of the Company amounted to Rp188,177 million as at 31 December 2022. As stated in Note 3(b) to the financial statements, these conditions may cast a significant doubt on the ability of the Group to continue in operational existence for the foreseeable future and to discharge its liabilities in the normal course of business. Our opinion is not modified in respect of this matter.

# **SAMKO TIMBER LIMITED** (Incorporated in Singapore)

(cont'd)

#### Key Audit Matters

Key audit matters are those matters that, in our professional judgment, were of most significance in our audit of the financial statements of the current period. These matters were addressed in the context of our audit of the financial statements as a whole, and in forming our opinion thereon, and we do not provide a separate opinion on these matters. In addition to the matter described in the *Material Uncertainty Related to Going Concern* section of our report, we have determined the matters described below to be the key audit matters to be communicated in our report.

## **Key Audit Matter**

## Valuation of biological assets

(Refer to Note 15 to the financial statements)

As at 31 December 2022, the Group's biological assets owned through subsidiaries in Indonesia amounted to approximately Rp495,535 million.

Biological assets are measured at fair value less costs to sell at the reporting date. The fair value is estimated with reference to an independent professional valuation using the present value of expected net cash flows from the biological assets. Determining the present value of expected net cash flows requires the use of assumptions and estimates relating to growth, harvesting plan, harvest yield per hectare, sale prices and costs, and also choosing a suitable discount rate in order to calculate the present value of those net cash flows.

Due to the level of judgement and estimation uncertainty involved in the valuation, we have considered this to be a key audit matter.

## How our audit addressed the key audit matter

We obtained an understanding of management's biological assets valuation process and evaluated the competence, capabilities and objectivity of the independent professional valuer engaged by the Group to assist in determining the fair value of the biological assets at the reporting date.

Our audit procedures related to the valuation included, amongst others:

- evaluated the methodology adopted by the independent professional valuer;
- assessed the key inputs and date used in the valuation model, in particular the growth assumptions, harvesting plan, harvest yield per hectare, sale prices assumptions and costs and comparing to the historical and market available date;
- assessed the appropriateness of the discount rate applied in the valuation. We also checked the mathematical accuracy of the underlying calculations; and
- reviewed the adequacy of the disclosures in relation to the valuation of biological assets in Note 15 to the financial statements, including management's sensitivity analysis, in Note 36(a) to the financial statements.

# **SAMKO TIMBER LIMITED** (Incorporated in Singapore)

(cont'd)

Key Audit Matters (cont'd)

## **Key Audit Matter**

## Post-employment benefits liabilities

(Refer to Note 29 to the financial statements)

The Group records post-employment benefits for its qualified employees as required by the Indonesian Labour Law. As at 31 December 2022, the Group's post-employment benefits liabilities amounted to approximately Rp249,084 million.

The cost of the defined pension plan benefits and the present value of the pension obligation are calculated using an actuarial valuation determined by an independent actuary.

An actuarial valuation involves making various assumptions that may differ from actual developments in the future. These include the determination of the discount rate, inflation rate, future salary increases, mortality rates and future pension increases.

Due to the complexities involved in the valuation and its long-term nature, we have considered this to be a key audit matter.

# How our audit addressed the key audit matter

We obtained an understanding of management's valuation process for the Group's post-employment benefits liabilities and evaluated the competence, capabilities and objectivity of the independent actuary engaged by the Group to assist in determining the post-employment benefits liabilities at the reporting date.

Our audit procedures related to the valuation included, amongst others:

- performed sample testing of the employee's details used in the computation to human resources records and performed a re-computation of the post-employment benefits liabilities;
- assessed the reasonableness of the total annual salaries used in the computation by comparing to the historical data;
- assessed the reasonableness of future salary increases by comparing to the historical data; and
- evaluated and assessed other key assumptions used in the valuation, in particular the discount rate, inflation rate, mortality rates and future pension increases to the market available data issued by the Indonesian government and/or the historical data; and
- reviewed the adequacy of the disclosures in relation to the post-employment benefits liabilities, including management's sensitivity analysis, in Note 29 to the financial statements.

# **SAMKO TIMBER LIMITED** (Incorporated in Singapore)

(cont'd)

Key Audit Matters (cont'd)

### **Key Audit Matter**

## Impairment on investment in a subsidiary

(Refer to Note 14 to the financial statements)

As at 31 December 2022, management performed an impairment assessment of the Company's investment in a subsidiary, PT Sumber Graha Sejahtera ("PT SGS"), as the carrying amount of the Company's investment in PT SGS exceeded the net assets of PT SGS as at that date. The carrying amount of the Company's investment in PT SGS amounted to approximately Rp793,832 million, representing approximately 94% of the Company's total assets.

As part of the impairment testing, management prepares value in use calculations ("VIU") to determine the recoverable amount of the Company's investment in PT SGS. The VIU is based on discounted cash flow forecast of PT SGS, the preparation of which requires management to use assumptions and estimates relating to revenue growth, budgeted gross margin, and terminal growth rate and discount rate of PT SGS, which are inherently subjective, and may be affected by uncertainties around future market or economic conditions.

Due to the level of judgement and estimation uncertainty involved in the VIU, we have considered this to be a key audit mater.

# How our audit addressed the key audit matter

We obtained an understanding of management's impairment assessment process for the Company's investment in subsidiaries and assessed the VIU prepared by management to determine the recoverable amount of the Company's investment in PT SGS at the reporting date.

Our audit procedures related to the VIU included, amongst others:

- evaluated management's assumptions applied in the cash flow forecast taking into consideration our knowledge of PT SGS's operations, performance and industry benchmarks;
- obtained an understanding of management's planned strategies on revenue growth and cost initiatives for PT SGS;
- tested the robustness of management's forecast by comparing previous forecasts to actual results. In addition, we also validated key inputs used in the discounted cash flow forecast, such as growth rate and discount rate, to the historical data and external market data to assess the reasonableness of management's forecast;
- tested management's sensitivity analysis of the recoverable amount of the Company's investment in PT SGS based on reasonable changes to the key assumptions used in the discounted cash flow forecast. We also checked the mathematical accuracy of the underlying calculations; and
- reviewed the adequacy of the disclosures relating to impairment testing of the Company's investment in PT SGS, including management's sensitivity analysis, in Note 14 to the financial statements.

# SAMKO TIMBER LIMITED (Incorporated in Singapore)

(cont'd)

## Other Information

Management is responsible for other information. The other information comprises the information included in the Annual Report, but does not include the financial statements and our auditor's report thereon.

Our opinion on the financial statements does not cover the other information and we do not express any form of assurance conclusion thereon.

In connection with our audit of the financial statements, our responsibility is to read the other information and, in doing so, consider whether the other information is materially inconsistent with the financial statements or our knowledge obtained in the audit or otherwise appears to be materially misstated. If, based on the work we have performed, we conclude that there is a material misstatement of this other information, we are required to report that fact. We have nothing to report in this regard.

#### Responsibilities of Management and Directors for the Financial Statements

Management is responsible for the preparation of financial statements that give a true and fair view in accordance with the provisions of the Act and SFRS(I)s, and for devising and maintaining a system of internal accounting controls sufficient to provide a reasonable assurance that assets are safeguarded against loss from unauthorised use or disposition; and transactions are properly authorised and that they are recorded as necessary to permit the preparation of true and fair financial statements and to maintain accountability of assets.

In preparing the financial statements, management is responsible for assessing the Group's ability to continue as a going concern, disclosing, as applicable, matters related to going concern and using the going concern basis of accounting unless management either intends to liquidate the Group or to cease operations, or has no realistic alternative but to do so.

The directors' responsibilities include overseeing the Group's financial reporting process.

# SAMKO TIMBER LIMITED (Incorporated in Singapore)

(cont'd)

Auditor's Responsibilities for the Audit of the Financial Statements

Our objectives are to obtain reasonable assurance about whether the financial statements as a whole are free from material misstatement, whether due to fraud or error, and to issue an auditor's report that includes our opinion. Reasonable assurance is a high level of assurance, but is not a guarantee that an audit conducted in accordance with SSAs will always detect a material misstatement when it exists. Misstatements can arise from fraud or error and are considered material if, individually or in the aggregate, they could reasonably be expected to influence the economic decisions of users taken on the basis of these financial statements.

As part of an audit in accordance with SSAs, we exercise professional judgement and maintain professional scepticism throughout the audit. We also:

- Identify and assess the risks of material misstatement of the financial statements, whether due to fraud or error, design and perform audit procedures responsive to those risks, and obtain audit evidence that is sufficient and appropriate to provide a basis for our opinion. The risk of not detecting a material misstatement resulting from fraud is higher than for one resulting from error, as fraud may involve collusion, forgery, intentional omissions, misrepresentations, or the override of internal control.
- Obtain an understanding of internal control relevant to the audit in order to design audit procedures that are appropriate in the circumstances, but not for the purpose of expressing an opinion on the effectiveness of the Group's internal control.
- Evaluate the appropriateness of accounting policies used and the reasonableness of accounting estimates and related disclosures made by management.
- Conclude on the appropriateness of management's use of the going concern basis of accounting and, based on the audit evidence obtained, whether a material uncertainty exists related to events or conditions that may cast significant doubt on the Group's ability to continue as a going concern. If we conclude that a material uncertainty exists, we are required to draw attention in our auditor's report to the related disclosures in the financial statements or, if such disclosures are inadequate, to modify our opinion. Our conclusions are based on the audit evidence obtained up to the date of our auditor's report. However, future events or conditions may cause the Group to cease to continue as a going concern.
- Evaluate the overall presentation, structure and content of the financial statements, including the disclosures, and whether the financial statements represent the underlying transactions and events in a manner that achieves fair presentation.
- Obtain sufficient appropriate audit evidence regarding the financial information of the entities or business activities within the Group to express an opinion on the consolidated financial statements. We are responsible for the direction, supervision and performance of the group audit. We remain solely responsible for our audit opinion.

# **SAMKO TIMBER LIMITED** (Incorporated in Singapore)

(cont'd)

Auditor's Responsibilities for the Audit of the Financial Statements (cont'd)

We communicate with the directors regarding, among other matters, the planned scope and timing of the audit and significant audit findings, including any significant deficiencies in internal control that we identify during our audit.

We also provide the directors with a statement that we have complied with relevant ethical requirements regarding independence, and to communicate with them all relationships and other matters that may reasonably be thought to bear on our independence, and where applicable, related safeguards.

From the matters communicated with the directors, we determine those matters that were of most significance in the audit of the financial statements of the current period and are therefore the key audit matters. We describe these matters in our auditor's report unless law or regulation precludes public disclosure about the matter or when, in extremely rare circumstances, we determine that a matter should not be communicated in our report because the adverse consequences of doing so would reasonably be expected to outweigh the public interest benefits of such communication.

## Report on Other Legal and Regulatory Requirements

In our opinion, the accounting and other records required by the Act to be kept by the Company and by the subsidiary corporations incorporated in Singapore of which we are the auditors have been properly kept in accordance with the provisions of the Act.

The engagement partner on the audit resulting in this independent auditor's report is Mr Ng Chiou Gee Willy.

Moore Stephens LLP
Public Accountants and
Chartered Accountants

Singapore 14 April 2023

# AND ITS SUBSIDIARY COMPANIES

# CONSOLIDATED STATEMENT OF COMPREHENSIVE INCOME

# FOR THE FINANCIAL YEAR ENDED 31 DECEMBER 2022

		Group	
	Note	<u>2022</u>	<u>2021</u>
		Rp'million	Rp'million
			(Restated)
Revenue	5	3,618,477	3,943,162
Cost of sales		(3,015,055)	(3,216,870)
Gross profit		603,422	726,292
Other items of income			
Finance income	6	259	490
Other income	7	71,049	51,402
Other items of expense			
Selling expenses		(291,675)	(268,478)
General and administrative expenses		(289,757)	(322,987)
(Allowance for)/Recovery of impairment loss of financial assets, net	20	(9,648)	192
Finance expenses	8	(155,543)	(123,253)
Other expenses	9	(141,602)	(42,048)
(Loss)/Profit before income tax	10	(213,495)	21,610
Income tax	11	(38,928)	(21,676)
Loss for the year		(252,423)	(66)
Other comprehensive loss, net of tax:			
Items that will not be reclassified subsequently to profit or loss:			
Net actuarial loss on post-employment benefits	29	(3,075)	(13,105)
Items that will be reclassified subsequently to profit or loss:			
Exchange differences on translation		(28,801)	(3,210)
Other comprehensive loss for the year		(31,876)	(16,315)
Total comprehensive loss for the year		(284,299)	(16,381)
(Loss)/Profit for the year attributable to:			
Owners of the Company		(252,889)	(7,790)
Non-controlling interests		466	7,724
•		(252,423)	(66)
Total comprehensive (loss)/income for the year attributable to:			
Owners of the Company		(284,657)	(24,155)
Non-controlling interests		358	7,774
		(284,299)	(16,381)
Loss per share (in Rupiah)			
Basic	12	(106)	(3)
Diluted	12	(106)	(3)
Diluca	12	(100)	(3)

# AND ITS SUBSIDIARY COMPANIES

# CONSOLIDATED STATEMENT OF FINANCIAL POSITION

# AS AT 31 DECEMBER 2022

	<u>Note</u>	2022 Rp'million	Group 2021 Rp'million (Restated)	1.1.2021 Rp'million (Restated)
Non-current assets				
Property, plant and equipment	13	898,114	530,318	521,923
Biological assets	15	495,535	434,862	414,724
Land use rights	16	68,702	63,721	70,268
Deferred tax assets	17	89,929	104,751	94,900
Other non-current assets	18	35,058	92,522	6,643
Right-of-use assets	32 _	86,150	86,701	103,229
	_	1,673,488	1,312,875	1,211,687
Comment				
Current assets Inventories	19	1,079,883	843,045	876,641
Trade and other receivables	20	456,934	528,259	463,278
Prepaid operating expenses	20	109,470	77,997	93,999
Advances to suppliers	22	341,541	72,762	70,282
Derivative financial instruments	34(b)	-	2,509	5,412
Restricted deposits	23	25	21	6,196
Cash at banks and on hand	24	26,882	39,586	30,322
		2,014,735	1,564,179	1,546,130
	_			_
Current liabilities				
Trade and other payables	25	757,875	564,716	451,855
Other liabilities	26	83,647	41,339	61,091
Advances from customers	27	33,480	5,369	4,361
Loans and borrowings Lease liabilities	28 32	1,435,813	1,044,526	1,238,979
Derivative financial instruments	34(b)	9,071 2,116	31,105	58,387
Income tax payable	34(0)	3,887	9,740	8,409
meone tax payable	_	2,325,889	1,696,795	1,823,082
Net current liabilities	_	(311,154)	(132,616)	(276,952)
	=	(===,===)	(===,===)	(=: =;,===)
Non-current liabilities				
Loans and borrowings	28	925,897	472,872	196,551
Post-employment benefits	29	224,393	237,723	232,984
Lease liabilities	32	11,157	1,517	32,063
Deferred tax liabilities	17	70,401	53,547	43,508
	_	1,231,848	765,659	505,106
Net assets	_	130,486	414,600	429,629
Equity attributable to owners of the Company	_			_
Share capital	30	545,713	542,889	539,028
Accumulated losses		(1,037,855)	(781,999)	(761,054)
Other reserves	31(a)	303,965	335,405	341,124
		(188,177)	96,295	119,098
Non-controlling interests	31(b)	318,663	318,305	310,531
Total Equity		130,486	414,600	429,629
	_	120,100	111,000	122,022

# AND ITS SUBSIDIARY COMPANIES

# STATEMENT OF FINANCIAL POSITION

# **AS AT 31 DECEMBER 2022**

		Company		
	<u>Note</u>	<u>2022</u>	<u>2021</u>	
		Rp'million	Rp'million	
Non-current assets				
Property, plant and equipment	13	5	6	
Investment in subsidiaries	14	826,029	827,279	
Other non-current assets	18	116	105	
	-	826,150	827,390	
Current assets				
Trade and other receivables	20	16,951	26,250	
Prepaid operating expenses	21	729	501	
Advances to suppliers	22	38	13	
Cash at banks and on hand	24	692	478	
	-	18,410	27,242	
	·			
Current liabilities				
Trade and other payables	25	4,987	19,560	
Other liabilities	26	2,610	2,462	
Advances from customers	27	29	-	
	<u>-</u>	7,626	22,022	
Net current assets		10,784	5,220	
Non-current liabilities				
Other liabilities	26	294,552	258,597	
	-	294,552	258,597	
Net assets	-	542,382	574,013	
Equity attributable to owners of the Company				
Share capital	30	545,713	542,889	
Retained earnings	30	13,929	19,557	
Other reserves	31(a)	(17,260)	11,567	
Total Equity	(/	542,382	574,013	
1 <i>v</i>		- ,	,	

# AND ITS SUBSIDIARY COMPANIES

# CONSOLIDATED STATEMENT OF CHANGES IN EQUITY

# FOR THE FINANCIAL YEAR ENDED 31 DECEMBER 2022

Attributable to owners of the Company										
	Share <u>capital</u> Rp'million	Accumulated losses Rp'million	Other reserves, total Rp'million	Restructuring reserve Rp'million	Premium paid on acquisition of non- controlling interests Rp'million	Performance share plan <u>reserve</u> Rp'million	Foreign currency translation reserve Rp'million	Equity attributable to owners of the Company, total Rp'million	Non- controlling <u>interests</u> Rp'million	Total <u>equity</u> Rp'million
Group										
At 1 January 2022 (As previously reported)	542,889	(833,121)	335,405	309,050	(3,037)	2,639	26,753	45,173	318,282	363,455
Effect of change in accounting policy for post- employment benefit	_	51,122	_	_	-	_	_	51,122	23	51,145
At 1 January 2022 (Restated)	542,889	(781,999)	335,405	309,050	(3,037)	2,639	26,753	96,295	318,305	414,600
(Loss)/Profit for the year	, <u>-</u>	(252,889)	-	, <u> </u>	-	, -	-	(252,889)	466	(252,423)
Other comprehensive loss for the year, net of tax:										
Net actuarial loss on post-employment benefits	-	(2,967)	-	-	-	-	-	(2,967)	(108)	(3,075)
Exchange differences on translation	-	-	(28,801)	-	-	-	(28,801)	(28,801)	-	(28,801)
Other comprehensive loss for the year, net of tax	_	(2,967)	(28,801)	-	-	-	(28,801)	(31,768)	(108)	(31,876)
Total comprehensive (loss)/income for the year	-	(255,856)	(28,801)	-	-	-	(28,801)	(284,657)	358	(284,299)
Issuance of shares under performance shares plan	2,824	-	185	-	-	185	-	185	-	185
Grant of equity-settled performance share plan			(2,824)			(2,824)	-	-		
At 31 December 2022	545,713	(1,037,855)	303,965	309,050	(3,037)	-	(2,048)	(188,177)	318,663	130,486

# AND ITS SUBSIDIARY COMPANIES

# CONSOLIDATED STATEMENT OF CHANGES IN EQUITY

# FOR THE FINANCIAL YEAR ENDED 31 DECEMBER 2022

(cont'd)

	•		——— At	tributable to own	ers of the Compar	ny		<b></b>		
	Share <u>capital</u> Rp'million	Accumulated losses Rp'million	Other reserves, total Rp'million	Restructuring reserve Rp'million	Premium paid on acquisition of non- controlling <u>interests</u> Rp'million	Performance share plan <u>reserve</u> Rp'million	Foreign currency translation <u>reserve</u> Rp'million	Equity attributable to owners of the Company, total Rp'million	Non- controlling <u>interests</u> Rp'million	Total <u>equity</u> Rp'million
Group										
At 1 January 2021 (As previously reported)	539,028	(808,664)	341,124	309,050	(3,037)	5,148	29,963	71,488	310,508	381,996
Effect of change in accounting policy for post- employment benefit	-	47,610	-	-	-	-	-	47,610	23	47,633
At 1 January 2021 (As restated)	539,028	(761,054)	341,124	309,050	(3,037)	5,148	29,963	119,098	310,531	429,629
(Loss)/Profit for the year	-	(7,790)	-	-	-	-	-	(7,790)	7,724	(66)
Other comprehensive (loss)/income for the year, net of tax:										
Net actuarial (loss)/gain on post-employment										
benefits	-	(13,155)	-	-	-	-	-	(13,155)	50	(13,105)
Exchange differences on translation	-	-	(3,210)	-	-	-	(3,210)	(3,210)	-	(3,210)
Other comprehensive (loss)/income for the year,										
net of tax		(13,155)	(3,210)	-	-	-	(3,210)	(16,365)	50	(16,315)
Total comprehensive (loss)/income for the year	-	(20,945)	(3,210)	-	-	-	(3,210)	(24,155)	7,774	(16,381)
Equity-settled performance share plan expense	-	-	1,352	-	-	1,352	-	1,352	-	1,352
Issuance of shares under performance share plan	3,861	-	(3,861)	-	-	(3,861)	-	-	-	-
At 31 December 2021 (As restated)	542,889	(781,999)	335,405	309,050	(3,037)	2,639	26,753	96,295	318,305	414,600

# AND ITS SUBSIDIARY COMPANIES

# CONSOLIDATED STATEMENT OF CASH FLOWS

# FOR THE FINANCIAL YEAR ENDED 31 DECEMBER 2022

	Group		
	2022	2021	
	Rp'million	Rp'million	
		(Restated)	
Cash from Operating Activities			
(Loss)/Profit before income tax	(213,495)	21,610	
Adjustments for:	` , , ,		
Depreciation of property, plant and equipment	80,161	98,431	
Depreciation of right-of-use assets	16,785	16,758	
Amortisation of land use rights	7,203	7,548	
Net gain on disposal of property, plant and equipment	(18,399)	(1,708)	
Property, plant and equipment written-off	-	380	
Net gain on change in fair value of biological assets	(52,645)	(17,811)	
Inventories written down/written off	14,927	22,837	
Allowance for/(Reversal of) impairment loss of financial assets, net	9,648	(192)	
Equity-settled performance share plan	185	1,352	
Post-employment benefits expense	7,383	43,582	
Interest income	(259)	(490)	
Interest expense on loans and borrowings	145,387	111,747	
Interest expense on lease liabilities	1,630	3,110	
Net foreign exchange difference	97,954	(3,144)	
Operating cash flow before changes in working capital	96,465	304,010	
Changes in working capital			
Inventories	(251,765)	10,759	
Trade and other receivables	45,472	(47,470)	
Prepaid operating expenses	3,697	31,438	
Advances to suppliers	45,542	(24,677)	
Other non-current assets	4,731	(23,392)	
Trade and other payables	209,139	101,030	
Other liabilities	(19,699)	(9,827)	
Advances from customers	28,111	1,008	
Cash flows generated from operations	161,693	342,879	
Income tax refund/(paid)	603	(49,226)	
Post-employment benefits paid	(16,700)	(47,466)	
Net cash flows generated from operating activities	145,596	246,187	
Cash Flows from Investing Activities			
Additions of property, plant and equipment (Note A)	(692,544)	(139,778)	
Interest capitalised in property, plant and equipment	(21,136)	(139,776)	
Additions of biological assets	(8,714)	(2,327)	
Additions of land use rights	(12,184)	(2,327) $(1,001)$	
Proceeds from disposal of property, plant and equipment	23,409	1,779	
Interest received	25,409	490	
Net cash flows used in investing activities	(710,910)	(140,837)	
THE CASH HOWS USEU III III VESTING ACTIVITIES	(/10,910)	(140,037)	

# AND ITS SUBSIDIARY COMPANIES

# CONSOLIDATED STATEMENT OF CASH FLOWS

# FOR THE FINANCIAL YEAR ENDED 31 DECEMBER 2022

(cont'd)

	Gro	up
	<u>2022</u>	<u>2021</u>
	Rp'million	Rp'million
		(Restated)
Cash Flows from Financing Activities		
Proceeds from loans and borrowings	5,526,127	5,181,124
Repayments of loans and borrowings	(4,829,302)	(5,119,732)
Payment of lease liabilities – principal portion	(34,198)	(59,476)
Interest paid for loans and borrowings	(110,238)	(101,337)
Interest paid for lease liabilities	(1,630)	(3,110)
Increase/(Decrease) in restricted deposits	(4)	6,229
Net cash flows generated from/(used in) financing activities	550,755	(96,302)
Not (decrease) linewess in each and such againstants	(14.550)	0.049
Net (decrease)/increase in cash and cash equivalents	(14,559)	9,048
Cash and cash equivalents at the beginning of year	39,586	30,322
Effect of exchange rate changes on cash and cash equivalents	1,855	216
Cash and cash equivalents at the end of year (Note 24)	26,882	39,586

Note A: For the purpose of the consolidated statement of cash flows, the movements in the additions of PPE comprised the following:

	2022 Rp'million	2021 Rp'million
Additions of property, plant and equipment (Note 13)	426,185	105,509
Net increase in advances for purchase of	266,359	34,269
property, plant and equipment		
Cash payment per the consolidated statement of cash flows	692,544	139,778

#### AND ITS SUBSIDIARY COMPANIES

#### NOTES TO THE FINANCIAL STATEMENTS

#### FOR THE FINANCIAL YEAR ENDED 31 DECEMBER 2022

These notes form an integral part of and should be read in conjunction with the consolidated financial statements:

### 1 General Information

Samko Timber Limited (the "Company") is a public limited liability company incorporated and domiciled in Singapore and is listed on the Mainboard of the Singapore Exchange Securities Trading Limited ("SGX-ST").

The address of the Company's registered office and principal place of business is 7500A Beach Road, #08-305 The Plaza, Singapore 199591.

The immediate and ultimate holding company is Sampoerna Forestry Limited, a company incorporated in Singapore. The ultimate controlling party is Mr Putera Sampoerna.

The principal activities of the Company are investment holding and general wholesale trade. The principal activities of the subsidiaries are set out in Note 14.

The financial statements were approved by the directors of the Company and authorised for issue on the date of the Directors' Statement.

# 2 Application of Singapore Financial Reporting Standards (International) ("SFRS(I)s")

### (a) Application of New and Revised SFRS(I)s

The accounting policies adopted are consistent with those of the previous financial year except that in the current financial year, the Group has adopted the following revised standards that are relevant to the Group and are mandatorily effective for an accounting period that begins on or after 1 January 2022:

### Description

Amendments to SFRS(I) 3: Reference to the Conceptual Framework

Amendments to SFRS(I) 1-16: Proceeds before Intended Use

Amendments to SFRS(I) 1-37: Onerous Contracts – Cost of Fulfilling a Contract

Annual Improvements to SFRS(I)s 2018-2020: Amendments to SFRS(I) 1, SFRS(I) 9, SFRS(I) 16

Amendment to SFRS(I) 16: COVID-19-Related Rent Concessions beyond 30 June 2021

The adoption of the revised standards listed above did not result in substantial changes to the Group's accounting policies and had no material effect on the amounts reported for the current or prior financial years.

### AND ITS SUBSIDIARY COMPANIES

### NOTES TO THE FINANCIAL STATEMENTS

### FOR THE FINANCIAL YEAR ENDED 31 DECEMBER 2022

# 2 Application of Singapore Financial Reporting Standards (International) ("SFRS(I)s") (cont'd)

### (b) New and Revised SFRS(I)s Issued but Not Yet Effective

At the date of authorisation of these financial statements, the Group has not applied the following revised standards that have been issued and are relevant to the Group but not yet effective:

Description	Effective for annual periods beginning on or after
Amendments to SFRS(I) 1-1 and SFRS(I) Practice Statement 2:	1 January 2023
Disclosure of Accounting Policies Amendments to SFRS(I) 1-8: Definition of Accounting Estimates	1 January 2023
Amendments to SFRS(I) 1-12: Deferred Tax related to Assets and Liabilities arising from a Single Transaction	1 January 2023
Amendments to SFRS(I) 1-1: Classification of Liabilities as Current or Non-current	1 January 2024
Amendments to SFRS(I) 1-1: <i>Non-current Liabilities with Covenants</i> Amendments to SFRS(I) 16: <i>Lease Liability in a Sale and Leaseback</i>	1 January 2024 1 January 2024

The directors of the Company expect that the adoption of the revised standards listed above will have no material impact on the financial statements of the Group in the period of initial application.

# 3 Significant Accounting Policies

### (a) Basis of Preparation

The consolidated financial statements of the Group and the statement of financial position of the Company have been prepared in accordance with the provisions of the Singapore Companies Act 1967 and SFRS(I)s. The financial statements have been prepared on the historical cost basis, except as disclosed in the accounting policies below.

#### AND ITS SUBSIDIARY COMPANIES

#### NOTES TO THE FINANCIAL STATEMENTS

#### FOR THE FINANCIAL YEAR ENDED 31 DECEMBER 2022

# 3 Significant Accounting Policies (cont'd)

(a) Basis of Preparation (cont'd)

## Change in accounting policy

In April 2022, the Indonesian Financial Accounting Standards Board of the Institute of Indonesia Chartered Accountants ("DSAK-IAI") issued an explanatory material through a press release regarding the attribution of benefits to periods of service in accordance with PSAK 24: *Employee Benefits* which was adopted from IAS 19 *Employee Benefits* (equivalent to SFRS(I) 1-19 *Employee Benefits*).

The press release states that the pattern of the pension program based on the Labour Law currently enacted in Indonesia is similar to those responded and concluded in the IFRS Interpretation Committee ("IFRIC") Agenda Decision on SFRS(I) 1-19. In prior years, the Group attributed benefits under the defined benefit plan's benefit formula to periods of service from the date when employees provide their services until their retirement age. In 2022, based on the press release, the Group changed the policy for attributing benefits under the plan to the date when employee service first leads to benefits under the plan until the date when further employee service will lead to no material amounts of further benefits under the plan.

The Group has adopted the said explanatory material and accordingly changed its accounting policy regarding attribution of benefits to periods of service previously applied, and the change has been retrospectively accounted for to the beginning balance of the earliest comparative period as follows:

	2021			
	Effect of adopting			
	the change in			
	accounting policy			
	for post-			
Consolidated statement of	As previously	employment		
comprehensive income	<u>reported</u>	<u>benefits</u>	As restated	
	Rp'million	Rp'million	Rp'million	
Post-employment benefits expense	(48,085)	4,503	(43,582)	
Profit before income tax	17,107	4,503	21,610	
Income tax	(20,685)	(991)	(21,676)	
Net (loss) for the year	(3,578)	3,512	(66)	
Total comprehensive (loss) for the year	(19,893)	3,512	(16,381)	

#### AND ITS SUBSIDIARY COMPANIES

#### NOTES TO THE FINANCIAL STATEMENTS

# FOR THE FINANCIAL YEAR ENDED 31 DECEMBER 2022

# 3 Significant Accounting Policies (cont'd)

# (a) Basis of Preparation (cont'd) Change in accounting policy (cont'd)

	<u>2021</u>			<u>1.1.2021</u>		
	Effect of			Effect of		
	adopting the		adopting the			
	change in			change in		
		accounting	ing accounting			
		policy for		policy for		
	As	post-		As	post-	
Consolidated statement	previously	employment		previously	employment	
of financial position	<u>reported</u>	<u>benefits</u>	As restated	<u>reported</u>	<b>benefits</b>	As restated
	Rp'million	Rp'million	Rp'million	Rp'million	Rp'million	Rp'million
Deferred tax assets	119,177	(14,426)	104,751	111,129	(16,229)	94,900
Other liabilities - Post-	(31,182)	6,562	(24,620)	(28,274)	325	(27,949)
employment benefits						
(current portion)						
Post-employment	(296,732)	59,009	(237,723)	(296,521)	63,537	(232,984)
benefits (non-current						
portion)	(000 101)	<b>51 100</b>	(501.000)	(000 664)	45 610	(5.61.05.4)
Accumulated losses	(833,121)	51,122	(781,999)	(808,664)	47,610	(761,054)
Non-controlling	210.202		210 207	210 500		210 521
interests	318,282	23	318,305	310,508	23	310,531

# (b) Going Concern Assumption

The Group incurred a net loss of Rp252,423 million (2021 (Restated): Rp66 million) and a total comprehensive loss of Rp284,299 million (2021 (Restated): 16,381 million) during the financial year ended 31 December 2022 and, as of that date, the Group's current liabilities exceeded its current assets by Rp311,154 million (2021 (Restated): Rp132,616 million), of which the Group has short-term bank loans amounting to Rp1,435,813 million (2021: Rp 1,044,526 million), as disclosed in Note 28, which are due within the next twelve months from 31 December 2022. The Group also has a deficit in equity attributable to owners of the Company amounted to Rp188,177 (2021 (Restated): Surplus of Rp96,295 million) as at 31 December 2022.

The above conditions may cast a significant doubt on the ability of the Group to continue in operational existence for the foreseeable future and to discharge its liabilities in the normal course of business.

Notwithstanding the above, the directors of the Company believe that the use of the going concern assumption in the preparation and presentation of the financial statements for the financial year ended 31 December 2022 is appropriate after taking into account the forecasted cash flow prepared by management which showed the Group will have sufficient working capital for at least the next 12 months from the date of these financial statements and will be able to pay its debts as and when they fall due.

#### AND ITS SUBSIDIARY COMPANIES

#### NOTES TO THE FINANCIAL STATEMENTS

#### FOR THE FINANCIAL YEAR ENDED 31 DECEMBER 2022

## 3 Significant Accounting Policies (cont'd)

## (b) Going Concern Assumption (cont'd)

Further, as at 31 December 2022, the Group has at its disposal unused revolving loan and overdraft facilities amounting to Rp1,091,345 million (2021: Rp1,658,422 million) to draw down, if required, as disclosed in Note 34(d). Management believes the banks will continue to support the Group and are not aware of any adverse circumstances that might cause the Group's bank facilities to be withdrawn.

The Group will continue to improve its operating performance and generate sufficient cash flows from its operations to meet its working capital requirements. The Group is also expanding its operations into new locations in Indonesia to generate future additional revenue stream and positive operating cash flows for the Group.

## (c) Group Accounting

Subsidiaries are all entities (including structured entities) over which the Group has control. The Group controls an entity when the Group is exposed to, or has rights to, variable returns from its involvement with the entity and has the ability to affect those returns through its power over the entity. Subsidiaries are fully consolidated from the date on which control is transferred to the Group. They are deconsolidated from the date that control ceases.

The Company reassesses whether or not it controls an investee if facts and circumstances indicate that there are changes to one or more of the three elements of control listed above. When the Company has less than a majority of the voting rights of an investee, it has power over the investee when the voting rights are sufficient to give it the practical ability to direct the relevant activities of the investee unilaterally.

Goodwill on acquisitions of subsidiaries and businesses, represents the excess of the sum of the consideration transferred, the amount of any non-controlling interest in the acquiree and the acquisition-date fair value of any previously-held equity interest in the acquiree over the fair value of the fair value of the investee's identifiable net assets acquired. Goodwill on acquisitions of subsidiaries is initially measured at cost. Following initial recognition, goodwill is measured at cost less any accumulated impairment loss. Gains and losses on the disposal of subsidiaries, include the carrying amount of goodwill relating to the subsidiary sold.

#### AND ITS SUBSIDIARY COMPANIES

#### NOTES TO THE FINANCIAL STATEMENTS

#### FOR THE FINANCIAL YEAR ENDED 31 DECEMBER 2022

# 3 Significant Accounting Policies (cont'd)

## (c) Group Accounting (cont'd)

The Group applies the acquisition method to account for business combinations when the acquired set of activities and assets meets the definition of a business and control is transferred to the Group. In determining whether an integrated set of activities and assets is a business, the Group assesses whether the set of assets and activities acquired includes, at a minimum, an input and substantive process that together significantly contribute to the ability to create output. A business can exist without including all of the inputs and processes needed to create output. The Group has an option to apply a 'fair value concentration test' that permits a simplified assessment of whether an acquired set of activities and assets is not a business. The concentration test can be applied on a transaction-by-transaction basis. The optional concentration test is met if substantially all of the fair value of the gross assets acquired is concentrated in a single identifiable asset or group of similar identifiable assets. If the test is met, the set of activities and assets is determined not to be a business and no further assessment is needed. If the test is not met, or if the Group elects not to apply the test, a detailed assessment must be performed applying the normal requirements in SFRS(I) 3.

The consideration transferred for the acquisition of a subsidiary is the fair values of the assets transferred, the liabilities incurred to the former owners of the acquiree and the equity interests issued by the Group. The consideration transferred includes the fair value of any asset or liability resulting from a contingent consideration arrangement. Identifiable assets acquired and liabilities and contingent liabilities assumed in a business combination are measured initially at their fair values at the acquisition date. The Group recognises any non-controlling interest in the acquiree on an acquisition-by-acquisition basis, either at fair value or at the non-controlling interest's proportionate share of the recognised amounts of acquiree's identifiable net assets. Acquisition-related costs are expensed as incurred.

If the business combination is achieved in stages, the acquisition date carrying amount of the acquirer's previously held equity interest in the acquiree is re-measured to fair value at the acquisition date; any gains or losses arising from such re-measurement are recognised in profit or loss.

Any contingent consideration to be transferred by the Group is recognised at fair value at the acquisition date. Subsequent changes to the fair value of the contingent consideration that is deemed to be an asset or liability is recognised in profit or loss. Contingent consideration that is classified as equity is not remeasured, and its subsequent settlement is accounted for within equity.

If the total of consideration transferred, non-controlling interest recognised and previously-held interest measured is less than the fair value of the net assets of the subsidiary acquired as in the case of a bargain purchase, the difference is recognised directly in profit or loss.

Inter-company transactions, balances and unrealised gains on transactions between group companies are eliminated. Unrealised losses are also eliminated unless the transaction provides evidence of an impairment indicator of the transferred assets. When necessary, amounts reported by subsidiaries have been adjusted to conform with the Group's accounting policies.

#### AND ITS SUBSIDIARY COMPANIES

#### NOTES TO THE FINANCIAL STATEMENTS

#### FOR THE FINANCIAL YEAR ENDED 31 DECEMBER 2022

# 3 Significant Accounting Policies (cont'd)

## (c) Group Accounting (cont'd)

Transactions with non-controlling interests that do not result in loss of control are accounted for as equity transactions - that is, as transactions with the owners in their capacity as owners. The difference between fair value of any consideration paid and the relevant share acquired of the carrying value of net assets of the subsidiary is recorded in equity. Gains or losses on disposals of interests in subsidiaries to non-controlling interests without loss of control are also recorded in equity.

When the Group loses control of a subsidiary, it:

- derecognises the assets (including any goodwill) and liabilities of the subsidiary at their carrying amounts at the date when control is lost;
- derecognises the carrying amount of any non-controlling interest (including any components of other comprehensive income attributable to them);
- recognises the fair value of the consideration received;
- recognises the fair value of any investment retained in the former subsidiary at its fair value;
- re-classifies the Group's share of components previously recognised in other comprehensive income to profit or loss or retained earnings, as appropriate; and
- recognises any resulting difference in profit or loss.

# (d) Investment in Subsidiaries

Investments in subsidiaries are carried at cost less accumulated impairment losses in the statement of financial position of the Company. On disposal of investments in subsidiaries, the difference between net disposal proceeds and the carrying amount of the investments are recognised in profit or loss.

# (e) Foreign Currencies

# Functional and presentation currency

The individual financial statements of each entity in the Group are presented in the currency of the primary economic environment in which the entity operates ("functional currency").

The Company's functional currency is United States Dollar ("US\$"), which reflects the economic substance of the underlying events and circumstances of the Company. For the purposes of the consolidated financial statements, the results and financial position of each entity in the Group are expressed in Indonesia Rupiah ("Rp"), which is the presentation currency for the consolidated financial statements.

All values are rounded to the nearest million (Rp'million) except when otherwise indicated.

#### AND ITS SUBSIDIARY COMPANIES

#### NOTES TO THE FINANCIAL STATEMENTS

#### FOR THE FINANCIAL YEAR ENDED 31 DECEMBER 2022

## 3 Significant Accounting Policies (cont'd)

(e) Foreign Currencies (cont'd)

#### Transactions and balances

In preparing the financial statements of each individual entity, transactions in currencies other than the entity's functional currency ("foreign currencies") are recognised at the rates of exchange prevailing at the dates of the transactions.

At the end of each reporting period, monetary items denominated in foreign currencies are retranslated at the rates prevailing at that date.

Currency translation differences resulting from the settlement of such transactions and from the translation of monetary assets and liabilities denominated in foreign currencies at the closing rates at the reporting date are recognised in profit or loss. However, in consolidated financial statements, currency translation differences arising from borrowings in foreign currencies and other currency instruments designated and qualifying as net investment hedges and net investment in foreign operations, are recognised in other comprehensive income and accumulated in the foreign currency translation reserve.

When a foreign operation is disposed of or any loan forming part of the net investment of the foreign operation is repaid, a proportionate share of the accumulated currency translation differences is reclassified to profit or loss, as part of the gain or loss on disposal.

Non-monetary items carried at fair value that are denominated in foreign currencies are retranslated at the rates prevailing at the date when the fair value was determined. Non-monetary items that are measured in terms of historical cost in a foreign currency are not retranslated.

# Translation of Group entities' financial statements

The results and financial position of all the Group entities (none of which has the currency of a hyperinflationary economy) that have a functional currency different from the presentation currency are translated into the presentation currency as follows:

- assets and liabilities are translated at the closing rate at the reporting date;
- income and expenses are translated at average exchange rates (unless the average is not a reasonable approximation of the cumulative effect of the rates prevailing on the transaction dates, in which case income and expenses are translated using the exchange rates at the dates of the transactions); and
- all resulting exchange differences are recognised in other comprehensive income and accumulated in the foreign currency translation reserve.

#### AND ITS SUBSIDIARY COMPANIES

#### NOTES TO THE FINANCIAL STATEMENTS

#### FOR THE FINANCIAL YEAR ENDED 31 DECEMBER 2022

## 3 Significant Accounting Policies (cont'd)

# (e) Foreign Currencies (cont'd)

Translation of Group entities' financial statements (cont'd)

On the disposal of a foreign operation (i.e. a disposal of the Group's entire interest in a foreign operation, or a disposal involving loss of control over a subsidiary that includes a foreign operation, or a partial disposal of an interest in an associate that includes a foreign operation of which the retained interest becomes a financial asset), all of the exchange differences accumulated in equity in respect of that operation attributable to the owners of the Company are reclassified to profit or loss.

In addition, in relation to a partial disposal of a subsidiary that includes a foreign operation that does not result in the Group losing control over the subsidiary, the proportionate share of accumulated exchange differences is re-attributed to non-controlling interests and are not recognised in profit or loss. For all other partial disposals (i.e. partial disposals of associates that do not result in the Group losing significant influence), the proportionate share of the accumulated exchange differences is reclassified to profit or loss.

## (f) Revenue Recognition

Revenue is measured based on the consideration to which the Group expects to be entitled in exchange for transferring promised goods or services to a customer, excluding amounts collected on behalf of third parties.

Revenue is recognised when the Group satisfies a performance obligation by transferring a promised good or service to the customer, which is when the customer obtains control of the good or service. A performance obligation may be satisfied at a point in time or over time. The amount of revenue recognised is the amount allocated to the satisfied performance obligation.

#### Sales of goods

Revenue is recognised when the goods are delivered to the customer and all criteria for acceptance have been satisfied with no variable consideration involved in the estimation of the transaction price.

## Interest income

Interest income is recognised using the effective interest method.

# Dividend income

Dividend income is recognised when the Group's right to receive payment is established.

### AND ITS SUBSIDIARY COMPANIES

#### NOTES TO THE FINANCIAL STATEMENTS

#### FOR THE FINANCIAL YEAR ENDED 31 DECEMBER 2022

# 3 Significant Accounting Policies (cont'd)

#### (g) Government Grants

Grants from the government are recognised as a receivable at their fair value when there is reasonable assurance that the Group will comply with the conditions attaching to them and that the grants will be received. Government grants receivable are recognised as income over the periods necessary to match them with the related costs which they are intended to compensate, on a systematic basis. Government grants relating to expenses are shown separately under other income in profit or loss.

Government grants relating to assets are deducted against the carrying amount of the assets.

#### (h) Employee Benefits

# Defined contribution plans

Defined contribution plans are post-employment benefit plans under which the Group pays fixed contributions into separate entities on a mandatory, contractual or voluntary basis. The Group has no further payment obligations once the contributions have been paid.

Payments to defined contribution retirement benefit plans are recognised as an expense when employees have rendered service entitling them to the contributions.

#### Termination benefits

Termination benefits are payable when employment is terminated before the normal retirement age in accordance with the provisions of the employment contract and/or local labour laws.

# Defined pension plan benefits

The Group operates a defined pension plan for severance and service benefits, which is required under the labour laws in Indonesia and is unfunded. The cost of providing the benefits under the defined benefit plan is determined using the projected unit credit method.

Remeasurements, comprising of actuarial gains and losses, is recognised immediately on the statement of financial position with a corresponding debit or credit through other comprehensive income in the period in which they occur. Remeasurements are not reclassified to profit or loss in subsequent period.

Past service costs are recognised in profit or loss on the earlier of:

- the date of the plan amendment or curtailment, and
- the date that the Group recognises restructuring-related costs

The Group recognises service costs comprising current service costs, past-service costs, gains and losses on curtailments and non-routine settlements in the net defined benefits obligation in profit or loss.

#### AND ITS SUBSIDIARY COMPANIES

#### NOTES TO THE FINANCIAL STATEMENTS

#### FOR THE FINANCIAL YEAR ENDED 31 DECEMBER 2022

# 3 Significant Accounting Policies (cont'd)

#### (i) Borrowing Costs

Borrowing costs directly attributable to the acquisition, construction or production of qualifying assets, which are assets that necessarily take a substantial period of time to get ready for their intended use or sale, are added to the cost of those assets, until such time as the assets are substantially ready for their intended use or sale. Borrowing costs consist of interest and other costs that an entity incurs in connection with the borrowing of funds.

Borrowing costs that are not directly attributable to the acquisition, construction or production of a qualifying asset are recognised in profit or loss using the effective interest method.

## (j) Income Tax

Income tax expense represents the sum of the tax currently payable and deferred tax.

### Current tax

Current income tax for current and prior periods is recognised at the amount expected to be paid to or recovered from the tax authorities, using the tax rates and tax laws that have been enacted or substantively enacted by reporting date. The Group periodically evaluates positions taken in tax returns with respect to situations in which applicable tax regulation is subject to interpretation. It establishes provisions, where appropriate, on the basis of amounts expected to be paid to the tax authorities.

## Deferred tax

Deferred tax is recognised on temporary differences between the carrying amounts of assets and liabilities in the financial statements and the corresponding tax bases used in the computation of taxable profit.

Deferred tax liabilities are generally recognised for all taxable temporary differences. Deferred tax assets are generally recognised for all deductible temporary differences to the extent that it is probable that taxable profits will be available against which those deductible temporary differences can be utilised.

Such deferred tax assets and liabilities are not recognised if the temporary difference arises from goodwill or from the initial recognition (other than in a business combination) of other assets and liabilities in a transaction that affects neither the taxable profit nor the accounting profit.

Deferred tax liabilities are recognised for taxable temporary differences associated with investments in subsidiaries, except where the Group is able to control the reversal of the temporary difference and it is probable that the temporary difference will not reverse in the foreseeable future.

#### AND ITS SUBSIDIARY COMPANIES

#### NOTES TO THE FINANCIAL STATEMENTS

#### FOR THE FINANCIAL YEAR ENDED 31 DECEMBER 2022

# 3 Significant Accounting Policies (cont'd)

(j) Income Tax (cont'd)

# Deferred tax (cont'd)

Deferred tax assets arising from deductible temporary differences associated with such investments and interests are only recognised to the extent that it is probable that there will be sufficient taxable profits against which to utilise the benefits of the temporary differences and they are expected to reverse in the foreseeable future.

The carrying amount of deferred tax assets is reviewed at the end of each reporting period and reduced to the extent that it is no longer probable that sufficient taxable profits will be available to allow all or part of the asset to be recovered.

Deferred tax assets and liabilities are measured at the tax rates that are expected to apply in the period in which the liability is settled or the asset realised, based on tax rates (and tax laws) that have been enacted or substantively enacted at the reporting date. The measurement of deferred tax liabilities and assets reflects the tax consequences that would follow from the manner in which the Group expects, at the end of the reporting period, to recover or settle the carrying amount of its assets and liabilities.

Deferred tax assets and liabilities are offset when there is a legally enforceable right to set off current tax assets against current tax liabilities and when they relate to income taxes levied by the same taxation authority and the Group intends to settle its current tax assets and liabilities on a net basis.

The Group recognises a previously unrecognised deferred tax asset to the extent that it has become probable that future taxable profit will allow the deferred tax asset to be recovered.

# Current and deferred tax for the period

Current and deferred tax are recognised in profit or loss, except when they relate to items that are recognised in other comprehensive income or directly in equity, in which case the current and deferred tax are also recognised in other comprehensive income or directly in equity respectively. Where the current and deferred tax arises from the initial accounting for a business combination, the tax effect is taken into account in the accounting for the business combination.

#### AND ITS SUBSIDIARY COMPANIES

#### NOTES TO THE FINANCIAL STATEMENTS

#### FOR THE FINANCIAL YEAR ENDED 31 DECEMBER 2022

# 3 Significant Accounting Policies (cont'd)

(k) Property, Plant and Equipment

#### Measurement

All items of property, plant and equipment are stated at cost less accumulated depreciation and accumulated impairment losses.

The cost includes its purchase price and any costs directly attributable to bringing the asset to the location and condition necessary for it to be capable of operating in the manner intended by management. Dismantlement, removal or restoration costs are included as part of the cost if the obligation for dismantlement, removal or restoration is incurred as a consequence of acquiring or using the property, plant and equipment.

## **Depreciation**

Depreciation is recognised so as to write off the cost of the assets less their residual values over their useful lives, using the straight-line method.

The following useful lives are used in the calculation of depreciation:

Buildings and improvements - 20 years

Machinery and heavy equipment - 8 to 20 years

Electrical installations - 5 to 15 years

Vehicles - 4 to 8 years

Furniture, fixtures and equipment - 4 to 10 years

Assets in the course of construction are carried at cost less any recognised impairment losses. Cost includes, for qualifying assets, borrowing costs capitalised in accordance with the Group's accounting policy. Depreciation of these assets, on the same basis as other assets, commences when the assets are ready for their intended use.

The carrying amounts of property, plant and equipment are reviewed for impairment when events or changes in circumstances indicate that the carrying amount may not be recoverable.

The residual value, useful life and depreciation method are reviewed at each year end, with the effect of any changes in estimate accounted for on a prospective basis. The effects of any revision are recognised in profit or loss when the changes arise.

# Subsequent expenditure

Subsequent expenditure related to property, plant and equipment that has been recognised is added to the carrying amount of the asset only when it is probable that future economic benefits associated with the item will flow to the Group and the cost can be measured reliably. All other repair and maintenance expenses are recognised in profit or loss when incurred.

#### AND ITS SUBSIDIARY COMPANIES

#### NOTES TO THE FINANCIAL STATEMENTS

#### FOR THE FINANCIAL YEAR ENDED 31 DECEMBER 2022

# 3 Significant Accounting Policies (cont'd)

(k) Property, Plant and Equipment (cont'd)

### **Disposal**

An item of property, plant and equipment is derecognised upon disposal or when no future economic benefits are expected from its use or disposal.

The gain or loss arising on disposal or retirement of an item of property, plant and equipment is determined as the difference between the sales proceeds and the carrying amount of the asset and is recognised in profit or loss.

# (l) Biological Assets

Biological assets comprise standing trees in a plantation forest, separate from the land on which these assets are located.

The plantation forests are recognised and measured at fair value less estimated point-of-sale costs at harvest. The valuation of the biological assets is calculated by the independent valuer based on the discounted cash flow model whereby the fair value is calculated using cash flows from continuous operations, assuming sustainable forest management plans, taking into account the growth potential from their industrial forest plantations. The yearly harvest made from the forecasted tree growth is multiplied by actual wood pines and the cost of fertiliser, before the deduction of harvesting. The fair value is measured as the present value of the harvest from one growth cycle based on the productive forestland.

#### (m) Land Use Rights

Land use rights is carried at cost less accumulated amortisation and accumulated impairment losses. The land use rights are amortised to profit or loss using the straight-line method over the term of the land lease. The amortisation period and method are reviewed at each year end, with the effect of any changes in estimate accounted for on a prospective basis. The effects of any revision are recognised in profit or loss when the changes arise.

## (n) Impairment of Non-financial Assets

Non-financial assets are tested for impairment whenever there is any objective evidence or indication that these assets may be impaired.

At the end of each reporting period, the Group reviews the carrying amounts of its non-financial assets to determine whether there is any indication that those assets have suffered an impairment loss. If any such indication exists, the recoverable amount of the asset is estimated in order to determine the extent of the impairment loss (if any), on an individual asset.

#### AND ITS SUBSIDIARY COMPANIES

#### NOTES TO THE FINANCIAL STATEMENTS

#### FOR THE FINANCIAL YEAR ENDED 31 DECEMBER 2022

# 3 Significant Accounting Policies (cont'd)

#### (n) Impairment of Non-financial Assets (cont'd)

Where it is not possible to estimate the recoverable amount of an individual asset, the Group estimates the recoverable amount of the cash-generating unit to which the asset belongs. Where a reasonable and consistent basis of allocation can be identified, corporate assets are also allocated to individual cash-generating units, or otherwise they are allocated to the smallest group of cash-generating units for which a reasonable and consistent allocation basis can be identified.

Recoverable amount is the higher of fair value less costs of disposal and value in use. In assessing value in use, the estimated future cash flows are discounted to their present value using a pre-tax discount rate that reflects current market assessments of the time value of money and the risks specific to the asset for which the estimates of future cash flows have not been adjusted.

If the recoverable amount of an asset (or cash-generating unit) is estimated to be less than its carrying amount, the carrying amount of the asset (or cash-generating unit) is reduced to its recoverable amount. The difference between the carrying amount and recoverable amount is recognised as an impairment loss in profit or loss.

An assessment is made at each reporting date as to whether there is any indication that previously recognised impairment losses may no longer exist or may have decreased.

Where an impairment loss subsequently reverses, the carrying amount of the asset (or cash-generating unit) is increased to the revised estimate of its recoverable amount, but so that the increased carrying amount does not exceed the carrying amount that would have been determined had no impairment loss been recognised for the asset (or cash-generating unit) in prior years. A reversal of an impairment loss is recognised immediately in profit or loss.

## (o) Inventories

Inventories are stated at the lower of cost and net realisable value. Cost incurred in bringing the inventories to their present location and condition are accounted for using the average method for finished goods, work in progress and raw materials and first-in, first-out method for indirect materials and spare parts.

Where necessary, allowance is provided for damaged, obsolete and slow-moving items to adjust the carrying value of inventories to the lower of cost and net realisable value. Net realisable value is the estimated selling price in the ordinary course of business, less all estimated costs of completion and costs necessary to make the sale.

## AND ITS SUBSIDIARY COMPANIES

#### NOTES TO THE FINANCIAL STATEMENTS

### FOR THE FINANCIAL YEAR ENDED 31 DECEMBER 2022

## 3 Significant Accounting Policies (cont'd)

## (p) Financial Assets

## Classification

#### i. Debt instruments

Financial assets that are debt instruments are classified into categories based on the Group's business model for managing them and their contractual cash flow characteristics.

- Financial Assets measured at Amortised Cost ("AC") comprise of assets that are held within a business model whose objective is to hold those assets for collection of contractual cash flows, and those contractual cash flows represent solely payments of principal and interest.
- Financial Assets measured at Fair Value through Other Comprehensive Income ("FVOCI") comprise of assets that are held within a business model whose objective is achieved by both collecting contractual cash flows and selling those assets, and those contractual cash flows represent solely payments of principal and interest.
- Financial Assets measured at Fair Value through Profit and Loss ("FVPL") comprise of assets that do not qualify for AC and FVOCI. Assets that would otherwise qualify for AC or FVOCI may also be designated as FVPL upon initial recognition, if such designation eliminates or significantly reduces a measurement or recognition inconsistency that arises from measuring assets and liabilities on an inconsistent basis.

## ii. Equity instruments

Financial assets that are equity instruments comprise mainly of investments in equity securities. The Group classifies these assets as FVPL, except for those that the Group has designated as FVOCI. The FVOCI designation is irrevocable, and is not permitted for held-for-trading financial assets and financial assets that represent contingent consideration in a business combination.

A financial asset is held for trading if:

- it has been acquired principally for the purpose of selling it in the near term; or
- on initial recognition it is part of a portfolio of identified financial instruments that the Group manages together and has evidence of a recent actual pattern of short-term profit-taking; or
- it is a derivative (except for a derivative that is a financial guarantee contract or a designated and effective hedging instrument).

#### Initial measurement

Trade receivables that do not contain a significant financing component are initially recognised at their transaction price. Other financial assets are initially recognised at fair value, plus, for financial assets that are not at FVPL, transaction costs that are directly attributable to their acquisition. Transaction costs of financial assets at FVPL are expensed in profit and loss.

#### AND ITS SUBSIDIARY COMPANIES

#### NOTES TO THE FINANCIAL STATEMENTS

#### FOR THE FINANCIAL YEAR ENDED 31 DECEMBER 2022

## 3 Significant Accounting Policies (cont'd)

(p) Financial Assets (cont'd)

#### Subsequent measurement

i. Debt instruments

AC

These financial assets are subsequently measured at amortised cost using the effective interest method unless they are part of a designated hedging relationship. Impairment losses and reversals, interest income, and foreign exchange gains and losses (except where designated as a hedging instrument) on such assets are recognised in profit and loss. Interest income is based on the effective interest method which allocates interest income over the life of the financial asset based on an effective interest rate that discounts estimated future cash receipts to its gross carrying amount.

For debt investments at amortised cost that will be affected by the interest rate benchmark reform, changes to the contractual cash flows that are required by the interest rate benchmark reforms are effected by adjusting the effective interest rate of the debt instruments, without recognizing any immediate gains or losses.

#### **FVOCI**

These financial assets are subsequently measured at fair value. Impairment losses and reversals, interest income based on the effective interest method, and foreign exchange gains and losses (except where designated as a hedging instrument) on such assets are recognised in profit and loss. Any remaining fair value movements are recorded in other comprehensive income.

#### FVPL

These financial assets are subsequently measured at fair value. All fair value movements are recorded in profit and loss.

## ii. Equity instruments

Subsequent to initial recognition, all equity investments are measured at fair value. Changes in the fair value of FVPL equity investments are recognised in profit and loss, while changes in the fair value of FVOCI equity investments are recognised in other comprehensive income. All dividend income is recognised in the profit and loss, except for dividends from FVOCI equity investments that clearly represent a recovery of the cost of investment.

#### AND ITS SUBSIDIARY COMPANIES

#### NOTES TO THE FINANCIAL STATEMENTS

#### FOR THE FINANCIAL YEAR ENDED 31 DECEMBER 2022

## 3 Significant Accounting Policies (cont'd)

(p) Financial Assets (cont'd)

## **Impairment**

At each reporting date, the Group assesses expected credit losses ("ECL") on the following financial instruments:

- Financial assets that are debt instruments measured at AC and FVOCI;
- Contract assets: and
- Financial guarantee contracts.

ECL is a probability-weighted estimate of credit losses. Credit losses are measured at the present value of all shortfalls between the cash flows due to the Group in accordance with contractual terms, and the cash flows that the Group actually expects to receive. ECL is discounted at the effective interest rate of the financial asset. The Group records allowances on financial assets based on either the:

- 12-month ECL representing the ECL that results from default events that are possible within the 12 months after the reporting date (or the expected life of the instrument if shorter); or
- Lifetime ECL representing the ECL that results from all possible default events over the expected life of the contract.

Simplified approach - Trade receivables and contract assets

For all trade receivables and contract assets, the Group adopts a simplified approach whereby an allowance for lifetime ECL is assessed upon initial recognition. The Group estimates lifetime ECL using a provision matrix based on historical credit loss experience, adjusted for various factors including debtor-specific factors, forward-looking information such as industry and economic forecasts, and others as appropriate.

General approach – All other financial instruments on which ECL assessment is required

For all other financial instruments on which ECL is assessed, an allowance for 12-month ECL is recorded' upon initial recognition. The allowance is increased to lifetime ECL if the credit risk at each reporting date has increased significantly as compared to the credit risk at initial recognition. In assessing whether the credit risk of a financial instrument has increased significantly since initial recognition, the Group considers all reasonable and supportable information that is relevant and available without undue cost or effort including both historical credit experience and forward-looking information.

#### AND ITS SUBSIDIARY COMPANIES

#### NOTES TO THE FINANCIAL STATEMENTS

#### FOR THE FINANCIAL YEAR ENDED 31 DECEMBER 2022

## 3 Significant Accounting Policies (cont'd)

(p) Financial Assets (cont'd)

<u>Impairment</u> (cont'd)

The Group regards the following as events of default:

- events that make it unlikely for the borrower to repay in full unless the Group undertakes actions to recover the asset; or
- the financial instrument has become overdue in excess of 365 days.

#### Credit-impaired financial instruments

At each reporting date, the Group assesses whether a financial instrument on which ECL assessment is required has become credit-impaired. This is the case when one or more events have occurred that are considered to be detrimental to the estimated future cash flows of the instrument. Evidence that a financial asset is credit-impaired includes observable data about the following events:

- significant financial difficulty of the borrower;
- a breach of contract such as a default or past due event;
- other lenders granting concessions to the borrower due to economic or contractual reasons, that would not have been considered in the absence of the borrower's financial difficulty;
- increasing likelihood that the borrower will enter bankruptcy or other financial reorganisation; and
- the disappearance of an active market for the borrower's securities due to financial difficulties.

For credit-impaired financial assets, interest income is determined by applying the effective interest rate to the net carrying amount of the financial asset (after deduction of the ECL allowance).

Write-off policy

The Group writes off a financial asset when there is information indicating that the counterparty is in severe financial difficulty and there is no realistic prospect of recovery, such as when the counterparty has been placed under liquidation or has entered into bankruptcy proceedings. Financial assets written off may still be subject to enforcement activities under the Group's recovery procedures, taking into account legal advice where appropriate. Any recoveries made are recognised in profit and loss.

#### AND ITS SUBSIDIARY COMPANIES

#### NOTES TO THE FINANCIAL STATEMENTS

#### FOR THE FINANCIAL YEAR ENDED 31 DECEMBER 2022

## 3 Significant Accounting Policies (cont'd)

## (p) Financial Assets (cont'd)

## Recognition and derecognition

Financial assets are recognised when, and only when the Group becomes a party to its contractual provisions. All regular way purchases and sales of financial assets are recognised on trade-date, which is the date on which the Group commits to purchase or sell the financial asset.

The Group derecognises a financial asset only when the contractual rights to the cash flows from the asset expire, or when it transfers the financial asset and substantially all the risks and rewards of ownership of the asset to another party. If the Group neither transfers nor retains substantially all the risks and rewards of ownership and continues to control the transferred asset, the Group recognises its retained interest in the asset and an associated liability for amounts it may have to pay. If the Group retains substantially all the risks and rewards of ownership of a transferred financial asset, the Group continues to recognise the financial asset and also recognises a collateralised borrowing for the proceeds received.

On derecognition of a financial asset that is a debt instrument, the difference between the asset's carrying amount and the sum of the consideration received and receivable is recognised in the profit and loss. In addition, for a financial asset that is a debt instrument at FVOCI, the cumulative gain or loss previously accumulated in the fair value adjustment reserve is reclassified to profit and loss.

On derecognition of an equity investment at FVPL, the difference between the asset's carrying amount and the sum of the consideration received and receivable is recognised in profit and loss. For equity investments at FVOCI, this difference is instead recognised directly in equity as part of retained earnings. Cumulative gains and losses previously accumulated in equity are also transferred directly to retained earnings upon derecognition of FVOCI equity investments.

## (q) Cash and Cash Equivalents

For the purpose of presentation in the consolidated statement of cash flows, cash and cash equivalents comprise cash at bank and on hand, and short-term deposits that are readily convertible to known amount of cash and which are subject to an insignificant risk of changes in value. These exclude bank overdrafts that are not repayable on demand and are used as a source of finance instead of an integral part of the Group's cash management.

#### AND ITS SUBSIDIARY COMPANIES

#### NOTES TO THE FINANCIAL STATEMENTS

#### FOR THE FINANCIAL YEAR ENDED 31 DECEMBER 2022

## 3 Significant Accounting Policies (cont'd)

#### (r) Financial Liabilities

#### Financial liabilities

The Group recognises financial liabilities on its statement of financial position when, and only when, the Group becomes a party to the contractual provisions of the instruments.

Financial liabilities are recognised initially at fair value plus transaction costs that are directly attributable to the acquisition or issue of the financial liability. All financial liabilities are subsequently measured at amortised cost using the effective interest method.

Borrowings are initially recognised at fair value (net of transaction costs) and subsequently carried at amortised cost. Any difference between the proceeds (net of transaction costs) and the redemption value is recognised in profit or loss over the period of the borrowings using the effective interest method. Borrowings are presented as current liabilities unless the Group has an unconditional right to defer settlement for at least twelve months after the reporting period.

For the Group's borrowings that will be affected by the interest rate benchmark reform, changes to the contractual cash flows that are required by the interest rate benchmark reforms are effected by adjusting the effective interest rate of the borrowings, without recognising any immediate gains or losses.

#### Derecognition of financial liabilities

The Group derecognises financial liabilities when, and only when, the Group's obligations are discharged, cancelled or they have expired. The difference between the carrying amount of a financial liability that has been derecognised and the consideration paid and payable (including any non-cash assets transferred or liabilities assumed) is recognised in profit or loss.

#### (s) Offsetting Financial Assets and Financial Liabilities

Financial assets and financial liabilities are offset and the net amount is presented in the statement of financial position, when and only when, there is a currently enforceable legal right to set off the recognised amounts and there is an intention to settle on a net basis, or to realise the financial assets and settle the financial liabilities simultaneously.

#### AND ITS SUBSIDIARY COMPANIES

#### NOTES TO THE FINANCIAL STATEMENTS

#### FOR THE FINANCIAL YEAR ENDED 31 DECEMBER 2022

## 3 Significant Accounting Policies (cont'd)

(t) Leases

## When the Group is a lessee

At the inception of the contract, the Group assesses if the contract contains a lease. A contract contains a lease if the contract conveys the right to control the use of an identified asset for a period of time in exchange for consideration. Reassessment is only required when the terms and conditions of the contract are changed.

The Group recognises right-of-use assets and lease liabilities at the date which the underlying assets become available for use. Right-of-use assets are measured at cost, which comprises the initial measurement of lease liabilities adjusted for any lease payments made at or before the commencement dates, plus any initial direct costs incurred and an estimate of restoration costs, less any lease incentives received. Any initial direct costs that would not have been incurred if the lease had not been obtained are added to the carrying amount of the right-of-use assets.

Right-of-use assets are subsequently depreciated using the straight-line method from the commencement dates to the earlier of the end of the useful lives of the right-of-use assets or the end of the lease terms. In addition, the right-of-use assets are periodically reduced by impairment losses, if any, and adjusted for certain remeasurements of the corresponding lease liabilities. The following useful lives are used in the calculation of depreciation:

Buildings - 2 to 3 years

Machinery and heavy equipment - 8 to 20 years

Vehicles - 4 to 8 years

The Group's right-of-use assets and lease liabilities are presented in Note 32.

The initial measurement of lease liabilities is measured at the present value of the lease payments discounted using the implicit rate in the lease, if the rate can be readily determined. If that rate cannot be readily determined, the Group uses its incremental borrowing rate.

Lease payments included in the measurement of the lease liability comprise the following:

- fixed payments (including in-substance fixed payments), less any lease incentives receivables;
- variable lease payments that are based on an index or rate, initially measured using the index or rate as at the commencement date;
- amounts expected to be payable under residual value guarantees;
- the exercise price of a purchase option if is reasonably certain to exercise the option; and
- payment of penalties for terminating the lease, if the lease term reflects the Group exercising that option.

#### AND ITS SUBSIDIARY COMPANIES

#### NOTES TO THE FINANCIAL STATEMENTS

#### FOR THE FINANCIAL YEAR ENDED 31 DECEMBER 2022

## 3 Significant Accounting Policies (cont'd)

(t) Leases (cont'd)

## When the Group is a lessee (cont'd)

For contracts that contain both lease and non-lease components, the Group allocates the consideration to each lease component on the basis of the relative stand-alone price of the lease and non-lease components. The Group has elected not to separate lease and non-lease components for property leases; instead, these are accounted for as one single lease component.

Lease liabilities are measured at amortised cost, and are remeasured when:

- there is a change in future lease payments arising from changes in an index or rate;
- there is a change in the Group's assessment of whether it will exercise lease extension and termination options;
- there is a change in the Group's estimate of the amount expected to be payable under a residual value guarantee; or
- there is a modification to the lease term.

When lease liabilities are remeasured, corresponding adjustments are made against the right-of-use assets. If the carrying amounts of the right-of-use assets have been reduced to zero, the adjustments are recorded in profit or loss.

Variable lease payments that are based on an index or a rate are included in the measurement of the corresponding right-of-use assets and lease liabilities. Other variable lease payments are recognised in profit or loss when incurred.

Short-term leases and leases of low-value assets

The Group applies the exemption for all short-term leases (up to 12 months) and low-value assets on a lease-by-lease basis. All lease payments associated with these leases are recognised as an expense on a straight-line basis over the lease term.

## When the Group is a lessor

Each lease in which the Group acts as a lessor is classified as either an operating or a finance lease at lease inception. Leases that transfer substantially all of the risks and rewards incidental to ownership of the underlying assets are classified as finance leases. Other leases are classified as operating leases.

#### AND ITS SUBSIDIARY COMPANIES

#### NOTES TO THE FINANCIAL STATEMENTS

#### FOR THE FINANCIAL YEAR ENDED 31 DECEMBER 2022

## 3 Significant Accounting Policies (cont'd)

(t) Leases (cont'd)

When the Group is a lessor (cont'd)

Lessor – finance leases

Leases where the Group has transferred substantially all risks and rewards incidental to ownership of the leased assets to the lessees, are classified as finance leases. The leased assets are derecognised and the present value of the lease receivables (net of initial direct costs for negotiating and arranging the lease) are recognised on the statement of financial position and included in "trade and other receivables". The difference between the gross receivables and the present value of the lease receivable is recognised as unearned finance income. Each lease payment received is applied against the gross investment in the finance lease receivable to reduce both the principal and the unearned finance income. The finance income is recognised in profit or loss on a basis that reflects a constant periodic rate of return on the net investment in the finance lease receivable. Initial direct costs incurred by the Group in negotiating and arranging finance leases are added to finance lease receivables and recognised as an expense in profit or loss over the lease term on the same basis as the lease income.

## Lessor – operating leases

Leases where the Group retains substantially all risks and rewards incidental to ownership are classified as operating leases. Rental income from operating leases (net of any incentives given to the lessees) is recognised in income on a straight-line basis over the lease term. Initial direct costs incurred by the Group in negotiating and arranging operating leases are added to the carrying amount of the leased assets and recognised as an expense in profit or loss over the lease term on the same basis as the lease income. Contingent rents are recognised as income in profit or loss when earned.

#### (u) Provisions

Provisions are recognised when the Group has a present obligation (legal or constructive) as a result of a past event, it is probable that the Group will be required to settle the obligation, and a reliable estimate can be made of the amount of the obligation.

The amount recognised as a provision is the best estimate of the consideration required to settle the present obligation at the end of the reporting period, taking into account the risks and uncertainties surrounding the obligation. Where a provision is measured using the cash flows estimated to settle the present obligation, its carrying amount is the present value of those cash flows (when the effect of the time value of money is material).

When some or all of the economic benefits required to settle a provision are expected to be recovered from a third party, a receivable is recognised as an asset if it is virtually certain that reimbursement will be received and the amount of the receivable can be measured reliably.

#### AND ITS SUBSIDIARY COMPANIES

#### NOTES TO THE FINANCIAL STATEMENTS

#### FOR THE FINANCIAL YEAR ENDED 31 DECEMBER 2022

## 3 Significant Accounting Policies (cont'd)

#### (v) Derivative Financial Instruments

Derivatives are initially recognised at fair value at the date the derivative contract is entered into and are subsequently remeasured to their fair value at the end of each reporting period. The resulting gain or loss is recognised in profit and loss.

Derivatives are presented as non-current assets or non-current liabilities if the remaining maturities exceed twelve months, and they are not expected to be realised or settled within twelve months. Other derivatives are presented as current assets or current liabilities.

#### (w) Financial Guarantees

## Financial guarantees in the separate financial statements

The Company has issued corporate guarantees to banks for bank borrowings of its subsidiaries. These guarantees are financial guarantees as they require the Company to reimburse the banks if the subsidiaries fail to make principal or interest payments when due in accordance with the terms of the bank borrowings. Intra-group transactions are eliminated on consolidation.

Financial guarantees are measured initially at their fair values plus transaction costs and subsequently measured at the higher of:

- the amount initially recognised less, where appropriate, cumulative amount of income recognised in accordance with the principles of SFRS(I) 15; and
- the amount of loss allowance determined in accordance with expected credit loss model under SFRS(I) 9.

## (x) Share Capital

Ordinary shares are classified as equity. Incremental costs directly attributable to the issuance of new ordinary shares are charged to equity.

## (y) Dividends to Company's Shareholders

Dividends to the Company's shareholders are recognised when the dividends are approved for payment.

## (z) Segment Reporting

Operating segments are reported in a manner consistent with the internal reporting provided to the executive management whose members are responsible for allocating resources and assessing performance of the operating segments.

#### AND ITS SUBSIDIARY COMPANIES

#### NOTES TO THE FINANCIAL STATEMENTS

#### FOR THE FINANCIAL YEAR ENDED 31 DECEMBER 2022

## 3 Significant Accounting Policies (cont'd)

## (aa) Related Parties

A related party is defined as follows:

A related party is a person or entity that is related to the entity that is preparing its financial statements (referred to as the "reporting entity").

- a. A person or a close member of that person's family is related to a reporting entity if that person:
  - i. has control or joint control over the reporting entity;
  - ii. has significant influence over the reporting entity; or
  - iii. is a member of the key management personnel of the reporting entity or of a parent of the reporting entity.
- b. An entity is related to a reporting entity if any of the following conditions applies:
  - i. the entity and the reporting entity are members of the same group (which means that each parent, subsidiary and fellow subsidiary is related to the others);
  - ii. one entity is an associate or joint venture of the other entity (or an associate or joint venture of a member of a group of which the other entity is a member);
  - iii. both entities are joint ventures of the same third party;
  - iv. one entity is a joint venture of a third entity and the other entity is an associate of the third entity;
  - v. the entity is a post-employment benefit plan for the benefit of employees of either the reporting entity or an entity related to the reporting entity. If the reporting entity is itself such a plan, the sponsoring employers are also related to the reporting entity;
  - vi. the entity is controlled or jointly controlled by a person identified in (a);
  - vii. a person identified in (a)(i) has significant influence over the entity or is a member of the key management personnel of the entity (or of a parent of the entity); or
  - viii. the entity, or any member of a group of which it is a part, provides key management personnel services to the reporting entity or to the parent of the reporting entity.

#### AND ITS SUBSIDIARY COMPANIES

#### NOTES TO THE FINANCIAL STATEMENTS

#### FOR THE FINANCIAL YEAR ENDED 31 DECEMBER 2022

## 4 Critical Accounting Judgements and Key Sources of Estimation Uncertainty

In the application of the Group's accounting policies, which are described in Note 3, the management is required to make judgements, estimates and assumptions about the carrying amounts of assets and liabilities that are not readily apparent from other sources. The estimates and associated assumptions are based on historical experience and other factors that are considered to be relevant. Actual results may differ from these estimates.

The estimates and underlying assumptions are reviewed on an ongoing basis. Revisions to accounting estimates are recognised in the period in which the estimate is revised if the revision affects only that period or in the period of the revision and future periods if the revision affects both current and future periods.

## (a) Critical judgements in applying the accounting policies

Other than the going concern assumption disclosed in Note 3(b), management is of the opinion that in the preparation of the financial statements, there were no critical judgements made in the process of applying the Group's accounting policies that have a significant effect on the amounts recognised in the financial statements.

## (b) Key sources of estimation uncertainty

## Valuation of biological assets

Biological assets are measured at fair value less costs to sell. The fair value is estimated with reference to an independent professional valuation using the present value of expected net cash flows from the biological assets. Determining the present value of expected net cash flows requires the use of assumptions and estimates relating to growth, harvesting plan, harvest yield per hectare, sale prices, and costs, and also choose a suitable discount rate in order to calculate the present value of those net cash flows.

Further details about the valuation of biological assets and the carrying amount of the Group's biological assets at the reporting date are disclosed in Note 15.

## Post-employment benefits

The cost of the defined benefit pension plan and the present value of the pension obligation are calculated using actuarial valuation determined by an independent actuary. An actuarial valuation involves making various assumptions that may differ from actual developments in the future. These include the determination of the discount rate, inflation rate, future salary increases, mortality rates and future pension increases.

Further details about the valuation of post-employment benefits obligations and the carrying amount of the Group's post-employment benefits liabilities at the reporting date are disclosed in Note 29.

#### AND ITS SUBSIDIARY COMPANIES

#### NOTES TO THE FINANCIAL STATEMENTS

#### FOR THE FINANCIAL YEAR ENDED 31 DECEMBER 2022

## 4 Critical Accounting Judgements and Key Sources of Estimation Uncertainty (cont'd)

(b) Key sources of estimation uncertainty (cont'd)

## <u>Impairment of investment in subsidiaries</u>

The Company assesses at each reporting date whether there is an indication that the investment in subsidiaries may be impaired. This requires an estimation of the recoverable amount of the cash-generating unit ("CGU") and is determined based on value in use calculations ("VIU"). The VIU is based on discounted cash flow forecast of the CGU, the preparation of which requires management to use assumptions and estimates relating to revenue growth rate, budgeted gross margin, terminal growth rate and discount rate of the CGU. The assumptions and estimates used are inherently subjective, and may be affected by uncertainties around future market or economic conditions.

The carrying amount of the Company's investment in subsidiaries and the allowance for impairment loss recognised at the reporting date are disclosed in Note 14.

## Loss allowance for trade receivables

The Group measures the loss allowance for trade receivables at an amount equal to lifetime expected credit losses ("ECLs"). The ECLs on trade receivables are estimated using a provision matrix which involves grouping receivables based on characteristics which have historically influenced asset recoverability, such as credit ratings, customer-industry group and customer geography, and applying a historic provision rate which is based on days past due for groupings of various customer segments that have similar loss patterns. In devising such a provision matrix, the Group uses its historical credit loss experience with forward-looking information (adjusted as necessary to reflect current conditions and forecast economic conditions) to estimate the lifetime expected credit losses on the trade receivables. At every reporting date, the historical default rates are updated and the impact of forward-looking information is re-analysed.

The assessment of the correlation between historical observed default rates, forecast economic conditions and ECLs is a significant estimate. The amount of ECLs is sensitive to changes in circumstances and of forecast economic conditions. The Group's historical credit loss experience and forecast of economic conditions may also not be representative of customer's actual default in the future. The information about the ECL on the Group's trade receivables is disclosed in Note 34(a).

The carrying amount of the Group's trade receivables and the allowance for impairment loss recognised at the reporting date is disclosed in Note 20.

## AND ITS SUBSIDIARY COMPANIES

## NOTES TO THE FINANCIAL STATEMENTS

## FOR THE FINANCIAL YEAR ENDED 31 DECEMBER 2022

## 4 Critical Accounting Judgements and Key Sources of Estimation Uncertainty (cont'd)

(b) Key sources of estimation uncertainty (cont'd)

#### Income taxes

The Group has exposure to income taxes in several jurisdictions. Significant judgement is involved in determining the Group-wide provision for income taxes. There are certain transactions and computations for which the ultimate tax determination is uncertain during the ordinary course of business. The Group recognises liabilities for expected tax issues based on estimates of whether additional taxes will be due. Where the final tax outcome of these matters is different from the amounts that were initially recognised, such differences will impact the income tax and deferred tax provisions in the year in which such determination is made.

The information on the Group's income tax and deferred tax provisions are disclosed in Note 11 and Note 17, respectively.

#### 5 Revenue from Contracts with Customers

The Group's revenue from sales of goods is disaggregated by principal geographical areas and timing of revenue recognition.

	Group		
	<u>2022</u>	<u>2021</u>	
	Rp'million	Rp'million	
Principal geographical markets			
Indonesia	1,205,274	1,239,603	
North Asia	1,000,924	901,584	
North America	836,558	1,327,385	
Singapore	277,956	85,917	
Malaysia	266,434	359,119	
Others	31,331	29,554	
Sales of goods – At a point in time	3,618,477	3,943,162	

## **6** Finance Income

Finance income mainly relates to interest income.

## AND ITS SUBSIDIARY COMPANIES

## NOTES TO THE FINANCIAL STATEMENTS

## FOR THE FINANCIAL YEAR ENDED 31 DECEMBER 2022

## 7 Other Income

Group		
<u>2022</u>	<u>2021</u>	
Rp'million	Rp'million	
18,399	1,708	
52,645	17,811	
5	28,596	
-	3,287	
71,049	51,402	
	2022 Rp'million 18,399 52,645 5	

## **8** Finance Expenses

	Group		
	<u>2022</u> <u>2021</u>		
	Rp'million	Rp'million	
Interest expense on:			
Bank borrowings	116,084	92,061	
Bank borrowings from a related party	7,107	7,847	
Amortisation of loan transaction costs	22,196	11,839	
Interest on lease liabilities	1,630	3,110	
Bank charges	8,526	8,396	
	155,543	123,253	

## 9 Other Expenses

	Group			
	<u>2022</u> <u>2021</u>			
	Rp'million	Rp'million		
Net foreign exchange differences*	101,040	6,907		
Amortisation of land use rights	7,203	7,548		
Property, plant and equipment written off	-	380		
Inventories written down to net realisable value	14,927	-		
Inventories written off	-	22,837		
Tax penalties	8,471	4,295		
Worker separation expenses	53	81		
Others	9,908	-		
	141,602	42,048		

<sup>\*</sup> Included were unrealised net fair value losses on foreign exchange forward contracts amounted to Rp2,116 million (2021: Rp2,509 million), the details of which are disclosed in Note 36.

## AND ITS SUBSIDIARY COMPANIES

## NOTES TO THE FINANCIAL STATEMENTS

## FOR THE FINANCIAL YEAR ENDED 31 DECEMBER 2022

## 10 (Loss)/Profit before Income Tax

	Group			
	2022 Rp'million	2021 Rp'million (Restated)		
The following items have been included in arriving at (loss)/profit before income tax: Audit fees:				
Auditor of the Company	1,597	1,443		
Other auditor – network firm	2,415	2,222		
Other auditors – non-network firm	11	10		
Factory overheads	945,538	1,039,502		
Salaries and employee benefits*:				
Directors' fees	3,141	3,015		
Salaries & bonuses	827,599	804,934		
Defined contribution plan benefits	52,064	62,905		
Employee other short-term benefits	11,891	3,497		
Equity-settled performance share plan	185	1,352		
Post-employment benefits	7,383	43,582		
	902,263	919,285		
Short-term leases expense	2,529	2,604		
Depreciation of property, plant and equipment	80,161	98,431		
Depreciation of right-of-use assets	16,785	16,758		

<sup>\*</sup> During the financial year, salaries and employee benefits allocated to cost of sales, selling expenses and general and administrative expenses amounted to Rp687,705 million (2021: Rp678,182 million), Rp31,432 million (2021: Rp24,371 million) and Rp183,126 million (2021: Rp216,732 million), respectively.

## AND ITS SUBSIDIARY COMPANIES

## NOTES TO THE FINANCIAL STATEMENTS

## FOR THE FINANCIAL YEAR ENDED 31 DECEMBER 2022

## 11 Income Tax

2022 2023	
<u>2022</u> <u>202</u>	<u>-</u>
Rp'million Rp'mill	ion
(Resta	ted)
Consolidated income statement	
Current income tax:	
Current year 3,243	5,799
Under provision in respect of prior years 4,875 10	),050
8118 10	5,849
Deferred tax:	
Origination and reversal of temporary differences 30,810	1,827
Income tax expense recognised in profit or loss 38,928 2	,676
Consolidated statement of comprehensive income	
Deferred tax:	
Net actuarial loss/(gain) on post-employment benefits 867 (1	,845)

A reconciliation between income tax and the product of accounting (loss)/profit multiplied by the applicable corporate tax rates for the financial year is as follows:

Loss)/Profit before income tax2022 Rp'million (Restated)2021 Rp'million (Restated)Tax at domestic rates applicable in the countries where the Group operates(46,299)6,070Non-deductible expenses15,1681,512Income not subject to tax(57)(108)Effect of partial tax exemption and tax relief-(183)Deferred tax assets not recognised for unutilised tax losses49,6344,335Reduction in previously recognised unutilised tax losses15,607-Under provision of income tax in respect of previous years4,87510,050Income tax expense recognised in profit or loss38,92821,676		Group			
(Loss)/Profit before income tax (213,495) 21,610  Tax at domestic rates applicable in the countries where the Group operates  Non-deductible expenses 15,168 1,512  Income not subject to tax (57) (108)  Effect of partial tax exemption and tax relief - (183)  Deferred tax assets not recognised for unutilised tax losses 49,634 4,335  Reduction in previously recognised unutilised tax losses 15,607 - Under provision of income tax in respect of previous years 4,875 10,050		<u>2022</u>	<u>2021</u>		
(Loss)/Profit before income tax  (213,495)  21,610  Tax at domestic rates applicable in the countries where the Group operates  Non-deductible expenses  Non-deductible expenses  Income not subject to tax  (57)  Effect of partial tax exemption and tax relief  Deferred tax assets not recognised for unutilised tax losses  Reduction in previously recognised unutilised tax losses  Under provision of income tax in respect of previous years  (46,299)  6,070  (108)  15,168  1,512  (183)  21,610		Rp'million	Rp'million		
Tax at domestic rates applicable in the countries (46,299) 6,070 where the Group operates  Non-deductible expenses 15,168 1,512  Income not subject to tax (57) (108)  Effect of partial tax exemption and tax relief - (183)  Deferred tax assets not recognised for unutilised tax losses 49,634 4,335  Reduction in previously recognised unutilised tax losses 15,607 - Under provision of income tax in respect of previous years 4,875 10,050			(Restated)		
where the Group operates  Non-deductible expenses  Income not subject to tax  Effect of partial tax exemption and tax relief  Deferred tax assets not recognised for unutilised tax losses  Reduction in previously recognised unutilised tax losses  Under provision of income tax in respect of previous years  15,168  1,512  (108)  - (183)  - 4,335  Reduction in previously recognised unutilised tax losses  15,607  - 10,050	(Loss)/Profit before income tax	(213,495)	21,610		
where the Group operates  Non-deductible expenses  Income not subject to tax  Effect of partial tax exemption and tax relief  Deferred tax assets not recognised for unutilised tax losses  Reduction in previously recognised unutilised tax losses  Under provision of income tax in respect of previous years  15,168  1,512  (108)  - (183)  - 4,335  Reduction in previously recognised unutilised tax losses  15,607  - 10,050					
Non-deductible expenses 15,168 1,512 Income not subject to tax (57) (108) Effect of partial tax exemption and tax relief - (183) Deferred tax assets not recognised for unutilised tax losses 49,634 4,335 Reduction in previously recognised unutilised tax losses 15,607 - Under provision of income tax in respect of previous years 4,875 10,050	**	(46,299)	6,070		
Income not subject to tax  Effect of partial tax exemption and tax relief  Deferred tax assets not recognised for unutilised tax losses  Reduction in previously recognised unutilised tax losses  Under provision of income tax in respect of previous years  (57)  (108)  4,335  15,607  -  10,050	where the Group operates				
Effect of partial tax exemption and tax relief  Deferred tax assets not recognised for unutilised tax losses  Reduction in previously recognised unutilised tax losses  Under provision of income tax in respect of previous years  (183)  49,634  4,335  15,607  -  10,050	Non-deductible expenses	15,168	1,512		
Deferred tax assets not recognised for unutilised tax losses  Reduction in previously recognised unutilised tax losses  Under provision of income tax in respect of previous years  49,634  4,335  -  10,050	Income not subject to tax	(57)	(108)		
Reduction in previously recognised unutilised tax losses 15,607 - Under provision of income tax in respect of previous years 4,875 10,050	Effect of partial tax exemption and tax relief	-	(183)		
Under provision of income tax in respect of previous years 4,875 10,050	Deferred tax assets not recognised for unutilised tax losses	49,634	4,335		
	Reduction in previously recognised unutilised tax losses	15,607	-		
Income tax expense recognised in profit or loss 38,928 21,676	Under provision of income tax in respect of previous years	4,875	10,050		
	Income tax expense recognised in profit or loss	38,928	21,676		

The corporate income tax applicable to the entities in Singapore is 17% (2021: 17%). The corporate income tax rate applicable to the subsidiaries in Indonesia is 22% (2021: 22%).

#### AND ITS SUBSIDIARY COMPANIES

#### NOTES TO THE FINANCIAL STATEMENTS

#### FOR THE FINANCIAL YEAR ENDED 31 DECEMBER 2022

## 11 Income Tax (cont'd)

#### Unutilised tax losses

As at 31 December 2022, the Group has unutilised tax losses of approximately Rp397,800 million (2021 (Restated): Rp243,100 million) which can be carried forward and used to offset against future taxable income of those entities of the Group in which the tax losses arose, subject to the agreement of the tax authorities and compliance of the relevant provisions of the tax legislation of the respective jurisdictions in which they operate.

Out of the aforesaid unutilised tax losses were amounts totalling Rp334,500 million (2021 (Restated): Rp118,400 million), of which deferred tax assets have not been recognised as it is not probable that there will be sufficient taxable profits to allow the deferred tax assets to be recovered.

The unutilised tax losses of the Group's entities in Singapore have no expiry date, while the unutilised tax losses of the Group's entities in Indonesia expires 5 years from the year the tax losses arose.

## Temporary differences on undistributed earnings

A deferred tax liability of approximately Rp14,112 million (2021: Rp12,524 million) has not been recognised in these financial statements for withholding taxes that would be payable on the undistributed earnings of the Group's foreign subsidiaries as the Group is able to control the timing of dividend distributions of the subsidiaries and has determined that these undistributed earnings will not be distributed in the foreseeable future.

## 12 Loss per Share

Basis loss per share are calculated by dividing the loss for the year attributable to owners of the Company by the weighted average number of ordinary shares outstanding during the financial year.

Diluted loss per share are calculated by dividing loss for the year attributable to owners of the Company by the weighted average number of ordinary shares outstanding during the financial year plus the weighted average number of ordinary shares that would be issued on the conversion of all dilutive potential ordinary shares into ordinary shares.

## AND ITS SUBSIDIARY COMPANIES

## NOTES TO THE FINANCIAL STATEMENTS

## FOR THE FINANCIAL YEAR ENDED 31 DECEMBER 2022

## 12 Loss per Share (cont'd)

The following reflects the loss and share data used in the computation of basic and diluted loss per share for the financial year:

	Group  2022 2021  Rp'million Rp'million (Restated)		
Loss of the year attributable to owners of the Company used in computation of loss per share	(252,889)	(7,790)	
	Number of or	rdinary shares	
Weighted average number of ordinary shares used for basic loss per share computation	2,396,316,684	2,389,911,661	
Effects of dilution: - Samko Timber Performance Share Plan	-	* -	
Weighted average number of ordinary shares used for diluted loss per share computation	2,396,316,684	2,389,911,661	

<sup>\*</sup> Diluted (loss) per share as at 31 December 2021 was the same as the basic (loss) per share because the potential ordinary shares were excluded from the weighted average number of ordinary shares used for diluted loss per share computation as their effect would be to decrease the (loss) per share and therefore was considered to be anti-dilutive.

## AND ITS SUBSIDIARY COMPANIES

## NOTES TO THE FINANCIAL STATEMENTS

## FOR THE FINANCIAL YEAR ENDED 31 DECEMBER 2022

## 13 Property, Plant and Equipment

		Construction in progress						
	Buildings and <u>improvements</u> Rp'million	Machinery and heavy <u>equipment</u> Rp'million	Electrical installations Rp'million	<u>Vehicles</u> Rp'million	Furniture, fixtures and equipment Rp'million	Buildings Rp'million	Machinery Rp'million	<u>Total</u> Rp'million
Group 2022								
Cost At 1 January 2022	361,380	1,339,260	53,396	53,318	170,939	139,344	28,687	2,146,324
Additions	1,081	1,524	-	92	2,484	247,618	173,386	426,185
Interest capitalised	-	-	-	-	-	21,136	-	21,136
Disposals	-	(5,753)	-	(834)	(69)	-	(325)	(6,981)
Reclassification from right-of-use assets	-	9,172	-	-	-	-	-	9,172
Reclassification	507	13,040	29	1,340	2,276	(2,886)	(14,306)	-
Translation realignment		-	-	9	219	-	-	228
At 31 December 2022	362,968	1,357,243	53,425	53,925	175,849	405,212	187,442	2,596,064
Accumulated depreciation and impairment								
At 1 January 2022	210,357	1,155,126	44,569	51,310	154,644	-	-	1,616,006
Depreciation charge for the year	15,578	51,490	2,131	1,318	9,644	-	-	80,161
Disposals	-	(1,080)	-	(831)	(60)	-	-	(1,971)
Reclassification from right-of-use assets	-	3,531	-	-	-	-	-	3,531
Reclassification	(46)	(1,509)	(90)	-	1,645	-	-	-
Translation realignment		-	-	9	214	-	-	223
At 31 December 2022	225,889	1,207,558	46,610	51,806	166,087	-	-	1,697,950
Net book value								
At 31 December 2022	137,079	149,685	6,815	2,119	9,762	405,212	187,442	898,114

## AND ITS SUBSIDIARY COMPANIES

## NOTES TO THE FINANCIAL STATEMENTS

## FOR THE FINANCIAL YEAR ENDED 31 DECEMBER 2022

## 13 Property, Plant and Equipment (cont'd)

			Construction in progress					
	Buildings	Machinery						
	and	and heavy	Electrical		Furniture, fixtures			
	<u>improvements</u>	<u>equipment</u>	<u>installations</u>	<u>Vehicles</u>	and equipment	<u>Buildings</u>	Machinery	<u>Total</u>
	Rp'million	Rp'million	Rp'million	Rp'million	Rp'million	Rp'million	Rp'million	Rp'million
Group								
2021								
Cost	262.020	1 226 110	52 402	52.406	150 455	50.605	21.652	2 0 47 100
At 1 January 2021	362,028	1,336,448	53,403	52,496	170,477	50,695	21,652	2,047,199
Additions	672	1,094	61	15	1,411	89,142	13,114	105,509
Disposals	(1,813)	(6,144)	(68)	(202)	(1,041)	-	-	(9,268)
Reclassification from right-of-use assets		1,878	-	987	-	-		2,865
Reclassification	493	5,984	-	27	68	(493)	(6,079)	<del>-</del>
Translation realignment		-	-	(5)	24	-	-	19
At 31 December 2021	361,380	1,339,260	53,396	53,318	170,939	139,344	28,687	2,146,324
Accumulated depreciation and impairment	105.105	4 400 505	12.051	~. · · · · ·	122.020			4 505 055
At 1 January 2021	196,426	1,102,527	42,061	51,234	133,028	-	-	1,525,276
Depreciation charge for the year	15,578	56,189	2,576	1,497	22,591	-	-	98,431
Disposals	(1,647)	(5,895)	(68)	(202)	(1,005)	-	-	(8,817)
Reclassification from right-of-use assets	-	1,091	-	-	-	-	-	1,091
Reclassification	-	1,214	-	(1,214)	-	-	-	-
Translation realignment		-	-	(5)	30	-	-	25
At 31 December 2021	210,357	1,155,126	44,569	51,310	154,644	-	-	1,616,006
Net book value								
At 31 December 2021	151,023	184,134	8,827	2,008	16,295	139,344	28,687	530,318

## AND ITS SUBSIDIARY COMPANIES

## NOTES TO THE FINANCIAL STATEMENTS

## FOR THE FINANCIAL YEAR ENDED 31 DECEMBER 2022

## 13 Property, Plant and Equipment (cont'd)

## **Depreciation**

During the financial year, depreciation charges allocated to cost of sales and general and administrative expenses amounted to Rp62,505 million (2021: Rp66,370 million) and Rp17,656 million (2021: Rp32,061 million), respectively

## Assets pledged as security

As at 31 December 2022, buildings and improvements, machinery and heavy equipment, and construction in progress for buildings and machinery with an aggregate carrying amount of Rp909,718 million (2021: Rp503,188 million) are pledged as collateral for the Group's interest-bearing loans (Note 28).

	Furniture, fixtures and equipment Rp'million
Company	
Cost	
At 1 January 2021	413
Additions	-
Translation reserve	5
At 31 December 2021	418
Additions	2
Translation reserve	43
At 31 December 2022	463
Accumulated depreciation At 1 January 2021 Depreciation charge for the year Translation reserve At 31 December 2021	405 2 5 412
Depreciation charge for the year	3
Translation reserve	43
At 31 December 2022	458
Net book value At 31 December 2022 At 31 December 2021	5

## AND ITS SUBSIDIARY COMPANIES

## NOTES TO THE FINANCIAL STATEMENTS

## FOR THE FINANCIAL YEAR ENDED 31 DECEMBER 2022

## 14 Investment in Subsidiaries

n
137
-
137
58)
_
58)
279
5

In 2022, the Company struck off its 100% owned subsidiary, PT Sempurna Kayu Abadi. The subsidiary had been dormant since prior years and the disposal had no significant impact to the Company or the Group.

Details of the subsidiaries of the Company at the end of the reporting period are set out below.

Name of subsidiary/ Country of incorporation	Principal activities		of effective rest held by mpany 2021 %
Held by the Company PT Sumber Graha Sejahtera (Indonesia) <sup>(1)</sup>	Production of plywood, laminated veneer lumber wood panels and wood based furniture	100	100
Samko Trading Pte. Ltd. (Singapore) <sup>(2)</sup>	Wholesale of plywood, sawn timber, logs and related products	100	100
Samko Forestry Pte. Ltd. (Singapore) <sup>(2)</sup>	Investment holding	100	100
Bioforest Pte. Ltd. (Singapore) (2)	Investment holding	100	100
PT Sempurna Kayu Abadi (Indonesia)	Dormant	-	100

## AND ITS SUBSIDIARY COMPANIES

## NOTES TO THE FINANCIAL STATEMENTS

## FOR THE FINANCIAL YEAR ENDED 31 DECEMBER 2022

## 14 Investment in Subsidiaries (cont'd)

Details of other significant subsidiaries of the Group at the end of the reporting period are set out below.

Name of subsidiary/ Country of incorporation Principal activities		Percentage equity inter the G	est held by
Held by Samko Trading <u>Pte. Ltd.</u> PT Anugrah Karunia Alam	Wholesale of plywood, sawn timber, logs and	100	100
(Indonesia) <sup>(1)</sup>	related products		
PT Alam Raya Makmur (Indonesia) <sup>(1)</sup>	Wholesale of plywood, sawn timber, logs and related products	100	100
Held by PT Sumber Graha Sejahtera and Samko Trading Pte Ltd PT Sempurna Graha Abadi (Indonesia) <sup>(1)</sup>	Investment holdings	100	100
Held by PT Sempurna Graha Abadi PT Sumber Graha Maluku (Indonesia) <sup>(1)</sup>	Investment holdings	51	51
Held by PT Sumber			
<u>Graha Maluku</u> PT Mangole Timber Producers (Indonesia) <sup>(1)</sup>	Production of plywood and wood based furniture	51	51
PT Kirana Cakrawala (Indonesia) <sup>(1)</sup>	Production of plywood and wood based furniture	51	51
PT Kalpika Wanatama	Production of plywood and wood	51	51
(Indonesia) <sup>(1)</sup> PT Bina Mahoni Utama	based furniture Production of plywood and wood	51	51
(Indonesia) <sup>(1)</sup> PT. Wiranusa Trisatrya (Indonesia) <sup>(1)</sup>	based furniture Production of plywood and wood based furniture	51	51

<sup>(1)</sup> Audited by Mirawati Sensi Idris, Jakarta – a member of Moore Global Network Limited.

<sup>(2)</sup> Audited/Reviewed by Moore Stephens LLP.

#### AND ITS SUBSIDIARY COMPANIES

#### NOTES TO THE FINANCIAL STATEMENTS

#### FOR THE FINANCIAL YEAR ENDED 31 DECEMBER 2022

## 14 Investment in Subsidiaries (cont'd)

#### Impairment testing

At the reporting date, management performed an impairment assessment of the Company's investment in PT Sumber Graha Sejahtera ("PT SGS"), as the carrying amount of the Company's investment in PT SGS amounting to Rp793,832 million (2021: Rp793,832 million), net of allowance for impairment loss of Rp1,904,846 million (2021: Rp1,904,846 million), exceeded the net assets of PT SGS as at that date.

The recoverable amount of PT SGS, the cash-generating unit, has been determined based on value in use calculations using cash flow forecast covering a five-year period. The discount rate applied to the cash flow forecast, forecasted growth rate, budgeted gross margin, and the terminal growth rate used to extrapolate cash flow projections beyond the five-year period are discussed below.

- (i) Revenue and budgeted margins for the five-year period are projected based on sales secured with customers along with forecasted demand with reference to past revenues earned and adjusted for forward-looking economic conditions for the first year and thereafter with a forecasted average annual revenue growth rate of 2% (2021: average annual revenue growth rate of 4%).
- (ii) Average annualised projection rate of 4% (2021: 5%) for overheads and other general expenses.
- (iii) Terminal growth rate of Nil (2021: Nil) has been used for terminal value.
- (iv) Discount rate of 14% (2021: 14%) which represents the current market assessment of the risks specific to PT SGS.

The recoverable amount of the investment in PT SGS is sensitive to the value in use calculations inputs such as forecasted sales prices and discount rate. A reduction of 1% in the forecasted sale prices or an increase of 1% in the discount rate would not result in impairment of the carrying amount of the Company's investment in PT SGS as at 31 December 2022.

#### AND ITS SUBSIDIARY COMPANIES

#### NOTES TO THE FINANCIAL STATEMENTS

#### FOR THE FINANCIAL YEAR ENDED 31 DECEMBER 2022

## 15 Biological Assets

	Group		
	<u>2022</u>	<u>2021</u>	
	Rp'million	Rp'million	
At fair value			
At 1 January	434,862	414,724	
Capitalisation of expenses	8,714	2,327	
Harvesting of trees	(686)	-	
Net gain in fair value less expected costs to sell	52,645	17,811	
At 31 December	495,535	434,862	

The Group's plantations located in Java, Sumatera and Sulawesi have total planted areas covering approximately 957 hectares (2021: 1,397 hectares). The Group's plantations located in Maluku have total planted areas covering approximately 31,900 hectares (2021: 30,352 hectares).

The Group's plantation trees in Java, Sumatera and Sulawesi consist of Gmelina Arborea, Paraserianthes Falcataria, Anthocepalus Cadamba and Tectona Grandis with 7% (2021: 17%) aged between 5-7 years (2021: between 5-7 years) and 93% (2021: 83%) aged more than 7 years (2021: more than 7 years). The Group's plantation trees in Maluku consist of Gmelina Arborea and Paraserianthes Falcataria which are aged more than 7 years.

As at 31 December 2022, biological assets with an aggregate carrying amount of Rp476,607 million (2021: Rp412,618 million) are pledged as collateral for the Group's interest-bearing loans (Note 28).

## Fair value measurement

The fair value of the biological assets is estimated with reference to an independent professional valuation using the present value of expected net cash flows from the biological assets.

The valuation for the Group's plantation trees in Java, Sumatera and Sulawesi is based on the following key assumptions and inputs:

- (i) No new planting or re-planting activities are assumed.
- (ii) The year of tree planting is between 5 to 13 years (2021: between 5 to 13 years).
- (iii) Estimated yield in cubic meter per hectare.
- (iv) Market price is derived from Java's average market log price per species.
- (v) Inflation rate is 2.81% (2021: 2.73%) based on the average of last 5 years (2021: 5 years).
- (vi) Discount rate is 12.02% (2021: 10.4%).

#### AND ITS SUBSIDIARY COMPANIES

## NOTES TO THE FINANCIAL STATEMENTS

## FOR THE FINANCIAL YEAR ENDED 31 DECEMBER 2022

## 15 Biological Assets (cont'd)

## Fair value measurement (cont'd)

The valuation for the Group's plantation trees in Maluku is based on the following key assumptions and inputs:

- (i) No new planting or re-planting activities are assumed.
- (ii) The year of tree planting is between 17 to 28 years (2021: between 17 to 28 years).
- (iii) Estimated yield in cubic meter per hectare.
- (iv) Market price is derived from Java's average market log price per species.
- (v) Inflation rate is 2.81% (2021: 2.73%) based on the average of last 5 years (2021: 5 years).
- (vi) Discount rate is 12.02% (2021: 10.4%).

## Financial risk

The Group is exposed to financial risk in respect of agricultural activity. The agricultural activity of the Group consists of the management of biological assets to produce marketable output. The primary financial risk associated with this activity occurs due to the length of time between expending cash on the purchase or planting and maintenance of biological assets and on harvesting and ultimately receiving cash from the sale of the marketable output. The Group plans for cash flow requirements for such activities.

## AND ITS SUBSIDIARY COMPANIES

## NOTES TO THE FINANCIAL STATEMENTS

## FOR THE FINANCIAL YEAR ENDED 31 DECEMBER 2022

## 16 Land Use Rights

Group		
<u>2022</u>	<u>2021</u>	
Rp'million	Rp'million	
130,308	129,307	
12,184	1,001	
142,492	130,308	
66,587	59,039	
7,203	7,548	
73,790	66,587	
68,702	63,721	
7,203	7,548	
13,980	13,980	
47,519	42,193	
	2022 Rp'million  130,308 12,184 142,492  66,587 7,203 73,790  68,702  7,203 13,980	

The land use rights (comprising 641 hectares (2021: 640 hectares) of land in Indonesia) are transferable and have a remaining tenure ranging from 1 to 52 years (2021: 1 to 52 years).

As at 31 December 2022, land use rights with an aggregate carrying amount of Rp59,041 million (2021: Rp54,163 million) are pledged as collateral for the Group's interest-bearing loans (Note 28).

## AND ITS SUBSIDIARY COMPANIES

## NOTES TO THE FINANCIAL STATEMENTS

## FOR THE FINANCIAL YEAR ENDED 31 DECEMBER 2022

## 17 Deferred Tax

Deferred tax at the end of the reporting period relates to the following:

	Group					
	Consolidated statement of			Consolidated		lated_other
	<u>financia</u>	l position	profit	or loss	comprehensive income	
	<u>2022</u>	<u>2021</u>	<u>2022</u>	<u>2021</u>	<u>2022</u>	<u>2021</u>
	Rp'million	Rp'million	Rp'million	Rp'million	Rp'million	Rp'million
		(Restated)		(Restated)		(Restated)
Deferred tax assets						
Unutilised tax losses*	13,922	28,989	(15,067)	1,555	-	-
Difference in post- employment benefits obligation	54,798	57,715	(2,050)	(2,204)	(867)	1,845
Allowance for incentives	-	-	-	(81)	-	-
Allowance for impairment loss of financial assets	3,000	3,000	-	2,404	-	-
Allowance for advances to suppliers	472	472	-	372	-	-
Effect of change in fair value of biological assets	7,713	7,713	-	1,787	-	-
Difference in depreciation for tax purposes	8,629	5,649	2,980	427	-	-
Allowance for inventory obsolescence	566	918	(352)	918	-	-
Other items	829	295	533	34	-	-
	89,929	104,751	•			
Deferred tax liabilities						
Effect of change in fair value of biological assets	(52,015)	(39,467)	(12,548)	(5,648)	_	_
Difference in accounting and tax treatment of leases	(18,386)	(14,080)	(4,306)	(4,391)	-	_
2 months and the desired of 100000	(70,401)	(53,547)	(.,500)	(1,0)1)		
	(,0,101)	(00,017)	=			
Deferred tax (charged)/credited to profit or loss/						
other comprehensive income*			(30,810)	(4,827)	(867)	1,845

<sup>\*</sup> The deferred tax assets arose from a subsidiary's unutilised tax losses roognised of approximately Rp63,282 million (2021: Rp131,768 million), which can be carried forward and it is probable to be used to offset against future taxable income of the subsidiary. The reduction in the recognised unutilised tax losses was consequent to a tax audit performed by the relevant tax authorities in the subsidiary's jurisdiction during the financial year.

## AND ITS SUBSIDIARY COMPANIES

## NOTES TO THE FINANCIAL STATEMENTS

## FOR THE FINANCIAL YEAR ENDED 31 DECEMBER 2022

## 18 Other Non-current Assets

	Gre	oup	Com	pany
	<u>2022</u> <u>2021</u>		<u>2022</u>	<u>2021</u>
	Rp'million	Rp'million	Rp'million	Rp'million
Advances for purchase of property, plant				
and equipment	-	38,391	-	-
Estimated claim for tax refund	10,354	24,693	-	-
Guarantee deposits – net	4,739	4,635	116	105
Other advances	19,965	24,803	-	
	35,058	92,522	116	105

## 19 Inventories

	Group		
	<u>2022</u>	<u>2021</u>	
	Rp'million	Rp'million	
Consolidated statement of financial position  At cost			
Raw materials	14,819	41,153	
Work in progress	441,138	339,424	
Indirect materials and spare parts	94,578	90,069	
At lower of cost and net realisable value			
Finished goods	529,348	372,399	
_	1,079,883	843,045	
Consolidated income statement			
Inventories recognised as an expense in cost of sales	1,389,770	1,655,804	

In 2022, the Group wrote down certain inventories to their net realisable values amounted to Rp14,927 million due to the decrease in selling prices.

In 2021, the Group had written off certain inventories amounted to Rp22,837 million due to a fire incident occurring in a subsidiary's premises.

As at 31 December 2022, inventories with an aggregate carrying amount of Rp922,510 million (2021: Rp706,611 million) are pledged as collateral for the Group's interest-bearing loans (Note 28).

## AND ITS SUBSIDIARY COMPANIES

## NOTES TO THE FINANCIAL STATEMENTS

## FOR THE FINANCIAL YEAR ENDED 31 DECEMBER 2022

## 20 Trade and Other Receivables

	Group		Com	pany
	<u>2022</u>	<u>2021</u>	<u>2022</u>	<u>2021</u>
	Rp'million	Rp'million	Rp'million	Rp'million
Trade receivables, net of allowance - Third parties	342,346	376,976	-	1,259
Other receivables, net of allowance				
- Third parties	114,588	151,283	8	5
- Subsidiaries		-	16,943	24,986
Total trade and other receivables	456,934	528,259	16,951	26,250
Less: Other receivables – Third parties (see below)	(109,499)	(114,952)	-	-
Add:				
Guarantee deposits - net (Note 18)	4,739	4,635	116	105
Restricted deposits (Note 23)	25	21	-	-
Cash at banks and on hand (Note 24)	26,882	39,586	692	478
Total financial assets carried at amortised costs	379,081	457,549	17,759	26,833

Trade receivables are non-interest bearing and are generally on 30 to 90 days credit terms.

As at 31 December 2022, trade receivables with an aggregate carrying amount of Rp105,487 million (2021: Rp140,640 million) are pledged as collateral for the Group's interest-bearing loans (Note 28).

The Group has purchase arrangements with certain suppliers of logs where the Group will fund the suppliers' machinery and offset by future delivery of logs from the suppliers. As at 31 December 2022, these receivables (included in other receivables – third parties) amounted to Rp109,499 million (2021: Rp114,952 million).

Other receivables from subsidiaries are non-trade related, unsecured, non-interest bearing and repayable on demand in cash.

At the end of the reporting period, trade and other receivables denominated in the currencies of which have exposure to foreign currency risk (Note 34(b)) are as follows:

	Gr	oup	Com	pany
	<u>2022</u> <u>2021</u>		<u>2022</u>	<u>2021</u>
	Rp'million	Rp'million	Rp'million	Rp'million
United States Dollar	58,799	85,156	-	-
Singapore Dollar	-	5	7,647	6,548
Malaysian Ringgit	_	769	-	

## AND ITS SUBSIDIARY COMPANIES

## NOTES TO THE FINANCIAL STATEMENTS

## FOR THE FINANCIAL YEAR ENDED 31 DECEMBER 2022

## 20 Trade and Other Receivables (cont'd)

The Group's and the Company's credit risk exposure in relation to trade receivables, grouped by geographical region, are set out in the provision matrix as presented below.

			Past due				
	Current	>30 days	> 60 days	> 90 days	> 365 days	Total	
			Rp'n	nillion			
C							
Group 2022							
Indonesia							
Expected credit loss rate	*	1%	7%	10%	100%		
Gross carrying amount	115,348	10,899	18,539	38,189	27,279	210,254	
Less: Loss allowance	*	*	*	$(5,897)^{(1)}$	(27,279)	(33,176)	
Other geographical areas	*	*	*	*	*		
Expected credit loss rate				·	2.005	160 162	
Gross carrying amount Less: Loss allowance	164,872	<sub>*</sub> 396	*	*	2,895	168,163	
Less: Loss allowance					(2,895)	(2,895)	
2021							
Indonesia							
Expected credit loss rate	*	5%	18%	19%	100%		
Gross carrying amount	87,643	5,920	3,321	35,629	9,807	142,320	
Less: Loss allowance	*	*	*	$(17,331)^{(1)}$	(9,807)	(27,138)	
Other geographical areas	*	*	*	*	*		
Expected credit loss rate	055 174	0.017	1 407	2.006	1 276	262 170	
Gross carrying amount Less: Loss allowance	255,174	2,217	1,497	2,906	1,376	263,170	
Less. Loss allowance					(1,376)	(1,376)	

<sup>\*</sup> Insignificant ECL rate/loss allowance.

<sup>&</sup>lt;sup>(1)</sup> Included in > 90 days were amounts of which 100% loss allowances have been recognised totalling Rp1,977 million (2021: Rp10,205 million).

## AND ITS SUBSIDIARY COMPANIES

## NOTES TO THE FINANCIAL STATEMENTS

## FOR THE FINANCIAL YEAR ENDED 31 DECEMBER 2022

## **20** Trade and Other Receivables (cont'd)

	Current	>30 days	> 60 days	> 90 days	Total
			Rp'million		
Company					
2022					
Other geographical areas					
Expected credit loss rate	*	*	*	100%	
Gross carrying amount	*	-	-	655	655
Less: Loss allowance	*	*	*	$(655)^{(1)}$	(655)
2021					
2021					
Other geographical areas					
Expected credit loss rate	*	*	*	100%	
Gross carrying amount	1,250	-	-	499	1,749
Less: Loss allowance	*	*	*	$(490)^{(1)}$	(490)

<sup>\*</sup> Insignificant ECL rate/loss allowances.

The movements in the allowance for impairment loss of trade and other receivables during the financial year are as follows:

	Gre	oup	Com	pany
	<u>2022</u> <u>2021</u>		<u>2022</u>	<u>2021</u>
	Rp'million	Rp'million	Rp'million	Rp'million
At 1 January	31,994	31,681	1,117	1,104
Allowance for/(Reversal of)				
impairment loss	9,648	(192)	108	-
Written-off	(2,273)	(138)	-	-
Translation realignment	540	643	121	13
At 31 December	39,909	31,994	1,346	1,117

As at 31 December 2022, the above loss allowances included Rp3,838 million and Rp201 million (2021: Rp3,480 million and Rp627 million) for other receivables of the Group and the Company, respectively.

<sup>(1)</sup> Included in > 90 days were amounts due more than 365 days of which 100% (2021: 98%) loss allowances have been recognised totalling Rp655 million (2021: Rp490 million).

## AND ITS SUBSIDIARY COMPANIES

## NOTES TO THE FINANCIAL STATEMENTS

## FOR THE FINANCIAL YEAR ENDED 31 DECEMBER 2022

## 21 Prepaid Operating Expenses

	Group		Company	
	<u>2022</u>	<u>2021</u>	<u>2022</u>	<u>2021</u>
	Rp'million	Rp'million	Rp'million	Rp'million
Value-added tax and income taxes	76,111	40.866	253	69
Insurance	17,362	14,257	63	57
Short-term leases	3,933	1,876	-	-
Promotion	3,862	-	-	-
Land title transfer fee	2,843	3,824		
Prepayment for logging permits	1,864	5,022	-	-
Freight	-	2,845	-	-
Others	3,495	9,307	413	375
	109,470	77,997	729	501

## **22** Advances to Suppliers

Group		Company	
<u>2022</u>	<u>2021</u>	<u>2022</u>	<u>2021</u>
Rp'million	Rp'million	Rp'million	Rp'million
304,750	-	-	-
6,301	15,570	-	-
5,025	5,503	-	-
2,972	14,116	-	-
-	15,191	-	-
22,493	22,382	38	13
341,541	72,762	38	13
	2022 Rp'million 304,750 6,301 5,025 2,972 - 22,493	2022 2021 Rp'million Rp'million  304,750 - 6,301 15,570 5,025 5,503 2,972 14,116 - 15,191 22,493 22,382	2022         2021         2022           Rp'million         Rp'million         Rp'million           304,750         -         -           6,301         15,570         -           5,025         5,503         -           2,972         14,116         -           -         15,191         -           22,493         22,382         38

The movements in the allowance for impairment loss of advances to suppliers during the financial year are as follows:

	Group		Company	
	2022 Rp'million	2021 Rp'million	2022 Rp'million	2021 Rp'million
At 1 January and 31 December	2,146	2,146	-	-

## AND ITS SUBSIDIARY COMPANIES

## NOTES TO THE FINANCIAL STATEMENTS

## FOR THE FINANCIAL YEAR ENDED 31 DECEMBER 2022

## 23 Restricted Deposits

Restricted deposits represent escrow accounts opened and maintained with a financial institution and are pledged as collateral for the Group's interest-bearing loans (Note 28).

At as 31 December 2022, restricted deposits denominated in United States Dollar of which have exposure to foreign currency risk (Note 34(b)) amounted to Rp14 million (2021: Rp4 million).

## 24 Cash at Banks and On Hand

	Group		Company	
	<u>2022</u>	<u>2021</u>	<u>2022</u>	<u>2021</u>
	Rp'million	Rp'million	Rp'million	Rp'million
Cash at banks Cash on hand	26,593 289	39,049 537	692	478
Cash and cash equivalents as per statement of cash flows	26,882	39,586	692	478
Interest rate per annum	0.1 - 2.0%	0.1 - 2.0%	0.1%	0.1%

Cash at banks earns interest at floating rates based on daily bank deposit rates.

At as 31 December 2022, cash at banks and on hand denominated in the currencies of which have exposure to foreign currency risk (Note 34(b)) are as follows:

	Group		Company	
	2022 Rp'million	2021 Rp'million	2022 Rp'million	2021 Rp'million
United States Dollar	18,485	20,279	-	_
Singapore Dollar	935	693	311	205

## AND ITS SUBSIDIARY COMPANIES

## NOTES TO THE FINANCIAL STATEMENTS

## FOR THE FINANCIAL YEAR ENDED 31 DECEMBER 2022

## 25 Trade and Other Payables

	Group		Company	
	<u>2022</u>	<u>2021</u>	<u>2022</u>	2021
	Rp'million	Rp'million	Rp'million	Rp'million
Trade payables				
- Third parties	623,543	511,213	-	-
- Related parties	-	3,220	-	-
- Subsidiaries	-	-	4,109	17,760
Other payables				
- Third parties	134,319	50,271	762	444
- Related parties	13	12	-	_
- Subsidiary	-	-	116	1,356
Total trade and other payables	757,875	564,716	4,987	19,560
Add:				
Other liabilities* (Note 26)	57,021	13,686	296,995	260,908
Loans and borrowings (Note 28)	2,361,710	1,517,398	_	-
Lease liabilities (Note 32)	20,228	32,622	-	-
Total financial liabilities		,		
carried at amortised cost	3,196,834	2,128,422	301,982	280,468
de de la constant de				

Excludes post-employment benefits and value-added tax.

Trade payables – third parties are non-interest bearing and are normally settled on 60-days credit terms.

Trade payables – related parties and subsidiaries are unsecured, non-interest bearing and repayable on demand in cash.

Other payables – subsidiary is non-trade related, unsecured, non-interest bearing and repayable on demand in cash.

As at 31 December 2022, trade and other payables denominated in currencies of which have exposure to foreign currency risk (Note 34(b)) are as follows:

	Group		Company	
	2022	<u>2021</u>	<u>2022</u>	<u>2021</u>
	Rp'million	Rp'million	Rp'million	Rp'million
United States Dollar	21,751	42,073	_	_
Singapore Dollar	1,004	740	770	464

## AND ITS SUBSIDIARY COMPANIES

## NOTES TO THE FINANCIAL STATEMENTS

## FOR THE FINANCIAL YEAR ENDED 31 DECEMBER 2022

## **26** Other Liabilities

	Group		Com	pany	
	<u>2022</u>	<u>2021</u>	<u>2022</u>	<u>2021</u>	
	Rp'million	Rp'million	Rp'million	Rp'million	
Current Accrual for operating expenses Accrued interest expense Post-employment benefits (Note 29) Value-added tax Others	46,093 10,843 24,691 1,935 85	9,863 3,733 24,620 3,033 90	2,443 - - 167	2,311 - - 151	
Cincis	83,647	41,339	2,610	2,462	
Non-current Amount due to a subsidiary	-	-	294,552	258,597	
Total other liabilities	83,647	41,339	297,162	261,059	
Balances denominated in currency of which have exposure to foreign currency risk (Note 34(b)): Singapore Dollar	2,698	2,479	2,443	2,311	

Amount due to a subsidiary is non-trade related, unsecured, non-interest bearing and not expected to be repaid within the next twelve months.

#### 27 Advances from Customers

	Group		Company	
	2022 Rp'million	2021 Rp'million	2022 Rp'million	2021 Rp'million
Local	2,896	4,650	-	_
Export	30,584	719	29	-
_	33,480	5,369	29	- ]

Advances from customers (contract liabilities) represent advances received from customers for sales of the Group's/Company's products.

#### AND ITS SUBSIDIARY COMPANIES

#### NOTES TO THE FINANCIAL STATEMENTS

#### FOR THE FINANCIAL YEAR ENDED 31 DECEMBER 2022

## **27** Advances from Customers (cont'd)

Significant changes in the contract liabilities during the financial year are disclosed as follows:

	Gr	oup	Company		
	<u>2022</u>	<u>2022</u> <u>2021</u>		<u>2021</u>	
	Rp'million	Rp'million	Rp'million	Rp'million	
Advances from customers recognised as revenue Advance payments received for	5,369	4,361	-	757	
goods not yet transferred	(33,480)	(5,369)	(29)	_	

## 28 Loans and Borrowings

	Group		
	<u>2022</u>	<u>2021</u>	
	Rp'million	Rp'million	
Current			
Interest-bearing short-term bank loans <sup>(1)(2)</sup>	1,305,696	1,013,325	
Interest-bearing long-term bank loans – current portion <sup>(2)(3)</sup>	130,117	31,201	
	1,435,813	1,044,526	
Non-current Interest-bearing long-term bank loans			
– non-current portion <sup>(2)</sup>	849,131	401,223	
Interest-bearing term notes <sup>(2)</sup>	76,766	71,649	
	925,897	472,872	
Total loans and borrowings	2,361,710	1,517,398	

<sup>(1)</sup> Included in the interest-bearing short-term bank loans, an amount of Rp73,913 million (2021: Rp50,924 million) is bank borrowings from a related party, PT Bank Sahabat Sampoerna.

<sup>(2)</sup> Included in the interest-bearing bank loans and term notes were deferred transaction costs netted-off of Rp9,638 million (2021: Rp6,299 million) and Rp11,454 million (2021: Rp29,243 million), classified under current and non-current liabilities, respectively, which are amortised over the terms of repayment of the respective loans and borrowings.

#### AND ITS SUBSIDIARY COMPANIES

#### NOTES TO THE FINANCIAL STATEMENTS

#### FOR THE FINANCIAL YEAR ENDED 31 DECEMBER 2022

#### 28 Loans and Borrowings (cont'd)

(a) Interest-bearing loans

 $\begin{array}{c} \textbf{Group} \\ \underline{2022} & \underline{2021} \\ \text{Rp'million} & \text{Rp'million} \end{array}$ 

603,518

1,053,945

(i) Total syndicate loans facilities from PT Bank OCBC NISP Tbk and OCBC Limited up to US\$2,000,000 (approximately Rp31,462 million) (2021: US\$26,395,000 (approximately Rp 376,630 million)) and Rp336,050 million (2021: Rp543,850 million) comprising term loans, demand loans, pre-shipment financing and bill purchase, post import financing non letter of credit or trade purchase financing, bank guarantee and foreign exchange line which incur interest at 1 month LIBOR plus 3.5% (2021: 1 month LIBOR plus 3.5%) and lender prime lending rate of 8.75% - 9.25% (2021: lender prime lending rate of 9.25% - 9.75%) per annum, respectively.

Total bilateral loan facilities from PT Bank OCBC NISP Tbk up to Rp223,000 million and US\$22,000,000 (approximately Rp346,082 million) (2021: up to Rp223,000 million and US\$2,000,000 (approximately Rp28,538 million)) comprising term loan, pre-shipment financing, letter of credit/SKBDN facility, demand loan and trade financing facility.

Term loan under bilateral loan facility of Rp150,000 million (2021: Rp150,000 million) incur interest at lender prime lending rate of 9% - 9.25% (2021: lender prime lending rate of 9.25% - 9.75%) per annum and repayable on monthly installments, commencing from June 2021.

Pre-shipment financing under bilateral loan facility of Rp58,000 million (2021: Rp58,000 million) incur interest at lender prime lending rate of 8.75% - 9.25% (2021: lender prime lending rate of 9.25% - 9.75%) per annum and is repayable within 75 days after withdrawal.

Letter of credit/SKBDN facility of Rp15,000 million (2021: Rp15,000 million) incur commission fee at 0.25% - 0.5% (2021: 0.25% - 0.5%) per quarter.

Demand loan facility of US\$2,000,000 (2021: US\$2,000,000) incur interest at 1 month LIBOR plus 3.5% per annum.

#### AND ITS SUBSIDIARY COMPANIES

#### NOTES TO THE FINANCIAL STATEMENTS

#### FOR THE FINANCIAL YEAR ENDED 31 DECEMBER 2022

#### 28 Loans and Borrowings (cont'd)

(a) Interest-bearing loans (cont'd)

 $\begin{array}{cc} \textbf{Group} \\ \underline{2022} & \underline{2021} \\ \textbf{Rp'million} & \textbf{Rp'million} \end{array}$ 

(i) (cont'd)

Trade receivables financing facility under bilateral loan facility of US\$20,000,000 (approximately Rp314,620 million) (2021: Nil) incur interest at 1 month LIBOR plus 3.5% per annum.

Term loans under syndicate loans facilities in 2021 consist of US\$24,395,000 (approximately Rp348,092 million) and Rp209,300 million incur interest at 1 month LIBOR plus 4.25%, and lender prime lending rate of 9.25% - 9.75% per annum, respectively. Term loans are repayable on monthly installments. The US\$ and Rp term loans facilities have been fully repaid in March and May 2021.

Total loan facilities from PT Bank OCBC NISP Tbk for Mangole Project up to US\$75,000,000 (approximately Rp1,179,825 million) (2021: US\$75,000,000 (approximately Rp1,070,175 million)) comprising term loans and demand loans. Term loans facilities consist of US\$65,000,000 (2021: US\$65,000,000) incur interest at 3 month LIBOR plus 3.5% plus adjustable margin (2021: 3 month LIBOR plus 3.5% plus adjustable margin) per annum and repayable on quarterly installments within 8 years from the first withdrawal date. Demand loans facilities consist of US\$10,000,000 (2021: US\$10,000,000) incur interest at 1 month LIBOR plus 3.25% and lender prime lending rate of 9.25% (2021: 1 month LIBOR plus 3.25% and lender prime lending rate of 9.25%) per annum, and repayable every 45 days since withdrawal date.

The bank facilities include financial covenants which require a group of subsidiaries to maintain EBITDA to debt service ratio not less than 1.25 times (2021: not less than 1.25 times), adjusted leverage ratio not more than 2.5 times (2021: not more than 2.5 times), consolidated debt to EBITDA not more than 5.5 times (2021: not more than 5.5 times), loan to value ratio not more than 75% (2021: not more than 75%), and adjusted current ratio not less than 1 time (2021: not less than 1 time).

(ii) US\$5,000,000 (2021: US\$5,000,000) multi-currency specific advance facility from OCBC Limited and payable within 1 - 3 months. Interest rate per annum to be agreed at each withdrawal of advance.

78,655 71,345

#### AND ITS SUBSIDIARY COMPANIES

#### NOTES TO THE FINANCIAL STATEMENTS

#### FOR THE FINANCIAL YEAR ENDED 31 DECEMBER 2022

## 28 Loans and Borrowings (cont'd)

(a) Interest-bearing loans (cont'd)

	so coming round (com a)		
		Gre	oup
		2022 Rp'million	2021 Rp'million
	(cont'd)		
(iii)	Rp75,000 million (2021: Rp60,000 million) revolving overdraft facility from PT Bank Sahabat Sampoerna and is repayable in 12 months from the date of withdrawal and incur interest at 12% - 13.5% (2021: 13.5%) per annum.	73,913	50,924
(iv)	Total loan facilities from PT Bank CTBC Indonesia up to US\$6,000,000 (approximately Rp94,386 million) (2021: US\$7,000,000 (approximately Rp85,134 million)) comprise of short-term loan for working capital and procurement facilities and foreign exchange line. These facilities are repayable within 4 months from the date of withdrawal and incur interest at 5% - 6.75% (2021: 5% - 5.25%) per annum for US\$ loan and 9.75% - 11% (2021: 9.75% - 10%) per annum for Rp loan. The loans facilities have been fully repaid in January 2023.	93,265	85,134
	The bank facilities include financial covenants which require the lenders to maintain EBITDA to debt service ratio not less than 1.25 times (2021: not less than 1.1 time), debt to equity ratio not		

lenders to maintain EBITDA to debt service ratio not less than 1.25 times (2021: not less than 1.1 time), debt to equity ratio not more than 1.5 times (2021: not more than 1.5 times), debt to EBITDA ratio not more than 5 times (2021: not more than 5 times), current ratio not less than 1 time (2021: not less than 1 time), and total amount of trade receivables, inventories, and advance to suppliers, minus trade payables more than the outstanding working capital loan.

(v) US\$20,000,000 (2021: US\$20,000,000) from PT Bank Woori Sahabat Indonesia 1906 Tbk general financing facility repayable in quarterly installments and incur interest at 3-month LIBOR plus 3.75% (2021: 3-month LIBOR plus 3.75%) per annum.

The loan includes financial covenants which require the lenders to maintain EBITDA to interest expense ratio not less than 1.2 times (2021: not less than 1.2 times) and debt to asset ratio not more than 50% (2021: not more than 50%).

## AND ITS SUBSIDIARY COMPANIES

## NOTES TO THE FINANCIAL STATEMENTS

## FOR THE FINANCIAL YEAR ENDED 31 DECEMBER 2022

## 28 Loans and Borrowings (cont'd)

(a) Interest-bearing loans (cont'd)

IIICI	est-ocaring loans (cont u)		
		Gro 2022 Rp'million	oup 2021 Rp'million
(vi)	3-year term (2021: 3-year term) of private placement of medium-term notes up to US\$20,000,000 (2021: US\$20,000,000). The medium-term notes are repayable in 36 months from date of issuance and incur interest at fixed rates of 8.5% (2021: 8.5%) per annum for US\$ term note and 13% (2021: 13%) per annum for Rp term note.	76,766	71,649
(vii)	Total facilities from PT Bank BCA Tbk up to US\$15,000,000 (2021: US\$15,000,000) comprise of time loan revolving loan for working capital and foreign exchange line. These facilities are repayable in 12 months from the credit signing date and incur interest at 5% (2021: 5%) per annum.	157,308	142,547
	The bank facilities include financial covenants which require the lenders to maintain EBITDA to debt service ratio not less than 1 time (2021: not less than 1 time), debt to equity ratio not more than 2.5 times (2021: not more than 2.5 times), debt to EBITDA not more than 5.5 times for 2022, and total amount of trade receivables, inventories, and advance to suppliers, minus trade payables more than the outstanding short term bank loan.		
(viii)	Total loans facilities from PT Bank Mandiri Tbk up to US\$40,000,000 (2021: US\$40,000,000) comprising term loans, demand loans, and foreign exchange line. Term loans facilities consist of US\$15,000,000 (approximately Rp235,965 million) incur interest at 4.25% - 6.25% (2021: 4.25%) per annum and repayable within 5 years from the credit signing date, working capital facilities of US\$15,000,000 (2021: US\$15,000,000), incur interest at 4% - 5.5% (2021: 4%) per	352,565	214,035

The bank facilities include financial covenants which require a group of subsidiaries to maintain EBITDA to debt service ratio not less than 100% (2021: not less than 100%), debt to equity ratio not more than 400% (2021: not more than 400%), current ratio not less than 100% (2021: not less than 100%), and to maintain positive net worth.

annum and repayable within 1 year from the credit signing date, and foreign exchange line facilities up to US\$10,000,000

(2021: US\$10,000,000), respectively.

#### AND ITS SUBSIDIARY COMPANIES

### NOTES TO THE FINANCIAL STATEMENTS

## FOR THE FINANCIAL YEAR ENDED 31 DECEMBER 2022

## 28 Loans and Borrowings (cont'd)

(a) Interest-bearing loans (cont'd)

	Group		
	2022 Rp'million	2022 Rp'million	
(ix) Rp200,000 million revolving overdraft facility from PT Bank Capital Tbk and is repayable in 12 months from the date of signing and incur interest at 10% per annum.	200,000	-	
Total interest-bearing loans	2,361,710	1,517,398	
	<b>Gro</b> 2022	oup 2021	
	Rp'million	Rp'million	
Effective interest rates per annum: US\$ loans and borrowings	4% - 7.49%	2.9% - 5.22%	
Rp loans and borrowings	8.75% - 13.5%	9.35% - 13.5%	
Repayable:			
Within one year	1,435,813	1,044,526	
Between two and five years	925,897	472,872	
	2,361,710	1,517,398	
Balances denominated in currency of which have exposure to foreign currency risk (Note 34(b)):			
United States Dollar	1,447,402	816,521	

The interest-bearing bank loans are secured over the Group's buildings and improvements, machinery and heavy equipment, and construction in progress of buildings and machinery (Note 13), biological assets (Note 15), land use rights (Note 16), inventories (Note 19), trade receivables (Note 20), and restricted deposits (Note 23) hold by certain subsidiaries. Further, all other assets of these subsidiaries are on negative pledge to the relevant lenders and some restrictions on dividend payment are imposed on them.

#### AND ITS SUBSIDIARY COMPANIES

#### NOTES TO THE FINANCIAL STATEMENTS

#### FOR THE FINANCIAL YEAR ENDED 31 DECEMBER 2022

## 28 Loans and Borrowings (cont'd)

(a) Interest-bearing loans (cont'd)

#### Financial covenants

During the current financial year, a subsidiary of the Group has not met certain financial ratio covenants as set out in the loan agreements with certain banks, but the relevant banks have granted the subsidiary waivers of having to comply with such financial ratio covenants up to 31 December 2023. Accordingly, the related long-term loans amounting to Rp513,523 million (2021: Rp89,175 million) continues to be classified under non-current liabilities as at year end.

Management is of the opinion that the foregoing banks will continue to support the subsidiary notwithstanding the non-compliance with the financial ratio covenants, which is technical in nature, and moreover, there were no loan repayment default by the subsidiary for the related loans.

### (b) Reconciliation of liabilities arising from financing activities

A reconciliation of liabilities arising from financing activities is as follows:

		<u>Cash</u> t	<u>flows</u>	Non-cash	changes	
				Foreign		
	Beginning			exchange	Non-cash	Ending
	<u>balance</u>	Proceeds <sup>(1)</sup>	<u>Repayments</u>	<u>movement</u>	items <sup>(2)</sup>	<u>balance</u>
	Rp'million	Rp'million	Rp'million	Rp'million	Rp'million	Rp'million
Group						
<u>2022</u>						
Interest-bearing loans:						
Short-term loans	988,454	4,866,554	(4,236,101)	81,904	27,704	1,728,515
Long-term loan	406,371	110,876	(67,595)	32,865	-	482,517
Medium-term notes	71,649	-	=	4,386	731	76,766
Bank overdraft	50,924	548,697	(525,606)	=	-	74,015
	1,517,398	5,526,127	(4,829,302)	119,155	28,435	2,361,813
Lease liabilities	32,622	-	(34,198)	433	21,371	20,228
=	1,550,020	5,526,127	(4,863,500)	119,588	49,806	2,382,041

#### AND ITS SUBSIDIARY COMPANIES

## NOTES TO THE FINANCIAL STATEMENTS

## FOR THE FINANCIAL YEAR ENDED 31 DECEMBER 2022

## 28 Loans and Borrowings (cont'd)

(b) Reconciliation of liabilities arising from financing activities (cont'd)

A reconciliation of liabilities arising from financing activities is as follows: (cont'd)

		<u>Cash</u> t	<u>flows</u>	Non-cash	changes	
	Beginning <u>balance</u> Rp'million	Proceeds <sup>(1)</sup> Rp'million	Repayments Rp'million	Foreign exchange movement Rp'million	Non-cash <u>items</u> <sup>(2)</sup> Rp'million	Ending <u>balance</u> Rp'million
Group 2021						
Interest-bearing loans:						
Short-term loans	1,190,130	4,547,066	(4,766,462)	6,724	10,996	988,454
Long-term loan	150,000	286,140	(31,302)	1,533	-	406,371
Medium-term notes	70,426	-	-	492	731	71,649
Bank overdraft	24,974	347,918	(321,968)	-	-	50,924
	1,435,530	5,181,124	(5,119,732)	8,749	11,727	1,517,398
Lease liabilities	90,450	-	(59,476)	459	1,189	32,622
	1,525,980	5,181,124	(5,179,208)	9,208	12,916	1,550,020

<sup>(1)</sup> The proceeds of interest-bearing bank loans net of transaction costs of Rp10,109 million (2021: Rp38,773 million).

## 29 Post-Employment Benefits

The amount included in the consolidated statement of financial position arising from the Group's obligation in respect of its defined benefit pension plan is as follows:

	2022 Rp'million	Group 2021 Rp'million (Restated)	1.1.2021 Rp'million (Restated)
Post-employment benefits liabilities:			
Current portion (Note 26)	24,691	24,620	27,949
Non-current portion	224,393	237,723	232,984
	249,084	262,343	260,933

<sup>(2)</sup> Mainly relates to amortisation of deferred transaction costs and interests.

### AND ITS SUBSIDIARY COMPANIES

#### NOTES TO THE FINANCIAL STATEMENTS

#### FOR THE FINANCIAL YEAR ENDED 31 DECEMBER 2022

## 29 Post-Employment Benefits (cont'd)

The Group calculates and records post-employment benefits for its qualified employees based on Indonesia Labour Law No. 13/2003 dated March 2003. As at 31 December 2022, the number of employees entitled to the post-employment benefits was 6,868 (2021: 5,288).

The Group also has a defined contribution pension plan that covers certain permanent employees. This defined contribution pension plan is managed and administered by Dana Pensiun Manulife Indonesia which was established by the Group to manage the assets, generate investment income and pay the post-employment benefits to the employees.

The following tables summarise the components of provision for post-employment benefits included in the consolidated statement of financial position:

	Group	
	<u>2022</u>	<u>2021</u>
	Rp'million	Rp'million
		(Restated)
D . 1		
Post-employment benefits liabilities		
At 1 January	262,343	251,277
Post-employment benefits expense (see below)	7,383	43,582
Actual payments during the year:		
Employees	(14,700)	(44,466)
Dana Pensiun Manulife Indonesia	(2,000)	(3,000)
Actuarial (gain)/loss during the year (see below)	(3,942)	14,950
At 31 December	249,084	262,343

## AND ITS SUBSIDIARY COMPANIES

## NOTES TO THE FINANCIAL STATEMENTS

## FOR THE FINANCIAL YEAR ENDED 31 DECEMBER 2022

## 29 Post-Employment Benefits (cont'd)

The following table summarises the components of provision for post-employment benefits included in the consolidated income statement:

	Group		
	<u>2022</u>	<u>2021</u>	
	Rp'million	Rp'million	
	_	(Restated)	
Post-employment benefits expense			
Current service costs	27,088	29,897	
Past service costs	(52,071)	-	
Interest costs	14,117	13,685	
Present value of new employee registered	18,249	-	
	7,383	43,582	

The following table summarises the re-measurements, comprising of actuarial gains and losses, recognised in other comprehensive income:

	Group	
	2022	2021
	Rp'million	Rp'million
		(Restated)
Actuarial (gain)/loss during the year before tax	3,942	(14,950)
Tax (charge)/credit	(867)	1,845
Actuarial (gain)/loss during the year after tax	3,075	(13,105)

The cost of providing post-employment benefits is calculated by an independent actuary, using the following key assumptions:

		Group	
	<u>2022</u>	<u>2021</u>	
	Rp'million	Rp'million	
	(Restated)	(Restated)	
Discount rate per annum	7.07% - 7.38%	7.28% - 7.56%	
Mortality table*	TMI III $-2011$	TMI III – 2011	
Rate of increase in compensation per annum	8%	8%	
Retirement age	55 years old	55 years old	

<sup>\*</sup> TMI III – 2011 refers to the Table of Mortality in Indonesia.

## AND ITS SUBSIDIARY COMPANIES

## NOTES TO THE FINANCIAL STATEMENTS

## FOR THE FINANCIAL YEAR ENDED 31 DECEMBER 2022

## 29 Post-Employment Benefits (cont'd)

The sensitivity analysis below has been determined based on reasonably possible changes of the below key assumption on the post-employment benefits at the end of the reporting period, assuming if all other assumptions are held constant.

	Present <u>of oblig</u> <u>2022</u> Rp'million		Curre service 2022 Rp'million	
As reported using discount rate of 7.07% - 7.38% (2021: 7.28% - 7.56%) per	240.094	2/2 242	7.202	42.592
annum	249,084	262,343	7,383	43,582
Increase by 100				
basis points	234,454	238,804	1,109	28,366
Decrease by 100				
basis points	271,534	301,787	1,109	28,366

## 30 Share Capital

	Group and Company			
	<u>202</u>	<u>22</u>	<u>202</u>	<u>21</u>
	Number of ordinary shares	Rp'million	Number of ordinary shares	Rp'million
Issued and fully paid:				
At 1 January	2,395,703,563	542,889	2,384,836,283	539,028
Issuance of shares under	12,467,532	2,824	10,867,280	3,861
Samko Timber Performance Share Plan (Note 31(a))				
At 31 December	2,408,171,095	545,713	2,395,703,563	542,889

The holders of ordinary shares are entitled to receive dividends as and when declared by the Company. All ordinary shares have no par value and carry one vote per share without restriction.

#### AND ITS SUBSIDIARY COMPANIES

#### NOTES TO THE FINANCIAL STATEMENTS

#### FOR THE FINANCIAL YEAR ENDED 31 DECEMBER 2022

## 31 Other Reserves and Non-controlling Interests

#### (a) Other reserves

#### Restructuring reserve

Restructuring reserve of the Group represents the difference between the nominal value of shares issued in exchange for the nominal value of shares and reserves of subsidiaries acquired under common control, in accordance with the principles of merger accounting.

#### Premium paid on acquisition of non-controlling interests

Premium paid on acquisition of non-controlling interest of the Group represents the difference between the consideration paid and the nominal value of shares and reserves acquired.

## Performance Share Plan ("PSP") reserve

Performance share plan reserve represents the equity-settled share awards granted to employees under the Samko Timber Performance Share Plan (the "Samko PSP"). The reserve is made up of the cumulative value of services received from employees recorded over the vesting period commencing from the grant date of equity-settled share awards, and is reduced by the expiry or release of the share awards.

On 29 August 2018, the Company had granted 21,653,058 of share awards ("2018 Awards") under the Samko PSP to Riko Setyabudhy Handoko, Executive Director and Chief Executive Officer of the Company (the "CEO") for his performance from 2016 to 2018, subject to certain vesting periods as disclosed below.

	Number of
Group/Company	share awards
<u>2018 Awards</u>	
- Vest on 29 August 2018	3,100,000
- Vest on 27 June 2020	7,685,778
- Vest on 27 June 2021	10,867,280_
	21,653,058

On 13 September 2019, the Company had granted an additional 12,467,532 of share awards ("2019 Awards") under the Samko PSP to the CEO for his performance in 2019, subject to the vesting period as disclosed below.

	Number of
Group/Company	share awards
2019 Awards	
- Vest on 27 June 2022	12,467,532

No share awards were granted during the current financial year.

#### AND ITS SUBSIDIARY COMPANIES

#### NOTES TO THE FINANCIAL STATEMENTS

#### FOR THE FINANCIAL YEAR ENDED 31 DECEMBER 2022

## 31 Other Reserves and Non-controlling Interests (cont'd)

(a) Other reserves (cont'd)

Performance Share Plan ("PSP") reserve (cont'd)

Share awards granted and released during the financial year, and share awards outstanding as at the end of the financial year, are as follows:

	At the beginning	Share	Share awards	At the
	<u>of year</u>	awards granted	<u>released</u>	end of year
Group/Company 2022				
2019 Awards	12,467,532	_	(12,467,532)	
<u>2021</u>				
2019 Awards	12,467,532	_	-	12,467,532
2018 Awards	10,867,280	-	(10,867,280)	

During the current financial year, 12,467,532 (2021: 10,867,280) of share awards were released and no more outstanding share awards at the end of the reporting date (2021: 12,467,532).

Movements in the performance share plan reserve of the Group during the financial year are disclosed in the Group's consolidated statement of changes in equity.

### Fair value measurement

The fair value of the PSP granted was estimated by management using the last traded price as at the date of grant less the present value of expected dividend during the vesting period as a valuation basis.

The relevant inputs to the fair value model and the fair value of the share awards determined as at the date of grant are shown below.

	<u>2019 Award</u>	<u>2018 Award</u>
Dividend yield (%)	Nil	Nil
Expected volatility (%)	Nil	Nil
Last traded share price (S\$ cents)	0.020	0.020
Last traded share price	(Rp209)	(Rp209)

#### AND ITS SUBSIDIARY COMPANIES

#### NOTES TO THE FINANCIAL STATEMENTS

#### FOR THE FINANCIAL YEAR ENDED 31 DECEMBER 2022

## 31 Other Reserves and Non-controlling Interests (cont'd)

#### (a) Other reserves (cont'd)

#### Foreign currency translation reserve

Foreign currency translation reserve of the Group/Company represents exchange differences arising from the translation of the financial statements of the group entities' operations whose functional currencies are different from that of the Group's presentation currency.

Movements in the foreign currency translation reserve of the Group during the financial year are disclosed in the Group's consolidated statement of changes in equity.

## (b) Non-controlling interests

Movements in the non-controlling interests during the financial year are disclosed in the Group's consolidated statement of changes in equity.

The Group has the following subsidiary that has material non-controlling interests ("NCI") at the end of the reporting period:

Proportion of

Name of subsidiary	ownership interest and voting rights held by NCI	Profit/(Loss) allocated to NCI Rp'million	Other comprehensive (loss)/income allocated to NCI Rp'million	Accumulated NCI Rp'million
2022 PT Sumber Graha Maluku and its	49%	14,319	(48)	330,382
subsidiaries* Individual immaterial subsidiaries with NCI		994	(60)	3,128
		15,313	(108)	333,510
2021 (restated) PT Sumber Graha Maluku and its	49%	9,413	80	316,111
subsidiaries* Individual immaterial subsidiaries with NCI		(1,689)	(30)	2,194
		7,724	50	318,305

<sup>\*</sup> Group entities refer to Note 14.

#### AND ITS SUBSIDIARY COMPANIES

#### NOTES TO THE FINANCIAL STATEMENTS

#### FOR THE FINANCIAL YEAR ENDED 31 DECEMBER 2022

## 31 Other Reserves and Non-controlling Interests (cont'd)

#### (b) Non-controlling Interests (cont'd)

Summarised consolidated financial information in respect of PT Sumber Graha Maluku and its subsidiaries is set out as below. The summarised financial information below represents amounts before intragroup elimination.

	<u>2022</u>	<u>2021</u>
	Rp'million	Rp'million
		(Restated)
Non-current assets	1,006,129	581,912
Current assets	398,795	244,356
Non-current liabilities	(621,904)	(134,971)
Current liabilities	(99,491)	(37,055)
Equity attributable to equity holder of the Company	352,993	338,131
Non-controlling interests	330,390	316,111
Revenue	-	-
Profit and other comprehensive income for the year	29,141	19,373
Profit and comprehensive income for the year:		
Allocated to the equity holder of the Company	14,862	9,880
Allocated to NCI	14,279	9,493
	29,141	19,373
Net cash flows generated from operating activities	65,729	80,686
Net cash flows used in investing activities	(646,962)	(133,176)
Net cash flows generated from financing activities	579,148	49,058
Net cash outflow	(2,085)	(3,432)

#### 32 Leases

## The Group as a lessee

## (a) Nature of the Group's leasing activities

The Group has entered into leases of buildings in respect of its offices in Indonesia and Singapore. The Group also leases machinery and heavy equipment and vehicles for its manufacturing division. These leases do not have extension options. The Group is prohibited from selling, pledging or subleasing the underlying leased assets, and is required to maintain the assets in good condition.

## AND ITS SUBSIDIARY COMPANIES

## NOTES TO THE FINANCIAL STATEMENTS

## FOR THE FINANCIAL YEAR ENDED 31 DECEMBER 2022

## 32 Leases (cont'd)

The Group as a lessee (cont'd)

(b) Carrying amount of right-of-use assets

	Group	
	<u>2022</u>	<u>2021</u>
	Rp'million	Rp'million
Buildings	19,062	9,753
Machinery and heavy equipment	64,599	76,948
Vehicles	2,489	-
	86,150	86,701

The additions of right-of use assets during the financial year are as below.

	Group	
	<u>2022</u> Rp'million	2021 Rp'million
Buildings Machinery and heavy equipment*	18,976	1,189 22
Vehicles	2,715	743
	21,691	1,954

(c) Amounts recognised in profit or loss

. ,	Group		
	<u>2022</u>	<u>2021</u>	
	Rp'million	Rp'million	
Depreciation charge for the year:			
Buildings	9,815	8,856	
Machinery and heavy equipment	6,743	7,738	
Vehicles	227	164	
	16,785	16,758	
Interest on loose lightlities (Note 9)	1 620	2 110	
Interest on lease liabilities (Note 8)	1,630	3,110	
Short-term leases expense (Note 10)	2,529	2,604	

#### AND ITS SUBSIDIARY COMPANIES

### NOTES TO THE FINANCIAL STATEMENTS

#### FOR THE FINANCIAL YEAR ENDED 31 DECEMBER 2022

## 32 Leases (cont'd)

The Group as a lessee (cont'd)

## (d) Lease liabilities

	Group		
	2022 Rp'million	2021 Rp'million	
Current Lease liabilities	9,071	31,105	
Non-current Lease liabilities	11,157 20,228	1,517 32,622	
Balances denominated in currencies of which have exposure to foreign currency risk (Note 34(b)): United States Dollar Singapore Dollar	2,628	17,809 1,483	

## (e) Total cash outflow

The Group has total cash outflow for payment of lease liabilities – principal portion of Rp34,198 million (2021: Rp59,476 million) and payment of short-term leases expense of Rp2,529 million (2021: Rp2,604 million) during the financial year.

#### 33 Related Party Transactions

In addition to the related party information disclosed elsewhere in the financial statements, the Group entered into transactions with related parties who are not members of the Group during the financial year, on terms agreed between the parties, as shown below.

	Group		
	2022 Rp'million	2021 Rp'million	
Office rental paid/payable to PT Sampoerna Land	7,163	7,207	
Interest expense paid/payable to PT Bank Sahabat Sampoerna	7,107	7,847	

PT Sampoerna Land and PT Bank Sahabat Sampoerna are controlled by the Sampoerna family, which are related to a substantial shareholder of the Company.

#### AND ITS SUBSIDIARY COMPANIES

#### NOTES TO THE FINANCIAL STATEMENTS

#### FOR THE FINANCIAL YEAR ENDED 31 DECEMBER 2022

#### 33 Related Party Transactions (cont'd)

#### Compensation to directors and key management personnel

The remuneration of the directors and key management personnel of the Group during the financial year are as follows:

	Group		
<u>2022</u>	<u>2021</u>		
Rp'million	Rp'million		
3,141	3,015		
41,452	39,449		
177	188		
185	1,352		
44,955	44,004		
19,897 25,058 44,955	19,893 24,111 44,004		
	3,141 41,452 177 185 44,955		

#### Corporate guarantees

At the reporting date, the Company has granted corporate guarantees to banks for the Group's interest-bearing loans disclosed in Note 28 totalling Rp1,145,741 million (2021: Rp976,854 million). These corporate guarantees executed by the Company have not been recorded at fair value, as in the view of the management, the difference in the interest rates, by comparing the actual rates charged by the banks with these corporate guarantees made available, with the estimated rates that the banks would have charged had those corporate guarantees not been made available, is not material.

The corporate guarantees are subject to impairment assessment. The Company has assessed that its subsidiaries have a strong financial capacity to meet the contractual cash flow obligations in the near future and henceforth does not expect significant credit losses arising from these corporate guarantees.

#### **34** Financial Instruments

## Financial risk management objectives and policies

The Group and the Company is exposed to financial risks arising from its operations and the use of financial instruments. The directors of the Company review and agree policies and procedures for the management of these risks, which are executed by the Chief Financial Officer, Head of Treasury and Head of Credit Control. The Audit Committee provides independent oversight to the effectiveness of the risk management process. These risks include credit risk, foreign currency risk, interest rate risk and liquidity risk. The Group does not enter into or trade financial instruments, including derivative financial instruments, for speculative purposes.

#### AND ITS SUBSIDIARY COMPANIES

#### NOTES TO THE FINANCIAL STATEMENTS

#### FOR THE FINANCIAL YEAR ENDED 31 DECEMBER 2022

## **34** Financial Instruments (cont'd)

Financial risk management objectives and policies (cont'd)

There has been no change to the Group's exposure to these financial risks or the manner in which it manages and measures the risks. The following sections provide details regarding the Group's and Company's exposure to the above-mentioned financial risks and the objectives, policies and processes for the management of these risks.

#### (a) Credit risk

Credit risk refers to the risk that counterparty will default on its contractual obligations resulting in financial loss to the Group and the Company. In order to minimise credit risk, the Group has adopted a policy of only dealing with creditworthy counterparties as a means of mitigating the risk of financial loss from defaults. The Group generally do not require collateral. The Group reviews the recoverable amount of each trade receivable and debt investment on an individual basis at the end of the reporting period to ensure that adequate loss allowance is made for irrecoverable amounts.

At the reporting date, the Group does not have significant credit risk exposure to any individual customer's balance of trade receivables. The credit risk on liquid funds is limited because the counterparties are banks with high credit-ratings. The Group's maximum exposure to credit risk arises from the carrying amount of the respective recognised financial assets as present on the consolidated statement of financial position. In addition, the Group is exposed to credit risk in relation to financial guarantees given to banks provided by the Group. The Group's maximum exposure in this respect is the maximum amount the Group is liable to pay if the guarantees are called on as disclosed in Note 34(d).

#### Trade receivables

The Group uses a provision matrix to measure the lifetime expected credit loss allowance for trade receivables. In measuring the expected credit losses, trade receivables are grouped based on their shared credit risk characteristics and numbers of days past due. The expected credit losses on trade receivables are estimated using a provision matrix based on the Group's historical credit loss experience, adjusted for factors that are specific to the debtors, general economic conditions and an assessment of both the current as well as the forecast direction of conditions at the reporting date, including time value of money where appropriate.

Further details on the loss allowance of the Group's credit risk exposure in relation to trade receivables are disclosed in Note 20.

#### AND ITS SUBSIDIARY COMPANIES

#### NOTES TO THE FINANCIAL STATEMENTS

#### FOR THE FINANCIAL YEAR ENDED 31 DECEMBER 2022

## **34** Financial Instruments (cont'd)

Financial risk management objectives and policies (cont'd)

(a) Credit risk (cont'd)

Cash and bank balances and other financial assets

The cash and bank balances are entered into with banks and financial institutions that have high creditratings.

Impairment on cash and bank balances and other financial assets has been measured on the 12-month expected loss basis and reflects the short maturities of the exposures. The Group considers that its cash and bank balances and other financial assets have low credit risk based on the external credit ratings of the counterparties. The amount of the loss allowances on cash and bank balances and other financial assets were insignificant except for the other receivables as disclosed in Note 20.

#### Corporate guarantees

The Company has issued corporate guarantees to banks for its subsidiaries' bank borrowings. The Company does not expect significant credit losses arising from these corporate guarantees as disclosed in Note 33.

Credit risk grading guideline

The Group's management assesses the default risk of debtors using the following internal credit risk grading system:

Internal credit risk rating grades	Definition	Basis of recognition of expected credit loss (ECL)
i. Performing	The counterparty has a low risk of default and does not have any past-due amounts.	12-month ECL
ii. Under-performing	There has been a significant increase in credit risk since initial recognition.	Lifetime ECL (not credit-impaired)
iii. Non-performing	There is evidence indicating that the asset is credit-impaired.	Lifetime ECL (credit impaired)
iv. Write-off	There is evidence indicating that there is no reasonable expectation of recovery as the debtor is in severe financial difficulty.	Asset is written off

## AND ITS SUBSIDIARY COMPANIES

## NOTES TO THE FINANCIAL STATEMENTS

## FOR THE FINANCIAL YEAR ENDED 31 DECEMBER 2022

## **34** Financial Instruments (cont'd)

Financial risk management objectives and policies (cont'd)

## (a) Credit risk (cont'd)

Credit risk exposure

The credit quality of the Group's financial assets, as well as maximum exposure to credit risk by internal rating grades is presented as follows:

	Internal		Gross		Net
	credit risk		carrying	Loss	carrying
	rating	ECL	amount	allowance	amount
			Rp'million	Rp'million	Rp'million
<b>Group</b> 2022					
Trade receivables	Note 1	Lifetime ECL (Simplified)	378,417	(36,071)	342,346
Other receivables	Performing	12-month ECL	118,426	(3,838)	114,588
Cash at banks and on hand	Performing	N.A. – exposure limited	26,882	-	26,882
2021 Trade receivables	Note 1	Lifetime ECL (Simplified)	405,490	(28,514)	376,976
Other receivables	Performing	12-month ECL	154,763	(3,480)	151,283
Cash at banks and on hand	Performing	N.A. – exposure limited	39,586	-	39,586

#### AND ITS SUBSIDIARY COMPANIES

#### NOTES TO THE FINANCIAL STATEMENTS

## FOR THE FINANCIAL YEAR ENDED 31 DECEMBER 2022

## **34** Financial Instruments (cont'd)

Financial risk management objectives and policies (cont'd)

## (a) Credit risk (cont'd)

Credit risk exposure (cont'd)

The credit quality of the Company's financial assets, as well as maximum exposure to credit risk by internal rating grades is presented as follows:

	Internal credit risk rating	ECL	Gross carrying amount Rp'million	Loss allowance Rp'million	Net carrying amount  Rp'million
			rep minion	кр пппоп	кр пппоп
Company 2022 Trade receivables	Note 1	Lifetime ECL (Simplified)	655	(655)	-
Other receivables	Performing	12-month ECL	17,642	(691)	16,951
Cash at banks and on hand	Performing	N.A. – exposure limited	692	-	692
2021 Trade receivables	Note 1	Lifetime ECL (Simplified)	1,749	(490)	1,259
Other receivables	Performing	12-month ECL	25,618	(627)	24,991
Cash at banks and on hand	Performing	N.A. – exposure limited	478	-	478

Note 1 – The Group and the Company have applied the simplified approach to measure the loss allowance based on lifetime ECL. The details of the loss allowances for these financial assets are disclosed in Note 20.

#### AND ITS SUBSIDIARY COMPANIES

#### NOTES TO THE FINANCIAL STATEMENTS

#### FOR THE FINANCIAL YEAR ENDED 31 DECEMBER 2022

## **34** Financial Instruments (cont'd)

Financial risk management objectives and policies (cont'd)

### (b) Foreign currency risk

The Group has transactional currencies exposures arising from sales and purchases, cash and bank balances, and loans and borrowings denominated in currencies other than the functional currencies of the entities of the Group. The Group's trade receivable and trade payable balances at the reporting date have similar exposure. The foreign currency in which the Group's transactions are denominated and have exposure to foreign currency risk is primarily the United States Dollar ("USD").

The carrying amounts of the Group's significant monetary assets and monetary liabilities, denominated in currencies other than the functional currency of the entities in which these assets/liabilities are held at the reporting date are disclosed in the respective notes in the financial statements.

Sensitivity analysis

The following table demonstrates the sensitivity of the Group's loss after tax to reasonably possible changes in the USD against Indonesian Rupiah ("Rp") exchange rate against USD with all other variables including tax being held constant:

	Group		
	2022 Rp'million Loss after tax	2021 Rp'million Loss after tax	
(Decrease)/Increase by:			
USD/Rp - strengthened by 4% (2021: 2%)	(390)	(285)	
USD/Rp - weakened by 4% (2021: 2%)	390	285	

Management considers the Company has no significant exposure to foreign currency risk.

#### AND ITS SUBSIDIARY COMPANIES

#### NOTES TO THE FINANCIAL STATEMENTS

#### FOR THE FINANCIAL YEAR ENDED 31 DECEMBER 2022

## **34** Financial Instruments (cont'd)

Financial risk management objectives and policies (cont'd)

(b) Foreign currency risk (cont'd)

Forward foreign currency contracts

The Group enters into forward foreign currency contracts to mitigate its foreign currency exposure in USD from its sale and purchase transactions.

Below is a summary of the Group's forward foreign currency contracts outstanding at the end of the reporting period.

Foreign exchange forward contracts	Range of exchange rates (Rp)	Notional principal value	(liability)/asset at fair value Rp'million
<b>Group</b> 2022 Buy USD less than 6 months	14,918 to 15,698	USD6,000,000	(2,116)
2021 Buy USD less than 6 months	14,333 to 14,705	USD11,875,000	2,509

### (c) Interest rate risk

Interest rate risk is the risk that the fair value or future cash flows of the Group's and the Company's financial instruments will fluctuate because of changes in market interest rates.

The Group's/Company's exposure to interest rates risk arises primarily from their loans and borrowings and cash at banks. The Group's/Company's policy is to manage interest cost by maintaining an appropriate mix of fixed and floating rate borrowings. The objectives for the mix between fixed and floating rate borrowings are set to reduce the impact of the upward change in interest rate while enabling benefits to be enjoyed if interest rates fall.

Interest on financial instruments classified as floating rate is repriced at intervals of less than one year. Interest on financial instruments classified as fixed rate is fixed until the maturity of the instrument. Surplus funds are placed with reputable banks and financial institutions which generate interest income for the Group.

#### AND ITS SUBSIDIARY COMPANIES

#### NOTES TO THE FINANCIAL STATEMENTS

#### FOR THE FINANCIAL YEAR ENDED 31 DECEMBER 2022

#### **34** Financial Instruments (cont'd)

Financial risk management objectives and policies (cont'd)

#### (c) Interest rate risk (cont'd)

A fundamental financial industry reform of interest rate benchmarks is being undertaken globally, including cessation and replacement of interbank offered rates ("LIBORs") with alternative nearly risk-free rates (referred to as "interest rate benchmark reform"). The Group's interest rate risk that is directly affected by the interest rate benchmark reform predominantly comprises its variable rate borrowings. As at 31 December 2022, the Group has variable rate borrowings that are indexed to LIBOR as disclosed in Note 28. The borrowing contracts which maturing after the cessation of IBORs publication include a fallback clause that deals with the cessation and replacement of the existing IBORs to other index benchmark and/or other bank rates.

#### Sensitivity analysis

The Group's bank borrowings interest rates are mainly floating rates. At the reporting date, if the bank borrowings interest rates had been 100 basis points higher/lower and all other variables were held constant, the Group's loss after tax would increase/decrease by Rp23,819 million (2021: Rp14,160 million).

Management considers the Company has no significant exposure to interest rate risk.

## (d) Liquidity risk

Liquidity risk is the risk that the Group or the Company will encounter difficulty in meeting financial obligations due to shortage of funds.

The Group's/Company's exposure to liquidity risk arise primarily from mismatches of the maturities of financial assets and financial liabilities. The Group's and the Company's objective is to maintain a balance between continuity of funding and flexibility through the use of bank borrowings and advances from related parties, where required.

At the end of the reporting period, approximately 61% (2021: 69%) of the Group's loans and borrowings (Note 28) will be due in less than one year. The Group will continue to monitor and address this risk by monitoring liquidity ratios (including projecting cash flow) and maintaining debt financing plans. Management believes the access to sources of funding is sufficiently available. At the reporting date, the Group has at its disposal unused revolving loan and bank overdraft facilities amounting to Rp1,091,345 million (2021: Rp1,658,422 million) to draw down, if required. Further details on the Group's going concern are disclosed in Note 3(b).

## AND ITS SUBSIDIARY COMPANIES

## NOTES TO THE FINANCIAL STATEMENTS

## FOR THE FINANCIAL YEAR ENDED 31 DECEMBER 2022

## **34** Financial Instruments (cont'd)

Financial risk management objectives and policies (cont'd)

## (d) Liquidity risk (cont'd)

The table below summarises the maturity profile of the Group's financial liabilities at the end of the reporting period based on contractual undiscounted repayment obligations.

	Carrying <u>amount</u> Rp'million	Within one <u>year</u> Rp'million	Within two years and <u>five years</u> Rp'million	Total contractual cash flow Rp'million
Group 2022				
Trade and other payables	757,875	757,875	_	757,875
Other liabilities	57,021	57,021	_	57,021
Loans and borrowings	2,361,710	1,422,828	1,200,245	2,623,073
Lease liabilities	20,228	10,215	11,657	21,872
<del>-</del>	3,196,834	2,247,939	1,211,902	3,459,841
<u>2021</u>				
Trade and other payables	564,716	564,716	-	564,716
Other liabilities	13,686	13,686	-	13,686
Loans and borrowings	1,517,398	1,142,453	538,419	1,680,872
Lease liabilities	32,622	32,297	1,403	33,700
_	2,128,422	1,753,152	539,822	2,292,974
Company 2022				
Trade and other payables	4,987	4,987	-	4,987
Other liabilities	296,995	2,443	294,552	296,995
Corporate guarantees	-	876,738	-	876,738
<u>-</u>	301,982	884,168	294,552	1,178,720
<u>2021</u>				
Trade and other payables	19,560	19,560	-	19,560
Other liabilities	260,908	2,311	258,597	260,908
Corporate guarantees	-	976,854	-	976,854
_	280,468	998,725	258,597	1,257,322

#### AND ITS SUBSIDIARY COMPANIES

#### NOTES TO THE FINANCIAL STATEMENTS

#### FOR THE FINANCIAL YEAR ENDED 31 DECEMBER 2022

## **34** Financial Instruments (cont'd)

Financial risk management objectives and policies (cont'd)

(d) Liquidity risk (cont'd)

Corporate guarantees

The maximum amount of the financial guarantee contracts is allocated to the earliest period in which the guarantee could be called. The amount for financial guarantee contracts is the maximum amount the Company could be forced to settle under the arrangement for the full guaranteed amount if that amount is claimed by the counterparty to the guarantee. Based on management's expectation at the end of the reporting period, the Company considers that it is not likely that such an amount will be payable under the arrangement.

## Derivative financial instruments

The table below details the liquidity analysis for derivative financial instruments of the Group at the end of the reporting period. The table has been drawn up based on undiscounted gross inflows and (outflows) on those derivatives that require gross settlement.

	Gross inflows Rp'million	Gross outflows Rp'million	Unrealised <u>fair value</u> (loss)/gain Rp'million
Group 2022 Foreign exchange forward contracts - gross	91,365	(93,481)	(2,116)
	•	. , ,	( / /
2021 Foreign exchange forward contracts - gross	158,174	(155,665)	2,509

#### AND ITS SUBSIDIARY COMPANIES

#### NOTES TO THE FINANCIAL STATEMENTS

#### FOR THE FINANCIAL YEAR ENDED 31 DECEMBER 2022

## 35 Capital Risk Management

Capital includes debt and equity items as disclosed in the table below.

The primary objective of the Group's capital management is to ensure it maintains healthy capital ratios in order to continue as going concern while maximising the return to stakeholders through the optimisation of the debt and equity balance. The Group's overall strategy remains unchanged from 2021.

Management reviews the capital structure of the Group and makes adjustment to it, in light of changes in economic conditions. Management considers the cost of capital and the risks associated with each class of capital. The Group monitors capital using gearing ratio. The Group's debt comprises loans and borrowings (including lease liabilities). Capital includes all capital and reserves of the Group that are managed as capital.

	Group		
	<u>2022</u>	<u>2021</u>	
	Rp'million	Rp'million	
Loans and borrowings (including lease liabilities)	2,381,938	1,550,020	
Cash and bank balances	(26,882)	(39,586)	
Net debt	2,355,056	1,510,434	
Total capital	(188,177)	96,295	
Net debt to capital	N.M.	15.69 times	

N.M. – Not meaningful

#### AND ITS SUBSIDIARY COMPANIES

#### NOTES TO THE FINANCIAL STATEMENTS

#### FOR THE FINANCIAL YEAR ENDED 31 DECEMBER 2022

#### 36 Fair Value Measurement

(a) Fair value of financial assets and liabilities that are measured at fair value on a recurring basis

Fair value hierarchy

The Group categories fair value measurement using a fair value hierarchy that is dependent on the valuation inputs used as follows:

- Level 1: Quoted prices (unadjusted) in active markets for identical assets or liabilities that the Group can access at the measurement date;
- Level 2: Inputs other than quoted prices included within Level 1 that are observable for the asset or liability, either directly or indirectly; and
- Level 3: Unobservable inputs for the asset or liability.

The following table gives information about how the fair values of these financial assets are determined:

	(Level 1)	(Level 2)	(Level 3)	Total
	Rp'million	Rp'million	Rp'million	Rp'million
Group 2022 Financial liabilities Derivative financial instruments		2,116	-	2,116
Non-financial assets Biological assets	-	-	495,535	495,535
2021 <u>Financial assets</u> Derivative financial instruments	<u>-</u>	2,509	-	2,509
Non-financial assets Biological assets		_	434,862	434,862

## AND ITS SUBSIDIARY COMPANIES

#### NOTES TO THE FINANCIAL STATEMENTS

## FOR THE FINANCIAL YEAR ENDED 31 DECEMBER 2022

## **36** Fair Value Measurement (cont'd)

(a) Fair value of assets and liabilities that are measured at fair value on a recurring basis (cont'd)

Fair value hierarchy (cont'd)

#### Level 2 fair value measurements

Derivative financial instruments - Foreign currency forward contracts

Valuation techniques with market observable inputs are used for the determination of the fair values of foreign currency forward contracts. The fair value of foreign currency forward contracts is calculated using forward exchange rates at the reporting date.

#### Level 3 fair value measurements

Biological assets – Standing Timber

Valuation technique	Significant unobservable inputs	Relationship of unobservable inputs to fair value
Discounted cash flows	<ul> <li>Market prices</li> <li>Estimated future timber market price per m³ in Java, Sumatra and Sulawesi - weighted average price of Rp923,505 (2021: Rp722,064)</li> <li>Estimated future timber market price per m³ in Maluku - weighted average price of Rp712,885 (2021: Rp660,261)</li> </ul> Yield	Market prices The lower the market prices, the lower the fair value  Yield
	<ul> <li>Estimated yield per hectare in Java, Sumatra and Sulawesi - weighted average yield of 65 m³ (2021: 61 m³)</li> <li>Estimated yield per hectare in Maluku - weighted average yield of 75 m³ (2021: 62 m³)</li> <li>Discount rate</li> </ul>	The lower the yield, the lower the fair value
	• Discount rate of 12.02% (2021: 10.4%)	Discount rate The higher the discount rate, the lower the fair value

#### AND ITS SUBSIDIARY COMPANIES

#### NOTES TO THE FINANCIAL STATEMENTS

#### FOR THE FINANCIAL YEAR ENDED 31 DECEMBER 2022

## **36** Fair Value Measurement (cont'd)

(b) Fair value of assets and liabilities that are measured at fair value on a recurring basis (cont'd)

Fair value hierarchy (cont'd)

<u>Level 3 fair value measurements</u> (cont'd)

Biological assets – Standing Timber (cont'd)

For biological assets, a significant increase/(decrease) in the discount rate would result in a significantly lower/(higher) fair value measurement. The table below shows the impact on the Level 3 fair value measurement of biological assets that are sensitive to changes in the discount rate that reflects reasonably possible alternative assumption. The positive and negative effects are approximately the same.

	<u>2022</u>		, -	<u>2021</u>
		Effect of		Effect of
		reasonably		reasonably
		possible		possible
		alternative		alternative
		assumption to		assumption to
	Carrying	profit	Carrying	profit
	<u>amount</u>	or loss	<u>amount</u>	or loss
	Rp'million	Rp'million	Rp'million	Rp'million
Group				
Increase by 1%	476,006	(16,631)	423,896	(10,966)
Decrease by 1%	510,160	17,522	446,291	11,429

In order to determine the effects of the above reasonably possible alternative assumption, the Group adjusted the key unobservable input, used in the fair value measurement, by adjusting the discount rate by increasing and decreasing the assumption by 1% (2021: 1%).

There were no transfers between level 1, 2 and 3 during the financial years ended 31 December 2022 and 2021.

Valuation policies and procedures

The significant non-financial assets of the Group categorised within Level 3 of the fair value hierarchy is biological assets. The fair value of biological assets is determined by external independent valuers who have the appropriate and recognised professional qualifications and experience in the biological assets being valued. The valuers provide the fair value of the Group's biological assets annually. The valuation and its financial impact are discussed with the Audit Committee and the Board of Directors of the Company in accordance with the Group's reporting policies.

#### AND ITS SUBSIDIARY COMPANIES

#### NOTES TO THE FINANCIAL STATEMENTS

#### FOR THE FINANCIAL YEAR ENDED 31 DECEMBER 2022

#### **36** Fair Value Measurement (cont'd)

(b) Fair value of assets and liabilities that are not measured at fair value on a recurring basis

Management has determined that the carrying amounts of cash at banks and on hand, other financial assets and financial liabilities carried at amortised costs and loans and borrowings based on their notional amounts as disclosed in the respective notes, reasonably approximate their fair values because they are mostly short term in nature or that they are floating rate instruments that are re-priced to market interest rates on or near the end of the reporting period.

## 37 Segment Information

For management purposes, the Group is organised into business divisions based on their products and services, and has three reportable segments as follows:

- SGS division refers to the operations of PT Sumber Graha Sejahtera group of entities. This division principally in the business of manufacturing and sales of 1) primary processed timber products (main) such as general plywood and laminated veneer lumber and 2) secondary processed timber products such as truck, piano body parts and decking.
- SGM division\* refers to the operations of PT Sumber Graha Maluku group of entities. This division principally in the business of manufacturing and sales of primary processed timber products (main) such as general plywood and wood pellet. There are no operations during the financial year except for capital expenditure on the Mangole Project refer to the Company's announcement on 1 April 2022.
- ST division refers to the operations of Samko Timber Limited and Samko Trading Pte Ltd group of entities. This division principally trade in all types of timber products manufactured by the division, SGS division and third parties. This division also produces mainly secondary timber products such as doors and windows.
- \* In 2021, PT Sumber Graha Maluku group of entities were included under SGS division as management was of the opinion it was not meaningful to segregate as the group of entities have no operations or other activities up to the end of the previous reporting period.

Management monitors the operating results of its business units separately for the purpose of making decisions about resource allocation and performance assessment. Segment performance is evaluated based on profit or loss after tax which in certain respects, as explained in the table below, is measured differently from profit or loss after tax in the consolidated financial statements. Group corporate expenses are managed on a group basis and are not allocated to operating segments.

Transfer prices between operating segments are on an arm's length basis in a manner similar to transactions with third parties.

## AND ITS SUBSIDIARY COMPANIES

## NOTES TO THE FINANCIAL STATEMENTS

## FOR THE FINANCIAL YEAR ENDED 31 DECEMBER 2022

## 37 Segment Information (cont'd)

	SGS division		SGM division ST division			Adjustments and eliminations			Per consolidated financial statements	
	2022	2021	2022	<u>2022</u>	2021	<u>21</u> <u>2022</u> <u>2021</u>		Note	2022	2021
	Rp'million	Rp'million	Rp'million	Rp'million	Rp'million	Rp'million	Rp'million		Rp'million	Rp'million
Revenue:										
External customers	1,930,403	2,261,051	-	1,688,074	1,682,111	-	-		3,618,477	3,943,162
Inter-segment	1,664,443	1,577,884	_	-	-	(1,664,443)	(1,577,884)	Α	-	-
Total revenue	3,594,846	3,838,935	-	1,688,074	1,682,111	(1,664,443)	(1,577,884)		3,618,477	3,943,162
Other information:										
Capital expenditure on property, plant and equipment	105,061	105,386	372,061	199	123	_	_		477,321	105,509
Capital expenditure on right-of-use assets	15,001	765	1,494	5,196	1,189	_	_		21,691	1,954
Capital expenditure on land use rights	12,184	1,001		5,170	-	_	_		12,184	1,001
Finance income	91	203	5	163	287	_	_		259	490
Finance expense	(132,997)	(105,601)	(602)	(21,944)	(17,652)	_	_		(155,543)	(123,253)
Depreciation of property, plant and equipment	(78,932)	(97,812)	(697)	(532)	(619)	_	_		(80,161)	(98,431)
Depreciation of right-of-use assets	(13,520)	(15,153)	(720)	(2,545)	(1,605)	_	_		(16,785)	(16,758)
Amortisation of land use rights	(4,093)	(7,360)	(3,110)	-	(188)	_	_		(7,203)	(7,548)
Post-employment benefits expense	(6,981)	(42,254)	(76)	(326)	(1,328)	-	-		(7,383)	(43,582)
Net (loss)/gain on change in fair value of	(4,391)	17,811	57,036	` -	-	-	-		52,645	17,811
biological assets										
Inventories written down to net realisable value	(5,878)	-	-	(9,049)	-	-	-		(14,927)	-
Inventories written-off	-	(22,837)	-	-	-	-	-		-	(22,837)
(Allowance for)/Reversal of impairment loss of	909	192	-	(10,557)	-	-	-		(9,648)	192
financial assets, net										
Net gain on disposal of property,	17,330	1,708	826	243	-	-	-		18,399	1,708
plant and equipment										
Net foreign exchange differences	(172,286)	(3,959)	77,781	(6,535)	(2,948)	-	-		(101,040)	(6,907)
Income from insurance claim	5	28,596	-	-	-	-	-		5	28,596
Income tax expense	(24,338)	(18,492)	(14,148)	(442)	(3,184)	-	-		(38,928)	(21,676)
Segment loss after tax	(181,491)	11,028	28,832	(99,764)	(11,094)	-	-	_	(252,423)	(66)

## AND ITS SUBSIDIARY COMPANIES

## NOTES TO THE FINANCIAL STATEMENTS

## FOR THE FINANCIAL YEAR ENDED 31 DECEMBER 2022

## 37 Segment Information (cont'd)

	000.1			CITE 1		Adjustments			solidated	
	SGS d	ivision	SGM division	ST di	vision	and eliminations			financial	statements
	<u>2022</u>	<u>2021</u>	<u>2022</u>	<u>2022</u>	<u>2021</u>	<u>2022</u>	<u>2021</u>	Note	<u>2022</u>	<u>2021</u>
	Rp'million	Rp'million	Rp'million	Rp'million	Rp'million	Rp'million	Rp'million		Rp'million	Rp'million
Assets:										
Deferred tax assets	67,508	83,457	67	22,354	21,294	-	-		89,929	104,751
Segment assets	2,567,725	3,006,655	1,258,137	1,067,346	1,230,189	(1,294,914)	(1,359,790)	В	3,598,294	2,877,054
Liabilities:										
Loans and borrowings	1,688,928	1,374,404	502,496	170,286	142,994	-	-		2,361,710	1,517,398
Lease liabilities	15,061	30,802	1,494	3,673	1,820	-	-		20,228	32,622
Income tax payable	2,255	6,754	1,511	121	2,986	-	-		3,887	9,740
Deferred tax liabilities	18,386	53,547	52,015	-	-	-	-		70,401	53,547
Segment liabilities	2,711,758	2,358,935	688,223	752,058	761,601	(594,302)	(658,082)	В	3,557,737	2,462,454

## Note

- A. Inter-segment revenues are eliminated upon consolidation.
- B. These represents inter-segment amounts eliminated upon consolidation.

## AND ITS SUBSIDIARY COMPANIES

## NOTES TO THE FINANCIAL STATEMENTS

## FOR THE FINANCIAL YEAR ENDED 31 DECEMBER 2022

## 37 Segment Information (cont'd)

## Geographical information

Revenue and other non-current assets information based on the geographical location of the customers and assets respectively are as follows:

		Group					
	Rev	enue	Non-curr	ent assets			
	<u>2022</u>	<u>2021</u>	<u>2022</u>	<u>2021</u>			
	Rp'million	Rp'million	Rp'million	Rp'million			
Indonesia	1,205,274	1,239,603	1,459,838	1,027,524			
North Asia	1,000,924	901,584	-	-			
North America	836,558	1,327,385	-	-			
Singapore	277,956	85,917	2,513	1,377			
Malaysia	266,434	359,119	-	-			
Others	31,331	29,554	-	-			
	3,618,477	3,943,162	1,462,351	1,028,901			

Non-current assets information presented above consist of property, plant and equipment, biological assets, land use rights and right-of-use assets as presented in the consolidated statement of financial position.

## 38 Capital Commitment

Capital expenditure contracted for at the end of reporting period but not recognised in the financial statements is as follows:

	Group		
	2022 Rp'million	2021 Rp'million	
Commitments not contracted for in respect of property, plant and equipment Commitments budgeted but not contracted for in respect of	500,225	666,362	
property, plant and equipment	31,643	105,591	
	531,868	771,953	

# SAMKO TIMBER LIMITED (Incorporated in Singapore)

#### AND ITS SUBSIDIARY COMPANIES

#### NOTES TO THE FINANCIAL STATEMENTS

#### FOR THE FINANCIAL YEAR ENDED 31 DECEMBER 2022

# 39 Comparative Information

The comparative figures of the Group for the previous financial year ended 31 December 2021 have been restated, including the presentation of a third balance sheet as at 1 January 2021, due to the change in accounting policy as disclosed in Note 3(a).

# STATISTICS OF SHAREHOLDINGS

#### **AS AT 31 MARCH 2023**

Class of shares

Number of issued shares
excluding treasury shares

Ordinary Shares

Number of issued shares
excluding treasury shares

2,408,171,095

One vote per share

There are no treasury shares and subsidiary holdings held in the issued share capital of the Company.

# **ANALYSIS OF SHAREHOLDINGS**

Size of Shareholdings		Number of Shareholders	%	Number of Shares	%	
1	-	99	17	1.40	392	0.00
100	-	1,000	41	3.39	22,316	0.00
1,001	-	10,000	261	21.55	1,481,100	0.06
10,001	-	1,000,000	836	69.03	133,282,806	5.53
1,000,001	and	d above	56	4.62	2,273,384,481	94.40
			1,211	100.00	2,408,171,095	100.00

#### SUBSTANTIAL SHAREHOLDERS

(As recorded in the Register of Substantial Shareholders)

	Direct Interest	%	Deemed Interest	%
Sampoerna Forestry Limited	1,520,673,015	63.15	-	_
First Fortuna Holdings Pte Ltd	150.597.000	6.25	-	-

# STATISTICS OF SHAREHOLDINGS

**AS AT 31 MARCH 2023** 

# STATISTICS OF SHAREHOLDINGS AS AT 31 MARCH 2023 (CONT'D)

#### TWENTY LARGEST SHAREHOLDERS

No.	Name of Shareholders	Number of Shares	%
1.	RAFFLES NOMINEES (PTE.) LIMITED	1,607,621,677	66.76
2.	UOB KAY HIAN PRIVATE LIMITED	192,452,786	7.99
3.	CINDY SUNARKO OR KOH TJI BENG @AMBRAN SUNARKO	115,136,930	4.78
4.	TEMASEK LIFE SCIENCES VENTURES PRIVATE LIMITED	44,774,207	1.86
5.	OCBC SECURITIES PRIVATE LIMITED	31,011,958	1.29
6.	CITIBANK NOMINEES SINGAPORE PTE LTD	29,619,786	1.23
7.	HASAN HOLDINGS PTE LTD	28,485,846	1.18
8.	HORNG JIIN SHUH @ HUNG CHING HSU	19,094,000	0.79
9.	NATALIA TANWIR TAN	18,238,000	0.76
10.	ARIS SUNARKO @ KO TJI KIM	17,225,000	0.72
11.	TAN ENG CHUA EDWIN	16,426,400	0.68
12.	KOH BOON HONG	12,804,000	0.53
13.	RIKO SETYABUDHY HANDOKO	12,467,532	0.52
14.	HSBC (SINGAPORE) NOMINEES PTE LTD	11,687,000	0.49
15.	FIRST FORTUNA HOLDINGS PTE LTD	10,597,000	0.44
16.	PHILLIP SECURITIES PTE LTD	9,401,968	0.39
17.	PATRICIA ALTHEA LEONG PECK HAN	7,200,000	0.30
18.	IFAST FINANCIAL PTE. LTD.	6,545,400	0.27
19.	NOAH SHIPPING PTE LTD	5,657,000	0.23
20.	DBS NOMINEES (PRIVATE) LIMITED	5,241,091	0.22

# PERCENTAGE OF SHAREHOLDING IN PUBLIC'S HANDS

Approximately 29.02% of the Company's shares are held in the hands of public. Accordingly, the Company has complied with Rule 723 of the Listing Manual of the Singapore Exchange Securities Trading Limited.

NOTICE IS HEREBY GIVEN that the Annual General Meeting ("AGM") of Samko Timber Limited (the "Company") will be held by way of electronic means on Saturday, 29 April 2023, at 3.00 p.m. for the following purposes:

#### **AS ORDINARY BUSINESS**

1. To receive and adopt the Directors' Statement and the Audited Financial Statements of the Company for the financial year ended 31 December 2022 together with the Independent Auditors' Report thereon.

(Resolution 1)

2. To re-elect the following Directors of the Company retiring pursuant to Article 94 of the Constitution of the Company and where applicable, Rule 720(5) of the Listing Manual of the Singapore Exchange Securities Trading Limited ("SGX-ST"):

Mr Eka Dharmajanto Kasih (retiring under Article 94 and Rule 720(5))

Mr Michael Joseph Sampoerna (retiring under Article 94 and Rule 720(5))

Mr Ito Sumardi (retiring under Article 94 and Rule 720(5))

(Resolution 3)

(Resolution 4)

Detailed information on each of the abovementioned Directors of the Company as required pursuant to Rule 720(6) of the Listing Manual of the SGX-ST can be found on page 41 to page 47 of the annual report.

3. To approve the payment of Directors' fees of S\$264,238 for the financial year ending 31 December 2023, payable quarterly in arrears. (2022: S\$264,238)

(Resolution 5)

4. To re-appoint Messrs Moore Stephens LLP as the Auditors of the Company and to authorise the Directors of the Company to fix their remuneration.

(Resolution 6)

5. To transact any other ordinary business which may properly be transacted at an AGM.

#### **AS SPECIAL BUSINESS**

To consider and if thought fit, to pass the following resolutions as Ordinary Resolutions, with or without any modifications:

6. Authority to allot and issue new shares

That pursuant to Section 161 of the Companies Act 1967 of Singapore (the "Companies Act") and Rule 806 of the Listing Manual of the Singapore Exchange Securities Trading Limited ("SGX-ST"), the Directors of the Company be authorised and empowered to:

- (a) (i) allot and issue shares in the Company ("**Shares**") whether by way of rights, bonus or otherwise; and/or
  - (ii) make or grant offers, agreements or options (collectively, "Instruments") that might or would require Shares to be issued, including but not limited to the creation and issue of (as well as adjustments to) options, warrants, debentures or other instruments convertible into Shares,

at any time and upon such terms and conditions and for such purposes and to such persons as the Directors of the Company may in their absolute discretion deem fit; and

(b) (notwithstanding the authority conferred by this Resolution may have ceased to be in force) issue Shares in pursuance of any Instruments made or granted by the Directors of the Company while this Resolution was in force,

#### provided that:

- (1) the aggregate number of Shares (including Shares to be issued in pursuance of the Instruments, made or granted pursuant to this Resolution) to be issued pursuant to this Resolution shall not exceed fifty per centum (50%) of the total number of issued Shares (excluding treasury shares and subsidiary holdings) in the capital of the Company (as calculated in accordance with sub-paragraph (2) below), of which the aggregate number of Shares to be issued other than on a pro-rata basis to shareholders of the Company shall not exceed twenty per centum (20%) of the total number of issued Shares (excluding treasury shares and subsidiary holdings) in the capital of the Company (as calculated in accordance with sub-paragraph (2) below);
- (2) (subject to such calculation as may be prescribed by the SGX-ST) for the purpose of determining the aggregate number of Shares that may be issued under sub-paragraph (1) above, the total number of issued Shares (excluding treasury shares and subsidiary holdings) shall be based on the total number of issued Shares (excluding treasury shares and subsidiary holdings) in the capital of the Company at the time of the passing of this Resolution, after adjusting for:
  - (a) new Shares arising from the conversion or exercise of any convertible securities;
  - (b) new Shares arising from exercising share options or vesting of share awards; and
  - (c) any subsequent bonus issue, consolidation or subdivision of Shares;
- in exercising the authority conferred by this Resolution, the Company shall comply with the provisions of the Listing Manual of the SGX-ST for the time being in force (unless such compliance has been waived by the SGX-ST), all applicable legal requirements under the Companies Act, and otherwise the Constitution of the Company; and
- (4) unless revoked or varied by the Company in a general meeting, such authority shall continue in force until the conclusion of the next annual general meeting of the Company or the date by which the next annual general meeting of the Company is required by law to be held, whichever is earlier.

[See Explanatory Note (i)]

(Resolution 7)

#### 7. Authority to issue shares under the Samko Timber Performance Share Plan

That approval be and is hereby given to the Directors of the Company, pursuant to Section 161 of the Companies act 1967 of Singapore of Shares:

- (a) to offer and grant awards from time to time in accordance with the rules of the Samko Timber Performance Share Plan (the "**Plan**");
- (b) to allot and issue from time to time such number of fully paid-up shares in the capital of the Company as may be required to be issued pursuant to the vesting of the awards under the Plan provided that the aggregate number of shares to be issued pursuant to the Plan and any other share incentive schemes of the Company, shall not exceed three per centum (3.0%) of the total issued share capital of the Company (excluding treasury shares and subsidiary holdings) from time to time; and

(c) unless revoked or varied by the Company in a general meeting, such authority shall continue in force until the conclusion of the next annual general meeting of the Company or the date by which the next annual general meeting of the Company is required by law to be held, whichever is earlier.

[See Explanatory Note (ii)]

(Resolution 8)

By Order of the Board

Kiar Lee Noi Secretary Singapore, 14 April 2023

#### **Explanatory Notes:**

(i) The Ordinary Resolution 7 in item 6 above, if passed, will empower the Directors of the Company, effective until the conclusion of the next annual general meeting of the Company, or the date by which the next annual general meeting of the Company is required by law to be held or such authority is varied or revoked by the Company in a general meeting, whichever is the earlier, to issue Shares, make or grant Instruments convertible into Shares and to issue Shares pursuant to such Instruments, up to a number not exceeding, in total, fifty per centum (50%) of the total number of issued shares (excluding treasury shares and subsidiary holdings) in the capital of the Company, of which up to twenty per centum (20%) may be issued other than on a pro-rata basis to shareholders.

For the purpose of determining the aggregate number of Shares that may be issued, the total number of issued shares (excluding treasury shares and subsidiary holdings) will be calculated based on the total number of issued shares (excluding treasury shares and subsidiary holdings) in the capital of the Company at the time this Ordinary Resolution is passed after adjusting for (i) new Shares arising from the conversion or exercise of any convertible securities or share options or vesting of share awards; and (ii) any subsequent bonus issue, consolidation or subdivision of Shares.

8. The Ordinary Resolution 8 in item 7 above, if passed, will empower the Directors of the Company, effective until the conclusion of the next annual general meeting of the Company is required by law to be held or such authority is varied or revoked by the Company in a general meeting, whichever is the earlier, to offer and grant awards in accordance with the rules of the Plan (which was approved at the extraordinary general meeting of the Company held on 27 April 2018) and to allot and issue from time to time such number of fully paid-up shares in the capital of the Company as may be required to be issued pursuant to the vesting of the awards under the Plan provided that the aggregate number of shares to be issued pursuant to the Plan and any other share incentive schemes of the Company, shall not exceed three per centum (3.0%) of the total issued share capital of the Company (excluding treasury shares and subsidiary holdings) from time to time.

#### Notes:

- 1. The AGM is being convened, and will be held, by way of electronic means pursuant to the COVID-19 (Temporary Measures) (Alternative Arrangements for Meetings for Companies, Variable Capital Companies, Business Trusts, Unit Trusts and Debenture Holders) Order 2020. Printed copies of this Notice of AGM will not be sent to members of the Company (the "Members"). Instead, this Notice of AGM will be sent to the Members by electronic means via publication on the Company's corporate website at the URL https://www.sampoernakayoe.co.id/investors/minutes-of-agm-egm/. This Notice also he made available the SGX's website the URI will on https://www.sqx.com/securities/company-announcements.
- 2. Alternative arrangements relating to:
  - (a) attendance at the AGM via electronic means (including arrangements by which the AGM can be electronically accessed via "live" audio-visual webcast or "live" audio-only stream);
  - (b) submission of questions in advance of the AGM and addressing of substantial and relevant questions in advance of the AGM in relation to any resolutions set out in this Notice of AGM;
  - (c) submission of text-based questions "live" at the AGM by clicking the "Ask a Question" feature and then clicking "Type Your Question" to input their queries in the questions text box; and
  - (d) "live" voting or appointing proxy(ies) or the Chairman of the AGM as proxy to attend and vote on their behalf of the AGM,

are set out in the accompanying Company's announcement dated 14 April 2023. This announcement may be accessed at the Company's corporate website at the URL <a href="https://www.sampoernakayoe.co.id/investors/minutes-of-agm-egm/">https://www.sampoernakayoe.co.id/investors/minutes-of-agm-egm/</a>, and will also be made available on the SGX's website at the URL <a href="https://www.sgx.com/securities/company-announcements">https://www.sgx.com/securities/company-announcements</a>.

- 3. A Member will not be able to attend the AGM in person. For any Member (whether an individual or a corporate) who wishes to exercise his/her/its voting rights at the AGM, such Member may:
  - (a) vote "live" via electronic means at the AGM; or
  - (b) appoint a proxy(ies) (other than the Chairman of the AGM) to vote "live" via electronic means on his/her/its behalf at the AGM; or
  - (c) appoint the Chairman of the AGM as his/her/its proxy to vote on his/her/its behalf at the AGM.

The accompanying proxy form for the AGM may be accessed at the Company's corporate website at the URL <a href="https://www.sampoernakayoe.co.id/investors/minutes-of-agm-egm/">https://www.sampoernakayoe.co.id/investors/minutes-of-agm-egm/</a>, and will also be made available on the SGX's website at the URL <a href="https://www.sgx.com/securities/company-announcements">https://www.sgx.com/securities/company-announcements</a>.

- 4. (a) A Member who is not a relevant intermediary is entitled to appoint not more than two (2) proxies. Where such Member's instrument appointing a proxy(ies) appoints more than one (1) proxy, the proportion of the shareholding concerned to be represented by each proxy shall be specified in the instrument.
  - (b) A Member who is a relevant intermediary is entitled to appoint more than two (2) proxies, but each proxy must be appointed to exercise the rights attached to a different share or shares held by such Member. Where such Member's instrument appointing a proxy(ies) appoints more than two (2) proxies, the number and class of shares in relation to which each proxy has been appointed shall be specified in the instrument.

"Relevant intermediary" has the meaning ascribed to it in Section 181 of the Companies Act 1967.

- 5. A member can appoint the Chairman of the meeting as his/her/its proxy but this is not mandatory. A proxy need not be a Member of the Company.
- 6. The instrument appointing a proxy(ies) and/or representative(s) must be submitted to the Company in the following manner:
  - (a) if submitted by post, be deposited with the Company's Share Registrar, Boardroom Corporate & Advisory Services Pte Ltd ("**BCAS**"), at 1 Harbourfront Avenue, Keppel Bay Tower, #14-07 Singapore 098632; or
  - (b) if submitted electronically, be sent via email to the Company's Share Registrar, BCAS, at AGM.TeamE@boardroomlimited.com,

in either case, not less than forty-eight (48) hours before the time appointed for the AGM.

Notwithstanding the above, the Chairman of the AGM shall have the right to waive the time requirement provided above with respect to all instruments of proxies and to accept any and all instruments of proxy until the beginning of the AGM.

A Member who wishes to submit an instrument of proxy must first download, complete and sign the proxy form, before submitting it by post to the address provided above, or before scanning and sending it by email to the email address provided above.

Members are strongly encouraged to submit completed proxy forms electronically via email.

- 7. Central Provident Fund ("**CPF**") or Supplemental Retirement Scheme ("**SRS**") investors who hold the Company's shares through CPF Agent Banks or SRS Operators:
  - (a) may vote "live" via electronic means at the AGM if they are appointed as proxies by their respective CPF Agent Banks or SRS Operators, and should contact their respective CPF Agent Banks or SRS Operators if they have any queries regarding their appointment as proxies; or
  - (b) may appoint the Chairman of the AGM as proxy to vote on their behalf at the AGM, in which case they should approach their respective CPF Agent Banks or SRS Operators to submit their votes by **5.00 p.m. on Wednesday**, **19 April 2023**, in order to allow sufficient time for their respective relevant intermediaries to in turn submit a proxy form to appoint the Chairman of the AGM to vote on their behalf by the proxy cut-off date.
- 8. The Annual Report of the Company for the financial year ended 31 December 2022 may be accessed at the Company's corporate website at the URL <a href="https://www.sampoernakayoe.co.id/annual-report">https://www.sampoernakayoe.co.id/annual-report</a> by clicking on the hyperlinks "Download" under the "2022" section of "Annual Reports" and will also be made available on the SGX's website at the URL <a href="https://www.sgx.com/securities/company-announcements">https://www.sgx.com/securities/company-announcements</a>.

### Personal data privacy:

By submitting (a) an instrument appointing a proxy(ies) and/or representative(s) to attend and vote at the AGM of the Company and/or any adjournment thereof, or (b) details for the registration to observe the proceedings of the AGM via "live" audio-visual webcast or "live" audio-only stream, or (c) questions in advance of, or "live" at, in relation to any resolution set out in the Notice of AGM, a Member of the Company

consents to the collection, use and disclosure of the Member's personal data by the Company (or its agents or service providers) for the following purposes:

- (i) processing and administration and analysis by the Company (or its agents or service providers) of the appointment of a proxy(ies) and/or representative(s) for the AGM of the Company (including any adjournment thereof) and the preparation and compilation of the attendance lists, proxy lists, minutes (including questions and answers) and other documents relating to the AGM (including any adjournment thereof);
- (ii) processing of the registration for purpose of granting access to Members (or their corporate representatives in the case of Members which are legal entities) to the "live" audio-visual webcast or "live" audio-only stream to observe and/or listen the proceedings of the AGM of the Company and providing them with any technical assistance where necessary;
- (iii) addressing all substantial and relevant questions received from Members relating to the resolutions set out in the Notice of AGM to be tabled for approval at the AGM prior to, or "live" at, the AGM and if necessary, following up with the relevant Members in relation to such questions; and
- (iv) enabling the Company (or its agents or service providers) to comply with any applicable laws, listing rules, take-over rules, regulations and/or guidelines by the relevant authorities.

The Member's personal data may be disclosed or transferred by the Company to its subsidiaries, its share registrar and/or other agents or bodies for any of the abovementioned purposes, and retained for such period as may be necessary for the Company's verification and record purposes. Photographic, sound and/or video recordings of the AGM of the Company may be made by the Company for record keeping to ensure the accuracy of the minutes prepared of the AGM of the Company. Accordingly, the personal data of a Member may be recorded by the Company (or its agents or service providers) for such purposes.

# **SAMKO TIMBER LIMITED**

PROXY FORM
Annual General Meeting

(Incorporated in the Republic of Singapore)

(Company Registration No. 200517815M)

#### IMPORTANT NOTICE FOR ALTERNATIVE ARRANGEMENT FOR ANNUAL GENERAL MEETING

- 1. The Annual General Meeting ("AGM") will be held by way of electronic means pursuant to the COVID-19 (Temporary Measures) (Alternative Arrangements for Meetings for Companies, Variable Capital Companies, Business Trusts, Unit Trusts and Debenture Holders) Order 2020. Printed copies of the Notice of AGM dated 14 April 2023 will not be sent to members of the Company (the "Members"). Instead, the Notice of AGM will be sent to the Members by electronic means via publication on the Company's corporate website at the URL <a href="https://www.sampoernakayoe.co.id/investors/minutes-of-agm-egm/">https://www.sampoernakayoe.co.id/investors/minutes-of-agm-egm/</a>. The Notice of AGM will also be made available on the SGX's website at the URL <a href="https://www.sgx.com/securities/company-announcements">https://www.sgx.com/securities/company-announcements</a>.
- 2. Alternative arrangements relating to:
  - (a) attendance at the AGM via electronic means (including arrangements by which the AGM can be electronically accessed via "live" audio-visual webcast or "live" audio-only stream);
  - (b) submission of questions in advance of the AGM and addressing of substantial and relevant questions in advance of the AGM in relation to any resolutions set out in the Notice of AGM;
  - (c) submission of text-based questions "live" at the AGM by clicking the "Ask a Question" feature and then clicking "Type Your Question" to input the Member(s)' queries in the questions text box; and
  - (d) live voting or appointing proxy(ies) or the Chairman of the AGM as proxy to attend and vote on the Member(s)' behalf of the AGM,

are set out in the accompanying Company's announcement dated 14 April 2023. This announcement may be accessed at the Company's corporate website at the URL <a href="https://www.sampoernakayoe.co.id/investors/minutes-of-agm-egm/">https://www.sampoernakayoe.co.id/investors/minutes-of-agm-egm/</a>, and will also be made available on the SGX's website at the URL <a href="https://www.sqx.com/securities/company-announcements">https://www.sqx.com/securities/company-announcements</a>.

- 3. A Member will not be able to attend the AGM in person. A Member (whether an individual or a corporate) who wishes to exercise his/her/its voting rights at the AGM may:
  - (a) vote "live" via electronic means at the AGM; or
  - (b) appoint a proxy(ies) (other than the Chairman of the AGM) to vote "live" via electronic means on his/her/its behalf at the AGM; or
  - (c) appoint the Chairman of the AGM as his/her/its proxy to vote on his/her/its behalf at the AGM.

Please read the notes overleaf which contain instructions on, inter alia, the appointment of a proxy(ies) at the AGM.

- 4. This proxy form is not valid for use and shall be ineffective for all intents and purposes if used or purported to be used by Central Provident Fund ("CPF") or Supplemental Retirement Scheme ("SRS") investors who hold the Company's shares through CPF Agent Banks or SRS Operators. CPF and SRS investors:
  - (a) may vote "live" via electronic means at the AGM if they are appointed as proxies by their respective CPF Agent Banks or SRS Operators, and should contact their respective CPF Agent Banks or SRS Operators if they have any queries regarding their appointment as proxies; or
  - (b) may appoint the Chairman of the AGM as proxy to vote on their behalf at the AGM, in which case they should approach their respective CPF Agent Banks or SRS Operators to submit their votes by **5.00 p.m. on Wednesday, 19 April 2023**.
- 5. By submitting an instrument appointing a proxy(ies), the Member accepts and agrees to the personal data privacy terms set out in the Notice of AGM dated 14 April 2023.

Name	NRIC / Passport No.	. Email Address	Proportion of Shareholdings		
			No. of Shares	%	

or failing the person, or either or both of the persons, referred to above, the Chairman of the AGM as my/our\* proxy to vote for me/us\* on my/our\* behalf, at the AGM of the Company to be convened and held fully by way electronic means on **Saturday**, **29 April 2023**, **at 3.00 p.m.** and at any adjournment thereof. I/We\* direct my/our proxy/proxies\* to vote for or against, or abstain from voting on, the Resolutions proposed at the AGM as indicated hereunder.

\*Delete where inapplicable

Resolutions relating to:	Number of Votes			
	For	Against	Abstain	
Directors' Statement and Audited Financial Statements for the financial year ended 31 December 2022 together with the Independent Auditors' Report				
Re-election of Mr Eka Dharmajanto Kasih as a Director				
Re-election of Mr Michael Joseph Sampoerna as a Director				
Re-election of Mr Ito Sumardi as a Director				
Approval of Directors' fees amounting to \$\$264,238 for the financial year ending 31 December 2023, payable quarterly in arrears				
Re-appointment of Messrs Moore Stephens LLP as Auditors				
Authority to allot and issue new shares				
Authority to issue shares under the Samko Timber Performance Share Plan				
	Directors' Statement and Audited Financial Statements for the financial year ended 31  December 2022 together with the Independent Auditors' Report  Re-election of Mr Eka Dharmajanto Kasih as a Director  Re-election of Mr Michael Joseph Sampoerna as a Director  Re-election of Mr Ito Sumardi as a Director  Approval of Directors' fees amounting to \$\$264,238 for the financial year ending 31  December 2023, payable quarterly in arrears  Re-appointment of Messrs Moore Stephens LLP as Auditors  Authority to allot and issue new shares	Resolutions relating to:  Directors' Statement and Audited Financial Statements for the financial year ended 31 December 2022 together with the Independent Auditors' Report Re-election of Mr Eka Dharmajanto Kasih as a Director Re-election of Mr Michael Joseph Sampoerna as a Director Re-election of Mr Ito Sumardi as a Director  Approval of Directors' fees amounting to \$\$264,238 for the financial year ending 31 December 2023, payable quarterly in arrears Re-appointment of Messrs Moore Stephens LLP as Auditors  Authority to allot and issue new shares	Resolutions relating to:  Directors' Statement and Audited Financial Statements for the financial year ended 31 December 2022 together with the Independent Auditors' Report Re-election of Mr Eka Dharmajanto Kasih as a Director Re-election of Mr Michael Joseph Sampoerna as a Director Re-election of Mr Ito Sumardi as a Director  Approval of Directors' fees amounting to \$\$264,238 for the financial year ending 31 December 2023, payable quarterly in arrears Re-appointment of Messrs Moore Stephens LLP as Auditors  Authority to allot and issue new shares	

\*\* Note: Voting will be conducted by poll for all resolutions. If you wish your proxy to cast all your votes "For" or "Against" a resolution, please tick "\" in the "For" or "Against" box provided in respect of that resolution. Alternatively, please indicate the number of votes "For" or "Against" in the "For" or "Against" box provided in respect of that resolution. If you wish your proxy to abstain from voting on a resolution, please indicate with a tick "\" in the "Abstain" box provided in respect of that resolution. Alternatively, please indicate the number of shares that your proxy is directed to abstain from voting in the "Abstain" box provided in respect of that resolution. In any other case, the proxy/proxies may vote or abstain as the proxy/proxies deem(s) fit on any of the above resolutions if no voting instruction is specified, and on any other matter arising at the AGM and at any adjournment thereof. In the absence of specific directions in respect of a resolution, the appointment of the Chairman of AGM as your proxy for that resolution will be treated as invalid.

Dated this	day of April 2023
Signature of Shareholder	<b>\</b> /
or, Common Seal of Corp	orate Shareholder

Total number of Shares in:	No. of Shares
(a) CDP Register	
(b) Register of Members	

#### Notes:

- 1. A Member of the Company should insert the total number of shares held. If the Member has shares entered against his/her/its name in the Depository Register (as defined in Section 81SF of the Securities and Futures Act 2001 of Singapore), he/she/it should insert that number of shares. If the Member has shares registered in his/her/its name in the Register of Members (maintained by or on behalf of the Company), he/she/it should insert that number of shares. If the Member has shares entered against his/her/its name in the Depository Register and shares registered in his/her/its name in the Register of Members, he/she/it should insert the aggregate number of shares entered against his/her/its name in the Depository Register and registered in his/her/its name in the Register of Members. If no number is inserted, this form of proxy will be deemed to relate to all the shares held by the Member of the Company.
- 2. A Member will not be able to attend the AGM in person. For Member (whether an individual or a corporate) who wishes to exercise his/her/its voting rights at the AGM may:
  - (a) vote "live" via electronic means at the AGM; or
  - (b) appoint a proxy(ies) (other than the Chairman of the AGM) to vote "live" via electronic means at the AGM on his/her/its behalf; or
  - (c) appoint the Chairman of the AGM as his/her/its proxy to vote on his/her/its behalf at the AGM.

This proxy form may be accessed at the Company's corporate website at the URL <a href="https://www.sampoernakayoe.co.id/investors/minutes-of-agm-egm/">https://www.sampoernakayoe.co.id/investors/minutes-of-agm-egm/</a>, and will also be made available on the SGX's website at the URL <a href="https://www.sqx.com/securities/company-announcements">https://www.sqx.com/securities/company-announcements</a>.

- 3. (a) A Member who is not a relevant intermediary is entitled to appoint not more than two (2) proxies. Where such Member's instrument appointing a proxy(ies) appoints more than one (1) proxy, the proportion of the shareholding concerned to be represented by each proxy shall be specified in the instrument.
  - (b) A Member who is a relevant intermediary is entitled to appoint more than two (2) proxies, but each proxy must be appointed to exercise the rights attached to a different share or shares held by such Member. Where such Member's instrument appointing a proxy(ies) appoints more than two (2) proxies, the number and class of shares in relation to which each proxy has been appointed shall be specified in the instrument.

#### "Relevant intermediary" means:

- (a) a banking corporation licensed under the Banking Act 1970 or a wholly-owned subsidiary of such a banking corporation, whose business includes the provision of nominee services and who holds shares in that capacity;
- (b) a person holding a capital markets services license to provide custodial services for securities under the Securities and Futures Act 2001 and who holds shares in that capacity; or
- (c) the CPF Board established by the CPF Act 1953, in respect of shares purchased under the subsidiary legislation made under that Act providing for the making of investments from the contributions and interest standing to the credit of members of the CPF, if the CPF Board holds those shares in the capacity of an intermediary pursuant to or in accordance with that subsidiary legislation.
- 4. A member can appoint the Chairman of the meeting as his/her/its proxy but this is not mandatory. A proxy need not be a Member of the Company.
- 5. The instrument appointing a proxy(ies) must be submitted to the Company in the following manner:
  - (a) if submitted by post, be deposited with the Company's Share Registrar, Boardroom Corporate & Advisory Services Pte Ltd ("BCAS"), at 1 Harbourfront Avenue, Keppel Bay Tower, #14-07 Singapore 098632; or
  - (b) if submitted electronically, be sent via email to the Company's Share Registrar, BCAS, at AGM.TeamE@boardroomlimited.com,

in either case, not less than forty-eight (48) hours before the time appointed for the AGM.

A Member who wishes to submit an instrument of proxy must first download, complete and sign the proxy form, before submitting it by post to the address provided above, or before scanning and sending it by email to the email address provided above.

#### Members are strongly encouraged to submit completed proxy forms electronically via email.

- 6. The instrument appointing a proxy(ies) must be under the hand of the appointor or of his/her attorney duly authorised in writing. Where the instrument appointing a proxy(ies) is executed by a corporation, it must be executed either under its common seal or under the hand of an officer or attorney duly authorised. Where the instrument appointing a proxy(ies) is executed by an attorney on behalf of the appointor, the letter or power of attorney or a duly certified copy thereof must be lodged with the instrument of proxy, failing which; the instrument may be treated as invalid.
- 7. The Company shall be entitled to reject the instrument appointing or treated as appointing a proxy(ies) if it is incomplete, improperly completed, illegible or where the true intentions of the appointer are not ascertainable from the instructions of the appointer specified in the instrument appointing or treated as appointing a proxy(ies) (including any related attachment). In addition, in the case of Members whose shares are entered against their names in the Depository Register, the Company may reject any instrument appointing or treated as appointing a proxy(ies) lodged if such Members, being the appointer, are not shown to have shares entered against their names in the Depository Register as at seventy-two (72) hours before the time appointed for holding the AGM, as certified by The Central Depository (Pte) Limited to the Company.

#### **Personal Data Privacy:**

By submitting an instrument appointing a proxy(ies) to attend and vote at the AGM of the Company and/or any adjournment thereof, the Member of the Company accepts and agrees to the personal data privacy terms set out in the Notice of AGM dated 14 April 2023.

# CORPORATE INFORMATION

## **BOARD OF DIRECTORS**

Executive:

Riko Setyabudhy Handoko (Chief Executive Officer)

Non-Executive:

Eka Dharmajanto Kasih

(Non-Independent Non-Executive Chairman)

Michael Joseph Sampoerna (Non-Independent Director)

Ng Cher Yan

(Lead Independent Director)

Sim Idrus Munandar (Independent Director)

Hadi Daryanto

(Independent Director)

Ito Sumardi

(Independent Director)

# **AUDIT COMMITTEE**

Ng Cher Yan (Chairman) Sim Idrus Munandar Hadi Daryanto

#### NOMINATION COMMITTEE

Sim Idrus Munandar (Chairman) Ng Cher Yan

Ito Sumardi

#### REMUNERATION COMMITEE

Ito Sumardi (Chairman)

Ng Cher Yan

Sim Idrus Munandar

#### **BOARD RISK COMMITTEE**

Sim Idrus Munandar (Chairman)

Eka Dharmajanto Kasih Riko Setyabudhy Handoko

Ng Cher Yan Ito Sumardi Hadi Daryanto

iddi Baryaric

#### **SECRETARY**

Kiar Lee Noi

#### **REGISTERED OFFICE**

7500A Beach Road #08-305/307 The Plaza

Singapore 199591 Tel: 6298 2189

Fax: 6298 2187

#### SHARE REGISTRAR/SHARE TRANSFER AGENT

Boardroom Corporate & Advisory Services Pte. Ltd.

1 Harbourfront Avenue Keppel Bay Tower, #14-07 Singapore 098632

Tel: 6536 5355 Fax: 6536 1360

# **AUDITORS**

Moore Stephens LLP 10 Anson Road #29-15 International Plaza Singapore 079903

#### **AUDIT PARTNER-IN-CHARGE**

Ng Chiou Gee Willy

(Appointed on 21 October 2019)

