

# BUILDING RESILIENCE UNCOVERING OPPORTUNITIES

An Established Integrated Offshore & Marine Value Chain Services Provider **ANNUAL REPORT 2016** 

This annual report has been prepared by the Company and its contents have been reviewed by the Company's sponsor ("Sponsor"), SAC Advisors Private Limited, for compliance with the relevant rules of the Singapore Exchange Securities Trading Limited ("SGX-ST").

The Sponsor has not independently verified the contents of this annual report. This annual report has not been examined or approved by the SGX-ST and the SGX-ST assumes no responsibility for the contents of this annual report, including the correctness of any of the statements or opinions made or reports contained in this annual report.

The contact person for the Sponsor is Mr. Sebastian Jones, Director, SAC Advisors Private Limited at 1 Robinson Road #21-02 AIA Tower Singapore 048542, telephone (65) 65323829. SAC Capital Private Limited is the parent company of SAC Advisors Private Limited.

# We think better, Do better, Be better.

# OUR BUSINESS

## **CONTENTS**

- 01. Company Overview
- 03. Financial Highlights
- **04.** Company Milestones
- **06.** Chairman's Message
- **12.** Board of Directors
- 15. Management Team
- 18. Operations and Financial Review
- **21.** Corporate Social Responsibility
- 23. Corporate Structure
- 24. Corporate Information
- 25. Corporate Governance
- 49. Financial Contents
- 111. Statistics of Shareholdings
- 113. Notice of Annual General Meeting
  Proxy Form



#### **OFFSHORE RIG SERVICES**

- Construction and fabrication works of sections or components of drilling rigs & drillships
- Installation of offshore production modules and systems
- Afloat repairs, maintenance and refurbishment of offshore rigs, platforms & vessels
- Supply of offshore drilling and production equipment
- Marine salvage and oil spill response

## **COMPANY OVERVIEW**

With over 40 years of experience, Kim Heng Offshore & Marine Holdings Limited and its subsidiaries ("**Kim Heng**" or the "**Group**") is an established integrated offshore and marine value chain services provider. Strategically based in Singapore, the Group offers a one-stop comprehensive range of products and services that caters to different stages of offshore oil and gas projects from oil exploration to field development and oil production.

The Kim Heng Group's operations are primarily located in Singapore, with two shipyards strategically located at 9 Pandan Crescent and 48 Penjuru Road. The shipyards, with a combined waterfront of 205 metres, enable Kim Heng to carry out a multitude of services, including offshore rig repair, maintenance and refurbishment, fabrication, vessel newbuilding as well as painting and blasting works. As a one stop solutions provider, the group has a fleet of quality cranes which consists of crawler cranes, lorry cranes and mobile cranes for both sale and rent. It also provides other services such as maintenance, trading and sale of heavy equipment.

Kim Heng has built its brand over the years and has established relationships with world renowned customers from over 25 countries in the regions of Southeast Asia, USA, Latin America, Australasia, Middle East and Europe.



#### SUPPLY CHAIN MANAGEMENT

- Provision of logistics, general shipping and crew management
- Provision of offshore supply vessels and heavy-lift equipment



#### **VESSEL SALES & NEWBUILD**

- Purchase and refurbishment of vessels for onselling
- Newbuilding of vessels



# HEAVY EQUIPMENT SALE AND RENTAL

- Leasing, sale, maintenance, import and export of heavy equipment
- Wide range of equipment and machineries including crawler, lorry and mobile cranes



## **FINANCIAL HIGHLIGHTS**

### **OPERATING RESULTS**

(S\$'000)	FY2016	FY2015	
Revenue	31,364	51,757	
Gross profit	8,403	13,550	
EBITDA	(11,944)	245	
Net Cash from Operating Activities	2,006	2,135	
Net Loss	(17,828)	(4,934)	

### **FINANCIAL POSITION**

(5\$'000)	FY2016	FY2015
Total Assets	136,980	133,142
Current Assets	28,549	49,092
Total Liabilities	45,634	43,329
Current Liabilities	17,795	21,201
Total Equity	91,346	89,813
Cash & Cash Equivalents	20,089	32,804
Debt to Equity Ratio *	0.27	0.27

#### **PERFORMANCE INDICATORS**

	FY2016	FY2015
Net Asset Value per Share (cents) **	12.9***	12.6
Loss per Share (cents) **	-2.5	-0.7
Return on Equity	-20%	-5%
Return on Total Assets	-13%	-4%
Return on Capital Employed	-15%	-4%

<sup>\*</sup> Defined as the sum of indebtedness to financial institutions divided by total equity

<sup>\*\*</sup> Net asset value and Loss per ordinary share is calculated based on 710,000,000 shares in issue as at 31 December 2016 and 31 December 2015

<sup>\*</sup> Based on revaluation of land and buildings as at 31 December 2016

## **COMPANY MILESTONES**

# 2016

 Completion of Kim Heng 's new headquarters consisting of a 4-storey office cum warehouse building at 48 Penjuru Road Singapore 2015

- Incorporation of Kim Heng Heavy Equipment Pte Ltd to extend into sale, rental, leasing, repair and maintenance of industrial machinery and equipment.
- Incorporation of KH Mazu Offshore & Marine Sdn. Bhd. in Malaysia to undertake repair and docking of vessels, supply chain and crew management and heavy-lift equipment rental

2009

Constructed and delivered the first accommodation and pipelay barge, Aussie 1



1996

 Embarked on rig fabrication activities with a project awarded by Transocean for fabrication and modification works to be carried out on a semisubmersible rig



Kim Heng Maritime
Pte Ltd was set up
to provide offshore
maritime transportation
services

2014

 Listed on the Catalist Board of the Singapore Exchange Securities Trading Limited

 Planned expansion of yard facilities, vessel fleet and business & service offerings 2013

 Completed first re-activation and refurbishment of a jackup rig, Randolph Yost, at Pandan Crescent Yard

2010

 Constructed and delivered the second accommodation and pipelay barge, McDermott LB32

2008

Completed first retrofitting of a pipelay barge, Jascon 25

2006

Addition of Kim
 Heng Shipbuilding &
 Engineering Pte Ltd to
 undertake shipbuilding
 projects

 Increased rig fabrication activities by fabricating blocks for the construction of semisubmersible rigs, jack-up rigs and drilling rigs 1997

Incorporation of Kim Heng Tubulars Pte Ltd to expand into the rental and trading of oil field equipment and specialty steel tubular products to offshore O&G customers

1992

Changed name to Kim Heng Marine & Oilfield Pte Ltd to better reflect the offshore O&G and marine industries that the company served

1988

 Ventured into repair and maintenance activities for offshore oil rigs at anchorage, including fabrication, installation and painting of steel structures, and the provision of specialised oil field equipment

1987

 Engaged in supply base management, carried out loading and unloading activities for offshore vessels, rig agency work, and storage and maintenance of equipment related to oil and gas activities

1982

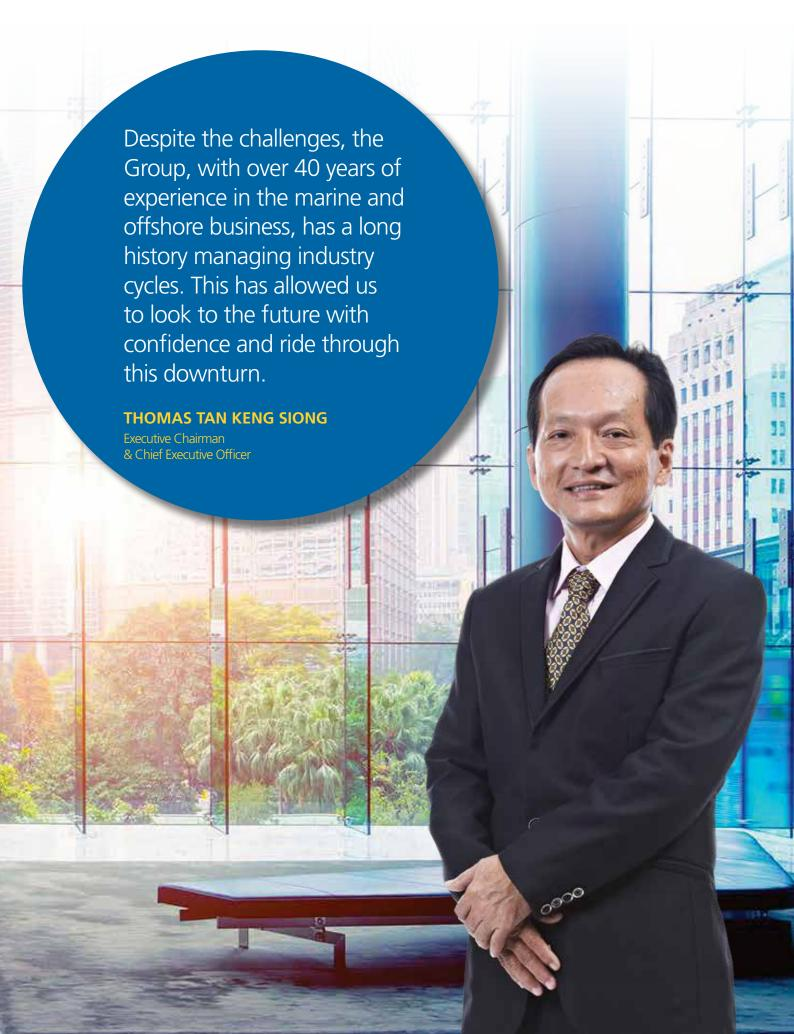
 Expanded into repair and maintenance in the marine offshore industry

1978

 Incorporation of Kim Heng Marine Pte Ltd

1968

Kim Heng Tugboat Company is founded by Mr Tan Eng Hai



## CHAIRMAN'S MESSAGE

#### Dear Shareholders.

On behalf of the Board of Directors ("**Board**") of Kim Heng Offshore & Marine Holdings Limited and its subsidiaries ("**Kim Heng**" or the "**Group**"), it is my pleasure to present to you Kim Heng's annual report for the financial year ended 31 December 2016 ("**FY2016**").

Notwithstanding some recovery in oil prices, the weakness in the oil and gas sector continued through the year. Many in the industry are still caught in the storm and are struggling to survive due to the reduced demand for services and equipment by the oil majors.

While we could not completely avoid the effects of an industry downturn, our prudent management initiatives have allowed us to remain resilient in the face of the challenging market conditions.

#### FY2016 Performance

The general sluggishness in the oil & gas industry continued due to the global imbalance between supply and demand of oil. Despite the early signs of an initial oil price recovery and stabilisation, the oil & gas players were impacted by weaker demand during the year as cost-cutting measures and capital expenditure cuts trickled down the value chain.

Kim Heng was not exempted, as depressed oil prices resulted in lower demand for the maintenance of rigs and related services, and delays in several projects. Revenue from the Group's Offshore Rig Services and Supply Chain Management ("ORS-SCM") segment fell by 30.5% year-on-year ("y-o-y") to \$\$30.9 million for FY2016, while revenue from the Vessel Sales and Newbuild ("VS-NB") segment also declined by \$\$6.8 million to \$\$0.5 million due to the absence of new build projects being undertaken during the year.

Notably however, gross profit margins improved slightly to 27% from 26% during the year due to a shift in revenue mix, with an increase in contribution from the higher margin ORS-SCM segment. Gross profit came in at S\$8.4 million in FY2016, down from S\$13.6 million in FY2015.

Despite the fall in revenue, we continued to explore ways to improve cost efficiencies on the operating level and have made headway in this aspect. Cost cutting initiatives were successful during the year with SG&A expenses falling 11.6% y-o-y.

Overall, the Group reported a net loss for FY2016 of S\$17.8 million, compared to the loss of S\$4.9 million in FY2015. This included a non-cash impairment of S\$8.3 million due to the decrease in carrying value of some assets. By the careful management of our working capital and balance sheet, the Group was able to achieve positive net cash generation from operating activities amounting to S\$2.0 million in FY2016. As at 31 December 2016, the Group still maintained a healthy balance sheet with our cash & cash equivalents balance of S\$20.1 million and a modest net debt of S\$4.9 million.

#### **Industry Outlook**

During 2014, we anticipated that the market would be flushed with an oversupply of assets and that the oil prices would decline. Hence, we were prudent in preserving our cash resources at a time when many of our peers were continuing to invest and take on debt. In the years following, the industry environment declined rapidly. This threatened the viability of offshore drilling and development projects worldwide, leading to many project cancellations. The industry then was faced with weakness and extreme uncertainty.

The year ahead will be challenging, but we are expecting oil prices to stabilize in the midst of the current tepid recovery as there are signs that confidence is returning with oil majors expected to increase exploration and production spending.

## **CHAIRMAN'S MESSAGE**





Despite the challenges, the Group, with over 40 years of experience in the marine and offshore business, has a long history of managing industry cycles. This allows us to look to the future with confidence and ride through this downturn.

#### **Future Plans and Growth Strategy**

We avoided the use of excessive leverage before the oil price crisis and preserved our cash. As prudent spenders we are now exploring strategic growth plans, and ensuring careful consideration before making any financial decisions. Any investments we make must be justified with a clear return on investment.

During the year, we further explored the business opportunity in Iran. However, any potential future business activities of the Company in Iran will largely depend on the level of the economic sanctions imposed by the U.S. against the country.

We also moved our company headquarters to our new 4-story office/warehouse building at 48 Penjuru Road in July 2016, taking advantage of our extended waterfront land lease.

Notwithstanding the current pessimistic industry environment, we believe there will be many opportunities where we are well-placed to take advantage. While our experience informs us that it is challenging to forecast the shape of things to come, on-the-ground market intelligence indicates a base case scenario of industry stabilization in 2017 followed by possible improvements in the industry in 2018.

Our strategy is thus to take advantage of highly selective distressed investment opportunities that can improve our margins and broaden our service offerings, in anticipation of an eventual industry turn around. At the same time, we will continue to build resilience across our business to improve our expertise, overall productivity, efficiency and effectiveness.





#### **Words of Appreciation & Proposed Dividends**

On behalf of the Board, I would like to express my sincere thanks to our hardworking team of management staff and employees. Despite the challenges we are facing, it is your tenacity and resilience that has allowed us to not only endure, but come out stronger from the storms.

I would also like to thank our partners, suppliers, customers and business associates for their faith in us and their continued support through the years. I hope to continue to build stronger relationships with all of you during these volatile times.

Also, I wish to thank our key institutional investors, Credence Partners and Zana Capital, for their vote of confidence and continuous support through the years. In order to reward our shareholders for their loyalty and support, the Board has recommended a final dividend of 0.07 Singapore cents per share, subject to shareholders' approval at the forthcoming annual general meeting.

We welcome your thoughts and support as we move forward into the year of the Company's Golden Jubilee and are hopeful for a better year ahead for Kim Heng in 2017!

#### **Thomas Tan Keng Siong**

**Executive Chairman and Chief Executive Officer** 





## **BOARD OF DIRECTORS**

#### 1. Thomas Tan

#### **Executive Chairman & CEO**

Thomas Tan is the Executive Chairman and CEO of our Company. He currently serves as a director for all the companies within the Group. He was appointed to the Board on 20 May 2013. He joined the Group in 1978 as an apprentice and was involved in the operations department of our Company in the chartering of vessels, engaging in loading of steel structures, fabrication/installation of modules as well as in the ship supplies and chandelling business. Thomas Tan rose through the ranks over the years to head the marketing and operations department. From 1998 until present, Thomas Tan has been responsible for overall operations, sales and marketing activities, customer service, securing new projects and negotiating contracts for the Group.

#### 2. Yeo Seh Hong

#### **Executive Director & COO**

Yeo Seh Hong is the Executive Director and COO of the Group. She was appointed to the Board on 26 December 2013. Prior to joing our Group, she was previously an inspection secretary with AMF Tuboscope Inc. from 1978 to 1985 where she was in charge of the preparation of customer's inspection reports and co-ordinating with the inspection manager on daily job assignments and assisting in sales enquiries. She was then an operations co-ordinator/foreman with T.D. Inspection Pte Ltd (formerly known as AMF Tuboscope Inc.) from 1985 to 1988 where she coordinated field inspections on offshore rigs and land rigs and oversaw the southeast asia inspection division. She first began her career with the Group in 1988 and has, over the years, held various positions as materials manager, business development manager and general manager. She is currently responsible for overall operations, sales and marketing of products and services, developing and reviewing product specifications to meet market demand, preparing and submission of major tenders and commercial proposals for various scopes of services and overseeing the Group's activities to ensure continued compliance with safety requirements and ISO standards.

Yeo Seh Hong completed her formal education at Sekolah Menegah Perempuan Jalan Ipoh Kuala Lumpur in 1974 and obtained her Secretarius Certificate from ATT Singapore in 1976.

#### 3. Tan Chow Boon

#### **Non-Executive Director**


Tan Chow Boon is a Non-Executive Director of our Company and was appointed to the Board on 26 December 2013. He began his career in Hewlett-Packard as an engineer and over seven years, held key operational and managerial positions in engineering, production, procurement and materials management. In 1991, he left Hewlett-Packard and together with a partner, founded Omni Electronics, a Singapore electronic manufacturing services company. In 1995, he founded Eteq Components, a Singapore electronics components distribution company to enhance the electronic manufacturing services offerings. Between 1991 and 2004, he held various executive positions, including that of Managing Director of Omni Electronics and Eteq Components, Executive Director of Omni Industries and Senior Vice President of Celestica Asia. He is currently a director of credence capital fund II (Cayman) Limited ("Credence"), a South East Asia private equity fund, providing growth stage capital and expertise to SMEs within the Manufacturing, Information Communication Technology, Services, Logistics and Consumer sectors. Credence is managed by Credence Partners Pte Ltd, a Singapore-based private equity firm led by Koh Boon Hwee, Tan Chow Boon and Seow Kiat Wang.

Tan Chow Boon obtained his Bachelor's Degree in Mechanical Engineering from the National University of Singapore in 1984 and his Executive MBA from the Golden Gate University, California in 1992.

#### 4. Douglas Owen Chester Lead Independent Director

Douglas Owen Chester is the Lead Independent Director of our Company and was appointed to the Board on 26 December 2013. He is also an independent director of Civmec Limited and Stamford Land Corporation Limited. He has had an illustrious career with the Australian Public Service for over 33 years up until his retirement in 2012. His key appointments with the Australian Public Service include Deputy Secretary of the Australian Department of Foreign Affairs and Trade (DFAT) (2003-2008), Australia's Ambassador to Asia-Pacific Economic Cooperation (2005), Australia's High Commissioner to Brunei (2000) and most recently, Australia's High Commissioner to Singapore (2008-2012). Prior to joining DFAT in 1990, he had an 11-year career with the then Australian Patent, Trade Marks and Design Office as a patent examiner. Before that he worked at the Australian National University as a research scientist.

Douglas Owen Chester graduated from the Australian National University in 1976 with a Bachelor of Science (Hons) degree.



## **BOARD OF DIRECTORS**



# 5. Ho Boon Chuan Wilson Independent Director

Ho Boon Chuan Wilson is an Independent Director of our Company and was appointed to the Board on 26 December 2013. He is currently Managing Director Asia of Westcon-Comstor, a value-added global technology distributor of category-leading solutions in Security, Collaboration, Networking and Data Center, where he is responsible for managing the business across 11 countries in Asia. He is also an independent director of Sysma Holdings Limited. His experiences over the past 20 years include working in the capital markets group of DBS Bank, holding the post of CFO of a SGX-Main Board listed company and building and managing a regional IT distribution group.

Ho Boon Chuan Wilson graduated from the Nanyang Technological University with a Bachelor of Accountancy (Hons) degree in 1994. He is a Chartered Accountant, Singapore, and a Chartered Financial Analyst.

### 6. Ong Sie Hou Raymond Independent Director

Ong Sie Hou Raymond is an Independent Director of our Company and was appointed to the Board on 26 December 2013. He is currently a director of CTLC Law Corporation, a firm of advocates and solicitors in Singapore. He was previously a partner of Rajah & Tann of which he has been with from May 2002 to March 2010. From 1998 to 2001, he was an associate lawyer at Collin Ng & Partners. Prior to that, he was practising at Joseph Tan Jude Benny & Scott between 1997 and 1998 and Chong Yeo & Partners between 1996 and 1997. His main area of practice is in litigation and international arbitration in commercial, banking, transportation and shipping matters.

Ong Sie Hou Raymond graduated from the National University of Singapore in 1996 with a Bachelor of Laws (Honours) degree. He was admitted as an Advocate & Solicitor to the Supreme Court of the Republic of Singapore in 1996.

## **MANAGEMENT TEAM**



#### Tan Keng Hoe Melvin Commercial and Operations Director

Mr Tan Keng Hoe Melvin serves as the Commercial and Operations Director of the Group and is responsible for overseeing the business and commercial aspects of the Group. His first stint with the Group was from 1987 to 1997 where he last held the position of Manager of the Marine division. Mr Tan Keng Hoe Melvin proceeded to take on various logistical roles in leading companies in the Oil & Gas industry before rejoining the Group in May 2010. He holds a diploma in Business Management from the University of Bradford.



#### Tan Wen Hao Justin Anderson General Manager

Mr Justin Tan was appointed as a General Manager of the Company from October 2015. He joined the Company in August 2014, spearheading the corporate and business development segments of the Company and was involved in the day to day operations of the Group. He is currently under the tutelage of the senior management of the Group and is involved in handling the rig repair and maintenance operations, corporate and business development; and pursuing contracts for charter, new build and sale of vessels. He holds a Bachelor of Arts (hons) degree in Business Economics from the University of Exeter.



#### Michael Law Chief Financial Officer

Mr Michael Law serves as the Group's Chief Financial Officer and is responsible for overseeing the financial and management accounting, compliance and taxation matters of the Company. He joined the Group in October 2016, bringing with him more than 20 years of experience in accountancy, auditing and finance. Previously, he had held financial management positions at various multinational companies and SMEs. He had also served as the group financial controller and chief financial officer of companies listed on the mainboard of SGX-ST. Mr Law obtained his bachelor of commerce degree from The Australian National University in 1991. He is a member of the Institute of Singapore Chartered Accountants and CPA Australia.



#### Heng Aik Soon General Manager for Yard

Mr Heng Aik Soon serves as the General Manager for Yard and oversees the Group's offshore support services, vessel construction and yard management. He joined our Group in September 1997 as a Technical Manager and rose up the ranks to General Manager for Yard. He has more than 17 years of experience under his belt in the field of marine engineering, specialising in shipbuilding and vessel repair, and holds a Diploma in Marine Engineering from Singapore Polytechnic.





## **OPERATIONS & FINANCIAL REVIEW**

#### Offshore Rig Services & Supply Chain Management

The Offshore Rig Services and Supply Chain Management ("ORS-SCM") segment accounted for 98.5% of the Group's revenue for the full year ended 31 December 2016 ("FY2016"). Revenue was down by 30.5% year-on-year ("y-o-y") to \$\$30.9 million for FY2016. The prevalence of low oil prices resulted in lower demand for the maintenance of rigs and related services, delays in projects, as well as downward pressure on pricing of our products and services.

The Group expects industry conditions to gradually improve in FY2017 as indicators show early signs of oil price recovery and stabilisation. This will benefit the Group as its leaner operations and reduced costs will allow it to capture higher margins in the years ahead.

In FY2016, Kim Heng actively diversified its range of services to meet the needs of non-oil sectors such as the marine infrastructure industry. Furthering the Group's competitiveness were new investments into its yard facility and infrastructure, which has led to substantial gains in operational capabilities. This is on top of Kim Heng's successful rollout of its cost cutting initiatives with SG&A expenses falling 11.6% y-o-y from FY2015.

Moving forward, Kim Heng will continue to prepare itself ahead of time to give the Group ample buffer to position itself positively for an eventual reversal of the current industry sentiment.



#### **Vessel Sales & Newbuild**

The Vessel Sales and Newbuild ("**VS-NB**") segment contributed the remaining 1.5% of the Group's revenue for FY2016. Revenue in this segment decreased by \$\$6.8 million to \$\$0.5 million in FY2016 due to no new build projects being undertaken in FY2016. This decrease was in line with the downturn of the industry.

The Group maintains its stand on leveraging profitable opportunities that are presented going forward. Examples of opportunities we are actively looking at are projects in the non-oil space such as power and water industries.

#### **Financial Performance Review**

The Group's financial performance faced many challenges in FY2016 as sluggish demand and a competitive offshore marine sector put a strain on the business. Revenue dipped by 39.4% y-o-y to S\$31.4 million in FY2016, from S\$51.8 million in FY2015. This was a result of lower revenue contribution from the ORS-SCM segment due to reduced demand for rig maintenance and related goods and services, and lower revenue from the VS-NB segment due to no new build projects being undertaken in FY2016.

Singapore remained the largest market for the Group, contributing S\$18.1 million or 57.8% to the Group's revenue.









## **OPERATIONS & FINANCIAL REVIEW**

In FY2016, cost of sales decreased by S\$15.2 million or 39.9% to S\$23.0 million. This was in line with lower revenue generated. Consequently, gross profit also decreased by 38.0% y-o-y to S\$8.4 million in FY2016, from S\$13.6 million in FY2015.

Notably, gross profit margins increased slightly to 27% from 26% during the year as a result of a shift in revenue mix, with an increase in contribution from the higher-margin ORS-SCM segment.

The Group reported a net loss for FY2016 of S\$17.8 million, compared to a net loss of S\$4.9 million in FY2015. This included a non-cash impairment of S\$8.3 million due to the decrease in carrying value of some assets. Excluding this impairment loss, the Group would have reported a net loss of S\$9.5 million for FY2016.

The Group's total assets were \$\$137.0 million as at 31 December 2016, representing an increase of 2.9% y-o-y. This was primarily due to an increase of \$\$24.4 million in non-current assets from the revaluation of properties as a result of a change in accounting policy and purchase of

vessels, offset partially by a decrease of S\$20.5 million in current assets mainly due to the decrease of cash and cash equivalents and trade receivables.

As at 31 December 2016, the Group's total liabilities increased by 5.3% y-o-y to \$\$45.6 million. This was mainly due to an increase in deferred tax liabilities of \$\$4.4 million related to the revaluation of properties and non-current borrowings of \$\$1.3 million.

#### Cashflow, Cash Position and Secure Outlook

Overall, net cash generated from operating activities amounted to \$\$2.0 million in FY2016. As at 31 December 2016, the Group's cash and cash equivalents stood at \$\$20.1 million with a net debt of \$\$4.9 million.

Moving forward, Kim Heng will focus on expanding its operational capabilities to take on higher-margin and more diverse projects such as servicing larger and more complex vessels. The Group will also remain committed to the implementation of its cost cutting initiatives to effectively control costs, and to prudently identify strategic investment opportunities.





Corporate Social Responsibility ("CSR") is an important part of the Group's business philosophy, and is thus a key consideration in the Group's daily operations.

When doing business, be it launching a new service or working with partners, the Group always considers the socio-economic aspect, as well as the environmental impact that any of our actions may have on the broader community. It is the Group's view that a socially responsible business is a business that is valued by the community and all its stakeholders.


Following this mindset, the Group adheres to the best-inclass health & safety standards to ensure that the necessary safety measures are implemented across the organization. This is done by appointing key safety and compliance officers across the different levels of the organization, as well as outlining the key requirements and attainment of relevant certifications. On top of our own stringent risk mitigations, comprehensive risk assessments are also carried out by external bodies on a regular basis to ensure that all areas of safety are in check. Doing so allows us to remain confident that there are minimal risks of accidents, injuries, or illnesses to our employees and the local community.

Through all this, the Group actively reiterates to all its stakeholders the importance of environmental conservation. The Group actively monitors operations and processes to avoid potential sources of waste and leakages. This process is not only good for the environment and local community, but also helps our own bottom line by improving our operational efficiencies.

Moving forward, the Group will continue to hold itself accountable to the highest standards of quality and safety. The Group fervently believes in the importance of having strong relationships in the community it operates in, and will continue to strive to be a model corporate citizen.



# **CORPORATE STRUCTURE**



## **CORPORATE INFORMATION**

#### **BOARD OF DIRECTORS**

Tan Keng Siong Thomas - Executive Chairman and CEO Yeo Seh Hong - Executive Director and COO Tan Chow Boon - Non-Executive Director Douglas Owen Chester - Lead Independent Director Ho Boon Chuan Wilson - Independent Director Ong Sie Hou Raymond - Independent Director

#### **AUDIT AND RISK COMMITTEE**

Ho Boon Chuan Wilson – Chairman Douglas Owen Chester Ong Sie Hou Raymond

#### **REMUNERATION COMMITTEE**

Ong Sie Hou Raymond – Chairman Douglas Owen Chester Ho Boon Chuan Wilson

#### **NOMINATING COMMITTEE**

Douglas Owen Chester – Chairman Ong Sie Hou Raymond Ho Boon Chuan Wilson

#### **REGISTERED OFFICE ADDRESS**

9 Pandan Crescent Singapore 128465 Telephone: (65) 6777 9990 Fax: (65) 6778 9990 Website: www.kimheng.com.sg

#### **COMPANY REGISTRATION NUMBER**

201311482K

#### **COMPANY SECRETARIES**

Joanna Lim Lan Sim, ACIS Tan Wee Sin, ACIS

#### **PRINCIPAL BANKERS**

United Overseas Bank Limited 80 Raffles Place Singapore 048624

DBS Bank Ltd 12 Marina Boulevard Marina Bay Financial Centre Tower Three Singapore 018982

Malayan Banking Berhad Maybank Tower 2 Battery Road Singapore 049907

#### **AUDITORS**

KPMG LLP
Partner-in-charge:
Lucas Tran
(Since financial year ended 31 December 2012)
16 Raffles Quay #22-00
Hong Leong Building
Singapore 048581

#### **SHARE REGISTRAR**

Tricor Barbinder Share Registration Services 80 Robinson Road, #02-00 Singapore 068898

#### **INVESTOR RELATIONS CONTACT**

Jocelyn Tan Tel: 65 6777 9990 Email: jocelyn.tan@kimheng.com.sg

#### **SPONSOR**

SAC Advisors Private Limited 1 Robinson Road #21-02 AIA Tower Singapore 048542

The Board of Directors ("Board" or "Directors") of Kim Heng Offshore & Marine Holdings Limited ("Company") and its subsidiaries ("Group") are committed to observing and maintaining high standards of corporate governance to safeguard the interests of all its stakeholders and to promote investors' confidence.

This corporate governance report ("**Report**") describes the corporate governance framework and practices of the Company with specific reference to the principles of the Code of Corporate Governance 2012 ("**Code**").

The Board confirms that the Company and Group have, for the financial year ended 31 December 2016 ("**FY2016**"), generally adhered to the principles and guidelines as set out in the Code. Where there are deviations from the Code, appropriate explanations are provided.

#### **BOARD MATTERS**

#### The Board's Conduct of its affairs

Principle 1: Every company should be headed by an effective Board to lead and control the company. The Board is collectively responsible for the long-term success of the company. The Board works with Management to achieve this objective and Management remains accountable to the Board.

The Board is primarily responsible for providing effective leadership and setting strategic directions of the Group to enhance long-term value to its shareholders and other stakeholders. The management ("Management") also plays a pivotal role in providing Board members with complete, adequate and timely information to assist the Board in the fulfillment of its responsibilities.

The Board oversees the business affairs of the Group and works with the Management to make objective decisions in the interest of the Group.

The Board recognises that its principal duties include:

- providing entrepreneurial leadership, setting the strategic directions and the long-term goals of the Group and ensuring that adequate resources are available to meet these objectives;
- reviewing and approving, *inter alia*, the releases of the quarterly and full year results announcements, the annual report and financial statements, material acquisitions and disposals of assets, interested person transactions, corporate strategies, annual budgets and investment proposals of the Group;
- reviewing and evaluating the adequacy and integrity of the Group's internal controls, compliance, risk management and financial reporting systems;
- reviewing and monitoring the Management's performance towards achieving organisational goals;
- overseeing succession planning for key management positions;
- setting corporate values and standards for the Group to ensure that the obligations to shareholders and other stakeholders are understood and met:
- ensuring accurate and timely reporting and communication with shareholders; and
- considering sustainability issues including environmental and social factors in the Group's strategic formulation.

The Board exercises due diligence and independent judgment in dealing with the business affairs of the Group and is obliged to act in good faith and to take objective decisions in the interest of the Group.

The Board has delegated specific responsibilities to the committees of the Board, namely, the Nominating Committee ("NC"), the Remuneration Committee ("RC") and the Audit & Risk Committee ("ARC") (collectively, the "Board Committees") to assist the Board in carrying out and discharging its duties and responsibilities efficiently and effectively. These Board Committees are made up of, and chaired by, Independent Directors. Each Board Committee has its own specific terms of reference which clearly set out its objectives, scope of duties and responsibilities, rules and regulations, and procedures governing the manner in which it operates and how decisions are to be taken.

The Board meets regularly with at least four (4) scheduled meetings on a quarterly basis held within each financial year. Ad hoc meetings are also convened to discuss and deliberate on urgent substantive matters or issues.

The Board may also have informal discussions on matters requiring urgent attention which would then be formally approved by circular resolutions in writing. The Company's Constitution provides for the Board to convene meetings via telephone conferencing and electronic means in the event where the Directors are unable to attend meetings in person.

The number of Board and Board Committee meetings held and attended by each Board member during FY2016 is set out below:-

		<b>Board Committees</b>		
	Board	Audit & Risk Committee	Remuneration Committee	Nominating Committee
No. of Meeting(s) Held	5	4	2	1
		No. of Meetings Attended		
Tan Keng Siong Thomas	5	4*	2*	1*
Yeo Seh Hong	5	4*	2*	1*
Tan Chow Boon	5	4*	2*	1*
Ho Boon Chuan Wilson	5	4	2	1
Douglas Owen Chester	5	4	2	1
Ong Sie Hou Raymond	4	4	2	1

#### \*By invitation

While the Board considers Directors' attendance at Board meetings as important, it should not be the only criterion to measure their contributions. The Board also takes into account the contributions by Board members in other forms, including periodical reviews and the provision of guidance and advice on various matters relating to the Group.

The Group has adopted internal guidelines setting forth matters that require the Board's approval. Matters specifically reserved for the approval by the Board are those relating to the strategy, business plan and budget of the Group, material acquisitions and disposal of assets, capital related matters including corporate or financial restructuring, investment or expenditure exceeding certain threshold limits, share issuances, interim dividend and other returns to shareholders and interested person transactions.

The Management is responsible for day-to-day operations and administration of the Group and they are accountable to the Board. Clear directions have been given out to the Management that such reserved matters must be approved by the Board.

The Board ensures that incoming new Directors are given comprehensive and tailored induction training on joining the Board including onsite visits, if necessary, to familiarize them with the business of the Group and the corporate governance practices of the Group upon their appointment to facilitate the effectiveness in discharging their duties. Newly appointed Directors will be provided with a formal letter setting out their duties and obligations. They will be given briefings by the Management on the business activities of the Group and its strategic directions as well as its corporate governance practices.

The Company is also responsible for arranging and funding the training of Directors. All Directors are encouraged to constantly keep abreast of developments in regulatory, legal and accounting frameworks that are of relevance to the Group through the extension of opportunities for participation in the relevant training courses, seminars and workshops as relevant and/or applicable.

During the year, the Board was briefed and/or received updates on regulatory changes, industry developments, business initiatives and changes to the accounting standards.

#### **Board Composition and Guidance**

Principle 2: There should be a strong and independent element on the Board, which is able to exercise objective judgement on corporate affairs independently, in particular, from Management and 10% shareholders. No individual or small group of individuals should be allowed to dominate the Board's decision making.

As at the date of this Report, the Board comprises six (6) Directors, four (4) of whom are Non-Executive Directors, of which three (3) are independent. The current members of the Board and their membership on the Board Committees are as follows: -

Name of Director	Board Membership	Audit & Risk Committee	Nominating Committee	Remuneration Committee
Tan Keng Siong Thomas	Executive Chairman & Chief Executive Officer ("CEO")	-	-	_
Yeo Seh Hong	Executive Director & Chief Operating Officer	_	_	_
Douglas Owen Chester	Lead Independent Director	Member	Chairman	Member
Ho Boon Chuan Wilson	Independent Director	Chairman	Member	Member
Ong Sie Hou Raymond	Independent Director	Member	Member	Chairman
Tan Chow Boon	Non-Executive Director	_	_	_

To strengthen the independence of the Board, the Board has appointed Mr Douglas Owen Chester as its Lead Independent Director. As Independent Directors make up half of the Board, there is a strong independent element on the Board and no individual or groups of individuals are able to dominate the Board's decision-making process. The Independent Directors provide the Board with independent and objective judgment on the corporate affairs of the Group and together with the Non-Executive Director, they have the necessary experience to assist the Board in decision-making and to provide a check and balance to the Board as they are not involved in the day-to-day operations of the Company and the Group.

The Board's composition is reviewed annually by the NC to ensure that the Board has the appropriate mix of expertise and experience. The NC is of the view that the current Board comprises persons whose diverse skills, experience and attributes provide for an effective Board. The Board members also collectively possess the necessary core competencies for the effective functioning of the Board and an informed decision-making process. The profile of the Directors is set out on pages 12 to 14 of this annual report.

The Board and the NC has reviewed and is satisfied that the current composition and board size is appropriate for effective decision-making, having taken into consideration the nature and scope of the Group's operations, the requirements of the business and the need to avoid undue disruptions from changes to the composition of the Board the Board Committees. The Board also considered that its Directors as a group provide a wide spectrum of industry skills, experience in accounting, finance, business strategies, and management experience to lead and govern the Group effectively.

As three (3) out of its six (6) Directors are Independent Directors, the requirement of the Code that the Independent Directors must make up at least half of the Board, where the Chairman is part of the management team and is not an independent director, is satisfied. Each of the Independent Directors has confirmed that he does not have any relationship with the Company or its related corporations, its shareholders who have an interest of at least 10% of the Company's total voting shares, or its officers, including confirming not having any relationships and circumstances set out in Guideline 2.3 of the Code, that could interfere, or be reasonably perceived to interfere, with the exercise of independent judgment in carrying out the functions as an Independent Director with a view to the best interests of the Group. The Board and the NC has reviewed, determined and confirmed the independence of the Independent Directors.

The Independent and Non-Executive Directors communicate without the presence of the Management as and when the need arises. The Company also benefits from the Management's ready access to its Directors for guidance and exchange of views both within and outside the formal environment of the Board and Board Committees meetings.

#### Chairman and Chief Executive Officer

Principle 3: There should be a clear division of responsibilities between the leadership of the Board and the executives responsible for managing the company's business. No one individual should represent a considerable concentration of power.

The Code advocates that there should be a clear division of responsibilities between the leadership of the Board and the executives responsible for managing the Group's business and no one individual should represent a considerable concentration of power.

Mr Tan Keng Siong Thomas is the Chairman of the Board and CEO of the Group. As Chairman of the Board, he assumes responsibility for the smooth functioning of the Board and ensures that Directors receive complete, adequate and timely information; sets the agenda and ensures that adequate time is available for discussion of all agenda items, in particular strategic issues; promotes a culture of openness and debate at the Board; ensuring effective communication by the Board and the Management with shareholders; encouraging constructive relations within the Board and between the Board and Management; facilitate the effective contribution of non-executive directors, in particular; and promotes high standards of corporate governance. In addition, as CEO of the Group, he assumes responsibility for running the day-to-day business of the Group; ensures implementation of policies and strategy across the Group as set by the Board; manages the Management team; and leads the development of the Group's strategic direction including identifying and assessing risks and opportunities for the growth of its business and reviewing the performance of its existing businesses.

Taking into account the current corporate structure, size, nature and scope of the Group's operations, the Board is of the view that it is presently not necessary to separate the roles of the Chairman and CEO, and there are sufficient safeguards and checks to ensure that the process of decision-making by the Board is independent, based on collective decisions without any individual or group of individuals being able to exercise considerable concentration of power or influence. For good corporate governance, Mr Douglas Owen Chester has been appointed as the Lead Independent Director of the Company. Mr Douglas Owen Chester is available to shareholders where there are concerns or issues which could not be resolved with, or inappropriate to be communicated to, the Executive Chairman and CEO and/or Chief Financial Officer.

#### **Board Membership**

## Principle 4: There should be a formal and transparent process for the appointment and re-appointment of directors to the Board.

The NC consists of three (3) members, all of whom, including the NC Chairman, are Independent Directors:

Mr Douglas Owen Chester - Chairman Mr Ong Sie Hou Raymond - Member Mr Ho Boon Chuan Wilson - Member

The NC meets at least once a year. The NC is responsible for making recommendations to the Board on all Board appointments and re-appointments. The key terms of reference of the NC include the following:

- regularly reviewing the Board structure, size and composition and making recommendations to the Board with regards to any adjustments that are deemed necessary;
- determining the process for search, nomination, selection and appointment of new Board members and assessing nominees or candidates for appointment and re-election to the Board;
- reviewing Board succession plans for Directors, in particular, the Chairman and CEO;
- making recommendations to the Board on the appointment and re-appointment of Directors (including alternate Directors, if applicable), having regard to the Director's contribution and performance and ensuring that all Directors submit themselves for re-election at regular intervals;
- identifying suitable candidates and reviewing all nominations for appointment and re-appointment to the Board;
- developing a process for assessing and evaluating the effectiveness of the Board as a whole and its Board
   Committees as well as the contributions of each individual Director to the effectiveness of the Board;
- deciding how the Board's performance may be evaluated and to propose objective performance criteria;
- determining on an annual basis whether a Director is independent, bearing in mind the circumstances set forth in the Code and any other salient factors;
- reviewing training and professional development programmes for the Board; and
- determining whether or not a Director is able to and has been adequately carrying out his/her duties as a Director of the Company, particularly when he/she has multiple Board representations.

The NC has in place a formal process for the selection of new Directors and re-appointment of Directors as follows:

- the NC evaluates the balance of skills, knowledge and experience of the Board and, in light of such evaluation and in consultation with Board, prepares a description of the role and the essential and desirable competencies for a particular appointment;
- if required, the NC may engage consultants to undertake research on, or assess, candidates for new positions on the Boards;
- the NC meets with short-listed candidates to assess their suitability and ensure that the candidates are aware of the expectations; and
- the NC makes recommendations to the Board for approval.

The Board will ensure that the selected candidate is aware of the expectations and the level of commitment required. Directors are encouraged to attend relevant training programmes conducted by the Singapore Institute of Directors, Singapore Exchange Securities Trading Limited, other business and financial institutions.

The NC has considered and taken the view that it would not, at this time, be appropriate to set a limit on the number of listed directorships that a Director may hold because directors have different capabilities, the nature of the organisations in which they hold appointments and the committees on which they serve are of different complexities. Accordingly, each Director would personally determine the demands of his competing directorships and obligations and assess the number of listed directorships they could hold and serve effectively. Currently, none of the Directors hold more than three (3) directorships in other listed companies. The NC is satisfied that sufficient time and attention are being devoted by the Directors to the affairs of the Company and the Group, notwithstanding that some of the Directors have multiple board representations. The NC will continue to review from time to time, the Board representations and other principal commitments to ensure that Directors continue to meet the demands of the Group and are able to discharge their duties adequately.

The NC also reviews the independence of the Directors as mentioned under Guideline 2.3 of the Code on an annual basis. The NC has affirmed that Mr Douglas Owen Chester, Mr Ong Sie Hou Raymond and Mr Ho Boon Chuan Wilson are independent and free from any relationship outlined in the Code. Mr Ong Sie Hou Raymond is currently a director in a legal firm where one of the partners of the firm rendered professional legal services to the Group in FY2016. The NC has reviewed and concluded that the professional fees paid to that partner (and not to Mr Ong Sie Hou Raymond) did not exceed the threshold provided in the Code and is of the view that Mr Ong Sie Hou Raymond is independent. Each of the Independent Directors has also confirmed his independence in accordance with the Code. None of the Independent Directors have served on the Board beyond nine (9) years from their respective date of appointment. Guideline 2.4 of the Code is therefore not applicable to the Board.

Pursuant to Article 103 of the Company's Constitution, at least one-third of the Directors shall retire from office at each annual general meeting of the Company ("**AGM**") and all Directors must retire at least once every three (3) years at the AGM. In addition, the Directors, by the recommendation of NC, shall have the power to appoint any person to be the Director either to fill a casual vacancy or as an additional Director. In this respect, the NC has recommended and the Board has agreed for the following Directors who are due for retirement, pursuant to Article 103 of the Constitution of the Company, to seek re-election at the forthcoming AGM:

- 1. Mr Tan Keng Siong Thomas and;
- 2. Mr Douglas Owen Chester

Mr Douglas Owen Chester will, upon re-election as Director, remain as the Chairman of the NC and a member of the ARC and RC. The Board considers Mr Douglas Owen Chester to be independent for the purposes of Rule 704(7) of the SGX-ST Listing Manual Section B: Rules of Catalist ("Catalist Rules").

In making the recommendations, the NC considers the overall contribution and performance of the Directors. Mr Douglas Owen Chester, being the NC Chairman, had abstained from deliberation in respect of his own nomination and assessment.

As at the date of this Report, there is no Independent Director being appointed as Director into the Group's principal subsidiaries. The Board will inform the revised Board structures of the principal subsidiaries and the appointment of Independent Director into the principal subsidiaries from time to time.

The Company does not have any alternate Director as the Board does not encourage the appointment of alternate Director unless it is an exceptional case.

The date of each of the Directors' initial reappointment, last re-election as well as the Directors' present and preceding 3 years directorships in listed companies and major appointments are set out below:

Name of Director	Date of First Appointment	Date of Last Re-election	Present Directorships and Chairmanships in Other Listed Companies	Past Directorships and Chairmanships in Other Listed Companies over the preceding three (3) years
Tan Keng Siong Thomas	20 May 2013	28 April 2014 (to be re- elected at the forthcoming AGM)	Nil	Nil
Yeo Seh Hong	26 December 2013	26 April 2016	Nil	Nil
Tan Chow Boon	26 December 2013	29 April 2015	Nil	Nil
Douglas Owen Chester	26 December 2013	28 April 2014 (to be re- elected at the forthcoming AGM)	Listed Companies  1. Civmec Limited  2. Stamford Land  Corporation Limited	Nil
Ong Sie Hou Raymond	26 December 2013	26 April 2016	Listed Company 1. Sunvic Chemical Holdings Limited	Nil
Ho Boon Chuan Wilson	26 December 2013	29 April 2015	<u>Listed Company</u> 1. Sysma Holdings Limited	Nil

#### **Board Performance**

Principle 5: There should be a formal annual assessment of the effectiveness of the Board as a whole and its board committees and the contribution by each director to the effectiveness of the Board.

The NC undertakes an annual evaluation of the overall effectiveness of the Board. The performance criteria for the Board evaluation include the Board commitment, standard of conduct, competency, accountability, training & development and interaction with directors, management and stakeholders.

Each director also undertakes a self-assessment to evaluate their contribution to the Board. This self-assessment process takes into account, inter alia, the commitment, value of contribution to the development of strategy, availability at board meetings, interactive skills, degree of preparedness, industry awareness and business knowledge and experience of each director.

All directors complete an evaluation questionnaire designed to seek their view on the various aspects of the self and Board performance so as to assess the overall effectiveness of the Board.

The completed questionnaire were collated by the Company Secretary and the results of the evaluation exercise were subsequently considered by the NC, before making recommendations to the Board, aimed at assisting the Board to discharge its duties more effectively. Following the review of the questionnaire assessment of the Board for FY2016, both the NC and the Board are of the view that the Board has met its performance objectives for FY2016.

The Board has not engaged any external facilitator in conducting the assessment of the effectiveness of the Board and the Board Committee and the performance of individual Directors. Where relevant, the NC will consider such engagement.

Each member of the NC shall abstain from voting on any resolutions and making any recommendation and/ or participating in any deliberations of the NC in respect of the assessment of his/her own performance or renomination as director.

#### **Access to Information**

Principle 6: In order to fulfil their responsibilities, directors should be provided with complete, adequate and timely information prior to board meetings and on an on-going basis so as to enable them to make informed decisions to discharge their duties and responsibilities.

The Management recognises the importance of ensuring the flow of complete, adequate and timely information to the Directors on an ongoing basis to enable them to make informed decisions to discharge their duties and responsibilities. To allow Directors sufficient time to prepare for the meetings, all Board and Board Committee papers are distributed to the Directors in advance of the meetings. Any additional material or information requested by the Directors is promptly furnished.

The information provided by Management to the Board include background and explanatory information such as facts, resources needed, risk analysis and mitigation strategies, financial impact, regulatory implications, expected outcomes, conclusions and recommendations, budgets, forecasts and internal financial statements, and in respect of budgets, any material variance between the projections and actual results will be disclosed and explained. Employees who can provide additional insight into matters to be discussed will be present at the relevant time during the Board and Board Committee meetings. In order to keep Directors abreast of the Group's operations, the Directors are also updated on initiatives and developments on the Group's business as soon as practicable and/ or possible and on an on-going basis.

The Board has separate and independent access to the Management and the Company Secretary at all times. The Company Secretary is responsible for, among other things, ensuring that the Board's procedures are observed and the Company's Constitution, relevant rules and regulations, including requirements of the Companies Act (Chapter 50) of Singapore and the Catalist Rules are complied with. The Company Secretary also assists the Chairman and the Board in implementing and strengthening corporate governance practices and processes, with a view to enhancing long-term shareholder value.

The Company Secretary also assists the Chairman in ensuring good information flows within the Board and its Board Committees and between the Management and the Non-Executive Directors. The Company Secretary attends and prepares minutes for all Board meetings. As secretary for all Board Committees, the Company Secretary assists in ensuring coordination and liaison between the Board, the Board Committees and the Management. The Company Secretary assists the Chairman of the Board, the Chairman of Board Committees and the Management in the development of the agendas for the various Board and Board Committee meetings. The appointment and the removal of the Company Secretary rest with the Board. Each Director, in the furtherance of their duties, has the right to seek independent legal and other professional advice, where appropriate, at the Company's expense.

#### **REMUNERATION MATTERS**

#### **Procedures for Developing Remuneration Policies**

Principle 7: There should be a formal and transparent procedure for developing policy on executive remuneration and for fixing the remuneration packages of individual directors. No director should be involved in deciding his own remuneration.

#### Level and Mix of Remuneration

Principle 8: The level and structure of remuneration should be aligned with the long-term interest and risk policies of the company, and should be appropriate to attract, retain and motivate (a) the directors to provide good stewardship of the company, and (b) key management personnel to successfully manage the company. However, companies should avoid paying more than is necessary for this purpose.

Matters concerning remuneration of the Board, senior executives and other employees who are related to the controlling shareholders and/or the Directors (if any) are handled by the RC whose primary function is to develop formal and transparent policies on remuneration matters in the Company. The RC also reviews and ensures that the Company's remuneration system is competitive and sufficient to attract, retain and motivate the required talents to run the Company successfully.

Matters which are required to be disclosed in the annual remuneration report have been sufficiently disclosed in this Report under Principles 7, 8 and 9, as well as in the audited financial statements of the Company and of the Group.

The RC consists of three (3) members, all of whom, including the RC Chairman, are Independent Directors:

Mr Ong Sie Hou Raymond - Chairman Mr Douglas Owen Chester - Member Mr Ho Boon Chuan Wilson - Member

The RC will meet at least once a year. The RC carries out its duties in accordance with a set of terms of reference which includes the following:

- reviewing and recommending to the Board, in consultation with the Executive Chairman and CEO, for endorsement, a framework of remuneration policies to determine the specific remuneration packages and terms of employment for each Director and key management personnel, including employees related to the Directors and controlling shareholders, and the implementation of appropriate performance-related elements to be incorporated in the remuneration framework;
- reviewing and recommending the remuneration of the Non-Executive Directors, taking into account factors such as their effort, time spent and their responsibilities;
- reviewing and administering the award of shares and/or share options to Directors and employees under the employee performance share plan and/or employee share option scheme adopted by the Company;
- reviewing and determining the contents of any service contracts for any Directors or key management personnel; and
- carrying out other duties as may be agreed by the RC and the Board, subject always to any regulations or restrictions that may be imposed upon the RC by the Board from time to time.

The RC is responsible for ensuring a formal and transparent procedure is in place for fixing the remuneration packages of individual Directors, key management personnel and related employees. All aspects of remuneration, including but not limited to, Directors' fees, salaries, allowances, bonuses, awards to be granted under the performance share plan and the options to be issued under the employee share option scheme as well as other benefits-in-kind are reviewed by the RC. The recommendations of the RC are submitted for endorsement by the Board. Such frameworks are reviewed periodically to ensure that the Directors and key management personnel are adequately but not excessively remunerated as compared to industry benchmarks and other comparable companies.

The Executive Directors do not receive Directors' fees. The annual variable bonus and performance-related component of remuneration is designed to align the interests of the Executive Directors with those of the shareholders and link rewards to the Group's financial performance.

The RC reviews the fairness and reasonableness of the termination clauses of the service agreements of the Executive Directors and key management personnel to ensure that such contracts of service contain fair and reasonable termination clauses which are not overly generous, with an aim to be fair and avoid rewarding poor performance. Each of the Executive Directors has a service agreement with the Company which can be terminated by the Company (without prejudice to and in addition to any other remedy) by giving not less than six (6) months' written notice. The appointment of such senior position is on a long-term basis and no onerous removal clauses are contained in their respective service agreement.

The RC is of the view that it is currently not necessary to use contractual provisions to allow the Company to reclaim incentive components of remuneration from the Executive Directors and key management personnel in exceptional circumstances of misstatement of financial statements, or of misconduct resulting in financial loss to the Company and the Group.

The remuneration of Non-Executive Directors is in the form of a fixed fee which will be subject to shareholders' approval at the AGM. Each member of the RC abstains from voting on any resolutions in respect of his own remuneration package.

The remuneration of related employees will be reviewed annually by the RC to ensure that their remuneration packages are in line with the staff remuneration guidelines and commensurate with their respective job scopes and level of responsibilities. Any bonuses, pay increments and/or promotions for these related employees will also be subject to the review and approval of the RC. In the event that a member of the RC is related to the employee under review, he will abstain from participating in the review.

The RC also oversees the administration of the Kim Heng Share Employee Share Option Scheme ("Kim Heng ESOS") and Kim Heng Performance Share Plan ("Kim Heng PSP") (as well as such other similar share plans as may be implemented by the Company from time to time) upon the terms of reference as defined in the Kim Heng ESOS and Kim Heng PSP. Both Kim Heng ESOS and Kim Heng PSP, which were established on 26 December 2013, had a 10-year tenure commencing on the establishment date.

Where necessary, the RC will consult external professionals on remuneration matters of the Directors and key management personnel. No remuneration consultants were engaged by the Company in FY2016.

### **Disclosure on Remuneration**

Principle 9: Every company should provide clear disclosure of its remuneration policies, level and mix of remuneration, and the procedure for setting remuneration, in the company's Annual Report. It should provide disclosure in relation to its remuneration policies to enable investors to understand the link between remuneration paid to directors and key management personnel, and performance.

Details of the remuneration of the Directors and key management personnel of the Group for FY2016 are set out below:

	Break	down of R	je (%)			
Directors	Fees (%)	Salary (%)	Benefits-in- kind (%)	Variable Bonus (%)	Total (%)	
Tan Keng Siong Thomas	_	88	3	9*	100	Band C
Yeo Seh Hong	_	88	5	7	100	Band B
Douglas Owen Chester	100	_	_	_	100	Band A
Ong Sie Hou Raymond	100	-	_	_	100	Band A
Ho Boon Chuan Wilson	100	_	_	_	100	Band A
Tan Chow Boon	100	_	_	_	100	Band A

<sup>\*</sup>One off discretionary variable bonus

		Brea	kdown of Re Percenta	on in		
Key Management	Designation	Salary (%)	Benefits- in-kind (%)	Variable Bonus (%)	Total (%)	
Tan Kah Seng <sup>(a)</sup>	Chief Financial Officer	93	_	7	100	Band A
Michael Law Sai Leung <sup>(b)</sup>	Chief Financial Officer	100		_	100	Band A
Tan Keng Hoe Melvin <sup>(c)</sup>	Commercial and Operations Director	89	4	7	100	Band B
Tan Wen Hao Justin Anderson <sup>(d)</sup>	General Manager	93	_	7	100	Band A
Sanket Ashok Kumar <sup>(e)</sup>	General Manager – Offshore & Marine Services	100	_	-	100	Band A
Heng Aik Soon	General Manager – Yard	93	_	7	100	Band A
Chan See Yin <sup>(f)</sup>	Head of Shipbuilding	100	_	_	100	Band A

### Notes:

- (a) Mr Tan Kah Seng resigned on 1 December 2016.
- (b) Mr Michael Law Sai Leung was appointed as Chief Financial Officer on 1 December 2016.
- (c) Mr Tan Keng Hoe Melvin is the brother of Mr Tan Keng Siong Thomas. He was re-designated as Commercial and Operations Director with effect from 18 January 2017.
- (d) Mr Tan Wen Hao Justin Anderson is the son of Mr Tan Keng Siong Thomas
- (e) Mr Sanket Ashok Kumar resigned on 30 September 2016.
- (f) Mr Chan See Yin resigned on 4 May 2016.

Band A: Compensation from S\$0 to S\$250,000 per annum

Band B: Compensation from \$\$250,001 to \$\$500,000 per annum

Band C: Compensation from S\$500,001 and above per annum

In aggregate, the total remuneration (including CPF contribution, bonus and benefits-in-kind) paid to the top seven (7) key management personnel (who are not Directors or the CEO) in FY2016 was \$\$1,004,803.

To maintain confidentiality on the remuneration policies of the Company, the Board is of the view that it is in the best interests of the Company to keep the disclosure of remuneration of each individual Director and key management personnel in salary bands.

The Group's former Chief Operating Officer, Mr Tan Sek Khoon, retired from the Group on 13 January 2014. In recognition and to reward Mr Tan Sek Khoon's long service and contribution to the growth of the Group over the past 40 years, the Group is paying him an honorarium of \$\$300,000 per annum for three (3) years after his retirement until the financial year ended 31 December 2016.

Save as disclosed, there are no termination, retirement and post-employment benefits that may be granted to the Directors and key management personnel.

Pursuant to Guideline 9.4 of the Code, the details of the remuneration (which comprises salaries, bonuses and benefits-in-kind only) of employees who are immediate family members of a Director or the CEO, and whose remuneration exceeded S\$50,000 during the year are disclosed below. During FY2016, the following immediate family members of the Executive Chairman and CEO, Mr Tan Keng Siong Thomas, were employees of the Company:

Name	Family relationship	Designation	Compensation Band
Tan Sek Khoon <sup>®</sup>	Brother of Tan Keng Siong Thomas	Nil	Band B
Tan Keng Hoe Melvin	Brother of Tan Keng Siong Thomas	Commercial and Operations Director	Band B
Tan Wen Hao Justin Anderson	Son of Tan Keng Siong Thomas	General Manager	Band A
Tan Peck Ling Jocelyn	Daughter of Tan Keng Siong Thomas	Head of Corporate Services	Band A
Tan Peck Ching Jeliane <sup>(ii)</sup>	Daughter of Tan Keng Siong Thomas	Head of Supply Chain	Band A

<sup>(</sup>i) Mr Tan Sek Khoon retired from the Group with effect from 13 January 2014. In deriving the compensation band for Mr Tan Sek Khoon, the honorarium of S\$300,000 was included in the computation.

Band A: Compensation from S\$100,001 to S\$150,000 per annum Band B: Compensation from S\$300,000 to S\$350,000 per annum

Save as disclosed above, none of the full-time employees are related to the Directors or substantial shareholders.

The Company had entered into fixed-period service agreements with the Executive Directors, namely, Mr Tan Keng Siong Thomas and Ms Yeo Seh Hong, governing the terms and conditions of their employment by the Company. The remuneration packages for the Executive Directors are based on terms stipulated in their service agreements. The remuneration package of Mr Tan Keng Siong Thomas includes a profit sharing scheme that is performance related to align his interests with those of the shareholders, while Ms Yeo Seh Hong is entitled to discretionary variable bonus (if any).

The Company has adopted a performance share plan known as the "Kim Heng Performance Share Plan" ("Kim Heng PSP") and a share option scheme known as the "Kim Heng Employee Share Option Scheme" ("Kim Heng ESOS") in conjunction with the listing of the Company on the Catalist of the SGX-ST, which were approved by its shareholders at an extraordinary general meeting held on 26 December 2013. Both the Kim Heng PSP and Kim Heng ESOS will provide eligible participants with an opportunity to participate in the equity of the Company and to motivate them towards better performance through increased dedication and loyalty. Both the PSP and ESOS form an integral and important component of the compensation plan and are designed primarily to reward and retain employees whose services are vital to the growth and performance of the Company and the Group. As at the date of this Report, no awards or options have been granted under the Kim Heng PSP and Kim Heng ESOS respectively.

<sup>(</sup>ii) Ms Jeliane Tan was re-designated as Head of Supply Chain with effect from 18 January 2017.

### **ACCOUNTABILITY AND AUDIT**

# Accountability

Principle 10: The Board should present a balanced and understandable assessment of the company's performance, position and prospects.

# Risk Management and Internal Controls

Principle 11: The Board is responsible for the governance of risk. The Board should ensure that Management maintains a sound system of risk management and internal controls to safeguard shareholders' interests and the company's assets, and should determine the nature and extent of the significant risks which the Board is willing to take in achieving its strategic objectives.

The Board recognises the importance of providing accurate and relevant information on a timely basis. In this respect, the ARC reviews all financial statements and recommends them to the Board for approval. In addition, the ARC ensures that the Company maintains a sound system of internal controls to safeguard its shareholder's investments and the Group's assets as well as to manage potential risks.

In discharging its responsibility of providing accurate relevant information on a timely basis to shareholders in compliance with statutory and regulatory requirements, the Board strives to ensure timely release of the Group's financial results and that the results provide a balanced and understandable assessment of the Group's performance, position and prospects.

The Board takes steps to ensure compliance with legislative and regulatory requirements, including requirements under the Catalist Rules, where appropriate. The Independent Directors, in consultation with the Management, will request for the establishment of written policies of any particular matter that is deemed essential to form part of management control.

On a quarterly basis, the Management will report to the ARC the financial processes and controls that are in place, highlighting material financial risks and impacts and providing updates on the status of significant financial issues of the Group, if any.

The Board is responsible for the governance of risk. It ensures that the Management maintains a sound system of risk management and internal controls to safeguard the Company's shareholders' interests and the Group's assets and to determine the nature and extent of significant risks which the Board is willing to take in achieving its strategic objectives.

The Management is responsible to the Board for the design, implementation and monitoring of the Group's risk management and internal control systems and to provide the Board with a basis to determine the Group's level of risk tolerance and risk policies. The Board acknowledges that it is responsible for reviewing the adequacy and effectiveness of the Group's risk management and internal control systems including financial, operational, compliance and information technology controls. The Board also recognises its responsibilities in ensuring a sound system of internal controls to safeguard the Company's shareholders' investments and the Group's assets.

The Group has established an Enterprise Risk Management ("**ERM**") framework for identification of key risks within the business and has adopted the use of risk register and summary of comfort matrices to document the identified risks as well as taking appropriate measures to control and mitigate these risks.

The Management Risk Committee ("MRC") which was formed in FY 2015 comprises of Management and executive officers from various departments. The MRC conducts regular reviews and provides reports to the ARC every half year on the Group's business and operational activities in respect of the key risk control areas including financial, operational, compliance and information technology controls and continues to apply appropriate measures to control to mitigate these risks. All significant matters are highlighted to the Board and the ARC for further discussion. The Board and the ARC also work with the internal auditors, the external auditors and the Management on their recommendations to institute and execute relevant controls with a view to managing such risks.

The Company has engaged outsourced internal auditors, who have carried out internal audit reviews and performed gap analysis on the ERM, as part of the annual internal audit plan approved by the ARC.

Based on the internal controls established and maintained by the Group, work performed by the internal auditors and the external auditors, and reviews performed by the Management, the Board with the concurrence of the ARC, is of the opinion that the Group's risk management and internal control systems put in place during the financial year to address financial, operational, compliance and information technology risks, are adequate and effective. The Board has received assurances from the CEO and the Chief Financial Officer ("CFO") that:

- (a) the financial records of the Group have been properly maintained and the financial statements for FY2016 give a true and fair view of the Group's operations and finances, and are prepared in accordance with the relevant accounting standards; and
- (b) the Company's risk management and internal control systems are adequate and effective.

The Board notes that the system of internal controls is designed to manage, rather than to eliminate, the risk of failure in achieving business objectives, and that no system of risk management and internal control can provide absolute assurance against the occurrence of errors, losses, fraud or other irregularities and the containment of business risk. Nonetheless, the Board believes its responsibility of overseeing the Group's risk management framework and policies are well supported. The Board will look into the need for establishment of a separate board risk committee at the relevant time.

### **Audit & Risk Committee**

# Principle 12: The Board should establish an Audit Committee with written terms of reference which clearly set out its authority and duties.

The ARC currently comprises three (3) members, all of whom, including the ARC chairman, are Independent Directors:

Mr Ho Boon Chuan Wilson - Chairman Mr Douglas Owen Chester - Member Mr Ong Sie Hou Raymond - Member

The Board is of the view that the ARC members are appropriately qualified and have sufficient accounting and/or related financial management expertise and experience to discharge the ARC's responsibilities.

The ARC meets on a quarterly basis and plays a key role in assisting the Board to review significant financial reporting issues and judgments to ensure the quality and integrity of the accounting reports, the audit procedures, internal controls, financial statements and any announcements relating to the Group's financial performance, as well as the risk management functions.

The members of the ARC carry out their duties in accordance with a set of terms of reference which includes:

- assisting the Board in discharging its responsibilities on financial reporting matters;
- reviewing, with the internal and external auditors, the audit plans, scope of work, their evaluation of the system of internal accounting controls, their management letter and the Management's response, and results of their audits compiled by the internal and external auditors;
- reviewing the periodic consolidated financial statements and results announcements before submission to the Board for approval, focusing in particular, on changes in accounting policies and practices, major risk areas, significant adjustments resulting from the audit, the going concern statement, compliance with financial reporting standards as well as compliance with the Catalist Rules and any other statutory and regulatory requirements;
- reviewing the effectiveness and adequacy of the internal control procedures addressing financial, operational and compliance risks, and ensure co-ordination between the internal and external auditors, and the Management, reviewing the assistance given by the Management to the auditors, and discussing problems and concerns, if any, arising from the interim and final audits, and any matters which the auditors may wish to discuss (in the absence of the Management where necessary);
- reviewing the scope and results of the external audit, and the independence and objectivity of the external auditors;
- reviewing and discussing with the external auditors any suspected fraud or irregularity, or suspected infringement of any relevant laws, rules or regulations, which has or is likely to have a material impact on the Group's operating results or financial position, and the Management's response;
- making recommendations to the Board on the proposals to the shareholders relating to the appointment, re-appointment and removal of the external auditors, and approving the remuneration and terms of engagement of the external auditors;
- reviewing significant financial reporting issues and judgments with the CFO and the external auditors so as to ensure the integrity of the financial statements of the Group and any formal announcements relating to the Group's financial performance before their submission to the Board;
- reviewing and reporting to the Board at least annually the adequacy and effectiveness of the Group's main internal controls with the CFO and the internal and external auditors, including financial, operation, compliance and information technology controls via reviews carried out by the internal auditors;
- reviewing and approving transactions falling within the scope of Chapter 9 and Chapter 10 of the Catalist Rules (if any);
- reviewing any potential conflicts of interest;
- reviewing the suitability of the CFO and the adequacy of the finance team on an on-going basis;
- reviewing and approving all hedging policies and instruments (if any) to be implemented by the Group;
- undertaking such other reviews and projects as may be requested by the Board and report to the Board its findings from time to time on matters arising and requiring the attention of the ARC;

- reviewing the financial risk areas, with a view to providing an independent oversight on the Group's financial reporting, the outcome of such review to be disclosed in the annual reports or if the findings are material, to be immediately announced via SGXNET;
- reviewing and establishing procedures for receipt, retention and treatment of complaints received by the Group, *inter alia*, criminal offences involving the Group or its employees, questionable accounting, auditing, business, safety or other matters that impact negatively on the Group;
- reviewing the Group's compliance with such functions and duties as may be required by statute or the Catalist Rules, and by such amendments made thereto from time to time;
- reviewing arrangements by which the staff may, in confidence, raise concerns about improprieties in matters of financial reporting or other matters, and to ensure that those arrangements are in place for independent investigations of such matters and for appropriate follow-up;
- undertaking generally such other functions and duties as may be required by law or the Catalist Rules, and by such amendments made thereto from time to time;
- reviewing and recommending the risk management strategies, policies and risk tolerance levels for the Board's approval;
- overseeing and advising the Board on the current risk exposure and future risk strategy of the Group;
- reviewing and assessing the adequacy of risk management policies and framework in identifying, measuring, monitoring and controlling risks and the extent to which these are operating effectively;
- reviewing and recommending new policies or changes to policies and to consider their risk implications;
- reporting to the Board on the Group's risk exposures, including review risk assessment model used to monitor the risk exposures and the Management's views on the acceptable and appropriate level of risk faced by the Group;
- reviewing all relevant risk reports on the Group;
- reporting to the Board on any material changes to the risk profile of the Group;
- reviewing risk management structure and recommend appropriate measures to control and mitigate the risks of the Group, as and when these arise;
- receiving and reviewing periodic report from Management Risk Committee ("MRC"); and
- advising the Board on proposed strategic transactions, focusing in particular on risk aspects and implications for the risk tolerance of the Group, and taking independent external advice where appropriate and available.

Apart from the duties listed above, the ARC shall commission and review the findings of internal investigations into matters where there is any suspected fraud or irregularity, or failure of internal controls or infringement of any Singapore law, rule or regulation which has or is likely to have a material impact on the Group's operating results and/or financial position. Each member of the ARC shall abstain from voting on any resolutions in respect of matters in which he is interested.

As at date of this Report, the ARC has:

- (i) reviewed the scope of work of the external auditors;
- (ii) reviewed the scope of work of the internal auditors;
- (iii) reviewed the MRC's report, risk register and summary of comfort matrices;
- (iv) reviewed the Gap Analysis Report of the Group's Enterprise Risk Management;
- (v) reviewed the audit plans of both the internal and external auditors and discussed the results of the findings and evaluation of the Company's system of internal controls;
- (vi) reviewed interested person transactions of the Company;
- (vii) met with the Company's external auditors and internal auditors without the presence of the Management;
- (viii) reviewed the independence and objectivity of external auditors;
- (ix) reviewed and recommended the adoption of the Anti Bribery Policy;
- (x) reviewed the Trade Receivable Ageing Report of the Group
- (xi) reviewed the Company's procedures for detecting fraud and whistle blowing matters; and
- (xii) reviewed and recommended to the Board announcements relating to the Group's quarterly and full year results.

# **Key Audit Matters**

Following discussion with management and the external auditors, the Committee has determined that the following areas are the key audit matters of the Group's financial statements. The table below indicated how these matters were discussed and addressed:

Key audit matter	Action
Allowance for doubtful receivables	The Group maintains an allowance for doubtful debts on the estimated losses that may result from the inability of the Group's customers to make the required payments, at a level considered adequate to provide for potential uncollectible receivables. The level of this allowance is evaluated by the Group on the basis of factors that affect the collectability of the individual outstanding debt. Management specifically analysed accounts receivables taking into consideration historical bad debts, customer creditworthiness, current economic trends, changes in customer payment pattern, customer defaults on payment terms, legal proceedings and other available information when evaluating the adequacy of allowance for doubtful debts.
	The Audit Committee has reviewed the management's assessment of allowance for doubtful debts and discussed with the auditors on their review of its reasonableness. Subsequent to the discussions, the Committee concurred with the management's assessment on the allowance for doubtful debt and found that allowance for doubtful debts is adequate based on the aforesaid considerations
Carrying values of non-financial assets	The Group's non-financial assets mainly comprises of property, plant and equipment.  In view of the recurring losses and difficult industry conditions, management performed an impairment assessment of its property, plant and equipment. The impairment assessment takes into account reports by independent professional valuers and also considered the recoverable amounts of the assets against their carrying values. Consequently, an impairment loss on plant and equipment of \$8,258,000 has been recorded for the year ended 31 December 2016.
	The Audit Committee has reviewed the management's assessment and discussed with the auditors on the methodology of management's impairment assessment.
	The Committee concurred with the management's assessment and finds that the allowance for impairment loss on plant and equipment for the year to be reasonable.

The aggregate amount of audit and non-audit fees paid or payable to the external auditors, KPMG LLP, for FY2016 are S\$271,000 and S\$36,000 respectively. The ARC has undertaken a review of the volume and nature of the non-audit services provided by the external auditors to the Group and is satisfied that the nature and extent of such services will not prejudice the independence and objectivity of the external auditors. The ARC has recommended to the Board the nomination of KPMG LLP for re-appointment as auditors of the Company at the forthcoming AGM. The Group has also complied with Rules 712 and 715 of the Catalist Rules in relation to the appointment of its external auditors.

The ARC has explicit authority to investigate any matter within its terms of reference. It has full access to, and has had the full co-operation of the Management. It also has full discretion to invite any Director or any member of the Management to attend its meetings or be provided with reasonable resources to enable it to discharge its functions properly.

To keep abreast of the changes in accounting standards and issues which have a direct impact on the financial statements, the ARC will seek advice from the external auditors at the ARC meetings held.

No former partner or director of the Company's existing auditing firm is a member of the ARC.

# **Whistle Blowing Policy**

The Company has adopted the whistle-blowing policy where staff of the Group may, in confidence, raise concerns on any suspicion of wrongdoings which covers improprieties in matters of financial reporting, fraudulent acts and other matters within the Group. The Management and the ARC have been vested with the power and authority to receive, investigate and enforce appropriate follow up actions when any such non-compliance matter is brought to its attention.

As at the date of this Report, there were no reports received through the whistle-blowing mechanism.

### Internal Audit

Principle 13: The company should establish an effective internal audit function that is adequately resourced and independent of the activities it audits.

The ARC's responsibilities over the Group's internal controls and risk management are complemented by the work of the internal auditors. The ARC has approved the appointment of a qualified public accounting firm, PricewaterhouseCoopers Risk Services Pte. Ltd. ("PwC"), as the Group's internal auditors. PwC has unrestricted direct access to all of the Group's documents, records, properties and personnel and reports directly to the ARC on all internal audit matters. Annual internal audit plan is submitted to ARC for approval prior to the commencement of the audit work and PwC plans their internal audit schedules in consultation with the Management.

The ARC is satisfied that the internal audit function is adequately resourced to perform its function effectively and to meet the needs of the Group in its current business environment

The internal auditors carry out their function in accordance with their global internal audit services methodology, which is aligned to the Standards for the Professional Practice of Internal Auditing set by the Institute of Internal Auditors. The ARC ensures that the Management provides good support to the internal auditors and provides them with access to documents, records, properties and personnel when requested in order for the internal auditors to carry out their function accordingly. The internal auditors also have unrestricted access to the ARC on internal audit matters. The ARC reviews and endorses the internal audit plan and internal audit reports of the Group. Any material non-compliance or failures in the internal audit function and recommendations for improvements are reported to the ARC. The ARC will review the adequacy and effectiveness of the internal audit function annually.

### **SHAREHOLDER RIGHTS AND RESPONSIBILITIES**

# **Shareholder Rights**

Principle 14: Companies should treat all shareholders fairly and equitably, and should recognise, protect and facilitate the exercise of shareholders' rights, and continually review and update such governance arrangements.

### Communication with Shareholders

Principle 15: Companies should actively engage their shareholders and put in place an investor relations policy to promote regular, effective and fair communication with shareholders.

# **Conduct of Shareholder Meetings**

Principle 16: Companies should encourage greater shareholder participation at general meetings of shareholders, and allow shareholders the opportunity to communicate their views on various matters affecting the company.

The Group recognises the importance of maintaining transparency and accountability to its shareholders. The Board ensures that all the Company's shareholders are treated equitably and the rights of all investors, including non-controlling shareholders are protected. In line with the continuing disclosure obligations of the Company pursuant to the Catalist Rules and the Companies Act (Chapter 50) of Singapore, the Group is committed to providing shareholders with adequate, timely and relevant information pertaining to the Group's business developments, financial performance and other factors which could have a material impact on the Company's share price. The Company communicates with shareholders and the investing community through the timely release of announcements via SGXNET. Financial results of the Group will be released within 45 days from the respective quarter ended and 60 days from the full financial year ended. In addition, the Annual Report 2016 is distributed to shareholders at least 14 days before the AGM to be held on 26 April 2017.

The Board embraces openness and transparency in the conduct of the Group's affairs, whilst safeguarding its commercial interests. The Company does not practice selective disclosure and price sensitive information is publicly disclosed on an immediate basis where required under the Catalist Rules. Material information on the Group has been released to the public through the Company's announcements via the SGXNET.

The Group strongly encourages shareholders' participation during the AGM which will be held in Singapore. Shareholders are able to proactively engage the Board and the Management on the Group's business activities, financial performance and other business related matters through dialogue sessions. The Group believes in regular, effective and fair communication with shareholders and is committed to hearing shareholders' views and addressing their concerns.

As at the date of this Report, the Company does not have a fixed dividend policy. In considering the form, frequency and amount of dividends that the Board may recommend or declare in respect of any particular year or period, the Board takes into account various factors including:

- The level of the Group's cash and retained earnings.
- The Group's actual and projected financial performance.
- The Group's projected levels of capital expenditure and other investment plans.
- The Group's working capital requirements and general financing condition.

Any payouts of dividend are clearly communicated to shareholders in public announcements and via announcements on SGXNET when the Company discloses its financial results. The Company has proposed a one-tier tax exempt final dividend of 0.07 Singapore cents per ordinary share in respect of FY2016, subject to shareholders' approval at the forthcoming AGM.

The Group supports and encourages active shareholders' participation at general meetings. The Board believes that general meetings serve as an opportune forum for shareholders to meet the Board and key management personnel, and to interact with them. Information on general meetings is disseminated through notices in the annual reports or circulars sent to all shareholders. The notices are also released via SGXNET and published in local newspapers, as well as posted on the Company's website.

In addition to SGXNET announcements and its annual report, the Company updates shareholders its major corporate developments thought its corporate website at www.kimheng.com.sg.

The Company's Constitution allows all shareholders to appoint proxies to attend general meetings and vote on their behalf. Presently, the Company's Constitution does not allow a shareholder to vote in absentia by mail, email or fax. Separate resolutions on each distinct issue are tabled at general meetings and explanatory notes are set out in the notices of general meetings where appropriate. All Directors including Chairman of the Board and the respective Chairman of the Board Committees, the Management, legal professionals and the external auditors are intended to be in attendance at the forthcoming AGM to address any queries of the shareholders.

The Company will record the minutes of general meetings that include substantial and pertinent comments from shareholders relating to the agenda of the meetings and responses from the Management. Such minutes will be made available to shareholders upon their written request.

The Company will put all resolutions to vote by poll at general meetings and an announcement of the detailed results of the number of votes cast for and against each resolution and the respective percentages will be made on the same day.

### OTHER CORPORATE GOVERNANCE MATTERS

The Company has in place internal codes of conduct and practices for its Board members and employees on securities transactions while in possession of price-sensitive information and their conduct of business activities.

### **DEALINGS IN SECURITIES**

(Rule 1204 (19) of the Catalist Rules)

The Company has complied with Rule 1204(19) of the Catalist Rules in relation to dealings in the Company's securities by the Company, Directors and all employees of the Group.

The Group has adopted an internal compliance code to provide guidance to its Directors and all employees of the Group with regards to dealings in the Company's securities. The code prohibits dealing in the Company's securities by the Directors and employees of the Group while in possession of unpublished price sensitive information. The Company, Directors and employees are not allowed to deal in the Company's securities on short-term considerations and during the period of two (2) weeks before the date of announcement of its quarterly financial results and one (1) month before the announcement of the Company's full year financial results. The Directors and employees are also required to adhere to the provisions of the Securities and Futures Act (Chapter 289) of Singapore, Companies Act (Chapter 50) of Singapore, the Catalist Rules and any other relevant regulations with regards to their securities transactions. They are also expected to observe insider trading laws at all times even when dealing in securities within the permitted trading period.

### INTERESTED PERSON TRANSACTIONS

(Rule 907 of the Catalist Rules)

The Company has established internal control policies to ensure that transactions with interested persons are reported in a timely manner to the ARC and that the transactions are carried out on an arm's length basis and on normal commercial terms that will not be prejudicial to the interests of the Company and its minority shareholders.

The ARC and the Board have reviewed all interested person transactions for FY2016. There was no interested party transactions of aggregate value of \$\$100,000 or more for FY2016.

The Company does not have a shareholders' mandate for interested person transactions pursuant to Rule 920 of the Catalist Rules.

### **MATERIAL CONTRACTS**

(Rule 1204(8) of the Catalist Rules)

Save for the service agreements between the Company and the Executive Directors, disclosures above in the "Interested Person Transactions" section and except as disclosed in this Report, Directors' Report and the audited financial statements of the Company for FY2016, there were no other material contracts of the Company and its subsidiaries involving the interests of the CEO or any Director or controlling shareholder, either subsisting at the end of the financial year reported on or if not then subsisting, which were entered into since the end of the previous financial year.

# **NON-SPONSOR FEES**

(Rule 1204(21) of the Catalist Rules)

There were no non-sponsor fees were paid to the Company's sponsor, SAC Advisors Private Limited in respect of FY2016.

### **USE OF PROCEEDS FROM INITIAL PUBLIC OFFERING ("IPO")**

(Rule 1204(22) of the Catalist Rules)

As at 22 February 2017, the IPO proceeds have been utilised as follows:

Intended Usage in accordance with the Offer Document	Allocation (\$'000)	Re-allocation <sup>(i)</sup>	Revised Allocation	Amount utilised (\$'000)	Amount unutilised (\$'000)
Capital expenditure for enhancement of yard facilities and fleet expansion	20,000	(5,000)	15,000	(6,500)	8,500
Expansion of business scope via investments, acquisitions and strategic alliances	7,000	-	7,000	-	7,000
General working capital	9,400	5,110	14,510	(11,960)	2,550
IPO Expenses	3,600	(110)	3,490	(3,490)	-
Total	40,000	_	40,000	(21,950)	18,050

### Note:

# **CODE OF CONDUCT & PRACTICES**

The Group recognises the importance of integrity and professionalism on the conduct of its business activities. Employees are expected to embrace, practise and adopt these values when performing their duties and always to act in the best interest of the Group and avoid situations that may create conflicts of interest.

<sup>(</sup>i) The Company had on 20 October 2016 re-allocated its IPO Proceeds of which S\$5 million initially allocated to capital expenditure for enhancement of yard facilities and fleet expansion; and S\$0.11 million initially allocated to IPO expenses, to fund the general working capital requirements of the Company.

# **FINANCIAL CONTENTS**

- **50 DIRECTORS' STATEMENT**
- 55 INDEPENDENT AUDITOR'S REPORT
- **61 STATEMENTS OF FINANCIAL POSITION**
- 62 CONSOLIDATED STATEMENT OF PROFIT OR LOSS AND OTHER COMPREHENSIVE INCOME
- 63 CONSOLIDATED STATEMENT OF CHANGES IN EQUITY
- 65 CONSOLIDATED STATEMENT OF CASH FLOWS
- **66 NOTES TO THE FINANCIAL STATEMENTS**

### **Directors' statement**

We submit this annual report to the members of the Company together with the audited financial statements for the financial year ended 31 December 2016.

# In our opinion:

- (a) the financial statements set out on pages 61 to 110 are drawn up so as to give a true and fair view of the financial position of the Group and of the Company as at 31 December 2016 and the financial performance, changes in equity and cash flows of the Group for the year ended on that date in accordance with the provisions of the Singapore Companies Act, Chapter 50 and Singapore Financial Reporting Standards; and
- (b) at the date of this statement, there are reasonable grounds to believe that the Company will be able to pay its debts as and when they fall due.

The Board of Directors has, on the date of this statement, authorised these financial statements for issue.

### **Directors**

The directors in office at the date of this statement are as follows:

Tan Keng Siong Thomas Yeo Seh Hong Ho Boon Chuan Wilson Douglas Owen Chester Ong Sie Hou Raymond Tan Chow Boon

# Arrangements to enable directors to acquire shares or debentures

Neither at the end of nor at any time during the financial year was the Company a party to any arrangement whose object is to enable the directors of the Company to acquire benefits by means of the acquisition of shares in or debentures of the Company or any other body corporate.

### Directors' interests in shares or debentures

According to the Register of Directors' Shareholdings kept by the Company for the purposes of Section 164 of the Companies Act, Chapter 50 ("the Act"), none of the directors of the Company who held office at the end of the financial year (including those held by their spouses and infant children) had any interests in the shares or debentures of the Company and its related corporations, except as follows:

		gs registered e of directors	Shareholdings in which directors are deemed to have an interest		
	At 1 January 2016	At 31 December 2016	At 1 January 2016	At 31 December 2016	
		Number of o	ordinary shares		
The Company					
Tan Keng Siong Thomas	1,500,000	3,875,000	299,200,000	299,200,000	
Tan Chow Boon	_	_	124,999,600	124,999,600	
Yeo Seh Hong	100,000	100,000	_	_	
Ho Boon Chuan Wilson	100,000	100,000	_	_	
Ong Sie Hou Raymond	100,000	100,000	_	_	

By virtue of Section 7 of the Act, Tan Keng Siong Thomas is deemed to have interests in the shares of the Company held by KH Group Holdings Pte. Ltd.. Thomas Tan, by virtue of his interests of not less than 20% of the issued share capital of the Company, is deemed to have an interest in the whole of the share capital of the Company's wholly-owned subsidiaries.

By virtue of Section 7 of the Act, Tan Chow Boon is deemed to have interests in the shares of the Company held by Credence Capital Fund II (Cayman) Limited.

In accordance with the continuing listing requirements of Catalist of Singapore Exchange Securities Trading Limited ("SGX-ST"), the directors of the Company state that, according to the Register of Directors' Shareholdings, the directors' interests as at 21 January 2017 in the shares of the Company have not changed from those disclosed as at 31 December 2016.

### **Directors' contractual benefits**

Since the end of last financial year, no director of the Company has received or become entitled to receive a benefit by reason of a contract made by the Company or a related corporation with the director, or with a firm of which he is a member, or with a company in which he has a substantial financial interest, except for salaries, bonuses and other benefits that are disclosed in this statement and in note 26 of the accompanying financial statements.

# Share options and share-based incentive

<u>Kim Heng Employee Share Option Scheme 2013 ("Kim Heng ESOS") and Kim Heng Performance Share Plan 2013 ("Kim Heng PSP")</u>

The Company has adopted a share option scheme known as Kim Heng ESOS and performance share plan known as Kim Heng PSP. The Kim Heng ESOS and Kim Heng PSP were approved and adopted by the shareholders pursuant to a members' resolution in writing on 26 December 2013. The share option scheme and performance share plan are administered by the Company's Remuneration Committee. No share options or performance shares have been granted or awarded pursuant to the Kim Heng ESOS and Kim Heng PSP.

There were no share options granted by the Company or its subsidiaries during the financial year.

There were no shares issued during the financial year by virtue of the exercise of options to take up unissued shares of the Company or its subsidiaries.

There were no unissued shares of the Company or of its subsidiaries under options as at the end of the financial year.

### **Audit & Risk Committee**

The members of the Audit & Risk Committee during the year and at the date of this statement are:

Ho Boon Chuan Wilson (Chairman) Independent Director
 Douglas Owen Chester (Member) Lead Independent Director
 Ong Sie Hou Raymond (Member) Independent Director

The Audit & Risk Committee performs the functions specified in Section 201B(5) of the Act, the SGX Listing Manual and the Code of Corporate Governance, including the following:

- (i) reviewing the audit plans and results of the external audits;
- (ii) reviewing the audit plans and results of the internal auditors' examination and evaluation of the Group's system of internal accounting controls;
- (iii) reviewing the Group's financial and operating results and accounting policies;
- (iv) reviewing the consolidated financial statements of the Group and the statement of financial position of the Company before their submission to the directors of the Company, and the external auditors' report on those financial statements;
- (v) reviewing the quarterly and annual announcements on the results of the Company and the Group;
- (vi) ensuring the co-operation and assistance given by the management to the Group's internal and external auditors;
- (vii) making recommendation to the Board on the re-appointment of Group's internal and external auditors;
- (viii) reviewing the Interested Person Transactions as required and defined in Chapter 9 of the SGX-ST Listing Manual Section B: Rules of Catalist and ensuring that the transactions were on normal commercial terms and not prejudicial to the interests of the members of the Company;

- (ix) reviewing and recommending the risk management strategies, policies and risk tolerance levels for the Board's approval;
- (x) reviewing and assessing the adequacy for risk management policies and framework in identifying, measuring, monitoring and controlling risks and the extent to which these are operating effectively;
- (xi) reviewing all relevant risk reports on the Group and reporting to the Board on any material changes to the risk profile of the Group;
- (xii) reviewing risk management structure and recommending appropriate measures to control and mitigate the risks of the Group, as and when these arise; and
- (xiii) advising the Board on proposed strategic transactions, focusing in particular on risk aspects and implications for the risk tolerance of the Group, and taking independent external advice where appropriate and available.

The Audit & Risk Committee has full access to management and is given the resources required for it to discharge its functions. It has full authority and the discretion to invite any director or executive officer to attend its meetings. The Audit & Risk Committee also recommends the appointment of the external auditors and reviews the level of audit and non-audit fees.

The Audit & Risk Committee is satisfied with the independence and objectivity of the external auditors and has recommended to the Board of Directors that the auditors, KPMG LLP, be nominated for re-appointment as auditors at the forthcoming Annual General Meeting of the Company.

In appointing our auditors for the Company and subsidiaries, we have complied with Rules 712 and 715 of the SGX Listing Manual.

# **Auditors**

The auditors, KPMG LLP, have indicated their willingness to accept re-appointment.

On behalf of the Board of Directors

**Tan Keng Siong Thomas** 

Director

Yeo Seh Hong

Director

4 April 2017

Members of the Company Kim Heng Offshore & Marine Holdings Limited

# Independent auditors' report

Members of the Company Kim Heng Offshore & Marine Holdings Limited

# Report on the financial statements

We have audited the financial statements of Kim Heng Offshore & Marine Holdings Limited (the "Company") and its subsidiaries (the "Group"), which comprise the consolidated statement of financial position of the Group and the statement of financial position of the Company as at 31 December 2016, the consolidated statement of profit or loss and other comprehensive income, consolidated statement of changes in equity and consolidated statement of cash flows of the Group for the year then ended, and notes to the financial statements, including a summary of significant accounting policies as set out on pages 61 to 110.

In our opinion, the accompanying consolidated financial statements of the Group and the statement of financial position of the Company are properly drawn up in accordance with the provisions of the Singapore Companies Act, Chapter 50 (the "Act") and Financial Reporting Standards in Singapore ("FRSs") so as to give a true and fair view of the consolidated financial position of the Group and the financial position of the Company as at 31 December 2016 and of the consolidated financial performance, consolidated changes in equity and consolidated cash flows of the Group for the year ended on that date.

# Basis for opinion

We conducted our audit in accordance with Singapore Standards on Auditing (SSAs). Our responsibilities under those standards are further described in the 'Auditors' responsibilities for the audit of the financial statements' section of our report. We are independent of the Group in accordance with the Accounting and Corporate Regulatory Authority Code of Professional Conduct and Ethics for Public Accountants and Accounting Entities (ACRA Code) together with the ethical requirements that are relevant to our audit of the financial statements in Singapore, and we have fulfilled our other ethical responsibilities in accordance with these requirements and the ACRA Code. We believe that the audit evidence we have obtained is sufficient and appropriate to provide a basis for our opinion.

# Key audit matters

Key audit matters are those matters that, in our professional judgement, were of most significance in our audit of the financial statements of the current period. These matters were addressed in the context of our audit of the financial statements as a whole, and in forming our opinion thereon, and we do not provide a separate opinion on these matters.

Members of the Company Kim Heng Offshore & Marine Holdings Limited

# Allowance for doubtful receivables (Refer to Note 8 and Note 15 to the financial statements)

The key audit matter

The Group's trade and other receivables as at 31 December 2016 amounted to \$5,833,000. The Group maintains an allowance for doubtful debts on the estimated losses that may result from the inability of the Group's customers to make the required payments, at a level considered adequate to provide for potential uncollectible receivables. Accumulated allowance for doubtful debts of \$8,601,000 has been recorded. The level of this allowance is evaluated by the Group on the basis of factors that affect the collectability of the individual outstanding debt. Management specifically analysed accounts receivables taking into consideration historical bad debts, customer creditworthiness, current economic trends, changes in customer payment terms, customer defaults on payment terms, legal proceedings and other available information when evaluating the adequacy of allowance for doubtful debts.

This area was a key audit matter due to the amounts involved, as well as the inherent subjectivity that was involved in making judgement by the Group in relation to credit risk exposures to determine the recoverability of trade receivables.

How the matter was addressed in our audit

We tested the Group's basis of determining the adequacy of allowance for doubtful receivables.

We identified a sample of long outstanding balances and significant balances for collectability assessment individually. We performed our assessment by making enquiry with management and reviewing the customer's payment track records including receipts post year end and its financial position, as appropriate. Where the debt is subject to dispute or potential dispute, we reviewed management's assessment and the Group's rights under the contract as well as external legal advice, if applicable, to assess the adequacy of recorded allowance amount.

We considered the Group's historical track record of doubtful debts and compared the receipts post year end.

We have also considered the disclosures in the financial statements about the extent of estimation and judgement involved in determining allowance for doubtful receivables.

### Our findings

We found that the overall accumulated allowance for doubtful debts as at year end of \$8,601,000 is reasonable. We found the disclosures in the financial statements with regard to allowance for doubtful receivables to be appropriate.

Members of the Company Kim Heng Offshore & Marine Holdings Limited

# Carrying values of non-financial assets (Refer to Note 4 to the financial statements)

The key audit matter

The Group's non-financial assets comprising mainly property, plant and equipment amounted to \$108,385,000 as at 31 December 2016.

The Group has incurred a loss before tax of \$17,814,000 for the year ended 31 December 2016 due to difficult industry conditions and its market capitalisation was lower than the net assets by approximately \$34,540,000 as of that date. These indicate that the Group's property, plant and equipment might be impaired.

After assessing the recoverable amounts of the respective cash generating units (CGU), an allowance for impairment loss on plant and equipment of \$8,258,000 has been recorded for the year ended 31 December 2016.

The assessment of the recoverable amounts of the property, plant and equipment which is determined to be the higher of value-in-use and fair value less cost of disposal, requires significant judgment.

How the matter was addressed in our audit

We have assessed the appropriateness of management's identification of the CGU. We performed our assessment by making enquiry with management and based on our understanding of the Group's operations and its internal management reporting.

We have evaluated the management's assessment of impairment by comparing the carrying values of the property, plant and equipment with its recoverable amount which is assessed based on fair value less cost of disposal. The fair value was determined by independent professional valuers.

We assessed the competence and objectivity of the independent professional valuers and assessed the assumptions and methods used by the valuers to derive at the fair values of the assets.

We have also considered the disclosures in the financial statements about the extent of estimation and judgement involved in determining allowance for impairment loss on property, plant and equipment.

# Our findings

We found that the allowance for impairment loss on plant and equipment for the year of \$8,258,000 is reasonable. We found the disclosures in the financial statements to be balanced.

Members of the Company Kim Heng Offshore & Marine Holdings Limited

### Other information

Management is responsible for the other information. The other information comprises the Company Overview, Financial Highlights, Company Milestones, Chairman's Message, Operations and Financial Review, Corporate Governance Report, Corporate Social Responsibility Report and Directors' Statement ("the Reports").

Our opinion on the financial statements does not cover the other information and we do not express any form of assurance conclusion thereon.

In connection with our audit of the financial statements, our responsibility is to read the other information and, in doing so, consider whether the other information is materially inconsistent with the financial statements or our knowledge obtained in the audit, or otherwise appears to be materially misstated. If, based on the work we have performed, we conclude that there is a material misstatement of this other information, we are required to report that fact. We have nothing to report in this regard.

Responsibilities of management and directors for the financial statements

Management is responsible for the preparation of financial statements that give a true and fair view in accordance with the provisions of the Act and FRSs, and for devising and maintaining a system of internal accounting controls sufficient to provide a reasonable assurance that assets are safeguarded against loss from unauthorised use or disposition; and transactions are properly authorised and that they are recorded as necessary to permit the preparation of true and fair financial statements and to maintain accountability of assets.

In preparing the financial statements, management is responsible for assessing the Group's ability to continue as a going concern, disclosing, as applicable, matters related to going concern and using the going concern basis of accounting unless management either intends to liquidate the Group or to cease operations, or has no realistic alternative but to do so.

The directors' responsibilities include overseeing the Group's financial reporting process.

Auditors' responsibilities for the audit of the financial statements

Our objectives are to obtain reasonable assurance about whether the financial statements as a whole are free from material misstatement, whether due to fraud or error, and to issue an auditors' report that includes our opinion. Reasonable assurance is a high level of assurance, but is not a guarantee that an audit conducted in accordance with SSAs will always detect a material misstatement when it exists. Misstatements can arise from fraud or error and are considered material if, individually or in the aggregate, they could reasonably be expected to influence the economic decisions of users taken on the basis of these financial statements.

Members of the Company Kim Heng Offshore & Marine Holdings Limited

As part of an audit in accordance with SSAs, we exercise professional judgement and maintain professional scepticism throughout the audit. We also:

- Identify and assess the risks of material misstatement of the financial statements, whether due to fraud or error, design and perform audit procedures responsive to those risks, and obtain audit evidence that is sufficient and appropriate to provide a basis for our opinion. The risk of not detecting a material misstatement resulting from fraud is higher than for one resulting from error, as fraud may involve collusion, forgery, intentional omissions, misrepresentations, or the override of internal controls.
- Obtain an understanding of internal controls relevant to the audit in order to design audit procedures that are appropriate in the circumstances, but not for the purpose of expressing an opinion on the effectiveness of the Group's internal controls.
- Evaluate the appropriateness of accounting policies used and the reasonableness of accounting estimates and related disclosures made by management.
- Conclude on the appropriateness of management's use of the going concern basis of accounting and, based on the audit evidence obtained, whether a material uncertainty exists related to events or conditions that may cast significant doubt on the Group's ability to continue as a going concern. If we conclude that a material uncertainty exists, we are required to draw attention in our auditors' report to the related disclosures in the financial statements or, if such disclosures are inadequate, to modify our opinion. Our conclusions are based on the audit evidence obtained up to the date of our auditors' report. However, future events or conditions may cause the Group to cease to continue as a going concern.
- Evaluate the overall presentation, structure and content of the financial statements, including the disclosures, and whether the financial statements represent the underlying transactions and events in a manner that achieves fair presentation.
- Obtain sufficient appropriate audit evidence regarding the financial information of the entities or business activities within the Group to express an opinion on the consolidated financial statements. We are responsible for the direction, supervision and performance of the group audit. We remain solely responsible for our audit opinion.

We communicate with the directors regarding, among other matters, the planned scope and timing of the audit and significant audit findings, including any significant deficiencies in internal controls that we identify during our audit.

We also provide the directors with a statement that we have complied with relevant ethical requirements regarding independence, and to communicate with them all relationships and other matters that may reasonably be thought to bear on our independence, and where applicable, related safeguards.

Members of the Company Kim Heng Offshore & Marine Holdings Limited

From the matters communicated with the directors, we determine those matters that were of most significance in the audit of the financial statements of the current period and are therefore the key audit matters. We describe these matters in our auditors' report unless the law or regulations preclude public disclosure about the matter or when, in extremely rare circumstances, we determine that a matter should not be communicated in our report because the adverse consequences of doing so would reasonably be expected to outweigh the public interest benefits of such communication.

# Report on other legal and regulatory requirements

In our opinion, the accounting and other records required by the Act to be kept by the Company and by those subsidiary corporations incorporated in Singapore of which we are the auditors have been properly kept in accordance with the provisions of the Act.

The engagement partner on the audit resulting in this independent auditors' report is Lucas Tran.

### **KPMG LLP**

Public Accountants and Chartered Accountants

### **Singapore**

4 April 2017

# **Statements of Financial Position**

As at 31 December 2016

		Gro	oup	Comp	oany
	Note	2016	2015	2016	2015
		\$'000	\$'000	\$'000	\$'000
Assets					
Property, plant and equipment	4	108,385	84,004	_	2
Club memberships	5	46	46	_	_
Subsidiaries	6	_	_	36,133	36,133
Non-current assets	_	108,431	84,050	36,133	36,135
Inventories	7	630	779	_	_
Trade and other receivables	8	7,830	15,509	30,152	19,407
Cash and cash equivalents	9	20,089	32,804	12,636	25,479
Current assets		28,549	49,092	42,788	44,886
Total assets	=	136,980	133,142	78,921	81,021
Equity					
Share capital	10	74,409	74,409	74,409	74,409
Reserves	11	(11,004)	(32,495)	_	_
Accumulated profits		27,941	47,899	4,249	5,907
Equity attributable to owners of the Company	_	91,346	89,813	78,658	80,316
Liabilities					
Loans and borrowings	12	17,553	16,239	_	_
Deferred tax liabilities	13	10,286	5,889	_	_
Non-current liabilities	_	27,839	22,128	-	_
Loans and borrowings	12	7,474	7,615	_	_
Trade and other payables	14	10,279	13,284	263	455
Current tax payable		42	302	_	250
Current liabilities	_	17,795	21,201	263	705
Total liabilities	_	45,634	43,329	263	705
Total equity and liabilities	_	136,980	133,142	78,921	81,021

# **Consolidated Statement of Profit or Loss and Other Comprehensive Income**

Year ended 31 December 2016

		Gro	oup
	Note	2016 \$'000	2015 \$'000
Revenue	16	31,364	51,757
Cost of sales		(22,961)	(38,207)
Gross profit		8,403	13,550
Other income	17	766	3,060
Distribution expenses		(1,056)	(1,950)
Administrative expenses		(13,622)	(14,647)
Other expenses		(11,448)	(4,225)
Results from operating activities		(16,957)	(4,212)
Finance costs	18	(857)	(510)
Loss before tax	19	(17,814)	(4,722)
Tax expense	20 _	(14)	(212)
Loss for the year	_	(17,828)	(4,934)
Other comprehensive income Items that will not be reclassified subsequently to profit or loss:			
Revaluation surplus of property, plant and equipment		25,863	_
Tax on revaluation surplus	_	(4,397)	_
	-	21,466	_
Items that are or may be reclassified subsequently to profit or loss:			
Translation differences relating to financial statements of foreign operations		25	245
Other comprehensive income for the year, net of tax		25	245
Total other comprehensive income for the year		21,491	245
Total comprehensive income/(loss) for the year	=	3,663	(4,689)
Loss per share			
Basic and diluted loss per share (cents)	21	(2.5)	(0.7)

# Consolidated Statement of Changes in Equity Year ended 31 December 2016

	Note	Share capital \$'000	Merger deficit \$'000	Currency translation reserve \$'000	Revaluation reserve \$'000	Accumulated profits \$'000	Total equity \$'000
Group							
At 1 January 2015		74,409	(32,763)	23	_	56,383	98,052
Total comprehensive income/(loss) for the year							
Loss for the year		-	_	_	_	(4,934)	(4,934)
Other comprehensive income/Total other comprehensive income for the year							
Translation differences relating to financial statements of foreign operations		_	_	245	_	_	245
Total comprehensive income/(loss) for the year	_	_	-	245	-	(4,934)	(4,689)
Transaction with owners, recognised directly in equity Distributions to owners							
Distributions to owners  Dividends	23	_	_	_	_	(3,550)	(3,550)
Total transaction with owners		_	_	_	-	(3,550)	(3,550)
At 31 December 2015		74,409	(32,763)	268	_	47,899	89,813

# **Consolidated Statement of Changes in Equity**Year ended 31 December 2016

	Note	Share capital \$'000	Merger deficit \$'000	Currency translation reserve \$'000	Revaluation reserve \$'000	Accumulated profits \$'000	Total equity \$'000
At 1 January 2016		74,409	(32,763)	268	_	47,899	89,813
Total comprehensive loss for the year							
Loss for the year		_	_	_	_	(17,828)	(17,828)
Other comprehensive income							
Translation differences relating to financial statements of foreign operations		_	_	25	_	_	25
Revaluation surplus of property, plant and equipment		_	_	_	25,863	_	25,863
Tax on revaluation surplus		_	_	_	(4,397)	_	(4,397)
Total other comprehensive income for the year				25	21,466	_	21,491
Total comprehensive income/(loss) for the year		_	_	25	21,466	(17,828)	3,663
Transaction with owners, recognised directly in equity							
<b>Distributions to owners</b> Dividends	23	_	_			(2,130)	(2,130)
Total transaction with owners		_	_	_	_	(2,130)	(2,130)
At 31 December 2016		74,409	(32,763)	293	21,466	27,941	91,346

# **Consolidated Statement of Cash Flows**

Year ended 31 December 2016

		Gro	oup
	Note	2016 \$'000	2015 \$'000
Cash flows from operating activities			
Loss before tax		(17,814)	(4,722)
Adjustments for:			
Depreciation of property, plant and equipment	4	5,013	4,457
Loss/(Gain) on disposal of property, plant and equipment	17	114	(923)
Allowance for impairment loss on plant and equipment		8,258	_
interest income	17	(278)	(347)
nterest expense	18	857	510
	_	(3,850)	(1,025)
Changes in:		,	, , ,
- inventories		149	1,461
- trade and other receivables		7,770	745
- trade and other payables		(1,789)	1,435
Cash generated from operations		2,280	2,616
ncome tax paid		(274)	(481)
Net cash from operating activities	_	2,006	2,135
Deposits pertaining to purchase of property, plant and equipment Purchase of property, plant and equipment Proceeds from disposal of property, plant and equipment Proceeds from disposal of other non-current assets Interest received Net cash used in investing activities	- -	- (5,228) 484 - 278 (4,466)	(795) (14,051) 4,857 45 347 (9,597)
Cash flows from financing activities			
nterest paid		(857)	(510)
Dividends paid		(2,130)	(3,550)
Repayment of finance lease liabilities – net		(3,501)	(2,625)
Repayment of term loans – net		(3,779)	(3,025)
Deposits (pledged)/withdrawn		(3,009)	264
Net cash used in financing activities	-	(13,276)	(9,446)
Net decrease in cash and cash equivalents		(15,736)	(16,908)
Cash and cash equivalents at 1 January		32,106	48,931
Effect of exchange rate fluctuations on cash held		12	83
Cash and cash equivalents at 31 December	9 =	16,382	32,106
Significant non-cash transactions			
Purchase of property, plant and equipment under finance leases and term			
loans	_	7,158	15,138

The accompanying notes form an integral part of these financial statements.

These notes form an integral part of the financial statements.

The financial statements were authorised for issue by the Board of Directors on 4 April 2017.

# 1 Domicile and activities

Kim Heng Offshore & Marine Holdings Limited (the "Company" or "KHOMH"), is a company incorporated in the Republic of Singapore. The address of the Company's registered office is 9 Pandan Crescent, Singapore 128465.

The financial statements of the Group as at and for the year ended 31 December 2016 comprise the Company and its subsidiaries (together referred to as the "Group" and individually as "Group entities").

The principal activity of the Company is that of an investment holding company.

The principal activities of subsidiaries are as follows:

Name of company	Principal activities
Kim Heng Offshore & Marine Pte Ltd ("KHOM")	Investment holding
Kim Heng Marine & Oilfield Pte Ltd ("KHMO")	Chartering, freight, servicing and repair of vessels, provision of services of marine engineers, consultants, sub-contractors and labour supply
Kim Heng Maritime Pte Ltd ("KHM")	Vessel chartering and provision of port operation services
Kim Heng Tubulars Pte Ltd ("KHT")	Trading in drill pipes and related drilling materials, provision of services and rental of marine equipment
Kim Heng Shipbuilding & Engineering Pte Ltd ("KHSE")	Offshore engineering, shipbuilding and fabrication services
Alpine Progress Shipping Pte Ltd ("APS")	Vessel chartering and provision of port operating services
Kim Heng Heavy Equipment Pte Ltd ("KHHE")	Lease, sale, repair and maintenance and after sale services of cranes and industrial equipments
KH Mazu Offshore & Marine Sdn Bhd ("KH Mazu")	Repairing and/or docking of ships and other kinds of vessels, supply chain and crew management, heavy-lift equipment, rental and investment holding

# 2 Basis of preparation

### 2.1 Statement of compliance

The financial statements have been prepared in accordance with the Singapore Financial Reporting Standards ("FRSs").

### 2.2 Basis of measurement

The financial statements have been prepared on the historical cost basis except as otherwise described in the notes below.

### 2.3 Functional and presentational currency

These financial statements are presented in Singapore dollars, which is the Company's functional currency. All financial information presented in Singapore dollars have been rounded to the nearest thousand, unless otherwise stated.

### 2.4 Use of estimates and judgements

The preparation of the financial statements in conformity with FRSs requires management to make judgements, estimates and assumptions that affect the application of accounting policies and the reported amounts of assets, liabilities, income and expenses. Actual results may differ from these estimates.

Estimates and underlying assumptions are reviewed on an ongoing basis. Revisions to accounting estimates are recognised in the period in which the estimates are revised and in any future periods affected.

Information about assumptions and estimation uncertainties that have a significant risk of resulting in a material adjustment within the next financial year are included in the following notes:

- Note 4 carrying values of property, plant and equipment
- Note 8 allowance for doubtful receivables
- Note 20 tax expense

# 2.5 Changes in accounting policies

# Accounting for leasehold land and building

On 31 December 2016, the Group changed its accounting policy on land and buildings from cost model to revaluation model. The resultant changes in fair value has been recognised in other comprehensive income in accordance with FRS16. Comparatives have not been restated. The directors believe that the revaluation model provides more relevant information to the stakeholders about the Group's financial position and financial performance. The change in accounting policy has resulted in an increase in the consolidated equity attributable to owners of the Company as at 31 December 2016 by \$21,466,000. The future annual depreciation is expected to be higher by approximately \$1,265,000.

### 3 Significant accounting policies

The accounting policies set out below have been applied consistently to all periods presented in these financial statements, and have been applied consistently by Group entities, except as explained in note 2.5, which addresses changes in accounting policies.

# 3 Significant accounting policies (Cont'd)

### 3.1 Basis of consolidation

### (i) Business combinations

Business combinations are accounted for using the acquisition method in accordance with FRS 103 *Business Combination* as at the acquisition date, which is the date on which control is transferred to the Group.

The Group measures goodwill at the date of acquisition as:

- the fair value of the consideration transferred; plus
- the recognised amount of any non-controlling interests ("NCI") in the acquiree; plus
- if the business combination is achieved in stages, the fair value of the pre-existing equity interest in the acquiree,

over the net recognised amount (generally fair value) of the identifiable assets acquired and liabilities assumed. Any goodwill that arises is tested annually for impairment.

When the excess is negative, a bargain purchase gain is recognised immediately in profit or loss.

The consideration transferred does not include amounts related to the settlement of pre-existing relationships. Such amounts are generally recognised in profit or loss.

NCI that are present ownership interests and entitle their holders to a proportionate share of the acquiree's net assets in the event of liquidation are measured either at fair value or at the NCI's proportionate share of the recognised amounts of the acquiree's identifiable net assets, at the date of acquisition. The measurement basis taken is elected on a transaction-by-transaction basis. All other NCI are measured at acquisition-date fair value, unless another measurement basis is required by FRSs.

Costs related to the acquisition, other than those associated with the issue of debt or equity securities, that the Group incurs in connection with a business combination are expensed as incurred.

Changes in the Group's interest in a subsidiary that do not result in a loss of control are accounted for as transactions with owners in their capacity as owners and therefore no adjustments are made to goodwill and no gain or loss is recognised in profit or loss. Adjustments to NCI arising from transactions that do not involve the loss of control are based on a proportionate amount of the net assets of the subsidiary.

### (ii) Subsidiaries

Subsidiaries are entities controlled by the Group. The Group controls an entity when it is exposed to, or has rights to, variable returns from its involvement with the entity and has the ability to affect those returns through its power over the entity. The financial statements of subsidiaries are included in the consolidated financial statements from the date that control commences until the date that control ceases.

The accounting policies of subsidiaries have been changed when necessary to align them with the policies adopted by the Group.

# 3 Significant accounting policies (Cont'd)

# 3.1 Basis of consolidation (Cont'd)

# (iii) Acquisitions from entities under common control

Business combinations arising from transfers of interests in entities that are under the control of the shareholder that controls the Group are accounted for as if the acquisition had occurred at the beginning of the earliest comparative year presented or, if later, at the date that common control was established; for this purpose comparatives are restated. The assets and liabilities acquired are recognised at the carrying amounts recognised previously in the Group controlling shareholder's consolidated financial statements. The components of equity of the acquired entities are added to the same components within Group equity and any gain/loss arising is recognised directly in equity.

# (iv) Loss of control

Upon the loss of control, the Group derecognises the assets and liabilities of the subsidiary and the other components of equity related to the subsidiary. Any surplus or deficit arising on the loss of control is recognised in profit or loss. If the Group retains any interest in the previous subsidiary, then such interest is measured at fair value at the date that control is lost. Subsequently, it is accounted for as an equity-accounted investee or as an available-for-sale financial asset depending on the level of influence retained.

# (v) Transactions eliminated on consolidation

Intra-group balances and transactions, and any unrealised income and expenses arising from intragroup transactions, are eliminated in preparing the consolidated financial statements.

# (vi) Subsidiaries in the separate financial statements

Investments in subsidiaries are stated in the Company's statement of financial position at cost less accumulated impairment losses.

# 3.2 Foreign currency

### (i) Foreign currency transactions

Transactions in foreign currencies are translated to the respective functional currencies of Group entities at exchange rates at the dates of the transactions. Monetary assets and liabilities denominated in foreign currencies at the end of the reporting date are retranslated to the functional currency at the exchange rate at that date. The foreign currency gain or loss on monetary items is the difference between amortised cost in the functional currency at the beginning of the year, adjusted for effective interest and payments during the year, and the amortised cost in foreign currency translated at the exchange rate at the end of the year.

Non-monetary assets and liabilities denominated in foreign currencies that are measured at fair value are retranslated to the functional currency at the exchange rate at the date that the fair value was determined. Non-monetary items in a foreign currency that are measured in terms of historical cost are translated using the exchange rate at the date of the transaction. Foreign currency differences arising on retranslation are recognised in profit or loss.

# 3 Significant accounting policies (Cont'd)

# 3.2 Foreign currency (Cont'd)

# (ii) Foreign operations

The assets and liabilities of foreign operations are translated to Singapore dollars at exchange rates at the reporting date. The income and expenses of foreign operations are translated to Singapore dollars at exchange rates at the dates of the transactions.

Foreign currency differences are recognised in other comprehensive income, and presented in the foreign currency translation reserve in equity. When a foreign operation is disposed of such that control is lost, the cumulative amount in the translation reserve related to that foreign operation is reclassified to profit or loss as part of the gain or loss on disposal. When the Group disposes of only part of its interests in a subsidiary that includes a foreign operation while retaining control, the relevant proportion of the cumulative amount is reattributed to non-controlling interests.

# 3.3 Property, plant and equipment

# (i) Recognition and measurement

Items of plant and equipment are measured at cost less accumulated depreciation and accumulated impairment losses except for leasehold land and buildings which are stated at revalued amounts.

Leasehold land and buildings are measured at revalued amounts less accumulated depreciation and accumulated impairment losses. Any gain arising on remeasurement is recognised in profit or loss to the extent that it reverses a previous impairment loss on the specific property, with any remaining gain recognised in other comprehensive income and presented in the revaluation reserve in equity. Any loss is recognised immediately in the profit or loss. When the property is sold, the related amount in the revaluation reserve is transferred to retained earnings.

Cost includes expenditure that is directly attributable to the acquisition of the asset. The cost of self-constructed assets includes:

- the cost of materials and direct labour;
- any other costs directly attributable to bring the asset to a working condition for its intended use;
- when the Group has an obligation to remove the asset or restore the site, an estimate of the cost of dismantling and removing the items and restoring the site on which they are located; and
- capitalised borrowing costs.

Purchased software that is integral to the functionality of the related equipment is capitalised as part of that equipment.

When parts of an item of property, plant and equipment have different useful lives, they are accounted for as separate items (major components) of property, plant and equipment.

The gain or loss on disposal of an item of property, plant and equipment (calculated as the difference between the net proceeds from disposal and the carrying amount of the item) is recognised in profit or loss.

### 3 Significant accounting policies (Cont'd)

### 3.3 Property, plant and equipment (Cont'd)

# (ii) Subsequent costs

The cost of replacing a component of an item of property, plant and equipment is recognised in the carrying amount of the item if it is probable that the future economic benefits embodied within the component will flow to the Group and its cost can be measured reliably. The carrying amount of the replaced component is derecognised. The costs of the day-to-day servicing of property, plant and equipment are recognised in profit or loss as incurred.

### (iii) Depreciation

Depreciation is based on the cost of an asset less its residual value. Significant components of individual assets are assessed and if a component has a useful life that is different from the remainder of that asset, that component is depreciated separately.

Depreciation is recognised as an expense in profit or loss on a straight-line basis over the estimated useful lives of each component of an item of property, plant and equipment, unless it is included in the carrying amount of another asset. Leased assets are depreciated over the shorter of the lease term and their useful lives unless it is reasonably certain that the Group will obtain ownership by the end of the lease term.

Depreciation is recognised from the date that the property, plant and equipment are installed and are ready for use, or in respect of internally constructed assets, from the date that the asset is completed and ready for use. Property, plant and equipment under construction are not depreciated.

The estimated useful lives for the current and comparative years are as follows:

Leasehold land and buildingremaining lease term of 1 - 20 yearsRenovation and improvements5 yearsMachinery and equipment3 - 20 yearsVessels5 - 20 years

Motor vehicles 5 years Furniture, fittings, office equipment and computers 3 - 10 years

Depreciation methods, useful lives and residual values are reviewed at each reporting period, and adjusted if appropriate.

### 3.4 Club memberships

Club memberships are stated at cost less allowance for impairment losses.

### 3.5 Leased assets

Leases in terms of which the Group assumes substantially all the risks and rewards of ownership are classified as finance leases. Upon initial recognition, the leased asset is measured at an amount equal to the lower of its fair value and the present value of the minimum lease payments. Subsequent to initial recognition, the asset is accounted for in accordance with the accounting policy applicable to that asset.

Other leases are operating leases and are not recognised in the Group's statement of financial position.

# 3 Significant accounting policies (Cont'd)

### 3.6 Inventories and work-in-progress

Inventories are measured at the lower of cost and net realisable value. The cost of inventories is based on the first-in first-out principle, and includes expenditure incurred in acquiring the inventories, conversion costs and other costs incurred in bringing them to their existing location and condition.

Net realisable value is the estimated selling price in the ordinary course of business, less the estimated costs of completion and estimated costs necessary to make the sale. Allowance is made for all deteriorated, damaged and slow-moving inventories.

Work-in-progress represents the gross unbilled amount expected to be collected from customers for contract work performed to date on uncompleted shipbuilding, repair and fabrication contracts. Cost includes all expenditure related directly to specific projects incurred in the Group's contract activities based on normal operating capacity.

Work-in-progress is presented as part of inventories in the statement of financial position for all contracts in which costs incurred plus recognised profits exceed progress billings. If progress billings exceed costs incurred plus recognised profits, then the difference is presented as part of trade and other payables in the statement of financial position.

### 3.7 Financial instruments

# (i) Non-derivative financial assets

The Group initially recognises loans and receivables on the date that they are originated. All other financial assets (including assets designated at fair value through profit or loss) are recognised initially on the trade date, which is the date that the Group becomes a party to the contractual provisions of the instrument.

The Group derecognises a financial asset when the contractual rights to the cash flows from the asset expire, or it transfers the rights to receive the contractual cash flows on the financial asset in a transaction in which substantially all the risks and rewards of ownership of the financial asset are transferred, or it neither transfers nor retains substantially all of the risks and rewards of ownership and does not retain control over the transferred asset. Any interest in transferred financial assets that is created or retained by the Group is recognised as a separate asset or liability.

Financial assets and liabilities are offset and the net amount presented in the statement of financial position when, and only when, the Group has a legal right to offset the amounts and intends either to settle on a net basis or to realise the assets and settle the liability simultaneously.

The Group classifies its non-derivative financial assets as loans and receivables.

### Loans and receivables

Loans and receivables are financial assets with fixed or determinable payments that are not quoted in an active market. Such assets are recognised initially at fair value plus any directly attributable transaction costs. Subsequent to initial recognition, loans and receivables are measured at amortised cost using the effective interest method, less any impairment losses.

Loans and receivables comprise trade and other receivables, and cash and cash equivalents.

# 3 Significant accounting policies (Cont'd)

### 3.7 Financial instruments (Cont'd)

# (i) Non-derivative financial assets (Cont'd)

Cash and cash equivalents

Cash and cash equivalents comprise cash balances and short-term deposits with maturities of three months or less from the date of acquisition that are subject to an insignificant risk of changes in their fair value, and are used by the Group in the management of its short-term commitments. For the purpose of the statement of cash flows, pledged deposits are excluded whilst bank overdrafts that are repayable on demand and that form an integral part of the Group's cash management are included in cash and cash equivalents.

### (ii) Non-derivative financial liabilities

All other financial liabilities (including liabilities designated at fair value through profit or loss) are recognised initially on the trade date, which is the date that the Group becomes a party to the contractual provisions of the instrument.

The Group derecognises a financial liability when its contractual obligations are discharged or cancelled or when they expire.

Financial assets and liabilities are offset and the net amount presented in the statement of financial position when, and only when, the Group has a legal right to offset the amounts and intends either to settle on a net basis or to realise the asset and settle the liability simultaneously.

The Group classifies its non-derivative liabilities into the other financial liabilities category. Such financial liabilities are recognised initially at fair value plus any directly attributable transaction costs. Subsequent to initial recognition, these financial liabilities are measured at amortised cost using the effective interest method.

Other financial liabilities comprise loans and borrowings, and trade and other payables.

#### (iii) Share capital

Ordinary shares are classified as equity. Incremental costs directly attributable to the issue of ordinary shares are recognised as a deduction from equity, net of any tax effects.

Dividends on ordinary shares are recognised as a liability in the period in which they are declared.

# (iv) Financial guarantees

Financial guarantee contracts are regarded as insurance contracts under which the Group accepts significant insurance risk from a third party by agreeing to compensate that party on the occurrence of a specified uncertain future event. Provisions are recognised when it is probable that the guarantee will be called upon and an outflow of resources embodying economic benefits will be required to settle the obligations.

# 3 Significant accounting policies (Cont'd)

### 3.8 Impairment

### (i) Non-derivative financial assets

A financial asset not carried at fair value through profit or loss is assessed at the end of each reporting period to determine whether there is objective evidence that it is impaired. A financial asset is impaired if objective evidence indicates that a loss event has occurred after the initial recognition of the asset, and that the loss event has an impact on the estimated future cash flows of that asset that can be estimated reliably.

Objective evidence that financial assets are impaired can include default or delinquency by a debtor, restructuring of an amount due to the Group on terms that the Group would not consider otherwise, or indications that a debtor or issuer will enter bankruptcy, adverse changes in the payment status of borrowers or issuers in the Group.

### Loans and receivables

The Group considers evidence of impairment for loans and receivables at both a specific asset and collective level. All individually significant loans and receivables are assessed for specific impairment. All individually significant loans and receivables found not to be specifically impaired are then collectively assessed for any impairment that has been incurred but not yet identified. Loans and receivables that are not individually significant are collectively assessed for impairment by grouping together loans and receivables with similar risk characteristics.

In assessing collective impairment, the Group uses historical trends of the probability of default, the timing of recoveries and the amount of loss incurred, adjusted for management's judgement as to whether current economic and credit conditions are such that the actual losses are likely to be greater or less than suggested by historical trends.

An impairment loss in respect of a financial asset measured at amortised cost is calculated as the difference between its carrying amount and the present value of the estimated future cash flows, discounted at the asset's original effective interest rate. Losses are recognised in profit or loss and reflected in an allowance account against loans and receivables. Interest on the impaired asset continues to be recognised. When the Group considers that there are no realistic prospects of recovery of the asset, the relevant amounts are written off. If the amount of impairment loss subsequently decreases and the decrease can be related objectively to an event occurring after the impairment was recognised, then the previously recognised impairment loss is reversed through profit or loss.

# (ii) Non-financial assets

The carrying amounts of the Group's non-financial assets are reviewed at each reporting date to determine whether there is any indication of impairment. If any such indication exists, then the asset's recoverable amount is estimated. An impairment loss is recognised if the carrying amount of an asset or its related cash-generating unit ("CGU") exceeds its estimated recoverable amount.

The recoverable amount of an asset or CGU is the greater of its value in use and its fair value less costs to sell. In assessing value in use, the estimated future cash flows are discounted to their present value using a pre-tax discount rate that reflects current market assessments of the time value of money and the risks specific to the asset or CGU. For the purpose of impairment testing, assets that cannot be tested individually are grouped together into the smallest group of assets that generates cash inflows from continuing use that are largely independent of the cash inflows of other assets or CGU.

# 3 Significant accounting policies (Cont'd)

### 3.8 Impairment (Cont'd)

### (ii) Non-financial assets (Cont'd)

The Group's corporate assets do not generate separate cash inflows and are utilised by more than one CGU. Corporate assets are allocated to CGUs on a reasonable and consistent basis and tested for impairment as part of the testing of the CGU to which the corporate asset is allocated.

Impairment losses are recognised in profit or loss. Impairment losses recognised in respect of CGUs are allocated to reduce the carrying amounts of assets in the CGU on a *pro rata* basis.

Impairment losses recognised in prior periods are assessed at each reporting date for any indications that the loss has decreased or no longer exists. An impairment loss is reversed if there has been a change in the estimates used to determine the recoverable amount. An impairment loss is reversed only to the extent that the asset's carrying amount does not exceed the carrying amount that would have been determined, net of depreciation or amortisation, if no impairment loss had been recognised.

### 3.9 Employee benefits

### (i) Defined contribution plans

A defined contribution plan is a post-employment benefit plan under which an entity pays fixed contributions into a separate entity and will have no legal or constructive obligation to pay further amounts. Obligations for contributions to defined contribution plans are recognised as an employee benefit expense in profit or loss in the periods during which related services are rendered by employees.

### (ii) Short-term employee benefits

Short-term employee benefit obligations are measured on an undiscounted basis and are expensed as the related service is provided. A liability is recognised for the amount expected to be paid under short-term cash bonus or profit-sharing plans if the Group has a present legal or constructive obligation to pay this amount as a result of past service provided by the employee, and the obligation can be estimated reliably.

### (iii) Employee leave entitlement

Employee entitlements to annual leave are recognised when they accrue to employees. A provision is made for the estimated liability for leave as a result of services rendered by employees up to the reporting date.

### 3.10 Provision

A provision is recognised if, as a result of past event, the Group has a present legal or a constructive obligation that can be estimated reliably, and it is probable that an outflow of economic benefits will be required to settle the obligation. Provisions are determined by discounting the expected future cash flows at a pre-tax rate that reflects current market assessments of the time value of money and the risks specific to the liability. The unwinding of the discount is recognised as finance cost.

### 3 Significant accounting policies (Cont'd)

# 3.11 Revenue recognition

# (i) Sale of goods

Revenue from the sale of goods in the course of ordinary activities is measured at the fair value of the consideration received or receivable, net of returns, trade discounts and volume rebates. Revenue is recognised when persuasive evidence exists, usually in the form of an executed sales agreement, that the significant risks and rewards of ownership have been transferred to the customer, recovery of the consideration is probable, the associated costs and possible return of goods can be estimated reliably, there is no continuing management involvement with the goods, and the amount of revenue can be measured reliably, then the discount is recognised as a reduction of revenue as the sales are recognised.

The timing of the transfers of risks and rewards varies depending on the individual terms of the contract of sale.

### (ii) Chartering, towage and rental of equipment

Chartering and towage income, and equipment rental income are recognised on an accrual basis over the period for which the vessels are chartered and the period of rental of equipment, respectively.

### (iii) Rendering of services

Revenue from marine offshore support services and freight service income is recognised upon rendering of services.

#### (iv) Contract revenue

Revenue arising from shipbuilding and fabrication contracts is recognised in profit or loss in accordance with the agreed stage of completion which is assessed by reference to survey of work performed and agreement with customers or the proportion of contract costs incurred for work performed to date to the estimated total contract costs, to the extent that it is probable that the contracts will result in revenue that can be measured reliably. Contract revenue includes the initial amount agreed in the contract plus any variations in contract work, claims and incentive payments, to the extent that it is probable that they will result in revenue and can be measured reliably. Contract expenses are recognised as incurred unless they create an asset related to future contract activity.

When the outcome of a contract cannot be estimated reliably, revenue is recognised only to the extent of contract costs incurred that are probable to be recoverable. An expected loss on a contract is recognised immediately in profit or loss.

No revenue is recognised if there are significant uncertainties regarding recovery of the consideration due and associated costs.

### 3 Significant accounting policies (Cont'd)

### 3.12 Finance income and finance costs

Finance income comprises interest income on funds invested. Interest income is recognised as it accrues in profit or loss, using the effective interest method.

Finance costs comprise interest expense on borrowings. Borrowing costs are recognised in profit or loss using the effective interest method.

### 3.13 Lease payments

Payments made under operating leases are recognised in profit or loss on a straight-line basis over the term of the lease. Lease incentives received are recognised as an integral part of the total lease expense over the term of the lease.

Minimum lease payments are apportioned between the finance expense and reduction of the outstanding liability. The finance expense is allocated to each period during the lease term so as to produce a constant periodic rate of interest on the remaining balance of the liability.

Contingent lease payments are accounted for by revising the minimum lease payments over the remaining term of the lease when the lease adjustment is confirmed.

### Determining whether an arrangement contains a lease

At inception of an arrangement, the Group determines whether such an arrangement is or contains a lease. This will be the case if the following two criteria are met:

- the fulfilment of the arrangement is dependent on the use of a specific asset or assets; and
- the arrangement contains a right to use the asset.

At inception or upon reassessment of the arrangement, the Group separates payments and other consideration required by such an arrangement into those for the lease and those for other elements on the basis of their relative fair values. If the Group concludes for a finance lease that it is impracticable to separate the payments reliably, then an asset and a liability are recognised at an amount equal to the fair value of the underlying asset. Subsequently, the liability is reduced as payments are made and an imputed finance charge on the liability is recognised using the Group's incremental borrowing rate.

# 3 Significant accounting policies (Cont'd)

## 3.14 Tax

Tax expense comprises current and deferred tax. Current tax and deferred tax are recognised in profit or loss except to the extent that they relate to a business combination, or items recognised directly in equity or in other comprehensive income.

Current tax is the expected tax payable or receivable on the taxable income or loss for the year, using tax rates enacted or substantively enacted at the reporting date, and any adjustment to tax payable in respect of previous years. The amount of current tax payable or receivable is the best estimate of the tax amount expected to be paid or received that reflects uncertainty related to income taxes, if any.

Deferred tax is recognised in respect of temporary differences between the carrying amounts of assets and liabilities for financial reporting purposes and the amounts used for taxation purposes.

Deferred tax is not recognised for:

- temporary differences on the initial recognition of assets or liabilities in a transaction that is not a business combination and that affects neither accounting nor taxable profit or loss; and
- temporary differences related to investments in subsidiaries to the extent that the Group is able to control the timing of the reversal of the temporary difference and it is probable that they will not reverse in the foreseeable future.

The measurement of deferred taxes reflects the tax consequences that would follow the manner in which the Group expects, at the reporting date, to recover or settle the carrying amount of its assets and liabilities. Deferred tax is measured at the tax rates that are expected to be applied to temporary differences when they reverse, based on the laws that have been enacted or substantively enacted by the reporting date.

Deferred tax assets and liabilities are offset if there is a legally enforceable right to offset current tax liabilities and assets, and they relate to income taxes levied by the same tax authority on the same taxable entity, or on different tax entities, but they intend to settle current tax liabilities and assets on a net basis or their tax assets and liabilities will be realised simultaneously.

A deferred tax asset is recognised for unused tax losses, tax credits and deductible temporary differences, to the extent that it is probable that future taxable profits will be available against which they can be utilised. Deferred tax assets are reviewed at each reporting date and are reduced to the extent that it is no longer probable that the related tax benefit will be realised.

In determining the amount of current and deferred tax, the Group takes into account the impact of uncertain tax positions and whether additional taxes and interest may be due. The Group believes that its accruals for tax liabilities are adequate for all open tax years based on its assessment of many factors, including interpretations of tax law and prior experience. This assessment relies on estimates and assumptions and may involve a series of judgements about future events. New information may become available that causes the Group to change its judgement regarding the adequacy of existing tax liabilities; such changes to tax liabilities will impact tax expense in the period that such a determination is made.

### 3 Significant accounting policies (Cont'd)

### 3.15 Earnings per share

The Group presents basic and diluted earnings per share data for its ordinary shares. Basic earnings per share is calculated by dividing the profit or loss attributable to ordinary shareholders of the Company by the weighted average number of ordinary shares outstanding during the year, adjusted for own shares held. Diluted earnings per share is determined by adjusting the profit or loss attributable to ordinary shareholders and the weighted average number of ordinary shares outstanding, adjusted for own shares held, for the effects of all dilutive potential ordinary shares, which comprise convertible notes and share options granted to employees.

### 3.16 Segment reporting

An operating segment is a component of the Group that engages in business activities from which it may earn revenues and incur expenses, including revenues and expenses that relate to transactions with any of the Group's other components. All operating segments' operating results are reviewed regularly by the Group's CEO (the chief operating decision maker) to make decisions about resources to be allocated to the segment and to assess its performance, and for which discrete financial information is available.

Segment results that are reported to the Group's CEO include items directly attributable to a segment as well as those that can be allocated on a reasonable basis. Unallocated items comprise mainly head office expenses, and tax assets and liabilities.

Segment capital expenditure is the total cost incurred during the year to acquire property, plant and equipment.

# 3 Significant accounting policies (Cont'd)

### 3.17 New standards and interpretations not adopted

A number of new standards, amendments to standards and interpretations are effective for annual periods beginning after 1 January 2016 and earlier application is permitted; however, the Group has not early applied the following new or amended standards in preparing these statements.

#### Applicable to 2018 financial statements

### **New standards**

Summary of the requirements

## Potential impact on the financial statements

# FRS 115 Revenue from Contracts with Customers

FRS 115 establishes a comprehensive framework for determining whether, how much and when revenue is recognised. It also introduces new cost guidance which requires certain costs of obtaining and fulfilling contracts to be recognised as separate assets when specified criteria are met.

When effective, FRS 115 replaces existing revenue recognition guidance, including FRS 18 Revenue, FRS 11 Construction Contracts, INT FRS 113 Customer Loyalty Programmes, INT FRS 115 Agreements for the Construction of Real Estate, INT FRS 118 Transfers of Assets from Customers and INT FRS 31 Revenue – Barter Transactions Involving Advertising Services.

FRS 115 is effective for annual periods beginning on or after 1 January 2018, with early adoption permitted. FRS 115 offers a range of transition options including full retrospective adoption where an entity can choose to apply the standard to its historical transactions and retrospectively adjust each comparative period presented in its 2018 financial statements. When applying the full retrospective method, an entity may also elect to use a series of practical expedients to ease transition.

During 2016, the Group performed an initial assessment of the impact on the Group's financial statements.

The Group completed the review of contracts with its major customers. Overall, the Group does not expect a significant impact on its financial statements for the effect of applying the requirements of FRS 115.

**Transition** – The Group plans to adopt the standard when it becomes effective in 2018 without restating comparative information; and is gathering data to quantify the potential impact arising from the adoption.

### 3 Significant accounting policies (Cont'd)

### 3.17 New standards and interpretations not adopted (Cont'd)

#### **New standards**

Summary of the requirements

#### Potential impact on the financial statements

#### **FRS 109 Financial Instruments**

FRS 109 replaces most of the existing guidance in FRS 39 *Financial Instruments: Recognition and Measurement.* It includes revised guidance on the classification and measurement of financial instruments, a new expected credit loss model for calculating impairment on financial assets, and new general hedge accounting requirements. It also carries forward the guidance on recognition and derecognition of financial instruments from FRS 39.

FRS 109 is effective for annual periods beginning on or after 1 January 2018, with early adoption permitted. Retrospective application is generally required. Restatement of comparative information is not mandatory. If comparative information is not restated, the cumulative effect is recorded in opening equity as at 1 January 2018.

During 2016, the Group performed an initial assessment of the impact on the Group's financial statements.

Overall, the Group does not expect a significant impact on its opening equity except for the effect of applying the impairment requirements of FRS 109 for which the Group expects to record a higher impairment loss allowance.

The Group's initial assessment of the three elements of FRS 109 is as described below.

**Classification and measurement** – The Group does not expect a significant change to the measurement basis arising from adopting the new classification and measurement model under FRS 109.

Loans and receivables that are currently accounted for at amortised cost will continue to be accounted for using amortised cost model under FRS 109.

**Impairment** – The Group plans to apply the simplified approach and record lifetime expected impairment losses on all trade receivables. On adoption of FRS 109, the Group expects an increase in the impairment loss allowance as it does not require collateral in respect of its loans and receivables. The Group is currently refining its impairment loss estimation methodology to quantify the impact, if any, on its financial statements.

**Transition** – The Group plans to adopt the standard when it becomes effective in 2018 without restating comparative information; and is gathering data to quantify the potential impact arising from the adoption.

- 3 Significant accounting policies (Cont'd)
- 3.17 New standards and interpretations not adopted (Cont'd)

### **Convergence with International Financial Reporting Standards (IFRS)**

The Accounting Standards Council (ASC) announced on 29 May 2014 that Singapore-incorporated companies listed on the Singapore Exchange (SGX) will apply a new financial reporting framework identical to the International Financial Reporting Standards (referred to as SG-IFRS in these financial statements) for the financial year ending 31 December 2018 onwards.

The Group has performed a preliminary assessment of the impact of SG-IFRS 1 *First-time adoption of International Financial Reporting Standards* for the transition to the new reporting framework. Based on the Group's preliminary assessment, the Group expects that the impact on adoption of SG-IFRS 15 *Revenue from Contracts with Customers* and SG-IFRS 9 *Financial Instruments* will be similar to adopting FRS 115 and FRS 109 as described in this Note.

Other than the adoption of new and revised standards, the Group does not expect to change its existing accounting policies on adoption of the new framework.

The Group is currently performing a detailed analysis of the available policy choices, transitional optional exemptions and transitional mandatory exceptions under SG-IFRS 1 and the preliminary assessment may be subject to changes arising from the detailed analyses.

- 3 Significant accounting policies (Cont'd)
- 3.17 New standards and interpretations not adopted (Cont'd)

### **Applicable to 2019 financial statements**

#### **New standards**

Summary of the requirements

#### Potential impact on the financial statements

#### FRS 116 Leases

FRS 116 eliminates the lessee's classification of leases as either operating leases or finance leases and introduces a single lessee accounting model. Applying the new model, a lessee is required to recognise right-of-use (ROU) assets and lease liabilities for all leases with a term of more than 12 months, unless the underlying asset is of low value.

FRS 116 substantially carries forward the lessor accounting requirements in FRS 17 *Leases*. Accordingly, a lessor continues to classify its leases as operating leases or finance leases, and to account for these two types of leases using the FRS 17 operating lease and finance lease accounting models respectively. However, FRS 116 requires more extensive disclosures to be provided by a lessor.

When effective, FRS 116 replaces existing lease accounting guidance, including FRS 17, INT FRS 104 Determining whether an Arrangement contains a Lease; INT FRS 15 Operating Leases—Incentives; and INT FRS 27 Evaluating the Substance of Transactions Involving the Legal Form of a Lease.

FRS 116 is effective for annual periods beginning on or after 1 January 2019, with early adoption permitted if FRS 115 is also applied.

The Group has performed a preliminary high-level assessment of the new standard on its existing operating lease arrangements as a lessee (refer to note 24). Based on the preliminary assessment, the Group expects these operating leases to be recognised as ROU assets with corresponding lease liabilities under the new standard. The operating lease commitments on an undiscounted basis amount to approximately 18% of the consolidated total assets and 54% of consolidated total liabilities. Assuming no additional new operating leases in future years until the effective date, the Group expects the amount of ROU asset and lease liability to be lower due to discounting and as the lease terms run down.

The Group plans to adopt the standard when it becomes effective in 2019. The Group will perform a detailed analysis of the standard, including the transition options and practical expedients in 2017.

The Group expects that the impact on adoption of IFRS 16 *Leases* to be similar to adopting SG-FRS 116, after the transition to SG-IFRS in 2018 as described above.

	\$5000 \$7000	Furniture, fittings, office equipment and computers \$\footnote{\$ \$'000}\$  \$\$ \$	\$\frac{\text{Vessels}}{\\$\\$\\$\\$\\$\\$\\$\\$\\$\\$\\$\\$\\$\\$\\$\\$\\$\\$\	Machinery and equipment \$'000  \$'000  49,624 9,575 (2,599)  1 56,601 1,043 (7,216)  50,428 2,340 (1,379) 1 23,220 2,313 (6,633) 1,137 20,037	### State	<b>7</b>
02,200	7 10	100	<b>たけ, I C</b>	OOC, 12	I	00//0
63,206	216	337	31,499	27,366	1	3,788
41,	1	574	17,082	20,037	143	3,882
	1	(11)	1	1	(12)	1
∞`	1	I	7,121	1,137	ı	I
(8)	I	(826)	(616)	(6,633)	(401)	1
5,	1	111	2,120	2,313	1	469
37,(	ı	1,452	8,457	23,220	556	3,413
	1	29	1	<b>—</b>	33	1
(2,8	I	I	(1,434)	(1,379)	ı	ı
4,	1	94	1,945	2,340	ı	78
35,	1	1,329	7,946	22,258	523	3,335
150	1 643	(11)	51 421	- 50.428	(12)	_ 
	(17,924)	1	5,353	1	1	12,571
25,	I	ı	ı	ı	I	25,863
(6)	ı	(885)	(919)	(7,216)	(401)	ı
12,	9,109	136	2,098	1,043	ı	ı
121,	10,458	1,778	44,586	56,601	556	7,123
	1	29	1	_	33	ı
(9)	I	I	(4,148)	(5, 299)	ı	1
29,	10,242	83	9,289	9,575	ı	ı
98,	216	1,666	39,445	49,624	523	7,123
	Assets under construction \$'000	Furniture, fittings, office equipment and computers \$'000	Vessels \$'000	Machinery and equipment \$'000	Renovation and improvements \$'000	

### 4 Property, plant and equipment (Cont'd)

Assets under construction mainly relate to construction of a building at the Group's yard located at 9 Pandan Crescent, Singapore.

The carrying amounts of property, plant and equipment of the Group as at the reporting date include amounts totalling \$16,271,000 in respect of machinery and equipment held under finance leases (2015: \$17,213,000).

As at the reporting date, property, plant and equipment amounting to \$33,860,000 (2015: \$17,678,000) is pledged as collaterals for secured term loans.

On 31 December 2016, the Group remeasured its leasehold land and buildings to fair value and recognised a revaluation gain of \$21,466,000 (net of related tax) in other comprehensive income (2015: \$Nil). The fair values were determined by an independent professional valuer on an open market value basis. The carrying amount of leasehold land and buildings, had the assets been carried under the cost model is \$17,160,000 (2015: \$7,123,000)

	Furniture, fittings, office equipment and computers \$'000
Company	
Cost	
At 1 January 2015, 31 December 2015 and at 31 December 2016	6
Accumulated depreciation	
At 1 January 2015	2
Depreciation charge for the year	2
At 31 December 2015	4
Depreciation charge for the year	2
At 31 December 2016	6
Carrying amounts	
At 1 January 2015	4
At 31 December 2015	2
At 31 December 2016	

### Depreciation and impairment of property, plant and equipment

The cost of property, plant and equipment are depreciated on a straight-line basis over their estimated useful lives. Management estimates the useful lives of these property, plant and equipment to be ranging from 1 year to 20 years. The Group reviews annually the estimated useful lives of property, plant and equipment based on factors that include asset utilisation, internal technical evaluation, technological changes and anticipated use of the assets. It is possible that future results of operations could be materially affected by changes in these estimates brought about by changes in the factors mentioned. A reduction in the estimated useful lives of property, plant and equipment would increase depreciation expense and decrease non-current assets.

### 4 Property, plant and equipment (Cont'd)

#### Impairment loss

In view of the recurring losses in difficult industry conditions and the Group's market capitalisation being lower than its net assets as at 31 December 2016, the Group performed an impairment assessment of its property, plant and equipment. The estimated recoverable amounts are based on valuation reports obtained from independent professional valuers, being the estimated amount for which the property, plant and equipment could be exchanged on the date of the valuation between a willing buyer and a willing seller in an arm's length transaction after proper marketing wherein the parties had each acted knowledgeably, prudently and without compulsion. The recoverable amounts were estimated based on fair value less costs of disposal using external valuations performed by independent professional valuers, having appropriate recognised professional qualifications and experience in the assets being valued. An impairment loss of \$8,258,000 (2015: \$Nil) was recognised in the Group's profit or loss. The recoverable amounts could change significantly as a result of changes in market conditions and the assumptions used in determining the market value.

# 5 Club memberships

	Gro	up	Com	pany
	2016 \$'000	2015 \$'000	2016 \$'000	2015 \$'000
Cost	108	108	_	_
Impairment losses	(62)	(62)	_	_
	46	46	_	_

#### 6 Subsidiaries

	Com	pany
	2016	2015
	\$′000	\$'000
Equity investments at cost	36,133	36,133

Details of the subsidiaries are as follows:

Principal place of business/Country of incorporation	Effective equity h		
	2016	2015	
	%	%	
Republic of Singapore	100	100	
Republic of Singapore	100	100	
Republic of Singapore	100	100	
Republic of Singapore	100	100	
	Republic of Singapore Republic of Singapore Republic of Singapore	business/Country of incorporation  Republic of Singapore 100 Republic of Singapore 100 Republic of Singapore 100 Republic of Singapore 100	

### 6 Subsidiaries (Cont'd)

Name of subsidiary	Principal place of business/Country of incorporation		equity held Company
		2016	2015
		%	%
Kim Heng Shipbuilding & Engineering Pte Ltd*	Republic of Singapore	100	100
Alpine Progress Shipping Pte Ltd*	Republic of Singapore	100	100
Kim Heng Heavy Equipment Pte Ltd*(1)	Republic of Singapore	100	100
KH Mazu Offshore & Marine Sdn Bhd# (2)	Malaysia	50 ^	50 ^

- \* Audited by KPMG LLP, Singapore
- # Audited by a member firm of KPMG International
- ^ Although KHOM holds 50% of the share capital of KH Mazu, the management has determined that KHOM fully controls KH Mazu. The remaining 50% of the share capital is held by a nominee director in trust and beneficial interest of the Group. KHOM will receive all of the returns related to KH Mazu's operations and its net assets and has the current ability to direct KH Mazu's activities that most significantly affect these returns. Accordingly, the Group has consolidated KH Mazu as a wholly owned subsidiary.
- This subsidiary was incorporated on 26 March 2015, and is 100% held through KHMO.
- This wholly owned subsidiary of KHOM was incorporated on 21 August 2015.

#### 7 Inventories

	Group		Com	pany
	2016 \$'000	2015 \$'000	2016 \$'000	2015 \$'000
Finished goods	1,874	1,465	_	_
Allowance for inventory obsolescence	(1,540)	(1,368)	_	_
	334	97	_	_
Vessels under construction	296	682	_	_
	630	779	_	_

Changes in inventories recognised in cost of sales in profit or loss amounted to \$44,000 (2015: \$1,503,000).

### Allowance for inventory obsolescence

A review is performed periodically on inventory to identify excess inventory, obsolescence and declines in net realisable value below cost and an allowance is recorded against the inventory balance for any such declines. These reviews require management to estimate future demand for the Group's products. Possible changes in these estimates could result in revisions to the valuation of inventory. An increase in the Group's allowance for inventory obsolescence would increase the Group's recorded other expenses and decrease current assets.

During the financial year, the Group made allowance for inventory obsolescence of \$140,000 (2015: reversed \$2,000).

### 8 Trade and other receivables

	Gro	oup	Com	pany
	2016	2015	2016	2015
	\$'000	\$'000	\$'000	\$'000
Trade receivables	14,434	20,328	_	_
Allowance for impairment loss	(8,601)	(8,074)	_	
Net receivables	5,833	12,254	_	_
Deposits	414	199	_	_
Accrued revenue	238	444	1,328	_
Dividends receivable	_	_	8,400	8,400
Amounts due from subsidiaries:				
- Trade	_	_	3,452	3,332
- Non-trade	_	_	16,871	7,573
Other receivables	1,069	1,535	13	33
Loans and receivables	7,554	14,432	30,064	19,338
Deposits pertaining to purchase of property,				
plant and equipment	_	795	_	_
Prepayments	276	282	88	69
	7,830	15,509	30,152	19,407

#### Amounts due from subsidiaries

Outstanding balances with subsidiaries are unsecured, interest-free and are repayable on demand. There is no allowance for doubtful debts arising from these outstanding balances.

### Credit and market risks, and impairment losses

The Group's exposure to credit and currency risks, and impairment losses related to trade and other receivables is disclosed in note 15.

#### Allowance for doubtful receivables

The Group maintains an allowance for doubtful debts on the estimated losses resulting from the subsequent inability of the Group's customers to make the required payments, at a level considered adequate to provide for potential uncollectible receivables. The level of this allowance is evaluated by the Group on the basis of factors that affect the collectability of the individual accounts. Management specifically analysed accounts receivables and analysed historical bad debts, customer creditworthiness, current economic trends, changes in customer payment terms, customer defaults on payment terms, legal proceedings and other available information when evaluating the adequacy of allowance for doubtful debts. The amount and timing of recorded expenses for any period would differ if the Group made different judgement or utilised different estimates. An increase in the Group's allowance for doubtful debts would increase the Group's recorded other expenses and decrease current assets.

### 9 Cash and cash equivalents

	Group		Company	
	2016	2015	2016	2015
	\$′000	\$'000	\$'000	\$'000
Cash at bank and in hand	4,338	9,860	592	3,234
Fixed deposits	15,751	22,944	12,044	22,245
Cash and cash equivalents	20,089	32,804	12,636	25,479
Deposits pledged	(3,707)	(698)	_	_
Cash and cash equivalents in the statement of				
cash flows	16,382	32,106	12,636	25,479

The fixed deposit for one of the entities within the Group amounting to \$406,000 is pledged as security deposit for its office premises and warehouse (2015: \$404,000). The remaining fixed deposits amounting to \$3,301,000 are pledged to secure term loans and finance lease liabilities (2015: \$294,000) (see note 12).

The Group's exposure to interest rate and currency risks is disclosed in note 15.

#### 10 Share Capital

	2016 No. of shares '000	2015 No. of shares '000
Issued and fully paid ordinary shares, with no par value:	740,000	740.000
At 1 January and 31 December	710,000	710,000

The holders of ordinary shares are entitled to receive dividends as declared from time to time and are entitled to one vote per share at meetings of the Group. All shares rank equally with regard to the Group's residual assets.

#### Capital management

The Group defines "capital" as its share capital and reserves. The primary objective of the Group's capital management is to ensure that it maintains a sound capital base to support its business and maximise shareholders' value. The Board of Directors monitors the revenue, profit or loss before tax and hence, the return on capital.

The Board of Directors ensures that the Group is adequately capitalised in order to meet its contractual obligations. There were no changes in the Group's approach to capital management during the year.

The Group is not subject to externally imposed capital requirements except for a subsidiary whose loan facilities require the subsidiary to maintain its financial position in excess of specified financial thresholds at all times. The subsidiary complied with these covenants at the reporting date.

#### 11 Reserves

The reserves of the Group comprise the following balances:

	Group		Com	pany
	2016 \$'000	2015 \$'000	2016 \$'000	2015 \$'000
Merger deficit	(32,763)	(32,763)	_	_
Currency translation reserve	293	268	_	_
Revaluation of land and buildings, net of				
related tax	21,466	_	_	
	(11,004)	(32,495)	_	_

### Merger deficit

The merger deficit arises from the difference between the nominal value of the shares issued by the Company and the nominal value of shares of the subsidiaries acquired under the pooling-of-interest method of consolidation as described in Note 3.1(iii).

### Currency translation reserve

The currency translation reserve comprises the foreign exchange differences arising from the translation of financial statements of operations whose functional currencies are different from the presentation currency of the Group.

#### Revaluation reserve

The revaluation reserve relates to the revaluation of land and buildings and its related tax.

## 12 Loans and borrowings

		Group		Com	pany
	Note	2016	2015	2016	2015
		\$'000	\$'000	\$'000	\$'000
Non-current liabilities					
Term loans	12(a)	12,924	9,163	_	_
Finance lease liabilities	12(a), (b)	4,629	7,076	_	
	_	17,553	16,239	_	
<b>Current liabilities</b>					
Term loans	12(a)	4,650	4,461	_	_
Finance lease liabilities	12(a), (b)	2,824	3,154	_	
	_	7,474	7,615		_

- (a) The banking facilities for term loans and finance lease liabilities are secured as follows:
  - Corporate guarantees by the Company amounted to \$31,769,000; and
  - Property, plant and equipment and fixed deposits as disclosed in notes 4 and 9 respectively.

# 12 Loans and borrowings (Cont'd)

(b) At the reporting date, the Group had obligations under finance leases that are payable as follows:

	Principal \$'000	Interest \$'000	Payments \$'000
2016			
Payable within 1 year	2,824	195	3,019
Payable after 1 year but within 5 years	4,532	218	4,750
Payable after 5 years	97	1	98
	7,453	414	7,867
2015			
Payable within 1 year	3,154	242	3,396
Payable after 1 year but within 5 years	6,870	394	7,264
Payable after 5 years	206	24	230
	10,230	660	10,890

# Terms and debt repayment schedule

Terms and conditions of outstanding loans and borrowings are as follows:

	Nominal interest rate	Year of maturity	Face value	Carrying amount
	%	,	\$'000	\$'000
2016				
Term loans				
- Fixed rate	1.80 – 2.25	2018 - 2020	4,431	4,431
- Floating rate	2.93 - 4.25	2017 - 2026	13,143	13,143
Finance lease liabilities	1.35 – 2.99	2017 - 2022	7,867	7,453
			25,441	25,027
2015				
Term loans				
- Fixed rate	1.80 – 5.33	2016 – 2019	3,530	3,530
- Floating rate	2.95 - 4.25	2017 – 2019	10,094	10,094
Finance lease liabilities	1.35 – 2.99	2016 – 2022	10,890	10,230
			24,514	23,854

# 12 Loans and borrowings (Cont'd)

# **Breach of loan covenant**

In 2015, one of the subsidiaries has secured term loans with carrying amounts \$2,511,000. The loans are repayable in tranches over the next 3 years. The loans contain a covenant that the subsidiary must maintain an adjusted net worth of not less than \$35,000,000 at all times. Adjusted net worth has been defined to include the share capital and reserves. The subsidiary's adjusted net worth was \$33,795,000 as at 31 December 2015 which was lower than the stipulated threshold. Management has obtained a waiver from the bank in February 2016. Notwithstanding the waiver, contractual non-current portion of the loans, amounting to \$1,329,000 was re-classified to current liabilities as at 31 December 2015. There was no breach of loan covenants as at 31 December 2016.

### 13 Deferred tax liabilities

Deferred tax assets and liabilities of the Group (prior to offsetting of balances) during the year are as follows:

	At 1 January \$'000	Recognised in other comprehensive income \$'000	Recognised in profit or loss (Note 20) \$'000	At 31 December \$'000
2016				
Deferred tax liabilities				
Property, plant and equipment	6,744	4,397	_	11,141
Deferred tax assets				
Accruals	(78)	_	_	(78)
Receivables	(777)	_	_	(777)
	(855)	_	_	(855)
	5,889	4,397	_	10,286
2015				
Deferred tax liabilities				
Property, plant and equipment	6,698	_	46	6,744
Deferred tax assets				
Accruals	(78)	_	_	(78)
Receivables	(777)	_	_	(777)
	(855)	_	_	(855)
	5,843	_	46	5,889

### 13 Deferred tax liabilities (Cont'd)

Deferred tax liabilities and assets are offset when there is a legally enforceable right to set off current tax assets against current tax liabilities and when the deferred taxes relate to the same tax authority. The amounts determined after appropriate offsetting are included in the statements of financial position as follows:

	Group		Company	
	2016	2015	2016	2015
	\$'000	\$'000	\$'000	\$'000
Deferred tax liabilities	10,286	5,889	_	_

As at the reporting date, no deferred tax assets have been recognised in respect of the following temporary differences:

	Group		Company	
	2016 \$'000	2015 \$'000	2016 \$'000	2015 \$'000
Unutilised tax losses	17,604	7,065	_	_
Deductible temporary differences	1,281	4,919	_	
	18,885	11,984		_

The unutilised tax losses and unabsorbed capital allowances are available for set-off against future taxable profits subject to compliance with the Singapore Income Tax Act Chapter 134. The deductible temporary differences do not expire under current tax legislation. Deferred tax assets have not been recognised in respect of these items because it is not probable that future taxable profit will be available against which the Group can utilise the benefits.

# 14 Trade and other payables

Group		Company	
2016	2015	2016	2015
\$'000	\$'000	\$'000	\$'000
5,565	7,808	95	36
3,459	4,845	168	419
550	_	_	_
590	526	_	_
115	105	_	_
10,279	13,284	263	455
	2016 \$'000 5,565 3,459 550 590 115	2016       2015         \$'000       \$'000         5,565       7,808         3,459       4,845         550       -         590       526         115       105	2016       2015       2016         \$'000       \$'000         5,565       7,808       95         3,459       4,845       168         550       -       -         590       526       -         115       105       -

The Group's exposure to currency and liquidity risks related to trade and other payables is disclosed in note 15.

### 15 Financial risk management

The Group has exposure to the following risks from financial instruments:

- credit risk
- liquidity risk
- market risk

This note presents information about the Group's exposure to each of the above risks, the Group's objectives, policies and processes for measuring and managing risk.

#### Risk management framework

The Group has a system of controls in place to create an acceptable balance between the cost of risks occurring and the cost of managing the risks. Management continually monitors the Group's risk management process to ensure that an appropriate balance between risk and control is achieved.

### Credit risk

Credit risk is the risk of financial loss to the Group if a customer or counterparty to a financial instrument fails to meet its contractual obligations, and arises principally from the Group's receivables.

The Group has a credit policy in place which establishes credit limits for customers and monitors their balances on an ongoing basis. Credit evaluations are performed on all new customers.

At reporting date, the Group has a concentration of credit risk with 7 customers (2015: 8 customers) engaged in the Oil and Gas sector accounting for approximately 44% (2015: 48%) of the total trade receivables.

The carrying amounts of the financial assets in the statement of financial position represent the Group's maximum exposure to credit risk. The maximum exposure to credit risk at the reporting date was:

		Group		Company	
	Note	2016 \$'000	2015 \$'000	2016 \$'000	2015 \$'000
Loans and receivables	8	7,554	14,432	30,064	19,338
Cash and cash equivalents	9	20,089	32,804	12,636	25,479
	=	27,643	47,236	42,700	44,817

# 15 Financial risk management (Cont'd)

The maximum exposure to credit risk for loans and receivables (excluding cash and cash equivalents) at the reporting date (by geographical region) was:

	Group		Company	
	2016	2015	2016	2015
	\$'000	\$'000	\$'000	\$'000
Singapore	1,897	2,454	30,063	19,337
Southeast Asia excluding Singapore	4,262	5,791	1	1
Australasia	271	2,053	_	_
Middle East	16	744	_	_
Europe and others	1,108	3,390	_	_
	7,554	14,432	30,064	19,338

The ageing of loans and receivables that were not impaired at the reporting date was:

	Group		Company	
	2016	2015	2015 2016	
	\$'000	\$'000	\$'000	\$'000
Not past due	3,462	4,213	30,064	19,338
Past due 0 – 30 days	1,533	4,404	_	_
Past due 31 – 120 days	1,512	4,248	_	_
More than 120 days	1,047	1,567	_	
	7,554	14,432	30,064	19,338
	. ,33 !	, 152		

The movements in the allowance for impairment loss in respect of loans and receivables during the year were as follows:

Group		Company	
2016		2015 2016	
\$'000	\$'000	\$'000	\$'000
8,074	5,497	_	_
884	3,104	_	_
(419)	(528)	_	_
62	1	_	_
8,601	8,074	_	_
	2016 \$'000 8,074 884 (419) 62	2016       2015         \$'000       \$'000         8,074       5,497         884       3,104         (419)       (528)         62       1	2016       2015       2016         \$'000       \$'000         8,074       5,497       -         884       3,104       -         (419)       (528)       -         62       1       -

Based on the Group's monitoring of customer credit risk, the Group believes that, apart from the above, no additional impairment allowance is necessary in respect of trade receivables.

### 15 Financial risk management (Cont'd)

### Cash and cash equivalents

The Group and the Company held cash and cash equivalents of \$20,089,000 and \$12,636,000 respectively at 31 December 2016 (2015: \$32,804,000 and \$25,479,000 respectively) – these figures represent their maximum credit exposures on these assets. The cash and cash equivalents are held with reputable banks and financial institutions which are regulated.

## Liquidity risk

Liquidity risk is the risk that the Group will encounter difficulty in meeting the obligations associated with its financial liabilities that are settled by delivering cash or another financial asset. The Group's approach to managing liquidity is to ensure, as far as possible, that it will always have sufficient liquidity to meet its liabilities when due, under both normal and stressed conditions, without incurring unacceptable losses or risking damage to the Group's reputation.

To ensure the continuity of funding, the Group's policy is to use a mix of long-term and short-term financing. Short-term funding is obtained through overdrafts. Long-term funding is primarily used for acquisition of property, plant and equipment. The Group evaluates various alternative financing arrangements to balance its debt leverage.

As at 31 December 2016, included in total assets of the Group at the reporting date are net trade receivables totalling \$5,833,000 (2015: \$12,254,000). The liquidity of the Group is primarily dependent on the timely settlement of trade receivables. The Group monitors current and expected liquidity requirements to ensure that it maintains sufficient working capital and adequate external financing to meet its liquidity requirements in the short and longer term.

The Group monitors its liquidity risk and maintains a level of cash and cash equivalents deemed adequate by management to finance the Group's operations and to mitigate the effects of fluctuations in cash flows.

The following are the contractual maturities of financial liabilities, including estimated interest payments and excluding the impact of netting agreements or breaches of loan covenants:

		Cash flows				
Group	Carrying amount \$'000	Contractual cash flows \$'000	Within 1 year \$'000	Within 1 to 5 years \$'000	More than 5 years \$'000	
2016						
Term loans						
- Fixed rate	4,431	(4,718)	(1,809)	(2,909)	_	
- Floating rate	13,143	(13,559)	(2,786)	(5,296)	(5,477)	
Finance lease liabilities	7,453	(7,867)	(3,019)	(4,750)	(98)	
Trade and other payables	10,279	(10,279)	(10,279)	_	_	
	35,306	(36,423)	(17,893)	(12,955)	(5,575)	

# 15 Financial risk management (Cont'd)

### Liquidity risk (Cont'd)

		Cash flows			
Group	Carrying amount \$'000	Contractual cash flows \$'000	Within 1 year \$'000	Within 1 to 5 years \$'000	More than 5 years \$'000
2015					
Term loans					
- Fixed rate	3,530	(3,741)	(1,288)	(2,453)	_
- Floating rate	10,094	(10,509)	(3,173)	(7,336)	_
Finance lease liabilities	10,230	(10,890)	(3,396)	(7,264)	(230)
Trade and other payables	13,284	(13,284)	(13,284)	_	
	37,138	(38,424)	(21,141)	(17,053)	(230)
Company					
2016					
Trade and other payables	263	(263)	(263)		
2015					
Trade and other payables	455	(455)	(455)	_	_

#### Market risk

Market risk is the risk that changes in market prices, such as foreign exchange rates and interest rates, will affect the Group's profit or loss or the value of its holdings of financial instruments. The objective of market risk management is to manage and control market risk exposures within acceptable parameters, while optimising the return.

The Group is exposed to currency risk and interest rate risk.

### **Currency risk**

The Group is exposed to currency risk on sales and purchases, including inter-company sales, purchases and inter-company balances that are denominated in a currency other than the respective functional currencies of Group entities. The currencies in which these transactions primarily are denominated are the United States dollar and Australian dollar.

# 15 Financial risk management (Cont'd)

### Currency risk (Cont'd)

The Group's and the Company's exposure to foreign currencies is as follows:

	Group		Company	
	2016 \$'000	2015 \$'000	2016 \$'000	2015 \$'000
United States dollar				
Trade and other receivables	8,026	9,740	65	3
Cash and cash equivalents	2,269	3,506	_	_
Trade and other payables	(810)	(867)	(16)	_
	9,485	12,379	49	3
Australian dollar				
Trade and other payables	(26)	(26)		

The Group does not have a formal policy to hedge its financial assets and liabilities denominated in foreign currencies.

#### Sensitivity analysis

A 10% strengthening of the United States dollar and Australian dollar against the functional currencies of the respective entities within the Group at the reporting date would (increase)/decrease the loss before tax by the amounts below. This analysis is based on foreign currency exchange rate variances that the Group considered to be reasonably possible at the end of the reporting period. The analysis assumes that all other variables, in particular interest rates, remain constant. The analysis is performed on the same basis for 2015 and 2016, albeit that the reasonably possible foreign exchange rate variances may have been different.

	Group		Company	
	2016 \$'000	2015 \$'000	2016 \$'000	2015 \$'000
United States dollar	949	1,238	*	*
Australian dollar	(3)	(3)	_	_
	946	1,235	*	*

<sup>\*</sup> Less than \$1.000

A 10% weakening of the United States dollar and Australian dollar against the functional currencies of the respective entities within the Group would have the equal but opposite effect on the loss before tax to the amounts shown above, on the basis that all other variables remain constant.

#### Interest rate risk

The Group is exposed to changes in interest rates primarily due to the Group's loans and borrowings which are subject to variable interest rates. Interest rate risk is managed by the Group on an ongoing basis with the primary objective of limiting the extent to which net interest expense could be affected by an adverse movement in interest rates.

### 15 Financial risk management (Cont'd)

#### Interest rate risk (Cont'd)

At the reporting date, the interest rate profile of the Group's and the Company's interest bearing financial instruments, as reported to the management, was as follows:

	Group		Com	pany
	2016	2015	2016	2015
	\$'000	\$'000	\$'000	\$'000
Fixed rate instruments				
Fixed rate loans	(4,431)	(3,530)	_	_
Finance lease liabilities	(7,453)	(10,230)	_	
	(11,884)	(13,760)	_	_
Variable rate instruments				
Fixed deposits	15,751	22,944	12,044	22,245
Floating rate loans	(13,143)	(10,094)	_	
	2,608	12,850	12,044	22,245

### Fair value sensitivity analysis for fixed rate instruments

The Group does not account for any fixed rate financial assets or liabilities at fair value through profit or loss. Therefore, in respect of the fixed rate instruments, a change in interest rates at the reporting date would not affect profit or loss.

## Cash flow sensitivity analysis for variable rate instruments

A change of 100 basis points in interest rates at the reporting date would have (increased)/decreased loss before tax of the Group and the Company by the amounts shown below. This analysis assumes that all other variables, in particular foreign currency rates, remain constant.

	Group		Company	
	2016	2015	2016	2015
	\$'000	\$'000	\$'000	\$'000
100 bp increase				
Variable rate instruments	(26)	(129)	(120)	(222)
100 bp decrease				
Variable rate instruments	26	129	120	222

#### Estimations of the fair value

The following summarises the significant methods and assumptions used in estimating the fair values of financial assets and liabilities of the Group.

Non-derivative financial liabilities (non-current)

Fair value, which is determined for disclosure purposes, is calculated based on the present value of future principal and interest cash flows, discounted at the market rate of interest at the reporting date. For finance leases and term loans, the market rate of interest is determined by reference to similar lease and loan agreements, respectively.

# 15 Financial risk management (Cont'd)

# Estimations of the fair value (Cont'd)

Non-derivative financial liabilities (non-current) (Cont'd)

The carrying amounts of floating interest non-current loans and borrowings, where interest rates reprice within 1 year from reporting date, are assumed to reflect the corresponding fair values of the financial liabilities, given the short repricing period.

Other financial assets and liabilities

The carrying amounts of financial assets and liabilities with a maturity of less than one year (including trade and other receivables, cash and cash equivalents, loans and borrowings, and trade and other payables) are assumed to approximate their fair values due to the short period to maturity.

Fair values versus carrying amounts

The fair values of the financial assets and liabilities, together with the carrying amounts shown in the statement of financial position, are as follows:

	Loans and receivables \$'000	Other financial liabilities \$'000	Other financial liabilities outside the scope of FRS 39 \$'000	Total carrying amount \$'000	Fair value \$'000
Group					
2016					
Assets					
Loans and receivables	7,554	_	_	7,554	7,554
Cash and cash equivalents	20,089			20,089	20,089
	27,643	_		27,643	27,643
Liabilities					
Loans and borrowings	_	(17,574)	(7,453)	(25,027)	(26,585)
Trade and other payables		(10,279)		(10,279)	(10,279)
		(27,853)	(7,453)	(35,306)	(36,864)
2015					
Assets					
Loans and receivables	14,432	_	_	14,432	14,432
Cash and cash equivalents	32,804	_	_	32,804	32,804
	47,236	_	_	47,236	47,236
Liabilities					
Loans and borrowings	_	(13,624)	(10,230)	(23,854)	(22,828)
Trade and other payables		(13,284)	_	(13,284)	(13,284)
		(26,908)	(10,230)	(37,138)	(36,112)

# 15 Financial risk management (Cont'd)

# **Estimations of the fair value (Cont'd)**

Fair values versus carrying amounts (Cont'd)

Company	Loans and receivables \$'000	Other financial liabilities \$'000	financial liabilities outside the scope of FRS 39 \$'000	Total carrying amount \$'000	Fair value \$'000	
2016						
Assets						
Loans and receivables	30,064	_	_	30,064	30,064	
Cash and cash equivalents	12,636	_	_	12,636	12,636	
	42,700	_	_	42,700	42,700	
Liability						
Trade and other payables		(263)		(263)	(263)	
2015 Assets						
Loans and receivables	19,338	_	_	19,338	19,338	
Cash and cash equivalents	25,479	_	_	25,479	25,479	
	44,817	_	_	44,817	44,817	
Liability						
Trade and other payables		(455)	_	(455)	(455)	_

# Interest rates used in determining fair values

The interest rates used to discount estimated cash flows, where applicable, are as follows:

	Group		
	2016 201		
	%	%	
Term loans	1.80 – 2.25	1.80 – 5.33	
Finance lease liabilities	1.35 – 2.99	1.35 – 2.99	

# 15 Financial risk management (Cont'd)

### Fair value hierarchy

The tables below analyse fair value measurements for financial assets and financial liabilities, by the levels in the fair value hierarchy based on the inputs to valuation techniques. The different levels are defined as follows:

- Level 1: quoted prices (unadjusted) in active markets for identical assets or liabilities that the Group can access at the measurement date.
- Level 2: inputs other than quoted prices included within Level 1 that are observable for the asset or liability, either directly (i.e., as prices) or indirectly (i.e., derived from prices).
- Level 3: unobservable inputs for the asset or liability.

#### Financial liabilities not carried at fair value but for which fair values are disclosed \*

	Level 1 \$'000	Level 2 \$'000	Level 3 \$'000	Total \$'000
Group				
31 December 2016 Loans and borrowings		_	19,111	19,111
31 December 2015 Loans and borrowings	_	-	15,403	15,403

<sup>\*</sup> Excludes financial assets and liabilities whose carrying amounts, measured on the amortised cost basis, approximate their fair values due to their short-term nature and where the effect of discounting is immaterial.

#### 16 Revenue

	Gro	oup
	2016	2015
	\$'000	\$'000
Offshore Rig Services and Supply Chain Management		
- Marine offshore support services income	10,774	16,780
- Chartering and towage income	7,041	9,712
- Freight services income	_	57
- Equipment rental income	8,289	6,111
- Sale of goods	4,775	11,774
Vessel Sales and Newbuild		
- Vessels newbuild	485	7,323
	31 364	51 757

### 17 Other income

	Group		
	2016	2015	
	\$'000	\$'000	
(Loss)/gain on disposal of property, plant and equipment	(114)	923	
Interest income	278	347	
Exchange gain (net)	49	879	
Miscellaneous income	553	911	
	766	3,060	

## 18 Finance costs

	Group		
	2016 \$'000	2015 \$'000	
Interest paid and payable on:			
- Bank overdrafts and term loans	573	296	
- Finance lease liabilities	284	214	
	857	510	

# 19 Loss before tax

The following items have been included in arriving at loss before income tax:

	Group	
	2016	2015
	\$'000	\$'000
On a wating who are a way a read	2 102	2.452
Operating lease expenses	2,102	2,453
Operating lease income	(81)	(519)
Staff costs	10,802	11,699
Contributions to defined contribution plans included in staff costs	1,041	1,304
Impairment loss on trade receivables	884	3,104
Allowance made/(reversed) for inventory obsolescence	140	(2)
Allowance for impairment loss on plant and equipment	8,258	_
Depreciation of property, plant and equipment	5,013	4,457
Audit fees paid/payable to auditors	271	300
Non-audit fees paid/payable to auditors	36	88
Directors' fees	225	265
Exchange gain (net)	(49)	(879)

20

# **Notes to the Financial Statements**

Tax expense				
		Group		
	Note	2016 \$'000	2015 \$'000	
Current tax expense				
Current year		_	_	
Under provision in prior years		14	166	
		14	166	
Deferred tax expense				
Movements in temporary differences	13		46	
Total tax expense	=	14	212	
Reconciliation of effective rate				
Loss before income tax	=	(17,814)	(4,722)	
Fax using the Singapore tax rate of 2016: 17% (2015: 17%)		(3,028)	(803)	
ncome not subject to tax		(91)	(137)	
Non-deductible expenses		272	404	
Utilisation of previously unrecognised deferred tax assets		_	(182)	
Current year tax losses and allowances not recognised as deferred				
tax assets		3,051	588	
Under provision in prior years		14	166	
Others		(204)	176	
		4.4	0.4.0	

#### Income taxes

Significant judgement is involved in determining the Group's provision for income taxes. The Group recognises liabilities for expected tax issues based on estimates of whether additional taxes will be due. Where the final tax outcome of these matters is different from the amounts that were initially recognised, such differences will impact the income tax and deferred tax provisions in the period in which such determination is made.

14

212

### 21 Loss per share

Basic and diluted loss per share are calculated based on the following:

Gro	up
2016	2015
\$'000	\$'000
(17.828)	(4.934)

Loss for the year

The calculation of the basic and diluted loss per share for each of the years ended 31 December 2015 and 2016 is based on the loss for the respective year and the weighted average number of shares of the Company of 710,000,000 (2015: 710,000,000) shares.

There were no dilutive potential ordinary shares in existence for the years ended 31 December 2015 and 2016.

### 22 Operating segments

The Group has two reportable segments, as described below, which are the Group's strategic business units. The strategic business units offer different products and services, and are managed separately because they require different technology and marketing strategies. For each of the strategic business units, the Group's Chief Executive Officer ("CEO") (the chief operating decision maker) review internal management reports on a monthly basis to make strategic decisions. The following summary describes the operations in each of the Group's reportable segments:

- (a) Offshore Rig Services and Supply Chain Management: Includes chartering, freight, servicing and repair of vessels, provision of services of marine engineers, consultants, sub-contractors, labour supply, fabrication services, trading in drill pipes and related drilling materials, provision of services and rental of marine equipment and cranes.
- (b) Vessel Sales and Newbuild: Includes trading of vessels and newbuild.

Information regarding the results of each reportable segment is included below. Performance is measured based on segment profit before tax, as included in the internal management reports that are reviewed by the Group's CEO. Segment profit before tax is used to measure performance as management believes that such information is the most relevant in evaluating the results of certain segments relative to other entities that operate within these industries. Inter-segment pricing is determined on an arm's length basis.

- Allowance for inventory obsolescence

Operating segments (Cont'd)			
	Offshore Rig Services and Supply Chain Management \$'000	Vessel Sales and Newbuild \$'000	Group \$'000
2016			
Total revenue from external customers	30,879	485	31,364
Inter-segment revenue	3,275	_	3,275
Total segment revenue	34,154	485	34,639
Other income	766	_	766
Finance costs	(857)	_	(857)
Segment results	(18,166)	352	(17,814
Tax expense			(14
Loss for the year		=	(17,828
Segment assets	136,980	_	136,980
Segment liabilities	45,634	_	45,634
Capital expenditure	12,386	_	12,386
Significant non-cash expenses:			
- Depreciation of property, plant and equipment	5,013	_	5,013

141

141

3,104

## **Notes to the Financial Statements**

	Offshore Rig Services and Supply Chain Management \$'000	Vessel Sales and Newbuild \$'000	Group \$'000
2016			
- Impairment loss on trade and other receivables	884	_	884
- Impairment loss on plant and equipment	8,258	_	8,258
- Revaluation surplus of property, plant and equipment, net of tax	21,466	-	21,466
2015			
Total revenue from external customers	44,434	7,323	51,757
Inter-segment revenue	4,842	_	4,842
Total segment revenue	49,276	7,323	56,599
Other income	3,060	_	3,060
Finance costs	(510)	_	(510
Segment results	(6,771)	2,049	(4,722
Tax expense			(212
Loss for the year		=	(4,934
Segment assets	133,142	_	133,142
Segment liabilities	43,329	_	43,329
Capital expenditure	29,189	_	29,189
Significant non-cash expenses:			
- Depreciation of property, plant and equipment	4,457	_	4,457
- Reversal of allowance for inventory obsolescence	(2)	_	(2
			2.40

3,104

- Impairment loss on trade and other receivables

## **Notes to the Financial Statements**

### 22 Operating segments (Cont'd)

Reconciliations of reportable segment revenues, profit or loss, assets and liabilities and other material items

	Group	
	2016	2015
	\$'000	\$'000
Revenues		
Total revenue for reportable segments	34,639	56,599
Elimination of inter-segment revenue	(3,275)	(4,842)
Consolidated revenue	31,364	51,757
Other material items		
Other income for reportable segments	1,085	4,632
Adjustments	(319)	(1,572)
Consolidated other income	766	3,060

### **Geographical Information**

The Group's operations are mainly in the region of Southeast Asia, Australasia (comprising mainly Australia, Marshall Islands and Papua New Guinea), Middle East, Europe and North America. In presenting information on geographical segments, segment revenue are based on the delivery order address of customers. Segment assets, based on the geographical location of the assets, are all in Singapore.

	Group	
	2016	2015
	\$'000	\$'000
Revenues		
Australia	2,164	4,079
Indonesia	440	2,087
Malaysia	870	1,125
Papua New Guinea	1,242	7,943
Portugal	149	215
Singapore	18,143	15,951
United Arab Emirates	38	102
United States of America	5,006	9,153
Others	3,312	11,102
	31,364	51,757
	Singapore	Group
	\$'000	\$'000
Non-current assets		
31 December 2016	108,431	108,431
31 December 2015	84,050	84,050

## **Notes to the Financial Statements**

#### 23 Dividends

The Group declared and paid dividends as follows:

	Gro	oup
	2016	2015
	\$'000	\$'000
Final tax exempt one-tier dividend of \$0.005 per ordinary share proposed for financial year ended 31 December 2014 and paid in FY2015  Final tax exempt one-tier dividend of \$0.003 per ordinary share proposed for financial year ended 31 December 2015 and paid in	-	3,550
FY2016	2,130	_
	2,130	3,550

The Board recommended for the shareholders' approval at the Annual General Meeting of the Company an exempt (one-tier) final dividend of \$497,000 (2015: \$2,130,000) for the financial year ended 31 December 2016 representing approximately \$0.0007 (2015: \$0.003) per share. The exempt (one-tier) final dividend has not been provided for in the financial statements.

### 24 Commitments

(a) At reporting date, the Group have commitments for future minimum lease payments under non-cancellable operating leases as follows:

	Gro	Group		pany
	2016 \$'000	2015 \$'000	2016 \$'000	2015 \$'000
Within 1 year After 1 year but within	1,614	2,173	-	-
5 years	5,157	1,217	_	_
After 5 years	17,812	_	_	_
	24,583	3,390	_	_

The Group leases its office premises, warehouses and shipyards under operating leases. The leases run for periods of three to twenty years, with options to renew the leases upon expiry.

- (b) The Group entered into several contracts to purchase property, plant and equipment for \$Nil (2015: \$6,874,000); and
- (c) The Group has commitment towards capital expenditure amounting to \$7,051,000 (2015: \$14,070,000). These commitments are expected to be incurred by 2018.

## **Notes to the Financial Statements**

### 25 Contingent liabilities

There were contingent liabilities in respect of the following:

- (a) Immigration bond given to Ministry of Manpower by three of the subsidiaries within the Group in respect of the employment of foreign workers amounting to \$1,750,000 (2015: \$1,750,000).
- (b) Guarantees given to suppliers, customers, port authorities and immigration authorities by one of the entities within the Group in respect of services rendered amounted to \$878,000 (2015: \$1,169,000).

### 26 Related parties

For the purposes of these financial statements, parties are considered to be related to the Group if the Group has the ability, directly or indirectly, to control the party or exercise significant influence over the party in making financial and operating decisions, or vice versa, or where the Group and the party are subject to common control or common significant influence. Related parties may be individuals or other entities.

### Key management personnel compensation

Key management personnel of the Group are those persons having the authority and responsibility for planning, directing and controlling the activities of the Group. The directors are considered as key management personnel of the Group.

The key management personnel compensation comprises:

	Group	
	2016 \$'000	2015 \$'000
Short term employee benefits	2,746	3,518
Contributions to defined contribution plans	110	102
	2,856	3,620

### Other related party transactions

During the financial year, other than those transactions as disclosed elsewhere in the financial statements, there were no related party transactions.

## **Statistics of Shareholdings**

As at 17 March 2017

#### **SHARE CAPITAL**

Issued and fully paid-up capital : S\$76,133,121.00
Total number of issued shares : 710,000,000
No. of treasury shares : Nil
Class of Shares : Ordinary Shares
Voting Rights : One vote per share

### **DISTRIBUTION OF SHAREHOLDINGS BY SIZE OF SHAREHOLDINGS**

(As recorded in the Register of Members and Depositors Register)

Size of Shareholdings	No. of Shareholders	%	No. of Shares	%
1 - 99	0	0.00	0	0.00
100 - 1,000	21	1.26	14,200	0.00
1,001 – 10,000	404	24.19	2,819,400	0.40
10,001 – 1,000,000	1,212	72.57	106,531,820	15.00
1,000,001 and Above	33	1.98	600,634,580	84.60
TOTAL	1,670	100.00	710,000,000	100.00

### **LIST OF 20 LARGEST REGISTERED SHAREHOLDERS**

(As recorded in the Register of Members and Depositors Register)

No.	Shareholders' Name	No. of Shares	%
1.	KH GROUP HOLDINGS PTE.LTD.	299,200,000	42.14
2.	CREDENCE CAPITAL FUND II (CAYMAN) LIMITED	124,999,600	17.61
3.	RAFFLES NOMINEES (PTE) LTD	36,474,300	5.14
4.	UNITED OVERSEAS BANK NOMINEES PTE LTD	23,818,850	3.35
5.	MAYBANK KIM ENG SECURITIES PTE LTD	19,831,330	2.79
6.	ONEEQUITY SG PRIVATE LIMITED	11,000,000	1.55
7.	DBS NOMINEES PTE LTD	8,622,000	1.21
8.	OCBC SECURITIES PRIVATE LTD	8,554,600	1.20
9.	BNP PARIBAS NOMINEES SINGAPORE PTE LTD	8,323,000	1.17
10.	TEO KOK KHENG	7,857,000	1.11
11.	PEH KWEE CHIM	5,989,800	0.84
12.	CITIBANK NOMINEES SINGAPORE PTE LTD	5,822,100	0.82
13.	THOMAS TAN KENG SIONG	3,875,000	0.55
14.	LIM BONG GUAN	3,181,000	0.45
15.	YEO KHEE SENG BENNY	3,000,000	0.42
16.	UOB KAY HIAN PTE LTD	2,736,000	0.39
17.	NG THOR HUAT MOXHAM	2,610,000	0.37
18.	PHILLIP SECURITIES PTE LTD	2,546,800	0.36
19.	TAN CHENG HIANG ROSALIND MRS ROSALIND LIM	2,500,000	0.35
20.	KOH NUI HOON MRS LIM NUI HOON	2,339,000	0.33
	Total	583,280,380	82.15

# **Statistics of Shareholdings**

As at 17 March 2017

### **SUBSTANTIAL SHAREHOLDERS**

(As recorded in the Register of Substantial Shareholders)

Names of Substantial Shareholders	No. of shares registered in the name of substantial shareholder or nominees	No. of shares in which substantial shareholders are deemed to be interested	Total	Percentage of issued Shares
KH Group Holdings Pte. Ltd.	299,200,000	_	299,200,000	42.14
Tan Keng Siong Thomas	3,875,000	299,200,000(1)	303,075,000	42.69
Ng Chwee Lian Natalie Amanda	_	299,200,000(1)	299,200,000	42.14
Credence Capital Fund II (Cayma	ın)			
Limited	124,999,600	_	124,999,600	17.61
Tan Chow Boon	_	124,999,600(2)	124,999,600	17.61
Seow Kiat Wang	_	124,999,600(2)	124,999,600	17.61
Koh Boon Hwee	-	124,999,600(2)	124,999,600	17.61
Credence Partners Pte. Ltd.	-	124,999,600(2)	124,999,600	17.61

### Notes:

- (1) Mr Tan Keng Siong Thomas and Mdm Ng Chwee Lian Natalie Amanda are deemed to be interested in 299,200,000 Shares which are held by KH Group Holdings Pte. Ltd.
- (2) Credence Capital Fund II (Cayman) Limited is a private equity investment fund managed by Credence Partners Pte. Ltd. on a discretionary basis in accordance with the operating and investment conditions and other terms of the management agreement under which Credence Partners Pte. Ltd. is appointed. The shareholders of Credence Partners Pte. Ltd. are Mr Tan Chow Boon, Mr Koh Boon Hwee and Mr Seow Kiat Wang who each have a shareholding of 33.33%. Mr Tan Chow Boon, Mr Koh Boon Hwee, Mr Seow Kiat Wang and Credence Partners Pte. Ltd. are deemed to be interested in all the shares held by Credence Capital Fund II (Cayman) Limited.

#### PERCENTAGE OF SHAREHOLDING IN PUBLIC'S HANDS

Based on information available to the Company as at 17 March 2017, approximately 39.54% of the shareholdings of the Company is held in the hands of the public. Accordingly, the Company has complied with Rule 723 of the Catalist Rules.

**NOTICE IS HEREBY GIVEN** that the Annual General Meeting of Kim Heng Offshore & Marine Holdings Limited (the "**Company**") will be held at Raffles Country Club, Stamford Room 1, Level 1, 450 Jalan Ahmad Ibrahim, Singapore 639932 on Wednesday, 26 April 2017 at 9:30 a.m. for the following purposes:

#### **ORDINARY BUSINESS**

- 1. To receive and adopt the Audited Financial Statements for the financial year ended 31 December 2016 and the Directors' Statement and the Auditors' Report thereon. (Resolution 1)
- 2. To declare a one-tier tax exempt final dividend of 0.07 Singapore cents per ordinary share in respect of the financial year ended 31 December 2016. (Resolution 2)
- 3. To approve the payment of Directors' fees of S\$225,250 for the financial year ended 31 December 2016. (Resolution 3)
- 4. To re-elect the following Directors retiring pursuant to Article 103 of the Company's Constitution:
  - (a) Mr Tan Keng Siong Thomas

(Resolution 4)

(b) Mr Douglas Owen Chester [See Explanatory Note (i) below]

(Resolution 5)

5. To re-appoint Messrs KPMG LLP as Auditors of the Company and to authorise the Directors to fix their remuneration. (Resolution 6)

### **SPECIAL BUSINESS**

To consider and, if thought fit, to pass the following resolutions as ordinary resolutions, with or without modifications:

### 6. **AUTHORITY TO ALLOT AND ISSUE SHARES**

(Resolution 7)

"That pursuant to Section 161 of the Companies Act, Chapter 50 of Singapore, and Rule 806 of the Listing Manual of the Singapore Exchange Securities Trading Limited ("**SGX-ST**") – Section B: Rules of Catalist ("**Catalist Rules**"), authority be and is hereby given to the Directors of the Company to:-

- (A) (i) issue and allot new shares ("**Shares**") in the capital of the Company whether by way of rights, bonus or otherwise; and/or
  - (ii) make or grant offers, agreements or options (collectively, "Instruments") that might or would require Shares to be issued, including but not limited to the creation and issue of (as well as adjustments to) warrants, debentures or other instruments convertible into Shares, at any time and upon such terms and conditions and for such purposes and to such persons as the Directors may, in their absolute discretion, deem fit; and
- (B) (notwithstanding that this authority may have ceased to be in force) issue Shares in pursuance of any Instrument made or granted by the Directors while this authority was in force,

#### PROVIDED ALWAYS that:

- (1) the aggregate number of Shares to be issued pursuant to this authority (including the Shares to be issued in pursuance of Instruments, made or granted pursuant to this authority), shall not exceed 100% of the total number of issued Shares (excluding treasury shares) in the capital of the Company (as calculated in accordance with sub-paragraph (2) below), and provided further that where shareholders of the Company ("Shareholders") are not given the opportunity to participate in the same on a prorata basis ("non pro-rata basis"), then the Shares to be issued under such circumstances (including the Shares to be issued in pursuance of Instruments, made or granted pursuant to this authority) shall not exceed 50% of the total number of issued Shares (excluding treasury shares) in the capital of the Company (as calculated in accordance with sub-paragraph (2) below);
- (2) (subject to such manner of calculation as may be prescribed by the SGX-ST) for the purpose of determining the aggregate number of Shares that may be issued under sub-paragraph (1) above, the total number of issued Shares (excluding treasury shares) shall be based on the issued Shares (excluding treasury shares) at the time this authority was conferred, after adjusting for:
  - (i) new Shares arising from the conversion or exercise of any convertible securities;
  - (ii) new Shares arising from the exercise of share options or the vesting of share awards which are outstanding or subsisting at the time this authority was conferred; and
  - (iii) any subsequent consolidation or sub-division of the Shares;

and, in relation to an Instrument, the number of Shares shall be taken to be that number as would have been issued had the rights therein been fully exercised or effected on the date of the making or granting of the Instrument;

- (3) in exercising the authority conferred by this Resolution, the Company shall comply with the requirements imposed by the SGX-ST from time to time and the provisions of the Catalist Rules for the time being in force (in each case, unless such compliance has been waived by the SGX-ST), all applicable legal requirements under the Companies Act and otherwise, and the Constitution of the Company for the time being; and
- (4) (unless revoked or varied by the Company in a general meeting) this authority shall continue in force until the conclusion of the next Annual General Meeting of the Company or the date by which the next Annual General Meeting of the Company is required by law and the Catalist Rules to be held, whichever is earlier."

[See Explanatory Note (ii) below]

## 7. AUTHORITY TO ALLOT AND ISSUE SHARES UNDER THE KIM HENG EMPLOYEE SHARE OPTION SCHEME 2013 (Resolution 8)

"That pursuant to Section 161 of the Companies Act, Chapter 50 of Singapore, authority be and is hereby given to the Directors of the Company to grant options in accordance with the provisions of the Kim Heng Employee Share Option Scheme 2013 ("Kim Heng ESOS") and to allot and issue from time to time such number of shares in the capital of the Company ("Shares") as may be required to be issued pursuant to the exercise of the options granted under the Kim Heng ESOS, provided always that the aggregate number of Shares to be allotted and issued pursuant to the Kim Heng ESOS, when aggregated together with the Shares issued and/or issuable in respect of all options granted under the Kim Heng ESOS and all Shares issued and/or issuable in respect of all options or awards granted under any other share schemes or share plans adopted by the Company for the time being, shall not exceed 15% of the total number of issued Shares (excluding treasury shares) of the Company from time to time and that such authority shall, unless revoked or varied by the Company in a general meeting, continue in force until the conclusion of the next Annual General Meeting of the Company or the date by which the next Annual General Meeting of the Company is required by law to be held, whichever is earlier."

[See Explanatory Note (iii) below]

## 8. AUTHORITY TO ALLOT AND ISSUE SHARES UNDER THE KIM HENG PERFORMANCE SHARE PLAN 2013 (Resolution 9)

"That pursuant to Section 161 of the Companies Act, Chapter 50 of Singapore, authority be and is hereby given to the Directors of the Company to grant awards in accordance with the provisions of the Kim Heng Performance Share Plan 2013 ("Kim Heng PSP") and to allot and issue from time to time such number of Shares in the capital of the Company as may be required to be issued pursuant to the vesting of awards granted under the Kim Heng PSP, provided always that the aggregate number of Shares to be allotted and issued pursuant to the Kim Heng PSP, when aggregated together with the Shares issued and/or issuable in respect of all awards granted under the Kim Heng PSP and all Shares issued and/or issuable in respect of all options or awards granted under any other share schemes or share plans adopted by the Company for the time being, shall not exceed 15% of the total number of issued Shares (excluding treasury shares) of the Company from time to time and that such authority shall, unless revoked or varied by the Company in a general meeting, continue in force until the conclusion of the next Annual General Meeting of the Company or the date by which the next Annual General Meeting of the Company is required by law to be held, whichever is earlier."

[See Explanatory Note (iv) below]

### 9. **Proposed Renewal of the Share Buyback Mandate**

(Resolution 10)

That:

- (a) for the purposes of sections 76C and 76E of the Companies Act, Chapter 50 of Singapore (the "Companies Act"), the exercise by the Directors of the Company of all the powers of the Company to purchase or otherwise acquire issued ordinary shares in the capital of the Company not exceeding in aggregate the Prescribed Limit (as hereinafter defined), at such price(s) as may be determined by the Directors of the Company from time to time up to the Maximum Price (as hereinafter defined), whether by way of:
  - (i) market purchases (each an "Market Purchase") on the SGX-ST; and/or

(ii) off-market purchases (each an "Off-Market Purchase") effected otherwise than on the SGX-ST in accordance with any equal access schemes as may be determined or formulated by the Directors of the Company as they may, in their absolute discretion, deem fit, which schemes shall satisfy all the conditions prescribed by the Companies Act,

and otherwise in accordance with all other laws, regulations and rules of the SGX-ST as may for the time being be applicable (the "**Share Buyback Mandate**");

- (b) the Directors of the Company may impose such terms and conditions which are not inconsistent with the Share Buyback Mandate, the listing rules of the SGX-ST and the Companies Act, as they consider fit and in the interests of the Company in connection with or in relation to any equal access scheme(s);
- (c) any Share that is purchased or otherwise acquired by the Company pursuant to the Share Buyback Mandate shall, at the absolute discretion of the Directors of the Company, either be cancelled or held in treasury and dealt with in accordance with the Companies Act;
- (d) unless varied or revoked by the Company in general meeting, the authority conferred on the Directors of the Company pursuant to the Share Buyback Mandate may be exercised by the Directors of the Company at any time and from time to time during the period commencing from the date of the passing of this Resolution and expiring on the earlier of:
  - (i) the date on which the next annual general meeting of the Company ("**AGM**") is held or is required by law to be held;
  - (ii) the date on which the share buybacks are carried out to the full extent mandated; or
  - (iii) the date on which the authority contained in the Share Buyback Mandate is varied or revoked by the Company in general meeting; and
- (e) in this Resolution:

"Prescribed Limit" means the number of issued Shares representing not more than 10% of the total number of issued Shares (ascertained as at the date of the last AGM held before the passing of this Resolution or as at the date of passing of this Resolution, whichever is higher, unless the Company has effected a reduction of the share capital of the Company in accordance with the applicable provisions of the Companies Act, at any time during the Relevant Period, in which event the total number of Shares shall be taken to be the total number of Shares as altered (excluding any treasury shares that may be held by the Company from time to time));

"Relevant Period" means the period commencing from the date on which the last AGM was held and expiring on the date the next AGM is held or is required by law to be held, whichever is the earlier, after the date of passing of this Resolution; and

"Maximum Price" in relation to a Share to be purchased, means an amount (excluding brokerage, commission, stamp duties, applicable goods and services tax, clearance fees and other related expenses) not exceeding:

- (i) in the case of a Market Purchase, 105% of the Average Closing Price; and
- (ii) in the case of an Off-Market Purchase, 120% of the Average Closing Price,

where:

"Average Closing Price" means the average of the closing market prices of a Share over the last five market days on which transactions in the Shares were recorded on the SGX-ST immediately preceding the date of the Market Purchase by the Company or, as the case may be, the date of the making of the offer (as defined hereinafter) pursuant to the Off-Market Purchase, and deemed to be adjusted for any corporate action that occurs after the relevant five day period;

"date of the making of the offer" means the date on which the Company announces its intention to make an offer for an Off-Market Purchase, stating the purchase price (which shall not be more than the Maximum Price for an Off-Market Purchase calculated on the foregoing basis) for each Share and the relevant terms of the equal access scheme for effecting the Off-Market Purchase; and

"market day" means a day on which the SGX-ST is open for trading in securities; and

(f) the Directors of the Company and each of them be and are hereby authorised and empowered to complete and do all such acts and things (including without limitation, to execute all such documents as may be required and to approve any amendments, alterations or modifications to any documents), as they/he/she may consider necessary, desirable or expedient to give effect to the transactions contemplated by this Resolution.

[See Explanatory Note (v)]

10. To transact any other business that may be properly transacted at an Annual General Meeting

By Order of the Board

Tan Wee Sin Company Secretary 11 April 2017 Singapore

### **Explanatory Notes:**

- (i) Mr Douglas Owen Chester will, upon re-election as Director of the Company, remain as Chairman of the Nominating Committee as well as a Member of the Audit & Risk Committee and the Remuneration Committee. The Board considers Mr Douglas Owen Chester to be independent for the purpose of Rule 704(7) of the Catalist Rules. Key information of Mr Douglas Owen Chester can be found on page 13 of the Annual Report 2016. There are no relationships (including family relationship) between Mr Douglas Owen Chester and the other Directors or the Company or its 10% shareholders.
- (ii) Ordinary Resolution 7, if passed, will empower the Directors of the Company from the date of this Meeting until the date of the next Annual General Meeting of the Company, or the date by which the next Annual General Meeting of the Company is required by law to be held or such authority is carried or revoked by the Company in a general meeting, whichever is the earlier, to allot and issue Shares in the Company and/or the Instruments (as defined above). The aggregate number of Shares (including Shares to be made in pursuance of Instruments, made or granted pursuant to this Resolution) which the Directors may allot and issue, shall not exceed 100% of the total number of issued Shares (excluding treasury shares) in the capital of the Company, of which the total number of Shares and convertible securities other than on a pro-rata basis to existing Shareholders, shall not exceed 50% of the total number of issued Shares (excluding treasury shares) in the capital of the Company.
- (iii) Ordinary Resolution 8, if passed, will empower the Directors of the Company to grant options under the Kim Heng ESOS and to allot and issue Shares pursuant to the exercise of such options in accordance with the Kim Heng ESOS.
- (iv) Ordinary Resolution 9, if passed, will empower the Directors of the Company to grant awards under the Kim Heng PSP and to allot and issue Shares pursuant to the vesting of such awards in accordance with the Kim Heng PSP.
- (v) Ordinary Resolutions 10, if passed, will empower the Directors of the Company, effective until the conclusion of the next Annual General Meeting of the Company or the date by which the next Annual General Meeting of the Company is required by law to be held, whichever is the earlier, to repurchase ordinary shares of the Company by way of on-market purchases of up to ten per centum (10%) of the total number of issued shares in the capital of the Company at the Maximum Price as defined in the Appendix to the Company's Letter to Shareholders dated 11 April 2017.

#### Notes:

- (a) A member of the Company entitled to attend and vote at the Annual General Meeting is entitled to appoint not more than two (2) proxies, to attend and vote on his / her behalf, save that no such limit shall be imposed on the number of proxies appointed by members which are nominee companies. A proxy need not be a member of the Company.
- (b) Where a member appoints two (2) proxies, he shall specify the proportion of his shareholding (expressed as a percentage of the whole) to be represented by each proxy. If no such proportion or number is specified, the first named proxy may be treated as representing 100% of the shareholding and any second named proxy as an alternate to the first named.
- (c) A member (who is a **Relevant Intermediary\***) is entitled to appoint more than two proxies to attend and vote at the meeting. He shall specify the proportion of his shares (expressed as a percentage of the whole) to be represented by each proxy.

#### \*Relevant Intermediary is:

- (i) a banking corporation licensed under the Banking Act, Chapter 19 of Singapore or a wholly-owned subsidiary of such a banking corporation, whose business includes the provision of nominee services and who hold shares in that capacity; or
- (ii) a person holding a capital markets services license to provide a custodial services for securities under the Securities and Futures Act, Chapter 289 of Singapore and who holds shares in that capacity; or
- (iii) the Central Provident Fund Board established by the Central Provident Fund Act Chapter 36 of Singapore, in respect of shares purchased on behalf of CPF investors.
- (d) A corporation which is a member may authorise by resolution of its directors or other governing body such person as it thinks fit to act as its representative at the Annual General Meeting in accordance with Section 179 of the Companies Act, Chapter 50 of Singapore.
- (e) The instrument appointing a proxy or proxies must be under the hand of the appointor or of his attorney duly authorised in writing. Where the instrument appointing a proxy or proxies is executed by a corporation, it must be executed under its common seal or signed on its behalf by an officer or attorney duly authorised in writing.
- (f) Where an instrument appointing a proxy is signed on behalf of the appointor by the attorney, the letter or power of attorney or a duly certified copy thereof must (failing previous registration with the Company) be lodged with the instrument of proxy, failing which the instrument may be treated as invalid.
- (g) The instrument appointing a proxy or proxies must be deposited at the registered office of the Company at 9 Pandan Crescent, Singapore 128465, not less than forty-eight (48) hours before the time appointed for holding the Annual General Meeting.
- (h) In the case of joint shareholders, all shareholders must sign the instrument appointing a proxy or proxies.
- (i) Completion and return of this instrument appointing a proxy or proxies shall not preclude a member from attending and voting at the Meeting. Any appointment of a proxy or proxies shall be deemed to be revoked if a member attends the Annual General Meeting in person, and in such event, the Company reserves the right to refuse the admission of any person or persons appointed under the instrument of proxy, to the Annual General Meeting.
- (j) The Company shall be entitled to reject the instrument appointing a proxy or proxies if it is incomplete, improperly completed or illegible or where the true intentions of the appointor are not ascertainable from the instructions of the appointor specified in the instrument appointing a proxy or proxies. In addition, in the case of shares entered in the Depository Register, the Company may reject any instrument appointing a proxy or proxies lodged if such member(s) are not shown to have shares entered against his/her/their name(s) in the Depository Register as at seventy-two (72) hours before the time appointed for holding the Annual General Meeting, as certified by The Central Depository (Pte) Limited to the Company.
- (k) A Depositor shall not be regarded as a member of the Company entitled to attend the Annual General Meeting and to speak and vote thereat unless his/her name appears on the Depository Register seventy-two (72) hours before the time appointed for the Annual General Meeting.

### **Personal Data Privacy:**

By submitting an instrument appointing a proxy(ies) and/or representative(s) to attend, speak and vote at the Annual General Meeting and/or any adjournment thereof, a member of the Company (i) consents to the collection, use and disclosure of the member's personal data by the Company (or its agents or service providers) for the purpose of the processing, administration and analysis of the Company (or its agents or service providers) of proxies and/or representatives appointed for the Annual General Meeting (including any adjournment thereof) and the preparation and compilation of the attendance lists, minutes and other documents relating to the Annual General Meeting (including any adjournment thereof), and in order for the Company (or its agents or service providers) to comply with any applicable laws, listing rules, regulations and/or guidelines (collectively, the "Purposes"), (ii) warrants that where the member discloses the personal data of the member's proxy(ies) and/or representative(s) to the Company (or its agents or service providers), the member has obtained the prior consent of such proxy(ies) and/or representative(s) for the collection, use and disclosure by the Company (or its agents or service providers) of the personal data of such proxy(ies) and/or representative(s) for the Purposes, and (iii) agrees that the member will indemnify the Company in respect of any penalties, liabilities, claims, demands, losses and damages as a result of the member's breach of warranty.

## KIM HENG OFFSHORE & MARINE HOLDINGS LIMITED

Registration Number: 201311482K (Incorporated in the Republic of Singapore)

# **PROXY FORM**

ng *a memb	er/members of Kim Heng Offshore & Marine Holdings Limited (the "Company"), l		
	er/members of Kim Heng Offshore & Marine Holdings Limited (the "Company")		(Addre
lame	entitle thousand the company 7, 1	hereby appoint:	
	NRIC/Passport No.	Proportion of S	hareholding(s) ted by Proxy
		No. of Shares	%
Address			
nd/or			
lame	NRIC/Passport No.	Proportion of S to be presen	hareholding(s) ted by Proxy
		No. of Shares	%
Address			
	ny/our *proxy/proxies to vote for or against the Ordinary Resolutions to be pospecific directions as to voting are given, the *proxy/proxies will vote or above the second		
Resolution No.	Ordinary Resolutions	For#	Against#
	To receive and adopt the Audited Financial Statements for the financial year end 31 December 2016 and the Directors' Statement and the Auditors' Report thereo		
	To declare a one-tier tax exempt final dividend of 0.07 Singapore cents per ordina share in respect of the financial year ended 31 December 2016.	ary	
	To approve the payment of Directors' fees of S\$225,250 for the financial year end 31 December 2016.	ed	
	Re-election of Mr Tan Keng Siong Thomas as a Director of the Company.		
	Re-election of Mr Douglas Owen Chester as a Director of the Company.	-	
	Re-appointment of Messrs KPMG LLP as Auditors of the Company and authority f Directors to fix their remuneration.	for	
7.	Authority to allot and issue shares.		
8.	Authority to allot and issue shares under the Kim Heng Employee Share Option Scheme 2013.	on	
		an	
	Authority to allot and issue shares under the Kim Heng Performance Share Pl. 2013.		
9.	, and the second se		
9.	2013.		
9.	2013. Renewal of Share Purchase Mandate.	es in : No.	of Shares held

Signature(s) of Member(s)/ Common Seal

Delete accordingly.

If you wish to use all your votes "For" or "Against", please indicate with an "X" within the box provided. Otherwise, please indicate number of votes "For" or "Against" for each resolution within the box provided.



#### Notes:-

- 1. A member of the Company entitled to attend and vote at the Annual General Meeting is entitled to appoint not more than two (2) proxies to attend and vote in his / her behalf, save that no such limit shall be imposed on the number of proxies appointed by members which are nominee companies. A proxy need not be a member of the Company.
- 2. Where a member appoints two (2) proxies, he/she shall specify the proportion of his/her shareholding (expressed as a percentage of the whole) to be represented by each proxy. If no such proportion or number is specified, the first named proxy may be treated as representing 100% of the shareholding and any second named proxy as an alternate to the first named.
- 3. A member who is a **Relevant Intermediary**\* is entitled to appoint more than two proxies to attend and vote at the meeting.\\He shall specify the proportion of his shares (expressed as a percentage of the whole) to be represented by each proxy.

#### \*Relevant Intermediary is

- a) a banking corporation licensed under the Banking Act, Chapter 19 of Singapore or a wholly-owned subsidiary of such a banking corporation, whose business includes the provision of nominee services and who hold shares in that capacity; or
- (b) a person holding a capital markets services license to provide a custodial services for securities under the Securities and Futures Act, Chapter 289 of Singapore and who holds shares in that capacity; or
- (c) the Central Provident Fund Board established by the Central Provident Fund Act, Chapter 36 of Singapore, in respect of shares purchased on behalf of CPF investors.
- 4. The instrument appointing a proxy or proxies must be under the hand of the appointor or his/her attorney duly authorised in writing. Where the instrument appointing a proxy or proxies is executed by a corporation, it must be executed either under its common seal or under the hand of an officer or attorney duly authorised in writing. Where the instrument appointing a proxy or proxies is executed by an attorney on behalf of the appointor, the power of attorney or a duly certified copy thereof must be lodged with the instrument of proxy, failing which the instrument may be treated as invalid.
- 5. A corporation which is a member may authorise by resolution of its directors or other governing body such person as it thinks fit to act as its representative at the Annual General Meeting in accordance with Section 179 of the Companies Act, Chapter 50.
- 6. The instrument appointing a proxy or proxies must be deposited at the registered office of the Company at 9 Pandan Crescent, Singapore 128465 not less than forty-eight (48) hours before the time appointed for the Annual General Meeting.
- 7. In the case of joint shareholders, all shareholders must sign the instrument appointing a proxy or proxies.
- 8. Completion and return of this instrument appointing a proxy or proxies shall not preclude a member from attending and voting at the Meeting. Any appointment of a proxy or proxies shall be deemed to be revoked if a member attends the Annual General Meeting in person, and in such event, the Company reserves the right to refuse the admission of any person or persons appointed under the instrument of proxy, to the Annual General Meeting.
- 9. The Company shall be entitled to reject the instrument appointing a proxy or proxies if it is incomplete, improperly completed or illegible or where the true intentions of the appointor are not ascertainable from the instructions of the appointor specified in the instrument appointing a proxy or proxies. In addition, in the case of shares entered in the Depository Register, the Company may reject any instrument appointing a proxy or proxies lodged if such member(s) are not shown to have shares entered against his/her/their name(s) in the Depository Register as at seventy-two (72) hours before the time appointed for holding the Annual General Meeting, as certified by The Central Depository (Pte) Limited to the Company.
- 10. A Depositor shall not be regarded as a member of the Company entitled to attend the Annual General Meeting and to speak and vote thereat unless his/her name appears on the Depository Register seventy-two (72) hours before the time appointed for the Annual General Meeting.

#### Personal Data Privacy:

By submitting an instrument appointing a proxy(ies) and/or representative(s), the members accepts and agrees to the personal data privacy terms set out in the Notice of Annual General Meeting dated 11 April 2017.

Fold along this line

Affix postage stamp here

The Company Secretary **KIM HENG OFFSHORE & MARINE HOLDINGS LIMITED**9 Pandan Crescent

Singapore 128465



Incorporated in the Republic of Singapore on 29 April 2013 Company Registration Number: 201311482K

> 9 Pandan Crescent, Singapore 128465 Tel: (65) 6777 9990 Fax: (65) 6778 9990

Website: www.kimheng.com.sg