CROMWELL EUROPEAN REIT

ACQUISITIONS OF SIX PREDOMINANTLY OFFICE PROPERTIES IN FRANCE AND POLAND

A States

21 June 2019



Disclaimer

NOT FOR PUBLICATION OR DISTRIBUTION, DIRECTLY OR INDIRECTLY, IN OR INTO THE UNITED STATES, EUROPEAN ECONOMIC AREA, CANADA, JAPAN OR AUSTRALIA

This presentation has been prepared by Cromwell EREIT Management Pte. Ltd., as manager of Cromwell European Real Estate Investment Trust's ("CEREIT", and the manager of CEREIT, the "Manager") for information purposes only and should not be used for any other purposes.

This presentation does not constitute or form part of an offer, invitation or solicitation of any offer to purchase or subscribe for any securities of CEREIT in Singapore or any other jurisdiction nor should it or any part of it form the basis of, or be relied upon in connection with, any contract or commitment whatsoever. The value of units in CEREIT ("Units") and the income derived from them may fall as well as rise. The Units are not obligations of, deposits in, or guaranteed by the Manager, Perpetual (Asia) Limited (as trustee of CEREIT) or any of their respective affiliates. The past performance of CEREIT is not necessarily indicative of the future performance of CEREIT.

This presentation may contain forward-looking statements that involve risks and uncertainties. Actual future performance, outcomes and results may differ materially from those expressed in forward-looking statements as a result of a number of risks, uncertainties and assumptions. These forward-looking statements speak only as at the date of this presentation. No assurance can be given that future events will occur, that projections will be achieved, or that assumptions are correct. Representative examples of these factors include (without limitation) general industry and economic conditions, interest rate trends, cost of capital and capital availability, competition from similar developments, shifts in expected levels of property rental income, changes in operating expenses, including employee wages benefits and training, property expenses, governmental and public policy changes and the continued availability of financing in the amounts and the terms necessary to support future business. Prospective investors and unitholders of CEREIT ("Unitholders") are cautioned not to place undue reliance on these forward-looking statements, which are based on the current view of the Manager on future events.

No representation or warranty, express or implied, is made as to, and no reliance should be placed on, the fairness, accuracy, completeness or correctness of, or any errors or omissions in, any information, or opinions contained in this presentation, or the reasonableness of any assumption contained herein or therein . None of the Manager, the trustee of CEREIT or any of their respective advisors (including any underwriter and/or bookrunner engaged by the Manager for purposes of any equity fund raising), representatives or agents, or any of their respective directors, officers, partners, employees, agents, representatives, advisers or legal advisers have independently verified, approved or endorsed the material herein, and none of them shall have any responsibility or liability whatsoever (for negligence of otherwise) for any loss howsoever arising whether directly or indirectly from any use, reliance or distribution of this presentation or its contents or otherwise arising in connection with this presentation. These materials contain a summary only and do not purport to contain all of the information that may be required to evaluate any potential transaction mentioned in this presentation, including the proposed acquisition(s) by CEREIT as described herein, which may or may not proceed. The information set out herein may be subject to updating, completion, revision, verification and amendment and such information may change materially without notice . By attending this presentation, you agree that you will not rely on any representation or warranty implied herein or the information contained herein in any action or decision you may take or make.

An investment in Units is subject to investment risks, including possible loss of the principal amount invested. Further, nothing in this presentation should be construed as constituting legal, business, tax or financial advice.

Unitholders have no right to request that the Manager redeem or purchase their Units while the Units are listed. It is intended that Unitholders may only deal in their Units through trading on Singapore Exchange Securities Trading Limited (the "SGX-ST"). Listing of the Units on the SGX-ST does not guarantee a liquid market for the Units.

The securities of CEREIT have not been and will not be registered under the U.S. Securities Act of 1933, as amended (the "Securities Act") or under the securities laws of any state or other jurisdiction of the United States, and may not be offered or sold within the United States unless registered under the Securities Act, or pursuant to an applicable exemption from registration. There will be no public offering of securities in the United States.

Neither this presentation nor any part thereof may be (a) used or relied upon by any other party or for any other purpose, (b) copied, photocopied, duplicated or otherwise reproduced in any form or by any means, or (c) forwarded, published, redistributed, passed on or otherwise disseminated or quoted, directly or indirectly, to any other person either in your organisation or elsewhere. By attending or viewing this presentation, you agree to be bound by the terms set out above.



Contents

1	Overview of the New Acquisitions
2	Rationale for and Key Benefits of the New Acquisitions
	Appendix

A Details of the New Properties





SECTION 1

Overview of the New Acquisitions

Executive summary

✓ CEREIT has demonstrated its execution capabilities since IPO

- Outperformed IPO forecasts for five consecutive quarters
- 1Q 2019 DPU was 5.1% above IPO projections due to positive leasing momentum and accretive acquisitions
- Portfolio size will increase by 51%, from €1.4bn to €2.0bn, in 18 months since IPO increasing scale and diversification

✓ CEREIT continues to target high quality assets in strategic, "on theme" markets

- Six predominantly office assets valued at €248.1m
- 100% Freehold⁽¹⁾, 98.7% occupancy, 4.8 years WALE
- Entry into the Greater Paris office market a Tier-1 Western European city, with value-add potential from rapid gentrification
- Increased presence in Poland the growth champion of Europe and outsourcing hub for Western Europe

✓ CEREIT continues to deliver DPU-accretive acquisitions

- 6.5% DPU accretion⁽²⁾ (assuming €100m Private Placement) | 2.3% DPU-accretion⁽²⁾ (assuming €150m Placement Upsize)
- Capitalising on continuing low European rate environment to reduce its average cost of debt (<1.4% all-in)

✓ CEREIT continues to demonstrate the sourcing capabilities of its pan-European platform

- Assets are being acquired in three separate off-market transactions
- Net Initial Yield of the New Properties is 7.4%, which is above CEREIT's existing office portfolio
- Purchase price, equating to €2,238/sqm, is below independent valuation and below estimated replacement cost

✓ Equity placement to partly fund the New Acquisitions is expected to increase free float and liquidity, bringing CEREIT closer to global index inclusion



Notes:

(1) Includes the Avatar Office, which is partially a perpetual usufruct leasehold property

(2) The pro forma financial effects for the calendar year 2018 ("CY2018") on the information presented above are strictly for illustrative purposes only, assuming €8.3m of transaction costs. 12-month DPU calculates the DPU for CY2018 using the weighted average number of Units applicable as a result of the new Units being eligible for the distribution for 2H FY2018

New Acquisitions Overview

Notes

Six high-quality predominantly office assets across three separate portfolios Leveraging pan-European on-the-ground presence to execute off-market acquisitions at attractive yields

Greater Paris					
Properties	3				
Net LFA (sqm) ⁽¹⁾	33,786				
Valuation ⁽²⁾ (€m)	78.9				
Purchase price (€m)	78.1				
Net Initial Yield ⁽³⁾ (%)	6.5				
Occupancy ⁽⁴⁾ (%)	95.9				
WALE ⁽⁵⁾ (years)	5.2				

Kraków					
Properties	2				
Net LFA (sqm) (1)	34,295				
Valuation ⁽²⁾⁽⁶⁾ (€m)	80.2				
Purchase price (€m)	80.0				
Net Initial Yield ⁽³⁾ (%)	7.5				
Occupancy ⁽⁴⁾ (%)	100.0				
WALE ⁽⁵⁾ (years)	6.1				

Poznań	
Properties	1
Net LFA (sqm) ⁽¹⁾	42,267
Valuation ⁽²⁾ (€m)	89.0
Purchase price (€m)	88.8
Net Initial Yield ⁽³⁾ (%)	8.0
Occupancy ⁽⁴⁾ (%)	100.0
WALE ⁽⁵⁾ (years)	3.4



Six properties

€246.9m Purchase price

€2,238/sqm Purchase price (Below estimated replacement cost)

7.4% Net Initial Yield⁽³⁾

100% Freehold⁽⁷⁾

98.7% Occupancy⁽⁴⁾

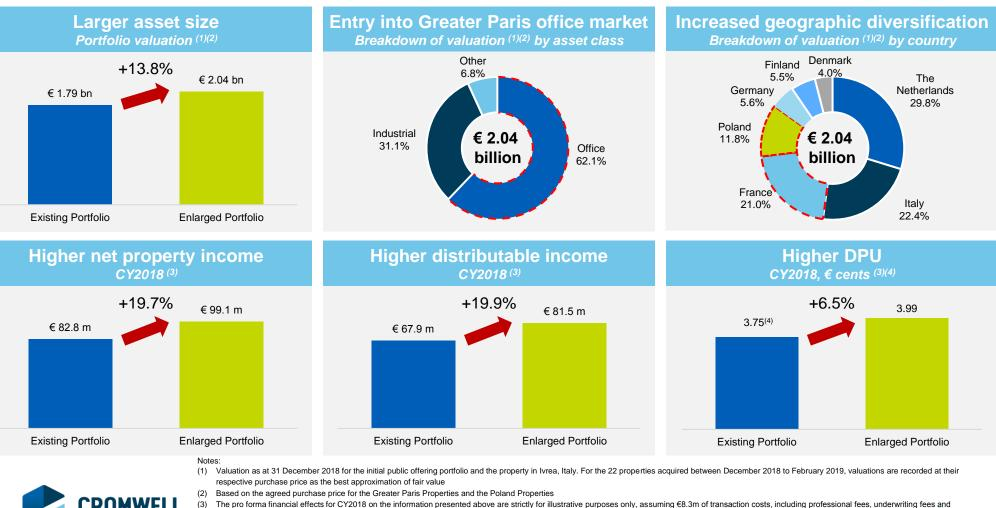
4.8 years WALE⁽⁵⁾



- (1) Net lettable floor area as at 31 May 2019 for Greater Paris Properties, 1 March 2019 for Green Office Asset and Avatar Office, and 23 May 2019 for Business Garden
- (2) Valuation of the Greater Paris Properties as at 30 June 2019 and valuation of the Poland Properties as at 19 June 2019
- (3) Net Initial Yield means the current passing rental income net of non-recoverable property expenses, divided by the property purchase price before transaction costs
- (4) Occupancy rate as at as at 31 May 2019 for Greater Paris properties, 1 March 2019 for Green Office Asset and Avatar Office, and 23 May 2019 for Business Garden
- (5) "WALE" refers to the weighted average lease expiry by headline rent based on the final termination date of the agreement (assuming the tenant does not terminate the lease on any of the permissible break date(s), if applicable) as at 31 March 2019
- (6) Valuation of Green Office Asset is on the basis that the Motorola Solutions Systems leases have been renewed.
- (7) Includes the Avatar Office, which is partially a perpetual usufruct leasehold property

Summary Effects of the New Acquisitions

DPU-accretive acquisitions increase portfolio scale and diversification



(3) The pro forma financial effects for CY2018 on the information presented above are strictly for illustrative purposes only, assuming €8.3m of transaction costs, including professional fees, underwriting fees and acquisition fees, and assuming the acquisition is funded with €100m from the issuance of new Units at a price of € 46.5 cents per Unit and the remaining by debt. If the Placement Upsize is fully exercised and € 150m is raised from the issuance of new Units, the New Acquisitions are expected to yield a 2.3% DPU accretion

(4) 12-month DPU calculates the DPU for CY2018 using the weighted average number of Units applicable as a result of the new Units from the December 2018 rights issue being eligible for the distribution for 2H FY2018

Overview of Acquisition Financing

Optimised acquisition capital structure that targets the most positive outcome for CEREIT stakeholders

Estimated Total Cost of the New Acquisitions⁽¹⁾

(in € million unless otherwise stated)

		isition	

(in € million unless otherwise stated)

	Purchase consideration	Fees, taxes and other expenses ⁽²⁾	Total
Greater Paris Properties	76.4	3.7	80.1
Kraków Properties	78.4	2.5	80.9
Poznań Property	88.8	2.2	91.0
Total	243.6	8.3	251.9

Aggregate Leverage after the Transaction ⁽⁴⁾ (%)	38.9%
Total	251.9
Private Placement	100.0
Consideration Units ⁽³⁾	5.0
Debt	146.9
Acquisition Financing	

Notes:

(1) Assumes base deal of €100 million. Assuming the Placement Upsize is exercised, the Estimated Total Cost of the New Acquisitions is €252.7 million, financed by €97.7 million of debt, and €5.0 million and €150.0 million of equity from the Consideration Units and Private Placement respectively

(2) Includes estimated costs that include acquisition fee payable to the Manager for the New Acquisitions, professional fees, real estate transfer taxes, and other fees and expenses incurred by CEREIT in connection with the New Acquisitions

(3) Refers to Consideration Units made to the vendor of Greater Paris Properties

(4) Aggregate leverage excludes the Poland VAT loan which is a short-term facility. Including the Poland VAT Loan, aggregate leverage is 40.6%. If the Placement Upsize is fully exercised, the aggregate leverage will be 36.6% (excluding the Poland VAT loan) and 38.3% (including the Poland VAT loan)

CEREIT's Enlarged Portfolio Post Acquisitions

		A.			
Properties		103		Finland	
Occupancy Rate (by lettable are	ea)	90.8%		Properties	11
Valuation ⁽¹⁾⁽²⁾ (€)		2,042 million		Lettable Area (sqm) Valuation (€ million)	61,980 113.1
WALE / WALB ⁽³⁾		4.8 years / 4.0 years		% of Portfolio	5.5%
% Freehold ⁽⁴⁾		91.6%		Average Reversionary Yield	7.4%
Average Reversionary Yield ⁽⁵⁾		6.8%		Germany	
Denmark				Properties	11
Properties	13	4		Lettable Area (sqm)	166,738
Lettable Area (sqm)	151,491	7		Valuation (€ million)	113.6
Valuation (€ million)	81.3	2 . Martin		% of Portfolio	5.6%
% of Portfolio	4.0%			Average Reversionary Yield	7.0%
Average Reversionary Yield	7.9%				
The Netherlands				Poland	
Properties	17			Properties	6
Lettable Area (sqm)	260,205	The second second second		Lettable Area (sqm)	110,923
Valuation (€ million)	607.9			Valuation (€ million)	240.7
% of Portfolio	29.8%			% of Portfolio	11.8%
Average Reversionary Yield	5.8%			Average Reversionary Yield	7.9%
Italv		· · · · · · · · · · · · · · · · · · ·		France	
Properties	17			Properties	28
Lettable Area (sqm)	335,977	hiz 7		Lettable Area (sqm)	403,854
Valuation (€ million) 457.1				Valuation (€ million)	427.9
% of Portfolio 22.4%				% of Portfolio	21.0%
Average Reversionary Yield	5.9%			Average Reversionary Yield	8.0%
			and the second se		

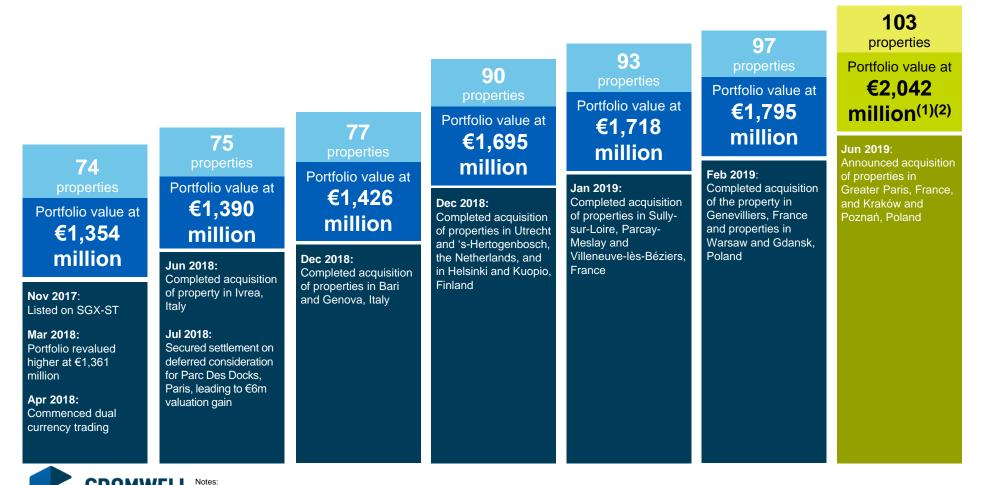
Notes

- (1) Valuation as at 31 December 2018 for the initial public offering portfolio and the property in Ivrea, Italy. For the 22 properties acquired between December 2018 to February 2019, valuations are recorded at their respective purchase price as the best approximation of fair value
- (2) Based on the agreed purchase price for the Greater Paris Properties and the Poland Properties
- (3) WALE as at 31 March 2019 for existing portfolio including New Properties in Poland and France; WALE is defined as weighted average lease expiry by headline rent based on the final termination date of the agreement (assuming the tenant does not terminate the lease on any of the permissible break date(s), if applicable), assuming that the Motorola Solutions Systems leases have been renewed as at the date of completion; WALB is defined as the weighted average lease break by headline rent based on the earlier of the next permissible break date at the tenant's election or the expiry of the lease
- (4) % freehold and continuing / perpetual leasehold / usufruct by value
- (5) A proxy to present cap rate. Reversionary Yield is the net market rental value per annum (net of non-recoverable running costs and ground rent) expressed as a percentage of the net capital value (or in the case of the Existing Properties net market value before purchaser costs). The reversionary yield for the portfolio and sub portfolios is the average Reversionary Yield weighted by the valuation

CEREIT's Track Record Since IPO

51% growth in portfolio size in 18 months since IPO

1Q 2019 DPU +5.2% above IPO Projection, due to strong underlying performance and accretive acquisitions



Valuation as at 31 December 2018 for the initial public offering portfolio and the property in Ivrea, Italy. For the 22 properties acquired between December 2018 to February 2019, valuations are recorded at their 10 respective purchase price as the best approximation of fair value

Based on the agreed purchase price for the Greater Paris Properties and the Poland Properties



SECTION 2

Rationale for and Key Benefits of the New Acquisitions

Rationale for and Key Benefits of the New Acquisitions





1. Consistent with the Manager's Investment Strategy

New Acquisitions are well-aligned with investment strategy and key objectives

DPU-accretive from attractive Net Initial Yields and low borrowing costs

Entry into Greater Paris office market – a Tier-1 Western European capital city

High quality freehold office and logistics assets

Further diversification of tenant base

98.7%⁽¹⁾ occupied by quality tenants with a long WALE of 4.8 years⁽²⁾⁽³⁾

Resilient income with most leases indexed to inflation indices

Purchase price below independent valuation and below replacement cost

Objectives

- Deliver regular and stable distributions
- Long-term DPU growth
- Long-term NAV growth
- Maintain an appropriate capital structure



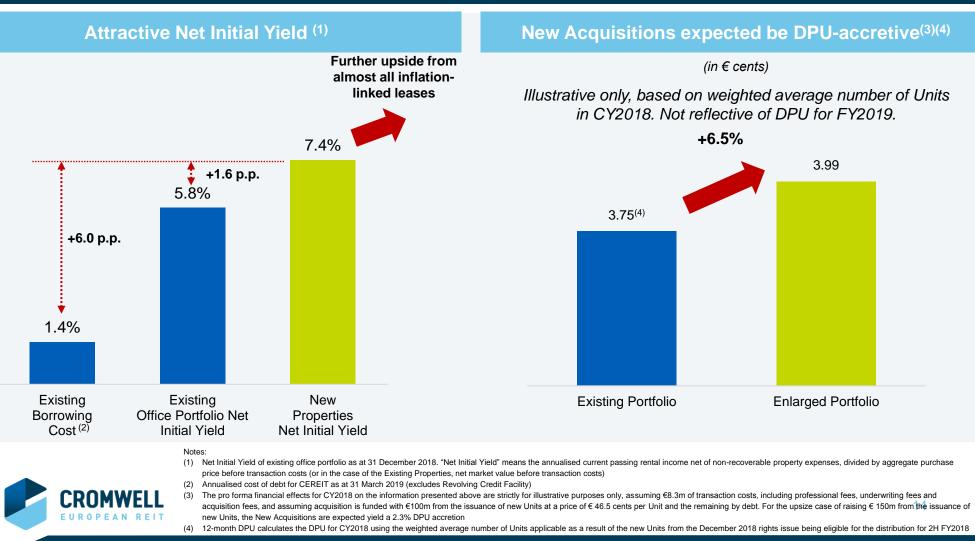
1) Occupancy rate as at as at 31 May 2019 for Greater Paris properties, 1 March 2019 for Green Office Asset and Avatar Office, and 23 May 2019 for Business Garden

(2) "WALE" refers to the weighted average lease expiry by headline rent based on the final termination date of the agreement (assuming the tenant does not terminate the lease on any of the permissible break date(s), if applicable) as at 31 March 2019

(3) Assuming that the Motorola Solutions Systems leases have been renewed as at the date of completion

2. DPU-accretive Acquisitions at Attractive Yields

New properties' yields compare favorably to existing portfolio yields CEREIT continues to capitalise on low interest rate environment to deliver attractive DPU yield



3. Entry into Greater Paris Office Market, a Tier-1 Capital City

France – Consistent economic growth with outlook expected to improve further in 2020

France and Paris overview

- France has the sixth largest economy in the world and second largest economy in Europe (in terms of nominal GDP)
 - Nominal GDP (current prices) of US\$2.8trn in 2018
 - Domestic demand likely to be a key element of growth in 2019, driven by private consumption

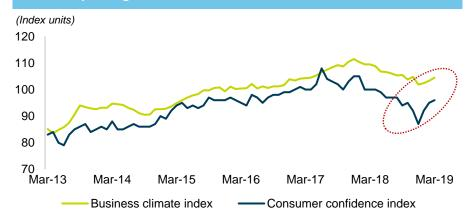
Greater Paris has the largest and one of the most attractive commercial real estate markets in Europe

- Accounts for 30.3% of France's GDP and 4.5% of the EU28's GDP, ahead of Greater London
- Ranked #1 in Europe and #3 worldwide in terms of number of Fortune 500 headquarters, with almost half the office occupancy cost compared to London
- Has a young, dynamic population 55% under 40 years old
- Grand Paris Project, the largest urban and transport development project in Europe, is helping to boost investment
- Paris real estate market performed well in end 2018, with the momentum carried forward into 2019 so far
- Take-up supported by strong job creation, lower vacancy and upward pressure on rents for high quality assets

Improving outlook amidst resilient macroeconomic conditions

Key economic indicators	2018A	2019E	2020 Outlook (vs 2019)
GDP Growth	1.5%	1.5%	
Industrial Production Index	0.7%	1.4%	
Consumer Prices, average	1.9%	1.3%	
Population (millions)	67.36	67.60	-
Population Growth Rate	0.34%	0.35%	-
Unemployment Rate	8.7%	8.4%	*

Improving business climate and consumer confidence





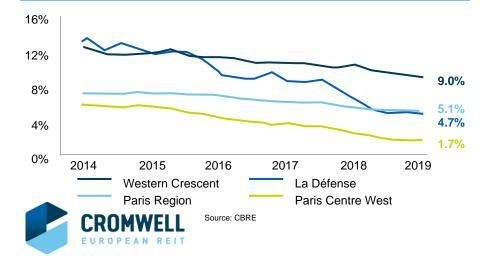
3. Entry into Greater Paris Office Market, a Tier-1 Capital City

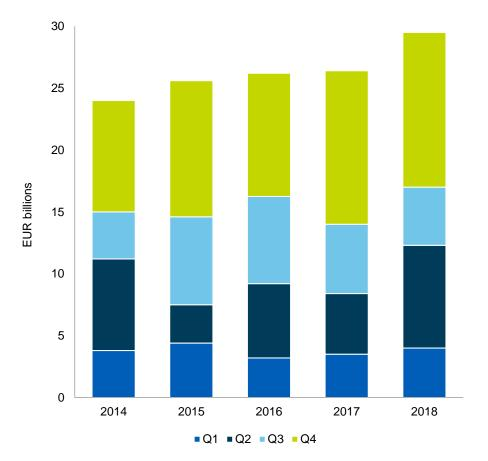
Greater Paris office market – One of the deepest and most liquid investment markets in Europe

4 3 2 1 0 2014
2015
2016
2017
2018
2019

New supply has declined 25% over the past five years...

...Leading to declining vacancies and positive leasing momentum





Strong fundamentals encouraging continued investment

4. Increased Presence in Attractive Polish Office Market

Poland – Europe's key growth engine and home to a vibrant regional real estate market

Poland overview

Sixth largest economy in Europe (in terms of nominal GDP)

- Nominal GDP (current prices) of US\$586bn in 2018
- One of the high-income economies in Europe (as defined by World Bank)

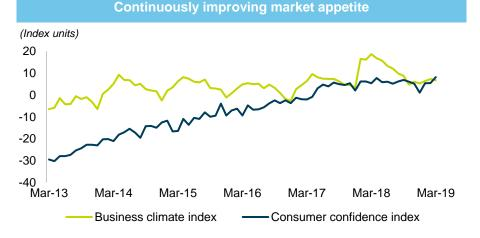
V Poland has become a key European growth engine

- GDP grew at 5.1% in 2018 (well above 2.5% for the Eurozone), making Poland one of the fastest-growing economies in Europe
- 1Q 2019 growth surprised on the upside, leading Oxford Economics to increase their full year growth forecast to 4.3%
- 27 years of uninterrupted economic growth, and only EU member not to fall into recession during the Global Financial Crisis
- Availability of highly educated, lower cost labour makes Poland an attractive outsourcing destination and hinterland for Western Europe (particularly Germany)

Attractive real estate investment market

- Attractive yield spreads vs. Germany and vs. borrowing costs (CEREIT's borrowing costs for Poland are the same as France)
- Take-up hit a new high in 2018 with 825,000 sqm transacted, with a corresponding fall in vacancy to 8.7%

6% 4% 2% 0% -2% -4% -6% 2008 2009 2010 2011 2012 2013 2014 2015 2016 2017 2018 -Poland real GDP growth EU real GDP growth





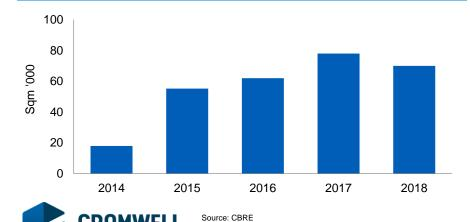
Strong historical macroeconomic growth and evolution

4. Increased Presence in Attractive Polish Office Market

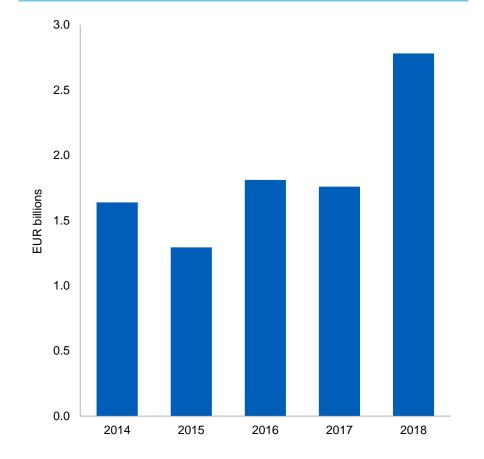
Kraków and Poznań office markets – Supported by strong GDP growth and outsourcing demand



Increasing office take-up in Poznań (fifth largest city in Poland)




Strong fundamentals encouraging rising investment



V

Neighbouring Paryseine and Lénine properties located in an established office district in Greater Paris





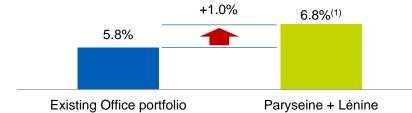
- Increased exposure to Greater Paris, a core Western European market
- Located in the established lvry-sur-Seine office district close to transport nodes
 - Home to several large companies' headquarters (e.g. Fnac, Stanley Security)
 - Rental rates relatively affordable compared to central Paris, despite easy accesibility (Paris Ring Road only 1.6km away; tram station in front of the property opening in 2020, linked directly to RER station)
 - Grand Paris Express metro network scheduled to complete by 2030

High quality assets with strong tenant mix

- 43% of logistics NLA is a modern three-level warehouse providing significant rental growth potential especially given proximity to the city centre
- Abundant parking a key selling point in Paris, which generally lacks such facilities
- Interforum (a subsidiary of the second largest publishing group in France), occupies over 50% of NLA and has been a tenant since 1991

Redevelopment potential on the two hectare site in a rapidly gentrifying neighbourhood


Attractive Net Initial Yield



Note:

(1) A rental guarantee is in place for the Paryseine Asset, on 1,900 sq m covering rent and service charges for the amount of €170 per sq m per annum is in line with the estimated rental value ("ERV"). The full amount has been agreed as a price deduction and therefore is for the benefit of the purchaser if the space is let before the rental guarantee expires.

Cap Mermoz property located 17 minutes by train to the Paris CBD



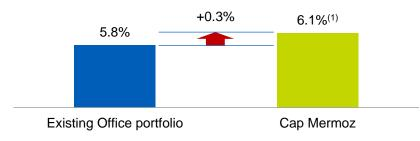
Increased exposure to Greater Paris, a core Western European market

- Rental rates relatively affordable compared to central Paris and La Défense, despite easy accesibility to the centre
- 200m from RER A train station linking:
 - La Défense (major business district) in 12 min
- Charles de Gaulle Etoile (Paris CBD) in 17 min
- Paris St Lazare train station in 17 min
- Convenient access to Orly International Airport (45km) and Charles de Gaulle International Airport (47km)

High quality tenants

 Currently let to 10 tenants, including Trelleborg (>100-year old global engineering company), Regus, Accenture

Attractive Net Initial Yield



Note:

(1) A rental guarantee is in place on 3,239 sq m, covering rent and service charges for the amount of €210 per sq m per annum, which is in line with the ERV. The full amount has been agreed and the residual balance will remain for the benefit of CEREIT.

Avatar and Green Office properties located in Kraków, the second largest city in Poland





Kraków is the largest office market outside of Warsaw

- Low unemployment rate of 4.5%, with a population of 3.4 million within the greater regional area
- Kraków is a top regional business services centre and technological centre
- Home to international companies including State Street, HSBC, IBM, Hitachi, Motorola, Nokia, Heineken, UBS and Shell, as well as over 200 startups

Modern, well-maintained, and well-located assets

- Avatar Office is located close to the city centre, with good access to Kraków Airport
 - Key offices in the area include Raiffeisen, IBM, and Deloitte
- Green Office is located in Special Economic Zone: Krakowski Park Technologiczny
 - Companies within the Special Economic Zone may benefit from tax relief
 - O Close to Kraków motorway ring road (4km) with access to Kraków Airport

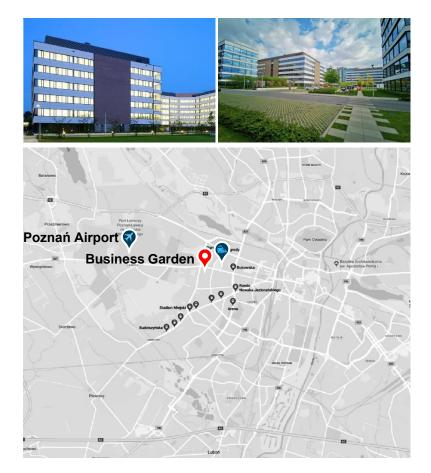
High quality tenants

- Avatar Office is wholly let to BGZ BNP Paribas
- Green Office key tenants include Motorola and UBS Kraków

Attractive Net Initial Yield



Business Garden property located in Poznań, the fifth largest city in Poland



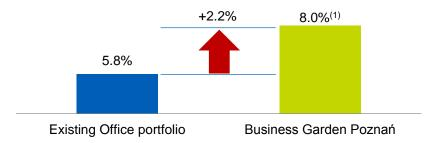
Poznań is the fifth largest regional office market in Poland

- Very low unemployment rate of 3.0%, with a population of 3.5 million within the greater regional area
- Popular destination for service centres of international companies like Carlsberg Group, Carl Zeiss, GSK, IKEA, etc
- Located within a large academic cluster with over 110,000 students and 24 universities
 - Perfectly positioned between the city centre (3km) and international airport (3km)
 - Close to King Cross Marcelin (10 mins), a large shopping centre, and INEA football stadium
 - Well connected to public transport such as tram, bus and trains

High quality tenants

Key tenants include Santander Group, MAN Group, GSK, CapGemini SE

Attractive Net Initial Yield

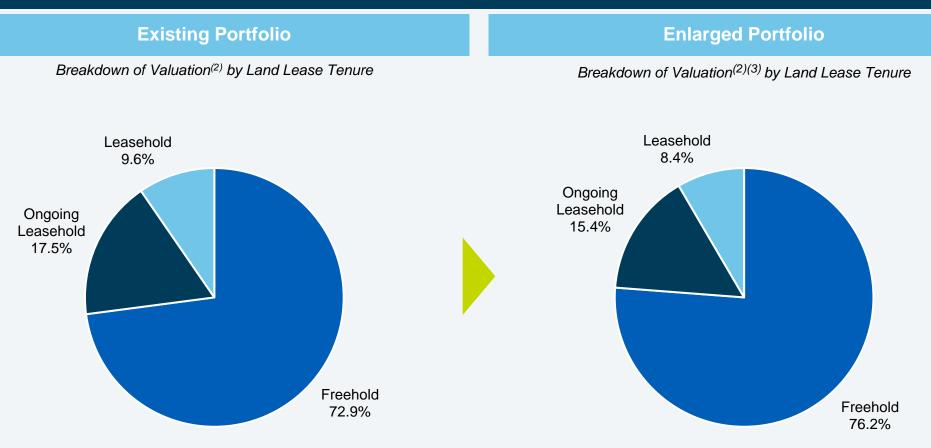


Note:

(1) A rental guarantee is in place on 1,600 sq m, covering rent and service charges for the amount of €162 per sq m per annum, which is in line with the ERV. The full amount has been agreed and the residual balance will remain for the benefit of CEREIT.



Increased proportion of freehold assets as all six properties are sited on freehold land⁽¹⁾





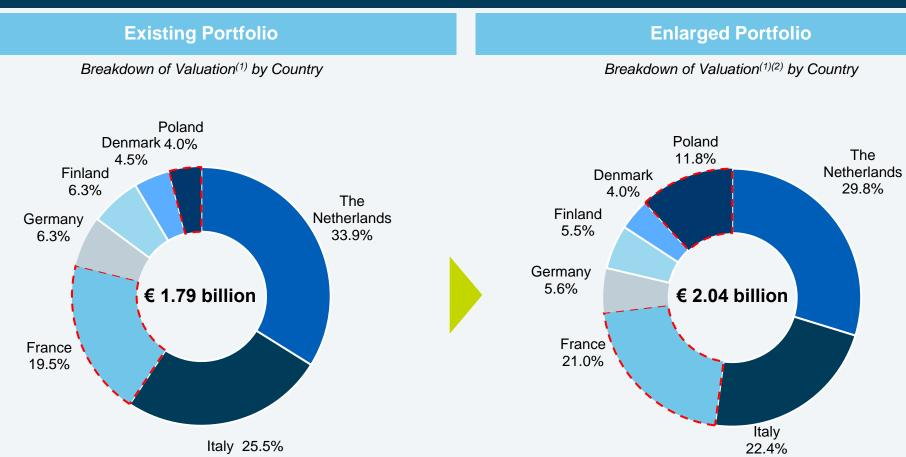
(1) Includes the Avatar Office, which is partially a perpetual usufruct leasehold property

(2) Valuation as at 31 December 2018 for the initial public offering portfolio and the property in Ivrea, Italy. For the 22 properties acquired between December 2018 to February 2019, valuations are recorded at their respective purchase price as the best approximation of fair value 23

(3) Based on the agreed purchase price for the Greater Paris Properties and the Poland Properties

6. Increased Resilience from Size and Diversification

New Acquisitions will increase CEREIT's total asset count to 103 across seven countries





(1) Valuation as at 31 December 2018 for the initial public offering portfolio and the property in Ivrea, Italy. For the 22 properties acquired between December 2018 to February 2019, valuations are recorded at their respective purchase price as the best approximation of fair value

(2) Based on the agreed purchase price for the Greater Paris Properties and the Poland Properties

6. Increased Resilience from Size and Diversification

Increased trade sector diversification with the addition of 58 new tenants

Existing Portfolio Enlarged Portfolio Breakdown of Gross Rental Income⁽¹⁾ by Trade Sector Breakdown of Gross Rental Income⁽²⁾ by Trade Sector Public Others Others Public Administration 14.8% 14.9% Administration 14.9% 17.5% Transportat Entertainment ion -... 4.0% Extraterritorial Transportation -Bodies Storage Manufacturing 4.1% 4.4% 13.6% Manufacturing Entertainment Financial -13.7% 4.5% Insurance 4.6% Adminstrative Extraterritorial 4.9% IT -Bodies Communication 4.8% Professional IT -10.0% Scientific Communication Administrative 5.7% 8.2% 5.7% Professional - Scientific Construction Wholesale - Retail Financial - Insurance 6.2% 8.1% Wholesale -6.7% 9.1% Construction Retail 7.9% 7.9%

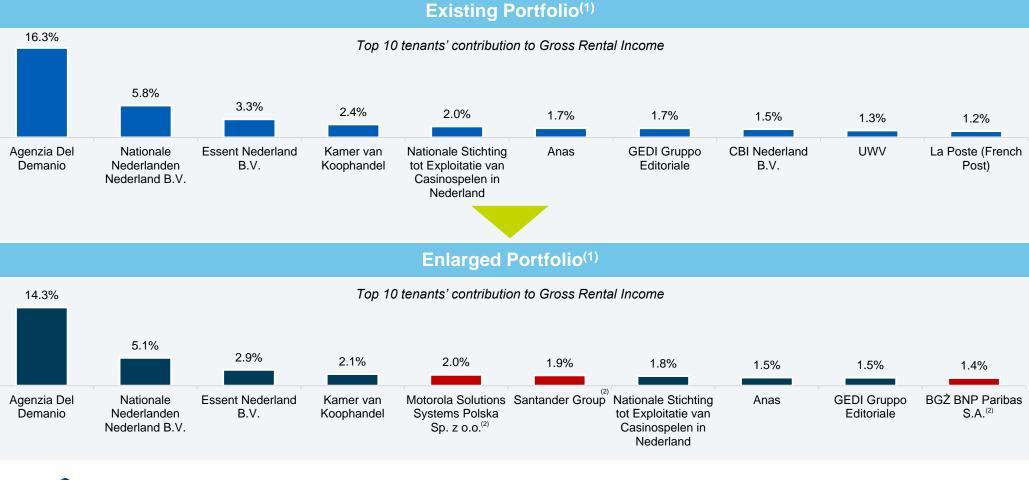
Based on gross rental income for CY2018.

Note:

(2) Breakdown of gross rental income are based on the tenants' gross rental income as at 31 March 2019, except for those for Motorola Solutions Systems Polska Sp. z o.o., Santander Group and BG2 25 BNP Paribas S.A., whose gross rental income are as at 23 May 2019.

6. Increased Resilience from Size and Diversification

Lower concentration risk as top 10 tenants' contribution to Gross Rental Income drops from 37.4% to 34.5%





7. Leveraging the Sponsor's Integrated European Asset Management Platform

Sponsor's platform capabilities integral in the execution of three off-market transactions across Europe



- Synergistic additions, add to scale in France and Poland
- On-the-ground asset management team across France and Poland
- Well-positioned to actively manage the assets to drive improved operating and financial performance
- Long track record of enhancing value through asset enhancement initiatives



Sponsor's 18 regional offices, excluding those in France and Poland
 Sponsor's 2 regional offices in France and Poland



APPENDIX A

Details of the New Properties

Overview of the New Properties

No.	Property	Land Tenure	Net LFA (sq m) ⁽¹⁾	Valuation (€ m) ⁽²⁾	Purchase Price (€ m)	WALE (years) ⁽³⁾	Occupancy Rate (%) ⁽⁴⁾
Greate	r Paris Properties						
1 & 2	Paryseine + Lénine (co-located on same site)	Freehold	23,066	42.9	40.1	5.1	95.4%
3	Cap Mermoz	Freehold	10,720	36.0	38.0	5.3	96.8%
	Subtotal		33,786	78.9	78.1	5.2	95.9%
Poland	Properties						
Krakóv	v Properties						
4	Avatar Office	Freehold / perpetual usufruct leasehold (to 2089)	11,341	28.0	27.8	5.6	100.0%
5	Green Office	Freehold	22,954	52.2	52.2	6.4(5)	100.0%
	Subtotal		34,295	80.2	80.0	6.1	100.0%
Poznaŕ	Poznań Property						
6	Business Garden Poznań (Phase 1)	Freehold	42,267	89.0	88.8	3.4	100.0%
	Total / Average		110,348	248.1	246.9	4.8	98.7%

Notes:

- (1) Net lettable floor area as at 31 May 2019 for Greater Paris Properties, 1 March 2019 for Green Office Asset and Avatar Office, and 23 May 2019 for Business Garden
- (2) Valuation of the Greater Paris Properties as at 30 June 2019 and valuation of the Poland Properties as at 19 Jun 2019. Valuation of Green Office Asset is on the basis that the Motorola Solutions Systems leases have been renewed
- (3) "WALE" refers to the weighted average lease expiry by headline rent based on the final termination date of the agreement (assuming the tenant does not terminate the lease on any of the permissible break date(s), if applicable) as at 31 March 2019
- (4) Occupancy rate as at as at 31 May 2019 for Greater Paris properties, 1 March 2019 for Green Office Asset and Avatar Office, and 23 May 2019 for Business Garden
- (5) The 6.4 years WALE is under the assumption that Motorola Solutions Systems has renewed its leases, currently expiring from May 2021 onwards, prior to the scheduled completion date. In absence of such renewal the WALE of the Green Office Asset would be 2.6 years

Overview of the Greater Paris Properties



	Paryseine + Lénine	Cap Mermoz	
Key Information	Located close to Grand Paris Express metro network project	Located 200m from RER A line train stop in the city of Maisons-Laffitte.	
Title	Freehold	Freehold	
Address	3 Allée de la Seine, 94200 lvry-Sur Seine	38-44 rue Jean Mermoz, 84600 Maisons-Laffitte	
Net LFA ⁽¹⁾ (sq m)	23,066	10,720	
Type (% of Net LFA)	Office: 57% Warehouse: 43%	Office: 100%	
WALE ⁽²⁾ (years)	5.1	5.3	
Occupancy ⁽³⁾ (%)	95.4	96.8	
Independent Valuation ⁽⁴⁾ (€ m)	42.9	36.0	
Property Purchase Price (€ m)	40.1	38.0	
Number of Tenants	19	10	
Key Tenants	Interforum, Hotel Paris Quai de Seine, Aege Concept, Kaviari	Trelleborg Sealing Solutions, Regus Stop & Work, Accenture, Actemium	

Notes: (1) Net lettable floor area as at 31 May 2019



(2) "WALE" refers to the weighted average lease expiry by headline rent based on the final termination date of the agreement (assuming the tenant does not terminate the lease on any of the permissible break date(s), if applicable) as at 31 March 2019

(3) Occupancy rate as at 31 May 2019

(4) Valuation of the France Properties as at 30 June 2019

Overview of the Poland Properties

	Avatar Office	Green Office	Business Garden Poznań (Phase 1)
Key Information	Located in an established and popular office location in Kraków	Located in a Special Economic Zone: 'Krakowski Park Technologiczny'	Located in western part of the city of Poznań at Bułgarska street
Title	Freehold / perpetual usufruct leasehold (to 2089)	Freehold	Freehold
Address	Kraków, Poland	Kraków, Poland	Bułgarska street, Poznań
Net LFA ⁽¹⁾ (sq m)	11,341	22,954	42,267
Type (% of Net LFA)	Office: 99% Others: 1%	Office: 96% Warehouse: 3% Retail: 1%	Office: 100%
WALE ⁽²⁾ (years)	5.6	6.4	3.4
Occupancy ⁽³⁾ (%)	100.0	100.0	100.0
Independent Valuation ⁽⁴⁾ (€ m)	28.0	52.2	89.0
Property Purchase Price (€ m)	27.8	52.2	88.8
Number of Tenants	4	7	24
Key Tenants	BGŻ BNP Paribas	Motorola, UBS Kraków	Santander Group, MAN Group, GSK, CapGemini



Notes:

(1) Net lettable floor area as at 1 March 2019 for Green Office Asset and Avatar Office, and 23 May 2019 for Business Garden

(2) "WALE" refers to the weighted average lease expiry by headline rent based on the final termination date of the agreement (assuming the tenant does not terminate the lease on any of the permissible break date(s), if applicable) as at 31 March 2019

(3) Occupancy rate as at 1 March 2019 for Green Office Asset and Avatar Office, and 23 May 2019 for Business Garden

(4) Valuation of the Poland Properties as at 19 June 2019. Valuation of Green Office Asset is on the basis that the Motorola Solutions Systems leases have been renewed

THANK YOU

If you have any queries, kindly contact: Cromwell EREIT Management Pte. Ltd., Chief Operating Officer & Head of Investor Relations, Ms Elena Arabadjieva at <u>elena.arabadjieva@cromwell.com.sg</u>, Tel: 6920 7539, or Newgate Communications at <u>cereit@newgatecomms.com.sg</u>.