

# Corporate Profile

Listed on the Singapore Exchange on 25 July 2008, Kencana Agri Limited ("Kencana" or the "Group") is a plantation company engaged mainly in the cultivation of oil palms; processing of Fresh Fruit Bunches ("FFB") into Crude Palm Oil ("CPO"), Crude Palm Kernel Oil ("CPKO"), Palm Kernel Cake ("PKC") and Palm Kernel ("PK") and provision of bulking services.

Kencana's oil palm plantations are located mainly in Sumatra, Kalimantan and Sulawesi regions of Indonesia. Since its inception in 1996, the Group's planted area has grown to about 68,152 Ha in 2022 including plasma. The Group currently has six palm oil mills with total processing capacity of 305 tonnes per hour and two kernel crushing plants with capacity of 435 tonnes per day. The Group also in the midst of completing the construction of its 7<sup>th</sup> palm oil mill in Gorontalo province with capacity of 30 tonnes per hour.

The Group's plantations are progressively moving toward prime mature stage with significant potential for production growth in the coming years as its palms continue to mature and reach peak production.

Kencana is committed to growing its plantation business in a sustainable, ecologically and socially acceptable manner. It has adopted environmentally friendly practices in its plantation development such as zero-burning and zero-waste management. Furthermore we commit and strive to adopt sustainable agricultural practices through certification with Indonesian Sustainable Palm Oil ("ISPO") as required by the Indonesian government.

Kencana is also committed to working with and improving the social and economic welfare of the local communities through its plasma and corporate social responsibility programmes.

### **Corporate Structure**

PLAN	TATION
Sawindo Agri Pte. Ltd. 100% PT Sawit Permai Lestari	Kencana Planta 100 PT Wira Pal
100%	100
BULKING	POWER GE
Kencana Logistics Pte. Ltd. 100% PT Bumi Permai Sentosa	PT Belitun 78.5
100%	(1) Ceased ope

### Contents

- 01 Corporate Profile
- 01 Corporate Structure
- 02 Business and Operations
- 04 Message from our Chairman and CEO
- 06 Financial and Operational Review
- 12 Key Milestones
- 14 Sustainability and Corporate Responsibility
- **16** Board of Directors
- 19 Key Management
- 21 Corporate Governance
- 44 Financial Statement Contents

### **OUR VISION**

To be a leading sustainable palm oil producer and supplier of choice for both local and global markets.

### OUR MISSION

To expand our plantation business through sustainable and environmentallyfriendly best management practices whilst reinforcing our responsibility as a good corporate citizen.

tations Pte. Ltd. 00% alm Mandiri 00%

NERATION

ng Energy<sup>(1)</sup> .5%

eration

### **Business And Operations**

Kencana's integrated value chain comprises plantations, palm oil mills, kernel crushing plants and bulking facilities to support and complement our plantation operations.

### PLANTATION

Our oil palm plantations are strategically located in Sumatra, Kalimantan and Sulawesi.

#### PLANTATION

Total Planted Area <sup>(1)</sup>	: 68,152 ha
<ul> <li>Nucleus</li> </ul>	: 51,683 ha
• Plasma	: 16,469 ha

### PROCESSING

We have six palm oil mills and two kernel crushing plants in Sumatra, Kalimantan and Sulawesi.

### PALM OIL MILLS

No. of Mills : 6 Processing Capacity : 305 MT/hour

### **KERNEL CRUSHING PLANTS**

No. of Plants	: 2
Processing Capacity	: 435 MT/day

### PRODUCTS

Our main products are CPO, CPKO, PKC and PK which are derived from the fresh fruit bunches harvested from our plantations, our plasma farmers, and purchased from third parties.

Our products are typically sold to reputable trading companies, refineries, and oleochemical companies, among others, in Indonesia, Malaysia and other countries.

### MAIN PRODUCTS

Crude Palm Oil ("CPO") Crude Palm Kernel Oil ("CPKO") Palm Kernel Cake ("PKC") Palm Kernel ("PK")

### RENEWABLE BY-PRODUCTS

Empty Fruit Bunches, Liquid Waste, Kernel Shells, Fibre.

#### Note:

(1) Inclusive of 888 Ha of Nucleus and 117 Ha of Plasma which belongs to KAM that has been classified as Asset Held for Sale, following the Proposed Disposal announced on 23 November 2021. The transaction was completed in February 2023.





SUPPORTING BUSINESS

Our bulking facilities complement

and support our plantation operations by providing storage facilities for our

products.

### Message from our Chairman and CEO



Mr Henry Maknawi

Mr Albert Maknawi

### Dear Shareholders,

On behalf of the Board of Directors, it is our pleasure to present Kencana Agri's annual report for the year ended 31 December 2022 ("FY2022").

Crude Palm Oil ("CPO") price continued its upwards trend in the first half of FY2022 stemming from shortages in the global supply of edible oil, disruption in the supply chain due to Russia - Ukraine war and Indonesia's export ban of CPO. CPO price, to some degree, stabilised in second half FY2022 following improvement in the global supply of edible oil and the lifting of the CPO export ban. Overall, FY2022 remained a strong year for the Group, and it recorded another profitable year amid the challenges it faced.

### PERFORMANCE

The Group's revenue increased by 19.0% in FY2022 due to higher sales volume and selling prices of Crude Palm Oil

("CPO") and Palm Kernel ("PK"). The sales volume of CPO increased by 9% from 152,001 MT to 165,769 MT in FY2022, while the sales volume of PK increased by 8% from 34,531 MT to 37,148 MT in FY2022. The average selling price ("ASP") of CPO in FY2022 was US\$761/MT which was 8% higher than that of the last financial year of US\$705/MT. The ASP of PK has also increased to US\$502/MT in FY2022 from US\$429/MT in FY2021.

Despite the improvement in the revenue, the Group's profit after tax, however, decreased by 84% to US\$2.6 million in FY2022. The decrease was mainly due to:

- (i) higher CPO production costs incurred;
- (ii) fair value loss recorded in biological assets of US\$5.8 million because of 30% decrease in fresh fruit brunch price from US\$213/MT in FY2021 to US\$150/ MT in FY2022; and
- (iii) foreign exchange loss of US\$9.9 million following further depreciation of IDR against USD.

### STRATEGY

The Group will continue laying the groundwork for future success by reinforcing the already implemented efficiency culture in a responsible and forward-thinking way. The Group will also closely monitor the dynamics of the global economy and its implication to the Group's business in a forethoughtful way including finding opportunities to unlock its value.

### SUSTAINABILITY

Kencana strives to develop its plantation business based on best management practices that are sustainable and environmentally friendly, whilst reinforcing our responsibility as a good corporate citizen. We fully embrace the principles and criteria of sustainable palm oil production under the Indonesian Sustainable Palm Oil schemes and are working towards the certification of all our estates and mills.

We recognise that while economic performance is a key driver of business sustainability, other drivers such as environmental, social and governance ("ESG") factors also impact business value. Our 6<sup>th</sup> Sustainability Report was published in April 2022 and it is available on our website. In the report you will find our commitment towards no deforestation of high carbon stock areas and the preservation of high conservation value areas, no burning and no new planting on peat of any depth as well as no exploitation of human rights. It represents our commitment to go beyond what is required and to progress to a more sustainable palm oil business by balancing our business targets with social and environmental consciousness.

### PROSPECTS AND OUTLOOK

CPO price is expected to remain stable in 2023 but with room for improvement following the decision of the Government of Indonesia to increase its biodiesel blending mandate from 30% (B30) to 35% (B35) in February 2023. However, a global economic slowdown compounded by high inflation may adversely impact the overall performance of the Group. The Group will continue to keep vigil on costs and further sharpen its competitive edge by improving production productivity and increasing general efficiency.

As announced in April 2022, the Group had entered an MOU with third parties to facilitate due diligence and negotiation between the parties with the intention of entering into a definitive sale and purchase agreement to dispose a plantation land owned by the Group. The materialisation of the proposed disposal is expected to strengthen the financial position of the Group.

### DIVIDEND

In view of the capital expenditure and other internal funding requirements, the Board is not recommending any dividend to be paid for this financial year. We sincerely appreciate your kind understanding and support to achieve our long-term goals.

### **APPRECIATION**

On behalf of the Board of Directors, we would like to extend our heartfelt gratitude and appreciation to our shareholders for their continued trust, confidence and patience in us to overcome all the challenges in achieving our long-terms goals, to our passionate management team and staff for their commitment, dedication, and hard work that enables us to keep improving our performance, to our customers and creditors for their continuing support and trust in us and to all stakeholders for their enormous contributions.

Finally, we wish our readers good health and hope to see the end of the pandemic and recovery of the global economy in the near future.

### HENRY MAKNAWI

Executive Chairman

### ALBERT MAKNAWI

Executive Director and CEO

# Financial and Operational Review

### **FINANCIAL REVIEW**

Despite the global uncertainty stemming from Russia – Ukraine war which disrupted global supply chain and international trade, the Group showed resilience by recording positive result.

### **Revenues, Cost of Sales and Gross Profit**

The Group's revenue increased by 19% from FY2021 due to higher sales volume and selling prices of Crude Palm Oil ("CPO") and Palm Kernel ("PK"). The sales volume of CPO was 165,769MT in FY2022, an increase of 9% as compared to last financial year's volume of 152,001MT. Likewise, the sales volume of PK increased by 8% from 34,531MT to 37,148MT in FY2022. The average selling price ("ASP") of CPO in FY2022 was US\$761/MT which was 8% higher than that of the last financial year of US\$705/MT. The ASP of PK has also increased to US\$502/MT in FY2022 from US\$429/MT in FY2021.

Our cost of sales increased by 25% from US\$87.3 million to US\$108.9 million in FY2022. This was mainly due (i) The

### SUMMARY OF RESULTS FOR FY2022

US\$'000	FY2022	FY2021	% Change
Revenue	152,541	128,454	+18.8%
Gross profit	43,595	41,165	+5.9%
Operating profit	28,157	43,270	-34.9%
EBITDA	40,292	44,004	-8.4%
Profit before tax	3,025	25,215	-88.0%
Profit after tax	2,618	16,799	-84.4%

increase in the production cost which driven by general inflationary pressure, higher energy cost and disruptions in supply chain, and (ii) increase in the purchase of third party FFB for processing, which is more costly as compared to the Group's own harvested FFB. The additional purchase of 3rd party FFB is part of the Group's strategy to better utilise the capacity of its mill and increase production volume of CPO.

Correspondingly, although our Gross tax decreased by 84.4% from US\$16.8 Profit ("GP") increased by 5.9% to million in FY2021 to US\$2.62 million in



US\$43.6 million from US\$41.2 million booked in FY2021, our gross margin decreased to 29% from 32% in FY2021.

### Operating Profit and Net Profit for the year

For the year ended 31 December 2022, the Group recorded an operating profit ("OP") of US\$28.2 million versus US\$43.3 million in the preceding year while for the same period, our profit after tax decreased by 84.4% from US\$16.8 million in FY2021 to US\$2.62 million in FY2022. This decrease was mainly due to the Group (i) reported fair value loss in biological assets of US\$5.8 million as a result of the 30% decrease in FFB price from US\$213/MT in FY2021 to US\$150/MT in FY2022 and (ii) incurred foreign exchange loss of US\$9.9 million following further depreciation of IDR against USD in FY2022.

Sales and distribution costs increased from US\$1.3 million in FY2021 to US\$1.7 million in FY2022. The movement was aligned with the increase in the sales volume and it remained stable at 1% of the revenue.

Administrative expenses decreased from US\$9.8 million in FY2021 to US\$8.9 million in FY2022. This was mainly due to (i) lower staff-related expenses and (ii) lower amortization expense from software which has been fully amortized in FY2021.

### **FINANCIAL POSITION**

The Group's total current assets decreased by US\$14.7 million from US\$112.9 million as at 31 December 2021 to US\$98.2 million as at 31 December 2022. The movement in current assets arose mainly from:

- a. decrease in carrying value of asset held for sale due to completion of the disposal of PT Cahaya Permata Gemilang in FY2022; and
- b. decrease in biological assets amounting to US\$8.9 million due mainly to lower FFB price.

Total non-current assets decreased by US\$19.9 million from US\$221.3 million as at 31 December 2021 to US\$201.4 million as at 31 December 2022. This was mainly due to the decrease in the value of bearer plants and property, plant and equipment of US\$16.9 million and US\$2.0 million respectively as a result of depreciation and foreign exchange translation loss.

The Group's total current liabilities decreased by US\$20.2 million from US\$112.4 million as at 31 December 2021 to US\$92.2 million as at 31 December 2022. This was mainly due to the following:

- a. decrease in trade and other payables amounting to US\$14.8 million due to settlement of payables; and
- b. decrease in other financial liabilities of US\$3.3 million due to repayment of current portion of long - term borrowings.

Total non-current liabilities decreased by US\$14.2 million from US\$191.0 million as at 31 December 2021 to US\$176.8 million as at 31 December 2022 resulting from repayment of longterm borrowings of US\$34.4 million offset against additional long-term trade advances from a customer that amounted to US\$20.2 million.

### US\$'000

**BALANCE SHEET** 

Current assets

Non-current assets

Total assets

Current liabilities

Non-current liabilitie

Total liabilities

Shareholders' equity

Net debt/Equity ratio

Net debt/EBITDA (x)

EBITDA/Interest expe



Net asset value per share for the Group decreased from 10.72 US cents as at 31 December 2021 to 10.64 US cents as at 31 December 2022. The Group's EBITDA decreased by 8.4% from US\$ 44.0 million in FY2021 to US\$40.3 million in FY2022 and reported a positive net working capital of US\$6.0 million as at 31 December 2022.

	As at 31 Dec 2022	As at 31 Dec 2021	As at 31 Dec 2020
	98,205	112,903	90,739
	201,350	221,319	243,696
	299,555	334,222	334,435
	92,201	112,421	110,453
ies	176,822	191,036	210,291
	269,023	303,457	320,744
у	30,532	30,765	13,691
o (x)	5.9	6.9	17.1
s (x)	0.6	0.6	0.7
)	4.4	4.8	7.5
ense (x)	2.5	2.6	1.9

# Financial and Operational Review (Cont'd)

### **CASH FLOW**

U\$\$′000	FY2022	FY2021	FY2020
Cash at the beginning of year	2,942	3,626	12,028
Net cash from operating activities	54,358	39,691	20,030
Net cash used in investing activities	(9,452)	(2,605)	(1,442)
Net cash used in financing activities	(44,837)	(37,799)	(26,762)
Net (decrease)/increase in cash	69	(713)	(8,174)
Net effect of exchange rate changes on cash and cash equivalents	(140)	29	(228)
Cash at end of year	2,871	2,942	3,626

The Group's operating cash flow increased by US\$14.7 million in 31 December 2022 as compared to 31 December 2021 mainly due to trade advances received from customers. The Group reported a net cash outflow used in investing activities of US\$9.5 million in 2022 mainly due to payment for property,

plant and equipment and bearer plants. Net cash flows used in financing activities was US\$44.8 million mainly due to repayments of borrowings and interest offset by funding from new borrowings.

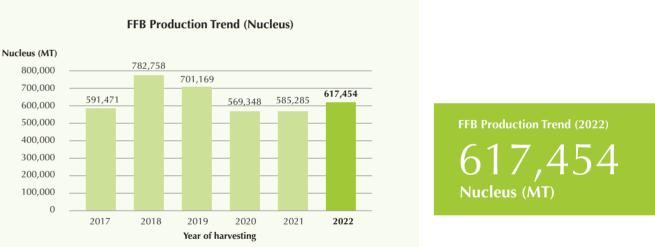
### **REVIEW OF OPERATIONAL PERFORMANCE**

Snapshot of our plantation profile

Age Profile	Immature	%	Young Mature	%	Prime Mature	%	Old Mature	%	Total	%
Nucleus	1,291	2%	13,778	27%	29,258	57%	7,356	14%	51,683	100%
Plasma	2,540	15%	2,154	13%	9,852	60%	1,923	12%	16,469	100%
Total	3,831	6%	15,932	23%	39,110	57%	9,279	14%	68,152	100%

### **INCREASE IN THE PRODUCTION VOLUME RESULTING FROM HIGHER YIELDS**

The Group's production of Nucleus FFB increased by 32,169MT from 585,285MT in FY2021 to 617,454MT in FY2022 due to higher average FFB yields as some of our immature plantations has entered into young mature stage.



between 7 to 18 years before starting to fall.

Oil palm age parameters	Immature	Young Mature	Prime Mature	Old Mature
Oil Palm Age	1 - 3 years	4 - 6 years	7 - 18 years	> 18 years





### In general, oil palm trees start bearing fruit at 3 years and gradually increase until it reaches the peak production phase

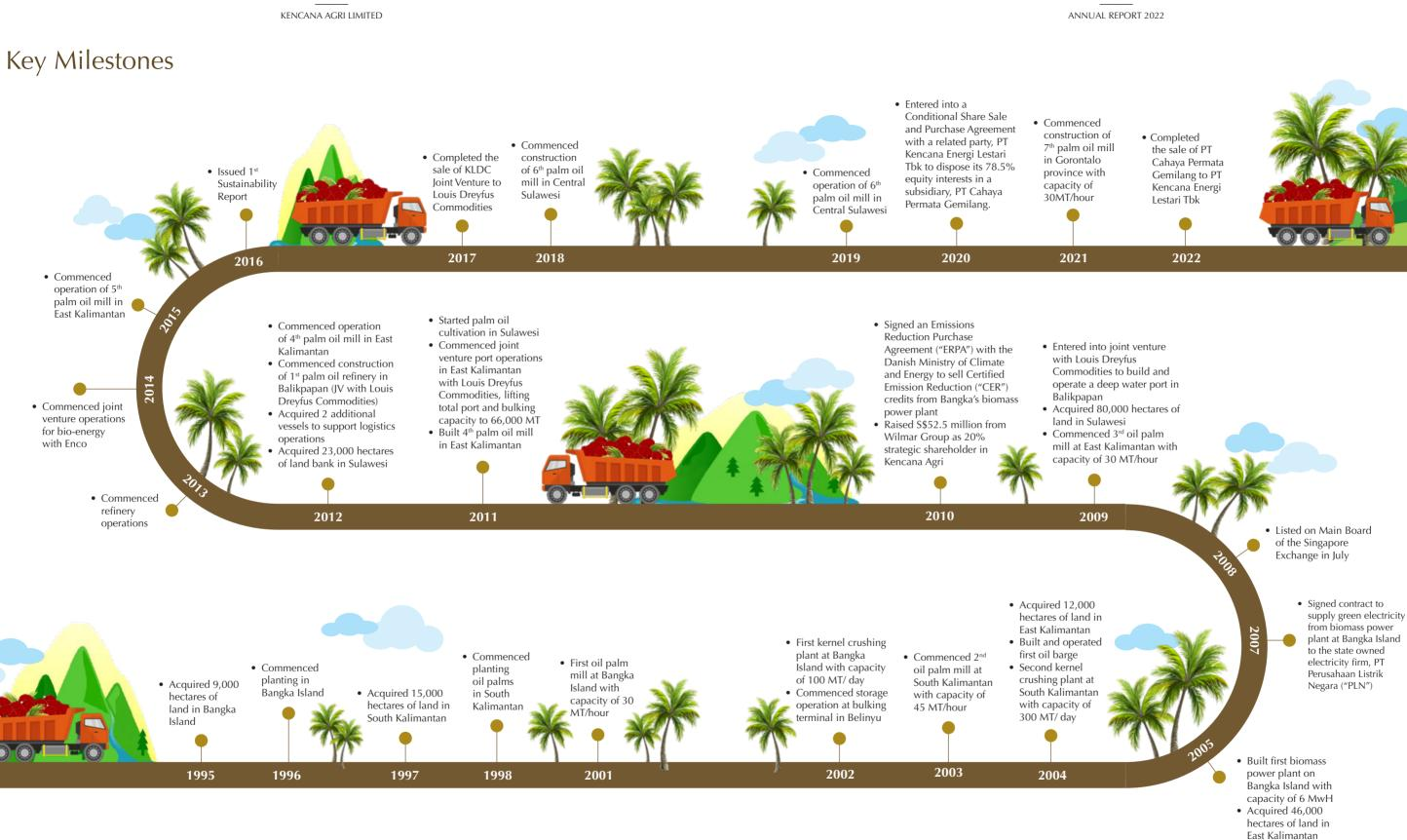
# Financial and Operational Review (Cont'd)


### **OPERATIONAL HIGHLIGHTS**

	2022		2021		2020	
PLANTED AREA (HA)	68,152		68,150		68,150	
Nucleus <sup>(1)</sup>	51,683	76%	51,680	76%	51,680	76%
Plasma (1)	16,469	24%	16,470	24%	16,470	24%
PLANTED PROFILE (HA)						
Nucleus	51,683		51,680		51,680	
1 - 3 years (Immature)	1,291	2%	3,849	7%	3,899	8%
4 - 6 years (Young mature)	13,778	27%	11,270	22%	11,268	22%
7 - 18 years (Prime mature)	29,258	57%	29,203	57%	29,267	56%
> 18 years (Old mature)	7,356	14%	7,358	14%	7,246	14%
Plasma	16,469		16,470		16,470	
1 - 3 years (Immature)	2,540	15%	2,680	16%	2,680	16%
4 - 6 years (Young mature)	2,154	13%	1,998	12%	1,998	12%
7 - 18 years (Prime mature)	9,852	60%	9,803	60%	9,869	60%
> 18 years (Old mature)	1,923	12%	1,989	12%	1,923	12%
PRODUCTION VOLUME (MT)						
FFB Production	767,862		719,522		702,633	
Nucleus	617,454	80%	585,285	81%	569,348	81%
Plasma	150,408	20%	134,237	19%	133,285	19%
FFB Processed	801,052		710,804		689,917	
Oil Production	,					
CPO	163,251		149,646		148,837	
AVERAGE FFB YIELD (MT/HA)						
Nucleus	12.3		12.2		11.9	
Plasma	12.3		9.7		9.7	
Flasilla	10.0		9.7		9.7	
OIL EXTRACTION RATES						
CPO	20.4%		21.1%		21.6%	
SALES VOLUME (MT)						
СРО	165,769		152,001		169,060	
AVERAGE SELLING PRICE (US\$/MT) CPO	761		705		537	
	, 01		, 05		557	

<sup>(1)</sup> Inclusive of 888 Ha of Nucleus and 117 Ha of Plasma which belongs to KAM that has been classified as Asset Held for Sale, following the Proposed Disposal announced on 23 November 2021. The transaction was completed in February 2023.









# Sustainability and Corporate Responsibility



Kencana Agri strives to develop its plantation business based on best management practices that are sustainable and environmentally friendly, and also seeks, wherever possible, to ensure compliance with applicable government rules and regulations in areas where we operate.

Kencana Agri has been actively implementing and promoting sustainable palm oil through certification and strict Environment, Social, and Governance ("ESG") monitoring at all operations, from our estates to our mills. Our sustainability commitments and initiatives are in accordance with national and international best practices in sustainable palm oil. We aim to continue to uphold our commitment and initiatives in sustainable palm oil through our Sustainability Strategy and to promote sustainable palm oil production and trade through the implementation of environmental and social standards of No Deforestation, No Peat Development, and Respect for Human Rights.

As part of our commitment, we also actively implement International Sustainability and Carbon Certification ("ISCC"). Indonesia Sustainable Palm Oil ("ISPO") as well as Public Disclosure Program for Environmental Compliance ("PROPER") principles and standards in all of our activities. Third-party independent organizations are engaged to conduct independent audits to evaluate our mills and estates to ensure that our execution meets the required principles and standards.

Our Environmental Sustainability Policy establishes the foundation for identifying, managing, monitoring, and controlling environmental concerns since 2015. We ensure that the policy is applied and implemented to all of our Group's operations and is adhered to all applicable laws, regulations, and other environmental obligations.

### **ENVIRONMENTAL MANAGEMENT**

By implementing the environmental management system in all of our operational activities as well as preserving the conservation, we ensured that we are taking an active role in safeguarding our environment, animals, and the communities surrounding our operational regions. We strive for continual progress in mitigating our environmental impact by monitoring and introducing efficiency methods to minimize energy, water usage, and waste creation, as well as by adopting good industry practice. Furthermore, in relation to the climate change, we have been in the process of identifying and assessing climaterelated risk and opportunities impact to our business and Group's assets.

### Our Environmental Management sustainable commitments are as follows:

- No deforestation of high carbon stock ("HCS") forest areas and no further land clearing of potential HCS areas until the results of the proposed HCS study are adopted.
- No deforestation of high conservation value ("HCV") areas.
- Apply a zero-burning policy in respect of new planting and replanting.
- · Refrain from undertaking new development on peat land of any depth.
- · Endeavour to align ourselves with the industry practices and standards generally adopted by the market in relation to sustainable palm oil production.

### COMMUNITY DEVELOPMENT AND SOCIAL IMPACT

We acknowledge that our workers contribute significantly to Our commitment is to provide positive impact to the community the Group's success, to continue growing and building a highboth economically and socially, through our Social Community performing company, we, therefore, are committed in building a Development Program ("SCDP"). We form partnerships with safe, fair and empowering work environment for our employees local communities, empowering and positively developing and respect their rights. Accordingly, we place our highest them, through Plasma Partnership. Furthermore, we also priority to the welfare of all our staff, including their families, and develop programs regarding fostering engagement and good the opportunities for personal and career development. Also, relationship, respecting the rights of indigenous people, Kencana gives high priority for a safe working environment that supporting better welfare, and other suitable SCDP to better results in a workforce that is healthy, motivated, and productive. fulfil the needs of the communities. Moreover, we strive to ensure a diversity and inclusivity workplace by respecting and empowering all employees and Our Community Development and Social Impact sustainable workers. commitment as follows:

- Continually develop our plasma program based on applicable Indonesian laws and regulations.
- · Facilitate the inclusion of gualified smallholders into the supply chain.
- Implement corporate social responsibility programs.
- Respect the rights of indigenous and local communities to give or withhold their Free, Prior and Informed Consent ("FPIC") on lands to which they hold legal, communal or customary rights in line with applicable government regulations.
- · Endeavour to resolve complaints and conflicts through an open, transparent and consultative process. · Promote a healthy and safe working environment
- · Respect land tenure rights.

### HUMAN RIGHTS AND WORKPLACE

### Our Human Rights and Workplace sustainable commitment as follows:

- Respect and support the Universal Declaration of Human Rights.
- Respect and recognise the rights of all workers, including contract, temporary and migrant workers.
- · Comply with minimum wage policies.
- · Prohibit child labour and forced labour at every stage of our operations.

### Board of Directors



MR HENRY MAKNAWI, 68 Executive Chairman

Mr Henry Maknawi is responsible for the overall business strategies and policies of the Group. He has developed his expertise in business operations and development based on his knowledge and experience gained in the plantation industry over 20 years. In November 1994, he was conferred the Primaniyarta award for outstanding export from 1989 to 1993 by the late President Soeharto, the second President of the Republic of Indonesia who held office from 1967 to 1998. The Primaniyarta award is the highest award from the Indonesian Government issued by the Menteri Perdagangan Republik Indonesia (Trade Minister of the Republic of Indonesia) and National Agency for Export Development given to exporters at the national and provincial levels for their achievements in increasing non-oil and gas exports. He is also a director of PT Kencana Energi Lestari Tbk, a public listed company in Indonesia engaged in the renewable energy business.

#### **TENGKU ALWIN AZIZ, 80** Vice-Chairman and Independent Director

Tengku Alwin Aziz has been appointed as Vice-Chairman since 2008. He was an Independent Commissioner of PT Baramulti Suksessarana Tbk, an Indonesian listed company in the coal mining business and was an Independent Commissioner of PT London Sumatra Indonesia Tbk, an Indonesian listed company in the palm oil and rubber plantation business from 2000 to 2015. He was appointed by the Indonesian authorities as an interim President Director of PT Bank Umum Nasional from 1998 to 1999 to oversee the structuring of the bank. Prior to this, he served as an Executive Director of Bank Dagang Negara from 1992 to 1997 and as President Commissioner of various finance companies (including subsidiaries of Bank Dagang Negara) from 1990 to 1998. He also held the post of Managing Director of Staco International Financial Ltd in Hong Kong from 1990 to 1992. He graduated in 1968 with an Economics degree majoring in Accountancy from Universitas Sumatera Utara, Medan.



MS RATNA MAKNAWI, 53 Executive Vice-Chairman

Ms Ratna Maknawi was appointed as the Group's Executive Vice-Chairman on 1 January 2018. Prior to this, she served as Deputy CEO, managing the Group's overall business operations and development from 2008 until end of 2017. She started as Finance Manager in 1993 and had played pivotal senior management roles in the growth and development of the Group's diverse businesses before advancing to her present position. Ms Ratna Maknawi graduated cum laude from the University of Wisconsin-Whitewater, USA with a Bachelor of Business Administration (Accounting major).

#### MR ALBERT MAKNAWI, 42 Executive Director and Chief Executive Officer

Mr Albert Maknawi was appointed as Executive Director on October 2020 and is presently also the Chief Executive Officer of the Group since 2018. He first joined the Group in 2004, as Technical Manager of PT Sawindo Kencana and was in charge of managing daily operations of mills and purchasing of plant and equipment. Since 2005, he has been a director of PT Listrindo Kencana and is responsible for the development and construction of our renewable biomass power plant operations. He has been a director of PT Belitung Energy since 2006, where he is the founder and project leader responsible for the construction of our Belitung power plant. He is also the President Commissioner of PT Kencana Energi Lestari Tbk, a public listed company in Indonesia engaged in the renewable energy business. Mr Albert Maknawi graduated in 2004 from the University of Melbourne, Australia with a Bachelor of Engineering (Honours) and a Bachelor of Commerce.





### Board of Directors (Cont'd)



### MR SOH YEW HOCK, 78 Lead Independent Director

Mr Soh Yew Hock has been appointed as Lead Independent Director and Chairman of the Audit and Risk Committee since 2008. He has extensive experience in commerce and industry and is presently also the Chairman of CK Tang Limited. Mr Soh has previously served as a director of several listed companies in Singapore and Malaysia. He is a Fellow of the Institute of Singapore Chartered Accountants, Certified Practising Accountants (Australia), Association of Chartered Certified Accountants (UK), Chartered Institute of Marketing (UK) and Singapore Institute of Directors. He holds a Bachelor of Accountancy degree from the University of Singapore (now National University of Singapore) and is a graduate of the Chartered Institute of Marketing (UK) and the Advanced Management Program of Harvard Business School.



### MR SIM IDRUS MUNANDAR, 69 Independent Director

Mr Sim Idrus Munandar has been appointed as Independent Director since 2010. He is also an Independent Director of Samko Timber Limited since December 2007. He is also a member of the board commissioners and a member of the audit committee of PT Kencana Energi Lestari Tbk, a public listed company in Indonesia engaged in the renewable energy business. In 2021, he is appointed as Independent Commissioner of PT Wintermar Offshore Marine Tbk, a public listed company in Indonesia engaged in the offshore marine industry. From August 2011 to April 2015, he was an Independent Commissioner of PT BCA Finance Tbk, a public listed company in Indonesia engaged in the financing business. Mr Sim obtained a bachelor degree in economics in 1981 from the University of Indonesia.



MR DARWIN INDIGO, 41 Non-Executive and Non-Independent Director

Mr Darwin Indigo has been appointed as Non-Executive Director since 2013. He is currently the Country Head – Indonesia of Wilmar International Limited. Mr Darwin graduated from Curtin University with a Bachelor of Commerce (Finance) degree in 2002 and was on the Vice Chancellor's list. He also holds a Master of Business Administration degree from the University of Technology, Sydney.

### Key Management

### **MR TONNY HERMAWAN** Chief Operating Officer

Mr Tonny Hermawan joined our Group in July 2019 as Chief Operating Officer, and is responsible for the Group's operations both in mills and estates. He started his career in Federal Motor (now PT Astra Honda Motor), and it was a career that span from 1982 to 2000. His last position in PT Federal Motor was as Production Director. In the year 2000 he moved to PT Astra Agro Lestari Tbk and worked there until 2011. He was appointed as Operating Director and later on as Vice President Director, before stepping down, nonetheless still continued to act as an Advisor until 2012. He was also an Advisor for Amara Group oil palm plantation (2011 – 2016) and CT Agro Group (2011 – 2017). He is also currently the Independent Commissioner for PT Kirana Megatara Tbk since 2017. Mr Tonny Hermawan graduated from Institut Teknologi Bandung University with a Bachelor of Mechanical Engineering in 1982.

### MR ADALIN ALI

Chief Financial Officer

Mr Adalin Ali joined our Group in 2020 as Chief Financial Officer, and is responsible for finance and accounting, corporate finance, treasury, tax, information technology, compliance and financial reporting at our Group.

He started his career at Public Accountant Firm Drs. Johan, Malonda, & Rekan (Baker Tilly Indonesia) in 1994 and later moved to Dutapalma Nusantara (Darmex) Group for 8 years with last position as GM Financial Administration. He then joined PT Sampoerna Agro Tbk, and it was a career that span from 2006 to 2012 with his last position as Deputy Managing Director for Sumatra Region. He then moved to Delta Plantations in 2012, appointed as Chief Financial Officer and worked there until 2018 before stepping down and continuing as Consultant.

Mr Adalin Ali graduated from Tarumanagara University with a Bachelor of Science in Accounting degree in 1996 and he is a Chartered Accountant Indonesia. He also holds a Master of Commerce in Information Systems degree from Curtin University of Technology and Master of Management degree from Bina Nusantara University.





# **Corporate Information**

BOARD OF	
DIRECTORS	

**AUDIT & RISK** 

MANAGEMENT

REMUNERATION

COMMITTEE

COMMITTEE

NOMINATING

COMMITTEE

COMPANY

NUMBER

REGISTERED

PRINCIPAL

OFFICE

OFFICE

REGISTRATION

Mr Henry Maknawi Executive Chairman **Tengku Alwin Aziz** 

Vice-Chairman and Independent Director Ms Ratna Maknawi

Executive Vice-Chairman

Mr Albert Maknawi Chief Executive Officer and Executive Director

**Mr Soh Yew Hock** Lead Independent Director

Mr Sim Idrus Munandar Independent Director

Mr Darwin Indigo Non-Executive and Non-Independent Director

Mr Soh Yew Hock Chairman Tengku Alwin Aziz Mr Sim Idrus Munandar

Mr Sim Idrus Munandar Chairman Tengku Alwin Aziz Mr Soh Yew Hock

Tengku Alwin Aziz Chairman Mr Soh Yew Hock Mr Henry Maknawi

Kencana Agri Limited Registration Number: 200717793E Incorporated in the Republic of Singapore

36 Armenian Street #03-02 Singapore 179934

Kencana Tower, 8th Floor Business Park Kebon leruk Jalan Raya Meruya Ilir No. 88 Jakarta Barat 11620 Indonesia

	0
SHARE REGISTRAR AND SHARE TRANSFER AGENT	Boardroom Cor Advisory Service
AUDITORS	RSM Chio Lim I Public Account Chartered Acco 8 Wilkie Road, #03-08, Wilkie Singapore 2280 Partner in Charg Ms Uthaya Char Ponnusamy
INDEPENDENT VALUER (Biological Assets)	KJPP Benedictus dan Rekan Property & Busi Feasibility Study Jalan Musi 38 Jakarta 10150, I
PRINCIPAL BANKERS	PT Bank OCBC

**COMPANY SECRETARY** Ms Lee Ying Ying

PT Bank Mandiri (Persero) Tbk PT Bank Rakyat Indonesia (Persero) Tbk

# **Corporate Governance Report**

The Board of Kencana Agri Limited (the "Company") and its subsidiaries (the "Group") as well as its Management are committed to ensuring high standards of corporate governance so as to ensure transparency, to protect shareholders' interests and promote investors' confidence.

This report describes the Group's corporate governance structures and practices that were in place throughout the financial year ended 31 December 2022, with specific reference made to the principles of the revised Code of Corporate Governance 2018 (the "Code") issued in August 2018 which is effective from financial year commencing from 1 January 2019.

The Board is pleased to confirm that for the financial year ended 31 December 2022, the Group has adhered to the principles and provisions as set out in the Code. In so far as any provision has not been complied with, the reason has been provided.

### **BOARD MATTERS**

### The Board's Conduct of Affairs

### Principle 1: The Company is headed by an effective Board which is collectively responsible and works with Management for the long-term success of the Company.

The Board is entrusted with the responsibility of the overall management of the Company. The principal function of the Board is to protect and enhance long-term value and returns for its shareholders. Besides carrying out its statutory responsibilities, the Board's role is to:

- a) provide entrepreneurial leadership, and set strategic objectives, plans, policies and financial objectives of the Group and monitoring the performance of Management;
- b) ensure that the necessary resources are in place for the Company to meet its strategic objectives;
- C) appropriate balance between risks and company performance;
- d) approve nominations and appointments of Board directors, committee members and key personnel;
- e)
- f) the culture:
- g) and accountability to key stakeholder groups; and
- h) assume responsibility for corporate governance.

The Board exercises objective judgment independently from Management on corporate affairs of the Group and no individual or small group of individuals dominate the decisions of the Board. All Directors are expected to exercise due diligence and independent judgment in dealing with the business affairs of the Group and are obliged to act in good faith and to take objective decisions in the interests of the Group. Each Director is required to promptly disclose any conflict or potential conflict of interest, whether direct or indirect, in relation to a transaction or proposed transaction with the Group as soon as it is practicable after the relevant facts have come to his/her knowledge. In the event that any Director faces a conflict of interest, he/she will voluntarily recuse himself/herself from any discussion and decision involving the issue of conflict.

Board members are apprised of the business and operations of the Company on a regular basis either through formal or informal meetings and discussions. They are also encouraged to attend seminars and receive training to improve themselves in the discharge of their duties as directors. The Company works closely with professionals to update its Directors with changes to relevant laws, regulations and accounting standards.

There were no new directors appointed during the financial year. When a new director is appointed, the Company will conduct a comprehensive orientation program. This is to provide the new Director with background information about the Group's structure and core values, its strategic direction and corporate governance practices as well as industry-specific knowledge. The orientation program gives the new Director an understanding of the Group's businesses to enable him to assimilate into his new role. It also allows the new Director to get acquainted with the Management, thereby facilitating interaction and independent access to the Management. The Company will also provide the newly appointed directors with a formal letter setting out the duties and obligations of a director.

rporate & ces Pte. Ltd. LLP tants and ountants

> Edge, 095 ge: ndrikaa d/o

us Darmapuspita iness Appraisal, y, Advisory Indonesia

PT Bank OCBC NISP Tbk

establish and maintain a sound risk management framework to effectively monitor and manage risks, and to achieve an

review and approve annual budgets, investments, capital expenditures, major acquisitions and divestments;

instill an ethical corporate culture and ensure that the Company's values, standards, policies and practices are consistent with

consider sustainability issues, e.g. environmental and social factors, as part of its strategic formulation and ensure transparency

The Directors are provided with continuous briefings and updates in areas such as changes in company law, changes in SGX listing rules, corporate governance practices and changes in financial reporting standards, so as to enable them to make well-informed decisions. Where possible and when opportunity arises, the Directors will be invited to locations within the Group's operating businesses to enable them to obtain a better perspective of the business and enhance their understanding of the Group's operations. New releases issued by the Singapore Exchange Securities Trading Limited ("SGX-ST") and Accounting Corporate Regulatory Authority Limited ("ACRA") which are relevant to the Directors are also circulated to the Board.

The Board as a whole is updated regularly on corporate governance, industry specific knowledge and the key changes in the relevant regulatory requirements and financial reporting standards, so as to enable them to properly discharge their duties.

The Directors may also attend other appropriate courses, conferences and seminars, at the Company's expense. They can also request for further explanations, briefings or information on any aspect of the Company's operations or business issues from Management.

For FY2022, the external auditors, RSM Chio Lim LLP, briefed the Audit & Risk Management Committee and the Board on the developments in financial reporting and governance standards. The Chief Executive Officer also updated the Board at each meeting on business and strategic developments pertaining to the Group's business. In addition, all the Directors have completed the mandated sustainability training course organised by SID and the Institute of Singapore Chartered Accountants (ISCA) as required by the enhanced SGX sustainability reporting rules announced in December 2021.

The Group has adopted internal guidelines governing matters that require the Board's approval.

The matters requiring the Board's approval include:

- Overseeing the processes for evaluating the adequacy of internal controls, risk management, financial reporting and compliance;
- Annual Budgets/Forecasts;
- Announcement of half-year and full year results, and release of annual report;
- Issuance of shares and dividend payout;
- Declaration of interim dividends and proposed final dividends;
- Convening of shareholders' meetings;
- Material acquisition/investment, divestment or capital expenditure;
- Considering sustainability issues such as environmental and social factors as part of its strategic formulation; and
- Corporate or financial restructuring.

The Board reviews these internal guidelines to ensure their relevance to the operations of the Group.

To assist the Board in the execution of its duties, the Board has established various Board Committees, namely the Nominating Committee ("NC"), the Remuneration Committee ("RC") and the Audit & Risk Management Committee ("ARC"). Each of these committees is empowered to make decisions on matters within its terms of reference. The composition of each Board Committee, the key terms of reference and a summary of each Board Committee's activities can be found in this report.

All the Board Committees are actively engaged and play an important role in ensuring good corporate governance in the Company. Minutes of all Board Committee meetings held are made available to the Board members. The Board acknowledges that while these Board Committees have the authority to examine specific issues and reports back to the Board with their decisions and recommendations, the ultimate responsibility on all matters lies with the Board.

A schedule of all Board and Board Committee meetings as well as the Annual General Meeting for the next calendar year is planned in advance. Board papers for Board meetings were sent to the Board in advance in order for the Directors to be adequately prepared for meetings, including all relevant documents, materials, background or explanatory information relating to the matters to be brought before the Board. The Board meetings are held as warranted by particular circumstances or as deemed appropriate by the Board members. To ensure maximum Board participation, the Company's Constitution permits meetings of the Directors to be conducted by telephone or other methods of simultaneous communication by electronic means. When a physical Board meeting

is not possible, timely communication with members of the Board can be achieved through electronic means or via circulation of written resolutions for approval by the relevant members of the Board or Board committees. The Board and Board Committees may also make decisions through circulating resolutions.

The attendances of the Directors at meetings of the Board, Board Committees and Annual General Meeting, as well as the frequency of such meetings held during FY2022 are as follows:

	Board	Audit & Risk Management Committee	Nominating Committee	Remuneration Committee	Annual General Meeting
No. of meetings held	3	4	1	1	1
No. of meetings attended by the Directors					
Henry Maknawi	3	N.A.	1	N.A.	1
Ratna Maknawi	3	N.A.	N.A.	N.A.	1
Tengku Alwin Aziz	3	4	1	1	1
Soh Yew Hock	3	4	1	1	1
Sim Idrus Munandar	2	4	N.A.	1	1
Darwin Indigo	2	N.A.	N.A.	N.A.	1
Albert Maknawi	3	N.A.	N.A	N.A	1

If a Director is unable to attend a Board or Board Committee meeting, he/she will still receive all the papers and materials for discussion at that meeting. He/She will review them and advise the Chairman of the Board or the Board Committee of his/her views and comments on the matters to be discussed so that they can be conveyed to other members at the meeting.

ς

Г

А

All Directors are required to declare their board representations. The Board is of the view that the effectiveness of each director is best assessed by a qualitative assessment of the director's contribution and his ability to devote sufficient time and attention to the Company's affairs. Hence, the Board has decided not to set a numerical limit on the number of listed company board representations as it does not wish to omit from its consideration outstanding individuals who, despite the demands on their time, have the capacity to participate and contribute as new members of the Board. The NC has reviewed and is satisfied that notwithstanding his multiple board appointments, Mr Sim Idrus Munandar, who sits on board of listed companies outside of the Group, has been able to devote sufficient time and attention to the affairs of the Group to adequately discharge his duties as Director of the Company.

The Board is furnished with Board papers prior to any Board meeting. These papers are issued in sufficient time to enable the Directors to obtain additional information or explanations from the Management, if necessary. The Board papers include minutes of the previous meeting, reports relating to investment proposals, budgets, financial results announcements and reports from committees, internal and external auditors. Any additional material or information requested by the Directors is promptly furnished.

The Directors may communicate directly with the Management team on all matters whenever they deem necessary. All directors have unrestricted access to the Group's records and information. The Directors also have separate and independent access to the Company Secretary, the Company's external auditors, internal auditors and other professional advisors, where relevant. The Company Secretary attends Board and committee meetings and is responsible for ensuring that Board procedures are followed and minutes of all meetings are recorded and circulated to the Board and the committees. The Company Secretary also assists the Chairman and CEO, the Chairman of each committee and Management in the development of the agendas for the various Board and committee meetings. The appointment and removal of the Company Secretary are subject to the approval of the Board.

The Company currently does not have a formal procedure for directors to seek independent professional advice for the furtherance of their duties. However, directors may, on a case-to-case basis, propose to the Board for such independent professional advice, the cost of which may be borne by the Company.

The Company has a transparent policy wherein Directors are welcomed to request further information or informal discussions and make recommendations on any aspect of the Company's operations or business issues.

### **Board Composition and Guidance**

### Principle 2: The Board has an appropriate level of independence and diversity of thought and background in its composition to enable it to make decisions in the best interests of the company.

The Company endeavours to maintain a strong and independent element on the Board. As at the date of this report, the Board consists of seven directors, of whom four are non-executive directors. Accordingly, the Company is in compliance with the requirement of the Code where non-executive directors make up a majority of the Board. The Board comprises the following members:

Henry Maknawi	Executive Chairman
Albert Maknawi	Chief Executive Officer and Executive Director
Tengku Alwin Aziz	Vice-Chairman and Independent Director
Ratna Maknawi	Executive Vice-Chairman
Soh Yew Hock	Lead Independent Director
Sim Idrus Munandar	Independent Director
Darwin Indigo	Non-Executive and Non-Independent Director

Mr Soh Yew Hock, Tengku Alwin Aziz and Mr Sim Idrus Munandar are considered to be independent as they have no relationship with the Company, its related corporations, substantial shareholders or its officers that could interfere or be reasonably perceived to interfere with the exercise of their independent business judgment with a view to the best interests of the Company.

Even though the Chairman is not independent, the Board is of the opinion that it is not necessary to have independent directors make up a majority of the Board at present. With non-executive directors making up a majority of the Board, the Board is satisfied and assured that no individual or group of Directors has unfettered powers of decision that could create a potential conflict of interest.

Matters requiring the Board's approval are discussed and deliberated with participation from each member of the Board and all major decisions are made without any one individual influencing or dominating the decision-making process.

The ARC and RC consist of all independent directors while the NC consists of a majority of independent directors. All the Board Committee meetings are chaired by independent directors. Decisions made at these meetings are achieved by majority consensus. Management regularly puts up proposals or reports for Board approval, for example, proposals relating to specific proposed transactions or general business direction or strategy of the Group. The Independent Directors evaluate the proposals made by Management and provide guidance on relevant aspects of the Group's business.

To strengthen the independence of the Board, Mr Soh Yew Hock is appointed as the Lead Independent Director and he will be the principal liaison in the event that any issues arise between the Independent Directors and the Executive Directors. He is available to address the concerns of shareholders, employees or other persons in the event that interaction with the Chairman or CEO has failed to satisfactorily resolve their concerns or where such channel of communications is considered inappropriate.

When reviewing and assessing the composition of the Board and making recommendations to the Board for the appointment of Directors, the NC will consider all aspects of diversity in order to arrive at an optimum balanced composition of the Board and to allow for informed and constructive discussion and effective decision making at meetings of the Board and its Board Committees.

In this regard, the NC reviews board independence and diversity as part of its annual evaluation of the Board's performance and effectiveness. The NC will try to ensure that: (a) if external search consultants are used to search for candidates for Board appointments, the brief will include a requirement to also present female candidates; (b) when seeking to identify a new director for appointment to the Board, the NC will request for female candidates to be fielded for consideration; and (c) female representation on the Board be continually improved over time based on the set objectives of the Board. The final decision on selection of directors will be based on merit against an objective criterion that complements and expands the skills and experience of the Board as a whole, and after having given due regard to the overall balance and effectiveness of a diverse Board. The Group recognises the importance and value of diversity across its organization. The Company has adopted a Board Diversity Policy which endorses the principle that its Board should have a balance of skills, knowledge, experience and diversity of perspectives appropriate to its business so as to mitigate against groupthink and to ensure that the Group has the opportunity to benefit from all available talents. In reviewing the Board composition and succession planning, the NC considers the benefits of all aspects of diversity, including diversity of gender, age, independence and other relevant factors. These differences will be considered in determining the optimum composition of the Board and when possible, should be balanced appropriately. The Company will adhere to its Board diversity objectives for any search of new directors.

The current Board composition reflects the Company's commitment to Board diversity. Every year, the NC will review the composition of the Board as part of its annual evaluation of the Board's performance and effectiveness. The Board currently comprises business leaders and professionals with financial, risk management and business management qualifications and backgrounds. The Board has one female member, and directors with ages ranging from 40 to 80 years old, who have served on the Board for different tenures. The members of the Board with their combined business, management and professional experience, knowledge and expertise, provide the core competencies to allow for diverse and objective perspectives on the Group's business and directors. Further information on the individual directors' background, experience and skills can be found in the 'Board of Directors' section in the AR.

Having considered the scope and nature of the operations of the Group, the Board is satisfied that the current composition mix and size of the Board provide for diversity and allow for informed and constructive discussion and effective decision making at meetings of the Board and Committees. The Board will however continue to review opportunities to refresh the Board with a view to expanding the skills, experience and diversity of the Board as a whole.

Management regularly puts up proposals or reports for the Board's consideration and approval, for instance, proposals relating to specific transactions or general business direction or strategy of the Group. Independent and Non-Executive Directors, will then evaluate these proposals or reports and where appropriate, provide guidance to Management. The Independent Directors meet on a need-to basis amongst themselves and with the Company's external auditors and internal auditors without the presence of Management to discuss matters such as the Group's financial performance, corporate governance and risk management initiatives, board processes and any audit observations. The outcome or suggestion arising from such meetings will be provided to the Board and/or Chairman as appropriate.

### **Chairman and Chief Executive Officer**

### Principle 3: There is a clear division of responsibilities between the leadership of the Board and Management, and no one individual has unfettered powers of decision-making.

The Chairman and Chief Executive Officer of the Company are separate individuals but are however, immediate family members. The Chief Executive Officer of the Company, Mr Albert Maknawi, is the son of Mr Henry Maknawi, the Chairman of the Company.

All major proposals and decisions are discussed and reviewed by the Board. The Chairman and CEO's performance and appointment to the Board is reviewed by the NC and their remuneration packages are reviewed by the RC. The ARC and RC consist of all independent directors and the NC consists of a majority of independent directors. Given this, the Board believes that there are sufficient strong and independent elements and safeguards in place against an uneven concentration of power and authority.

The roles of the Chairman and Chief Executive Officer are separate and their responsibilities are clearly defined to ensure a balance of power and authority within the Company.

The Chief Executive Officer, Mr Albert Maknawi, has full executive responsibilities of the overall business and operational decisions of the Company.

The overall role of the Chairman, Mr Henry Maknawi, is to lead and ensure the effectiveness of the Board and this includes promoting a culture of openness and debate at the Board, facilitating the effective contribution of all directors and promoting high standards of corporate governance.

The Chairman's duties and responsibilities includes:-

- a) Leading the Board to ensure it is effective in its role:
- b) Setting directions and agendas for the Company and scheduling of meetings to enable the Board to perform its duties responsibly;
- c) Ensuring the proper conduct of meetings and accurate documentation of the proceedings;
- d) Ensuring the smooth and timely flow of information between the Board and Management;
- e) Ensuring compliance with internal polices and guidelines of the Company and high standards of corporate governance;
- Ensuring effective communication with shareholders through investors' relationship channels and timely announcements of f) Company's development; and
- g) Encouraging constructive relations between the Board and Management as well as between all directors.

In addition to the above duties, the Chairman will assume duties and responsibilities as may be required from time to time.

The Board has appointed Mr Soh Yew Hock as the Lead Independent Director to coordinate and lead the independent directors to provide a non-executive perspective and contribute to a balance of viewpoints on the Board. He is the principal liaison on board issues between the Independent Directors and the Chairman. He is available to shareholders where they have concerns which contact through the normal channels of the Chairman and Chief Executive Officer have failed to satisfactorily resolve or is considered inappropriate. The Lead Independent Director did not receive any query or request on any matters requiring his attention in FY2022.

The Board is satisfied that a clear division of responsibilities between the leadership of the Board and the executives responsible for managing the Group's business and no one individual should represent a considerable concentration of power.

### **Board Membership**

### Principle 4: The Board has a formal and transparent process for the appointment and re-appointment of directors, taking into account the need for progressive renewal of the Board.

The NC is established and it comprises 3 members, the majority of whom, including the Chairman, are independent non-executive directors. The Lead Independent Director, Mr Soh Yew Hock, is a member of the NC.

- Tengku Alwin Aziz Chairman :
- Member Soh Yew Hock :
- Member : Henry Maknawi

The NC is established for the purposes of ensuring that there is a formal and transparent process for all Board appointments. It has adopted written terms of reference defining its membership, administration and duties. Some of the duties of the NC include:

- (a) to make recommendations to the Board on all Board appointments, including development of a set of criteria for director appointments, which includes qualifications of director; ability to exercise sound business judgments, relevance to the Company and the industry and appropriate personal qualities;
- (b) to review and make recommendation to the Board on the succession plans for directors, in particular the appointment and/or replacement of the Chairman, the CEO and key management personnel;
- (c) to re-nominate directors having regard to the director's contribution and performance (e.g. attendance, participation and critical assessment of issues deliberated upon by the Board) including, if applicable, as an independent director;
- (d) to determine annually whether or not a director is independent;
- (e) to make recommendation to the Board on the process and criteria for evaluation of the performance of the Board, its board committees and Directors; and
- (f) to review and make recommendation to the Board on the training and professional development programmes for the Board and its Directors.

- i) Reviewed the criteria for evaluation of the performance of the Board
- ii) Reviewed the Board's performance for FY2022 on a collective basis
- iv) Annual review of the independence of the independent directors

The NC regards succession planning as an important part of corporate governance and has an internal process of succession planning for directors, the Chairman, the Chief Executive Officer and key management personnel to ensure the progressive and orderly renewal of Board membership and management team.

### Process for selection and appointment of new directors

The NC is responsible for identifying candidates and reviewing all nominations for the appointment of new directors.

Where an existing director chooses to retire or the need for a new director arises, either to replace a retiring director or to enhance the Board's strength, the NC, in consultation with the Board, evaluates and determines the selection criteria so as to identify candidates with the appropriate expertise and experience for the appointment as a new director. The selection criterion includes age, gender, qualification, skills, calibre, industry experience and financial literacy. The NC seeks potential candidates widely and beyond director/management recommendations and is empowered to engage external parties, such as professional search firms, to undertake research on or assessment of candidates as it deems necessary.

The NC then meets with the shortlisted potential candidates with the appropriate profile to assess suitability and to ensure that the candidates are aware of the expectation and the level of commitment required, before nominating the most suitable candidate to the Board for approval and appointment as director.

### Process for re-appointment of directors

The role of NC also includes the reviewing of the re-nomination of directors who retire by rotation, taking into consideration the director's integrity, independence, contribution and performance. The Constitution of the Company requires one-third of the directors to retire and subject themselves to re-election by the shareholders in every Annual General Meeting ("AGM"). In addition, the Company shall require all directors (including the Managing Director) to submit themselves for re-nomination and re-election at least once every three years. The Constitution of the Company also provides that a newly appointed director must retire and submit himself for re-election at the next AGM following his appointment. Thereafter, he is subject to be re-elected at least once every three years. A director who is due for retirement, shall abstain from voting on any resolution in respect of his re-nomination as a director. In this aspect, the NC has recommended and the Board has agreed for Tengku Alwin Aziz and Mr Soh Yew Hock to retire and seek re-election at the forthcoming AGM.

On an annual basis, the NC determines whether or not a director is independent, taking into account the Code definition of an "independent" director and guidance on relationships, the existence of which could interfere, or be reasonably perceived to interfere, with the exercise of the director's independent business judgement in the interest of the Group.

Each independent director is required to complete a Director's independence form to confirm his independence annually to confirm his independence based on the guidelines as set out in the Code. For FY2022, the NC carried out a review on the independence of each independent director based on the foregoing considerations, the respective Director's independence form and their actual performance on the Board and Board Committees. Having carried out their review, the NC is satisfied that the three Directors, who are non-executive, are independent.

The Board recognises that the Independent Directors may over time develop significant insights in the Group's businesses and operations, and can continue to provide noteworthy and valuable contribution to the Board. The independence of the Independent Directors must be based on the substance of their professionalism, integrity, objectivity and not merely based on the number of years which they have served on the Board. As such, the Board has not set a term of office for each of its independent directors so as to be able to retain the services of the directors as necessary.

iii) Reviewed and recommended to the Board the re-election of Tengku Alwin Aziz and Mr Soh Yew Hock as Directors

As at the end of FY2022, Mr Soh Yew Hock, Tengku Alwin Aziz and Mr Sim Idrus Munandar have served on the Board for more than nine years from the date of their first appointment. The Board has subjected their independence to a rigorous review before extending their tenure as directors. After due consideration and with the concurrence of the NC, the Board is of the view that Mr Soh Yew Hock, Tengku Alwin Aziz and Mr Sim Idrus Munandar have demonstrated strong independence of character and judgment over the years in discharging their duties and responsibilities as the Independent Directors of the Company with the utmost commitment in upholding the interests of the shareholders. Mr Soh Yew Hock, Tengku Alwin Aziz and Mr Sim Idrus Munandar do not represent any substantial shareholder of the Company and they are not accustomed or under an obligation whether formal or informal, to act in accordance with the directions, instructions or wishes of any shareholder. They have always been objective, frank and candid in expressing their opinions during meetings. They would raise queries, objectively debate and scrutinise issues in meeting discussion. They will also seek clarification as they deemed necessary, including direct access to the Management. In addition, Mr Soh Yew Hock, Tengku Alwin Aziz and Mr Sim Idrus Munandar had declared their independence and confirmed that they had no relationships with the Company or any of its related corporations which would affect or interfere with the exercise of their judgment.

Taking into account the above, and having weighed the need for the Board's refreshment against tenure for relative benefit, the Board is satisfied that Mr Soh Yew Hock, Tengku Alwin Aziz and Mr Sim Idrus Munandar have and will continue to exercise independent business judgment with the view to the best interests of the Company, notwithstanding the length of tenure of their service.

Pursuant to Rule 210(5)(d)(iii) of the Listing Manual of the SGX-ST, which will come into effect on 1 January 2022, a director will not be independent if, inter alia, he has been a director for an aggregate period of more than nine years and his continued appointment as an independent director has not been sought and approved in 2 separate resolutions by certain classes of shareholders (a "twotier shareholders' vote"). The continued appointment of Mr Soh Yew Hock, Tengku Alwin Aziz and Mr Sim Idrus Munandar as independent directors was approved by a two-tier shareholders' vote at the AGM of the Company duly held on 29 April 2021.

The NC ensures that new directors are aware of their duties and obligations. For re-nomination and re-appointment of directors, the NC takes into consideration the competing time commitments faced by directors and their ability to devote appropriate time and attention to the Company. Based on the Directors' commitments and contributions to the Company, which are also evident in their level of attendance and participation at Board and Board Committees meetings, the NC and the Board are satisfied that all Directors have adequately carry out their duties as Directors of the Company in FY2022.

The details of the Board members' directorship including the year of initial appointment and election are disclosed as follows:

Name of Director	Appointment	Date of Initial Appointment	Date of Last Re-election	Present Directorship in other Listed Companies	Previous Directorship in other Listed Companies (FY2020 to FY2022)
Henry Maknawi	Executive	30 May 2008	29 April 2021	PT Kencana Energi Lestari Tbk	-
Ratna Maknawi	Executive	26 September 2007	29 April 2022	-	-
Tengku Alwin Aziz	Independent and Non-Executive	30 May 2008	26 June 2020	-	PT Baramulti Suksessarana Tbk (as Independent Commissioner)
Soh Yew Hock	Independent and Non-Executive	30 May 2008	26 June 2020	-	-
				Samko Timber Limited	
	Independent and	30 September		PT Kencana Energi Lestari Tbk	
Sim Idrus Munandar	Non-Executive	2010	29 April 2021	PT Wintermar Offshore Marine Tbk (as Independent Commissioner)	-
Darwin Indigo	Non-Executive	26 April 2013	29 April 2022	-	-
Albert Maknawi	Executive	7 October 2020	29 April 2021	PT Kencana Energi Lestari Tbk (as President Commissioner)	-

#### **Board Performance**

### Principle 5: The Board undertakes a formal annual assessment of its effectiveness as a whole, and that of each of its board committees and individual directors.

The Board, through the NC, has used its best effort to ensure that directors appointed to the Board and the Board Committees, whether individually or collectively, possess the background, experience, knowledge in the business, competencies in finance and management skills critical to the Group's business. It has also ensured that each director, with his special contributions, brings to the Board an independent and objective perspective to enable sound, balanced and well-considered decisions to be made.

The NC has adopted a process for assessing the performance of the Board as a whole instead of individual assessment. The performance appraisal includes gualitative and guantitative factors including board structure, board processes, corporate strategy and planning, board performance and risk management and internal control etc.

The NC undertakes the Board performance appraisal annually. All Directors are requested on an annual basis to complete a Board assessment checklist designed to seek their views on the various performance criteria set by the Board, so as to assess the overall performance and effectiveness of the Board. The checklists are completed and submitted to the company secretary for collation and the consolidated responses are presented to the NC for review and discussion before making any recommendations to the Board. The performance criteria will not change from year to year unless they are deemed necessary and the Board is able to justify the changes. The key objective of the evaluation exercise is to obtain constructive feedback from each Director on the board procedures and processes and the changes which should be made to enhance the effectiveness of the Board. The responses are reviewed by the NC and discussed with Board members for determining areas of improvement.

The NC has decided unanimously, that the Directors will not be evaluated individually, as each member of the Board contributes in different aspects to the success of the Group, and therefore, it would be more appropriate to assess the Board as a whole. Following its review, the NC is of the view that the Board and its Board Committees operate effectively and despite multiple board representations in certain instance, each Director has been adequately contributing to the overall effectiveness and objectives of the Board.

The Board has not engaged any external facilitator in conducting the assessment of the Board's performance. Where relevant, the NC will consider such engagement.

### **REMUNERATION MATTERS**

**Procedures for Developing Remuneration Policies** 

Principle 6: The Board has a formal and transparent procedure for developing policies on director and executive remuneration, deciding his or her own remuneration.

The RC is established and it comprises 3 non-executive and independent directors.

Chairman	:	Sim Idrus Munandar
Member	:	Tengku Alwin Aziz
Member	:	Soh Yew Hock

The RC is established for the purposes of ensuring that there is a formal and transparent procedure for fixing the remuneration packages of individual directors and key management personnel. The overriding principle is that no director should be involved in deciding his own remuneration and the level of remuneration should be appropriate to attract, retain and motivate the executive directors to run the Company successfully and ensure that they are fairly rewarded for their individual contributions to overall performance. The RC will work within the principle that the remuneration should be structured so as to link rewards to corporate and individual performance.

### and for fixing the remuneration packages of individual directors and key management personnel. No director is involved in

The RC has adopted written terms of reference that defines its membership, roles and functions and administration. The duties of the RC are as follows:

- (a) to review and recommend to the Board, in consultation with senior management, a framework of remuneration for the Executive Directors, the CEO and key management personnel;
- (b) to review the remuneration packages of all managerial staff who are related to any director, CEO and/or substantial shareholder of the Company; and
- (c) to oversee the payment of fees to non-executive directors and to ensure, as far as is possible, that the quantum is commensurate with the non-executive directors' contribution to the Board and the Company.

A summary of the RC's activities during FY2022 is shown below:

- i) Reviewed and recommended to the Board the annual remuneration (including variable bonus to be granted) of the Executive Directors, the CEO and the key management personnel
- ii) Reviewed the remuneration of an employee who is an immediate family member of a Director, the CEO or a substantial shareholder and whose remuneration exceeded S\$100,000 for the financial year ended 31 December 2022
- iii) Reviewed and recommended to the Board the directors' fee for the financial year ended 31 December 2022

The RC considers all aspects of remuneration (including directors' fees, salaries, allowances, bonuses, benefits in kind and termination payments) and will aim to be fair and avoid rewarding poor performance. The RC also reviews the Company's obligations arising in the event of termination of the Executive Directors, the CEO and key management personnel's contracts of service, to ensure that such contract of service contain fair and reasonable termination clauses.

The RC, has explicit authority within its terms of reference to seek appropriate expert advice in the field of executive compensation outside the Company on remuneration matters where necessary. There being no specific necessity, the RC did not seek the service of an external remuneration consultant in FY2022.

### Level and Mix of Remuneration

Principle 7: The level and structure of remuneration of the Board and key management personnel are appropriate and proportionate to the sustained performance and value creation of the company, taking into account the strategic objectives of the Company.

The annual reviews of the compensation are carried out by the RC to ensure that the remuneration of the Executive Directors, CEO and key management personnel commensurate with their performance and that of the Company, giving due regard to the financial and commercial health and business needs of the Group. As part of its review, the RC ensures that the Directors, CEO and key management personnel are adequately but not excessively remunerated as compared to industry benchmarks and other comparable companies. The RC also ensures that the Independent and Non-Executive directors are not overly-compensated to the extent that their independence may be compromised.

The remuneration framework of the Executive Directors, CEO and key management personnel comprises mainly a fixed component and a variable component. In developing the framework, the RC has taken into consideration factors, such as the Company's performance, the economic scenario, market practices, the individual's duties and responsibilities and his contribution to the Company. The fixed component is paid in the form of a base salary. The variable component is paid in the form of a bonus, which is linked to Company and individual performance. This is structured to focus on achieving sustainable performance and create value in the short, medium and long term with the interests of shareholders and link rewards to corporate and individual performance, taking into account the strategic objectives and business model of the Group.

Non-executive Directors will be paid a fee for their board services and appointment to board committees, taking into account factors such as their level of contribution to the Board, the effort and time spent, and responsibilities of these Directors. While the remuneration frameworks are not subject to shareholders' approval, the directors' fees for the non-executive directors will be subjected to the approval of shareholders at AGMs.

No Director is involved in deciding his own remuneration. Each of the RC members abstains from deliberation and voting in respect of their own remuneration

The Company has no share-based compensation scheme or any long-term scheme involving the offer of shares or options in place. Whilst the Company currently does not have a share-based compensation scheme in place, it will consider the establishment of other forms of long-term incentive schemes, as and when appropriate.

The Company had entered into separate Service Agreements with the Executive Directors. The service agreements may be terminated by not less than six months' notice in writing served by either party on the other. The Group is of the view that it is not necessary to incorporate contractual provisions to allow it to reclaim incentive components of remuneration from Executive Directors, CEO and key management personnel in exceptional circumstances of misstatement of financial results, or of misconduct resulting in financial loss to the Group. The Executive Directors owe a fiduciary duty to the Company, and the Company should be able to avail itself to remedies against the Executive Directors in the event of such breach of fiduciary duties. In addition, the Company has in place alternative corporate governance practices described herein, such as the establishment of whistle-blowing policy, rigorous selection criteria of its directors and key management personnel, private discussions between the Independent Directors with the internal and external auditors and the granting of full access to all employees and documents of the Group to the Independent Directors, as checks and balances to prevent the occurrence of such instances.

#### Disclosure on Remuneration

setting remuneration, and the relationships between remuneration, performance and value creation.

### Remuneration of Directors and CEO of the Company

A breakdown, showing the level and mix of each individual director's and CEO's remuneration paid for the financial year ended 31 December 2022, is as follows:-

Remuneration Band	Fee <sup>(1)</sup> (%)	Salary & fixed allowance (%)	Bonus & incentives (%)	Other Benefits (%)	Total (%)
<u>\$\$250,001 to \$\$500,000</u>					
Henry Maknawi		97	0	3	100
Ratna Maknawi		99	0	1	100
Albert Maknawi		97	0	3	100
<u>\$\$250,000 and below</u>					
Tengku Alwin Aziz	100				100
Soh Yew Hock	100				100
Sim Idrus Munandar	100				100
Darwin Indigo (2)	100				100

(1) Directors' fees are payable after approval by shareholders in the 2023 AGM <sup>(2)</sup> The proposed fee for Mr Darwin Indigo, upon approval by shareholders in the 2023 AGM, will be paid to Wilmar International Limited

The Board believes that it is for the benefit of the Company that the actual remuneration of the Directors and CEO be kept confidential, due to the sensitive nature of such information.

### Principle 8: The Company is transparent on its remuneration policies, level and mix of remuneration, the procedure for

### Remuneration of Key Management personnel of the Group

The remuneration policy for key management personnel takes into consideration the responsibility and performance of individual personnel. The following table below sets out the remuneration of our key management personnel (who are not Directors and CEO of the Company) for the financial year ended 31 December 2022.

Remuneration Band	Number of Key Management personnel
S\$250.000 and below	4

In considering the disclosure of remuneration of the key management personnel of the Company, the Company has regarded the industry conditions in which the company operates as well as the confidential nature of such remuneration. The Company believes that full detailed disclosure of the remuneration of each key management personnel on a name basis as recommended by the Code would be prejudicial to the Company's interests and hamper its ability to retain and nurture the Company's talent pool. The aggregate remuneration of the top four key management personnel (who are not Directors or the CEO) for FY2022 is \$\$652,725. Save as disclosed above, there are no other key management personnel.

There is one employee who is an immediate family member of a Director, the CEO or a substantial shareholder and whose remuneration is in the band of \$\$200,000 to \$\$300,000 for the financial year ended 31 December 2022: Mr Eddy Maknawi, who is the brother of both Mr Henry Maknawi and Ms Ratna Maknawi.

The Board is of the opinion that the information as disclosed above would be sufficient for shareholders to have an adequate appreciation of the Company's compensation policies and practices and therefore does not intend to issue a separate remuneration report.

The Company currently does not have any share-based compensation scheme or any long-term incentive scheme involving the offer of shares or options for Executive Directors, CEO and key management personnel. The Company will consider the establishment of other forms of long-term incentive schemes, as and when appropriate.

### ACCOUNTABILITY AND AUDIT

**Risk Management and Internal Controls** 

Principle 9: The Board is responsible for the governance of risk and ensures that Management maintains a sound system of risk management and internal controls, to safeguard the interests of the company and its stakeholders.

The Board acknowledges that it is responsible for the governance of risks and the overall internal control framework, but recognises that no cost effective internal control system will preclude all errors and irregularities. A system is designed to manage rather than eliminate the risk of failure to achieve business objectives, and can provide only reasonable and not absolute assurance against the occurrence of material errors or poor judgment in decision-making.

The Board is assisted by the Risk Working Group ("RWG") which was formed in FY2012, as part of the Group's efforts to strengthen its risk management processes and framework. The RWG constitutes representatives from different business units in the Company.

The Group has put in place a documentation on its risk profile which summarizes the material risks faced by the Group, the appropriate risk rankings set for the respective risk and the countermeasures in place to manage or mitigate those risks. On an annual basis, the RWG will review the key risks identified, considered the relevance of these risks, identify new risks which may arise and assess the internal controls in place to mitigate such risks. The RWG will also carry out internal risk management exercise and report the findings and action plans to the ARC on an annual basis.

The RWG reviewed and assessed the adequacy and effectiveness of the Group's risk management and internal control systems that address the Group's financial, operational, compliance and information technology risks.

In addition, through the assistance of internal and external auditors, the ARC reviews and reports to the Board on the adequacy of the Company's system of internal controls and risk management, including financial, operational and compliance and information technology controls and to risk management policies and systems established by the Management. In assessing the effectiveness of internal controls, the AC ensures that the key objectives are met, material assets are safeguard and reliable financial information is prepared in compliance with applicable internal policies, laws and regulations.

### For FY2022, the Board has received:

- (a) assurance from the CEO and CFO that the Group's financial records have been properly maintained and the financial statements give a true and fair view of the Group's operations and finances; and
- (b) assurance from the CEO and the key management personnel who are responsible for the Group's risk management and operations.

Based on the internal control policies and procedures established and maintained by the Group, work performed by the external and internal auditors, as well as reviews performed by the RWG, the Board, with the concurrence of the ARC, is of the opinion that the risk management and internal control systems of the Group, addressing the financial, operational, compliance and information technology risks are adequate and effective as at 31 December 2022.

The Board remains committed to improve the Group's internal controls and will not hesitate to take necessary actions to ensure the adequacy and effectiveness of the Group's internal controls and risk management systems.

### Audit & Risk Management Committee

### Principle 10: The Board has an Audit Committee ("ARC") with written terms of reference which discharges its duties objectively.

The ARC comprises 3 members, all of whom, including the Chairman are non-executive and independent directors.

Chairman	:	Soh Yew Hock
Member	:	Tengku Alwin Aziz
Member	:	Sim Idrus Munandar

The Chairman, Mr Soh Yew Hock, has extensive experience in finance, commerce and industry. The other members of the ARC possess experience in finance and business management. At least two members have the appropriate accounting or related financial management experience or expertise.

The Board is of the opinion that the members of the ARC have sufficient financial management expertise and experience in discharging their duties. None of the members of the ARC is a former partner or director of the Company's external or internal auditors.

As a sub-committee of the Board of Directors, the ARC assists the Board in discharging their responsibility to safeguard the Group's assets, maintain adequate accounting records, and develop and maintain effective systems of internal control, with the overall objective of ensuring that our management creates and maintains an effective control environment in the Group. The ARC also reviews and supervises the internal audit functions of the Group.

The ARC provides a channel of communication between the Board, Management and the external auditors on matters relating to audit.

internal control systems that the Group's risk management and internal control systems in place were adequate and effective to address the financial, operational, compliance and information technology risks in the current scope of the Group's business

The ARC has adopted written terms of reference defining its membership, administration and duties. The duties and responsibilities of the ARC include:

- a) discuss with the external auditors, prior to the commencement of audit, the audit plan which states the nature and scope of the audit;
- b) discuss problems and concerns, if any, arising from the interim and final audits and any matters that the external auditors may wish to discuss with the ARC in the absence of the Management;
- c) review of interim and full year financial results, including review of the significant financial reporting issues and judgements so as to ensure the integrity of the financial statements of the Company and any formal announcements relating to the Company's financial performance;
- d) review at least annually the adequacy and effectiveness of the Company's internal controls and risk management systems;
- e) review the assurance from the CEO and CFO on the financial records and financial statements;
- f) review the independence and objectivity of the external auditors and make recommendations to the Board on: (i) the proposals to the shareholders on the appointment and removal of external auditors; and (ii) the remuneration and terms of engagement of the external auditors;
- g) review the adequacy, effectiveness, independence, scope and results of the external audit and the company's internal audit function;
- h) review of interested person transactions (as defined in the Chapter 9 of the Listing Manual of SGX-ST);
- i) review the policy and arrangements for concerns about possible improprieties in financial reporting or other matters to be safely raised, independently investigated and appropriately followed up on. The company publicly discloses, and clearly communicates to employees, the existence of a whistle-blowing policy and procedures for raising such concerns ; and
- j) any other functions that are requested by the Board, as may be required by statute or the Listing Manual.

Apart from the duties listed above, the ARC shall commission and review the findings of internal investigations into matters where there is any suspected fraud or irregularity, or failure of internal controls or infringement of any Singapore law, rule or regulation which has or is likely to have a material impact on the Group's operating results and/or financial position.

In discharging the above duties, the ARC confirms that it has full access to and co-operation from Management and is given full discretion to invite any Director to attend its meetings. In addition, the ARC has also been given reasonable resources to enable it to perform its functions properly.

The Company has implemented a whistle-blowing policy, which serves to encourage and provide a channel to employees to report in good faith and in confidence, concerns about possible improprieties. The objective of such arrangement is to ensure independent investigation of such matters and appropriate follow-up action. Details of the whistle blowing policy, together with the dedicated whistle blowing communication channels (such as emails address and telephone contacts) have been made available to all employees. It has a well-defined process which ensures independent investigation of issues/concerns raised and appropriate follow-up action, and provides assurance that identity of whistleblower is kept confidential and the whistleblower will be protected from reprisal within the limits of the law or victimisation for whistle-blowing in good faith.

The ARC is responsible for oversight and monitoring of whistleblowing and will report to the Board on such matters at the Board meetings.

The ARC also considered the key audit matters (KAMs) reported by the external auditors. The KAMs included those relating to (a) valuation of the biological assets; (b) deferred tax assets and (c) assessment of impairment allowance on cost of investments in subsidiaries. The ARC and the external auditors discussed these two KAMs and other audit matters, their reasons for justifying them as KAMs and the approach they took in their audit of these account balances.

The ARC considered the analytical and assurance work by Management that supports the significant judgements and estimates in the financial statements.

### Valuation of biological assets

The Management made certain judgements on the accounting estimates and assumptions used in the valuation of biological assets as disclosed in Note 21 of the financial statements. These were discussed with the Management and the external auditors so as to be satisfied as to relevance of the assumptions applied in the measurement of the fair value of the biological assets. Management also engaged an independent valuer for assistance in measuring the fair value. The ARC was satisfied with the Management's approach and subsequent recognition of biological assets at fair value.

### Deferred tax assets

The Group has significant tax loss carryforwards as disclosed in Note 11D of the financial statements. Recognition of a deferred tax asset relating to these tax loss carryforwards is only made when it is probable that they will be utilised in the future and it is therefore dependent on the entities expected future taxable profits in Indonesia for five subsequent reporting years. This involves significant judgements and assumptions regarding future performance and the ability to utilise the tax losses. For the plantation subsidiaries that are in the immature and young nature stage such judgement is still required to support the recognition of the deferred tax assets in relation to future taxable profits. This is supported by forecasted results of the relevant subsidiaries, prepared by the Management and reviewed by the Board. The ARC was satisfied with the Management's approach and subsequent recognition of a deferred tax asset in relation to the subsidiaries.

### Assessment of impairment allowance on cost of investments in subsidiaries

Management made certain assumptions in their assessment of impairment allowance as disclosed in Note 17 to the financial statements. This is supported by forecasted results of the relevant subsidiaries, prepared by the Management and reviewed by the Board. These were discussed with the Management and external auditors. The ARC was satisfied with the management's approach and assessment that no impairment is required.

The ARC reviews the scope and results of the audit carried out by the external auditors, the cost effectiveness of the audit, and the independence and objectivity of the external auditors. The ARC undertook a review of the independence and objectivity of the external auditors, RSM Chio Lim LLP ("RSM"), through discussions with external auditors, as well as reviewing the non-audit services provided and the fees paid to them. A breakdown of the fees in total for audit and non-audit services is set out on page 75 of this annual report. Based on the review, the ARC is of the opinion that RSM is independent for the purpose of the Group's statutory audit. In reviewing the nomination of RSM for re-appointment for the financial year ending 31 December 2023, the ARC has considered the adequacy of resources, experience and competence of RSM, and has taken into account the Accounting and Corporate Regulatory Authority's (ACRA) Audit Quality indicators Framework relating to RSM at the firm level and on the audit engagement level. Consideration was also given to the experience of the engagement partner and key team members in handling the audit. On the basis of the above, the ARC is satisfied with the standard and quality of work performed by RSM. It has recommended to the Board the nomination of RSM for reappointment as external auditors at the forthcoming AGM of the Company.

The Company has complied with Rules 712, 715 and 716 of the Listing Manual issued by Singapore Exchange Securities Trading Limited in relation to the appointment of its external auditors.

The ARC is aware that internal audit function is essential to assist in obtaining the assurance it requires regarding the effectiveness of the system of internal control.

The Company currently has an in-house internal audit department for reviewing and implementing appropriate internal accounting controls, risk management and good corporate governance. The internal auditor ("IA") is guided by the International Standards for the Professional Practice of Internal Auditing (IIA Standards) issued by the Institute of Internal Auditors. The IA reports directly to the ARC.

The IA employs suitably qualified and experienced independent personnel to provide audit and consulting services. They have the requisite experience, possess a recognised degree in accountancy or an equivalent professional qualification such as Qualified Internal Auditor certification. The Head of the IA has 20 years of audit experience across operational, financial and IT domains. Training and development programme is in place to ensure that the internal auditors are equipped with technical knowledge and skill sets that are appropriate and relevant.

The ARC reviews and approves the internal audit scope and plan to ensure that there is sufficient coverage of the Group's activities. The internal control weaknesses identified during the internal audit reviews, the recommended corrective actions and Management's responses are reported to the ARC on a quarterly basis.

The ARC has assessed the adequacy, effectiveness and independence of the IA and is satisfied that the IA is independent, effective and adequately resourced.

A summary of the ARC's activities during FY2022 is shown below:

- i) Reviewed the Group's financial performance, internal and external audit reports
- ii) Reviewed with the Management and the external auditors, the financial results of the Group before submitting them to the Board for its approval and announcement of the financial results
- iii) Conducted an annual review of the volume of non-audit services provided by the external auditors to ensure that the nature and extent of such services will not prejudice the independence and objectivity of the auditors before recommending their re-nomination to the Board. A breakdown of the fees in total for audit and non-audit services is set out in the Notes to the Financial Statement on page 75 of this annual report. The ARC is satisfied with their independence and has recommended the re-appointment of the external auditors at the forthcoming Annual General Meeting of the Company.
- iv) Reviewed the adequacy of the resources, experience of the external auditors and of the audit engagement partner assigned to the audit. The ARC is satisfied that the external auditors are able to meet their audit obligations.
- v) The ARC met with the internal auditors and the external auditors, without the presence of Management.
- vi) The external auditors updated the ARC on changes and updates to the accounting standards, and other issues which might have a direct impact on the financial statements of the Group.

### SHAREHOLDER RIGHTS AND ENGAGEMENT

### Shareholder Rights and Conduct of General Meetings

Principle 11: The company treats all shareholders fairly and equitably in order to enable them to exercise shareholders' rights and have the opportunity to communicate their views on matters affecting the company. The company gives shareholders a balanced and understandable assessment of its performance, position and prospects.

The Company's corporate governance practices promote fair and equitable treatment of all shareholders. To facilitate shareholders' ownership rights, the Company ensures that all material information is disclosed on a comprehensive and timely basis via SGXNET and the Company's website, especially information pertaining to the Group's business development and financial performance which could have a material impact on the share price of the Company, so as to enable shareholders to make informed decisions in respect of their investments in the Company.

Shareholders are informed of general meetings through notices published in the newspaper and the Company's announcements and press releases via SGXNET as well as through reports and circulars sent to all shareholders. They are given the opportunity to participate effectively and vote at general meetings of the Company. All shareholders are entitled to vote in accordance with the established voting rules and procedures. The Company conducted poll voting for all resolutions tabled at the general meetings. The rules, including the voting process, were explained by the scrutineers at such general meetings.

The Constitution of the Company allows each shareholder to appoint up to two proxies to attend general meetings. Under the Companies Act 1967, a member who is defined as a "relevant intermediary" may appoint more than 2 proxies to attend and participate in general meetings. Relevant intermediary includes corporations holding licenses in providing nominee and custodial services and CPF Board which purchases shares on behalf of the CPF investors.

The Company's annual report which gives shareholders a balanced and understandable assessment of its performance, position and prospects, is available on its corporate website. The notice is also published in the local newspaper and made available on the SGXNET and the Company's website. Participation of shareholders is encouraged at the Company's general meetings. Resolutions tabled at general meetings are on each substantially separate issue. Each item of special business included in the notice of meeting will be accompanied by the relevant explanatory notes. This is to enable the shareholders to understand the nature and effect of the proposed resolutions.

To facilitate voting by shareholders, the Company's Constitution allows shareholders to appoint up to two proxies to attend and vote at the same general meeting. The Board of Directors (including the Chairman of the respective Board committees), Management, as well as the external auditors will attend the Company's Annual General Meeting to address any questions that shareholders may have. The attendance of the Directors at the last AGM is set out under Principle 1 of this report.

The Board is of the view that absentia voting at general meeting may only be possible following careful study to ensure that the integrity of the information and authentication of the identify of shareholders through the web is not compromised.

The Company will be conducting the 2023 AGM via electronic means and arrangements will be made for shareholders to participate fully at the meeting by (i) real-time electronic voting and (ii) real-time electronic communication at the meeting. Further information is set out in the notice of the AGM dated 13 April 2023.

Substantial and relevant comments or queries from shareholders relating to the agenda of the AGM together with responses from the Board and the Management will be prepared by the Company.

The minutes of all general meetings are posted on the Company's corporate website as soon as practicable. The minutes include comments and questions received from shareholders, together with responses from the Board and the Management, as well as details of the proceedings. For the AGM of the Company held on 29 April 2022, the Company had published the minutes of the AGM on its corporate website and the SGXNET within one month from the conclusion of the AGM.

All resolutions at general meetings of the Company will be put to vote by poll so as to better reflect shareholders' shareholding interest and ensure greater transparency. The results of the poll voting on each resolution tabled will be announced after the general meetings via SGXNET and the Company's website.

The Company does not have a fixed dividend policy at present. The frequency and amount of dividends declared each year will take into consideration the Group's profit growth, cash position, projected capital requirements for business growth and other factors as the Board may deem appropriate. In view of the current market condition, the Board has decided not to recommend a dividend for the financial year ended 31 December 2022.

### **Engagement with Shareholders**

Principle 12: The Company communicates regularly with its shareholders and facilitates the participation of shareholders during general meetings and other dialogues to allow shareholders to communicate their views on various matters affecting the company.

The Company endeavours to communicate regularly, effectively and fairly with its shareholders. Timely, as well as, detailed disclosure is made to the public in compliance with SGX-ST guidelines. The Company does not practise selective disclosure. All price sensitive information is announced on the SGXNET on a timely basis.

Financial results are published via SGXNET and are usually followed by a news release. Price sensitive information is first publicly released, either before the Company meets with any group of investors or analysts or simultaneously with such meetings. Financial results are announced or issued within the mandatory period and are available on the Company's website. The Company does not practise selective disclosure.

Shareholders are encouraged to attend and raise questions to the directors at the Company's general meetings. At these meetings, shareholders are given the opportunity to express their views and raise issues either formally or informally. These meetings provide opportunities for the Board to engage with shareholders and solicit their feedback.

The Company's website at http://www.kencanaagri.com is also another channel to solicit and understand the views of the shareholders.

### Engagement with Stakeholders

### Principle 13: The Board adopts an inclusive approach by considering and balancing the needs and interests of material stakeholders, as part of its overall responsibility to ensure that the best interests of the company are served.

The Board considers ongoing stakeholder engagement as an important activity to develop effective management strategies and pursue sustainable business practices. The Company's approach to stakeholder engagement is to ensure that it has a good understanding of the key stakeholders' concern and expectation, and develop practical and responsive sustainability strategies. In its pursuit of sustainable business practices, the Group has regularly engaged its stakeholders in the implementation of various initiatives and programs that ensure the sustainability of its business, the environment, and society.

The stakeholders have been identified as entities or individuals who are either directly or indirectly involved in the Group's business, have specific interests in the Group and may be significantly impacted by how the Group operates. The key stakeholders include the shareholders, customers, employees, non-governmental organizations, industry groups, and government agencies. The Company identifies and prioritizes issues based on the impact of its business on stakeholders or the potential impact on its business from stakeholders' view and action.

Having identified the stakeholders and the material issues, the Company has provided the necessary guidance on the key areas of focus and the prioritisation of resources for the various sustainability initiatives.

In 2022, the Group received an award from The Ministry of Agriculture of the Republic of Indonesia for the Group's support in Disaster Relief Program for Cianjur Earthquake. Group also supported local government in Kalimantan to hold the first Erau Adat Benua Tuha celebration post-pandemic to preserve and promote local tradition for future generation. Moreover, the Group has also continued to assist local community through its community development program such as "Kebun Apotek Hidup", "Taman Gizi" as well as providing trainings for woven crafting.

More details on these are available in the 2022 Sustainability Report.

The Company will also make available all media releases, financial results, annual reports, SGXNET announcements and other corporate information relating to the Group in the "Investor Relations" section of its corporate website http://www.kencanaagri.com.

### **DEALING IN SECURITIES**

The Company has devised and adopted its own internal Code of Conduct on dealing in the securities of the Company (the "Code"). This code will provide guidance to the Group's directors and employees on their dealings in its securities. The key guidelines are:

- Directors and key officers are prohibited from trading in the Company's securities during the period commencing one month ("prohibition period") before the announcement of the Company's half year and full year financial statements and the prohibition ends on the day of the results announcement. If the Company announces guarterly financial statements, the prohibition period will commence two weeks before the announcement of the Company's financial statements for each of the first three guarters: and one month before the announcement of the Company's full year financial statement and prohibition period shall end on the day of the results announcement.
- Directors and key officers should not deal in the Company's securities on short-term consideration.
- Directors and key officers are required to observe the insider trading laws under the Securities and Futures Act 2001 at all times even when engaging in dealings of securities within the non-prohibitory periods. To enable the Company to monitor such share transactions, Directors and key officers are required to report to the Company whenever they deal in the Company's securities.

The Company has complied with the Code for the financial year ended 31 December 2022.

### INTERESTED PERSON TRANSACTIONS

The Company has adopted internal guidelines in respect of any transactions with interested persons and has set out the procedures for review and approval of the Company's interested person transactions. The main objective is to ensure that all interested person transactions are conducted on arm's length basis and on normal commercial terms and will not be prejudicial to the interests of our shareholders.

The Company monitors all its interested person transactions closely and all interested person transactions are subject to review by the ARC on a quarterly basis.

The aggregate value of interested person transactions for the financial year ended 31 December 2022 is as follows:-

Name of interested person	Nature of relationship	Aggregate value of all interested person transactions during the period under review (excluding transactions less than \$\$100,000 and transactions conducted under shareholders' mandate pursuant to Rule 920)	Aggregate value of all interested person transactions conducted under shareholders' mandate pursuant to Rule 920 (excluding transactions less than \$\$100,000)
		FY 2022	FY 2022
		<u>US\$'000</u>	<u>US\$'000</u>
Wilmar Group (1) (Sales)	Controlling shareholder	-	8,479
PT Berkat Wahana Sukses <sup>(2)</sup> (Services received, shareholders' mandate obtained at EGM held	Associate of Maknawi family		
on 29 April 2019)		-	2,353

<sup>(1)</sup> In respect of transactions conducted pursuant to General Mandate for transactions with Willmar Group

<sup>(2)</sup> In respect of transactions conducted pursuant to Specific Mandate for transactions PT Berkat Wahana Sukses.

Save as disclosed above, pursuant to Rule 1207(8) of the Listing Manual of the SGX-ST, there was no material contract involving the interests of any director or controlling shareholder entered into by the Company or any of its subsidiaries, either still subsisting at the end of the financial year or if not then subsisting, which was entered into since the end of the previous financial year.

Aggregate value of all interested

### ADDITIONAL INFORMATION ON DIRECTORS NOMINATED FOR RE-ELECTION

Pursuant to Rule 720(6) of the SGX-ST Listing Manual, the information as set out in Appendix 7.4.1 to the SGX-ST Listing Manual relating to Tengku Alwin Aziz and Mr Soh Yew Hock, being the Directors who are retiring in according with the Company's Constitution at the forthcoming AGM, is set out below:

Name of Director	Tengku Alwin Aziz	Mr Soh Yew Hock
Date of Appointment	30 May 2008	30 May 2008
Date of last re-appointment (if applicable)	26 June 2020	26 June 2020
Age	80	78
Country of principal Residence	Indonesia	Singapore
The Board's comments on this appointment (including rationale, selection criteria, and the search and nomination process)	The NC has recommended and the Board has agreed for Tengku Alwin Aziz to retire and seek re-election at the forthcoming AGM.	The NC has recommended and the Board has agreed for Mr Soh Yew Hock to retire and seek re-election at the forthcoming AGM.
Whether appointment is executive, and if so, the area of responsibility	Non-Executive	Non-Executive
Job Title (e.g. Lead ID, AC Chairman, AC Member etc.)	<ul> <li>Chairman, Nominating Committee</li> <li>Member, Audit &amp; Risk Management Committee</li> <li>Member, Remuneration Committee</li> </ul>	<ul> <li>Lead Independent Director</li> <li>Chairman, Audit Committee</li> <li>Member, Remuneration Committee</li> <li>Member, Nominating Committee</li> </ul>
Professional Qualifications	Chartered Accountant	<ul> <li>Fellow, Institute of Chartered Accountants, Singapore</li> <li>Fellow, CPA (Australia)</li> <li>Fellow, Certified Chartered Accountant, UK</li> <li>Fellow, Chartered Institute of Marketing, UK</li> <li>Fellow, Singapore Institute of Directors</li> <li>Advanced Management Program, Harvard University</li> </ul>
Working experience and occupation(s) during the past 10 years	<ul> <li>Non-Executive and Independent Director of Kencana Agri Limited</li> <li>Non-Executive and Independent Director and Chairman of Audit Committee of PT. Baramulti Suksessarana (TBK)</li> <li>Non-Executive and Independent Director and Chairman of Audit Committee of PT. PP London Sumatra Indonesia (TBK)</li> </ul>	<ul> <li>Lead Independent Director and Chairman of Audit &amp; Risk Committee of Japan Residential Assets Manager Limited</li> <li>Lead Independent Director and Chairman of Audit &amp; Risk Committee of HTL Corporation Limited</li> <li>Chairman of C.K. Tang Limited</li> <li>Director and Chairman of Audit &amp; Risk Committee of Tang Holdings Pte Ltd</li> <li>Deputy Chairman of Audit &amp; Risk Committee of Abilities Beyond Limitations and Expectations Limited (Charity)</li> </ul>
Shareholding interest in the listed issuer and its subsidiaries	418,970 shares	50,000 shares held in the name of DBS Nominees Pte Ltd

Name of Director	Tengku Alwin Aziz
Any relationship (including immediate family relationships) with any existing director, existing executive officer, the issuer and/or substantial shareholder of the listed issuer or of any of its principal subsidiaries	Nil
Conflict of interest (including any competing business)	Nil
Undertaking (in the format set out in Appendix 7.7) under Rule 720(1) has been submitted to the listed issuer	Yes
Other Principal Commitments including Directorships · Past (for the last 5 years) · Present	Directorships PT. Baramulti Suksessarana Directorships Nil
10 years, an application or a petition under any bankruptcy law of any	
was a partner at the time when he was a partner or at any time within 2 years from the date he ceased to be a partner?	
(b) Whether at any time during the last 10 years, an application or a petition under any law of any jurisdiction was filed against an entity (not being a partnership) of which he was a director or an equivalent person or a key executive, at the time when he was a director or an equivalent person or a key executive of that entity or at any time within 2 years from the date he ceased to be a director or an equivalent person or a key executive of that entity, for the winding up or dissolution of that entity or, where that entity is the trustee of a business trust, that business trust, on the ground of insolvency?	No

	Mr Soh Yew Hock
	Nil
	Nil
	Yes
ssarana (TBK)	Directorships Nil Directorships C.K. Tang Limited Tang Holdings Private Limited
ector, chief executive of answer to any question	ficer, chief financial officer, chief operating is "yes", full details must be given.
	No
	No
	No

Name of Director	Tengku Alwin Aziz	Mr Soh Yew Hock
(d) Whether he has ever been convicted of any offence, in Singapore or elsewhere, involving fraud or dishonesty which is punishable with imprisonment, or has been the subject of any criminal proceedings (including any pending criminal proceedings of which he is aware) for such purpose?	No	No
(e) Whether he has ever been convicted of any offence, in Singapore or elsewhere, involving a breach of any law or regulatory requirement that relates to the securities or futures industry in Singapore or elsewhere, or has been the subject of any criminal proceedings (including any pending criminal proceedings of which he is aware) for such breach?	No	No
(f) Whether at any time during the last 10 years, judgment has been entered against him in any civil proceedings in Singapore or elsewhere involving a breach of any law or regulatory requirement that relates to the securities or futures industry in Singapore or elsewhere, or a finding of fraud, misrepresentation or dishonesty on his part, or he has been the subject of any civil proceedings (including any pending civil proceedings of which he is aware) involving an allegation of fraud, misrepresentation or dishonesty on his part?	No	No
(g) Whether he has ever been convicted in Singapore or elsewhere of any offence in connection with the formation or management of any entity or business trust?	No	No
(h) Whether he has ever been disqualified from acting as a director or an equivalent person of any entity (including the trustee of a business trust), or from taking part directly or indirectly in the management of any entity or business trust?	No	No
<ul> <li>(i) Whether he has ever been the subject of any order, judgment or ruling of any court, tribunal or governmental body, permanently or temporarily enjoining him from engaging in any type of business practice or activity?</li> </ul>	No	No

Name of Director	Tengku Alwin Aziz	Mr Soh Yew Hock
(j) Whether he has ever, to his knowledge, been concerned with the management or conduct, in Singapore or elsewhere, of the affairs of :-	No	No
<ul> <li>any corporation which has been investigated for a breach of any law or regulatory requirement governing corporations in Singapore or elsewhere; or</li> </ul>		
<ul> <li>any entity (not being a corporation) which has been investigated for a breach of any law or regulatory requirement governing such entities in Singapore or elsewhere; or</li> </ul>		
<ul> <li>iii. any business trust which has been investigated for a breach of any law or regulatory requirement governing business trusts in Singapore or elsewhere; or</li> </ul>		
iv. any entity or business trust which has been investigated for a breach of any law or regulatory requirement that relates to the securities or futures industry in Singapore or elsewhere in connection with any matter occurring or arising during that period when he was so concerned with the entity or business trust?		
(k) Whether he has been the subject of any current or past investigation or disciplinary proceedings, or has been reprimanded or issued any warning, by the Monetary Authority of Singapore or any other regulatory authority, exchange, professional body or government agency, whether in Singapore or elsewhere?	No	No
Any prior experience as a director of a listed Company? If yes, please provide details of prior experience. If no, please state if the director has	Yes Tengku Alwin Aziz is currently a director of Kencana Agri Limited.	Yes Mr Soh Yew Hock is currently a director Kencana Agri Limited and a past director the following companies listed on the SC ST previously:
attended or will be attending training on the roles and responsibilities of a director of a listed issuer as prescribed by the Exchange. Please provide details of relevant experience and the nominating committee's reasons for not requiring the director to undergo training as prescribed by the Exchange (if applicable).		<ul> <li>Japan Residential Assets Manage Limited (Manager of Saizen REIT)</li> <li>HTL International Holdings Limited</li> <li>Asia Dekor Holdings Limited</li> <li>WBL Corporation Limited</li> <li>MFS Technology Ltd</li> <li>Goodpack Limited</li> <li>Wearnes International (1994) Limited</li> </ul>

## Statement by Directors

The directors of the company are pleased to present the accompanying audited financial statements of the company and of the group for the reporting year ended 31 December 2022.

### 1. Opinion of the directors

In the opinion of the directors,

- and when they fall due.

The board of directors approved and authorised these financial statements for issue.

2. Directors

The directors of the company in office at the date of this statement are:

Henry Maknawi Tengku Alwin Aziz Ratna Maknawi Soh Yew Hock Sim Idrus Munandar Darwin Indigo Albert Maknawi

#### 3. Directors' interests in shares and debentures

The directors of the company holding office at the end of the reporting year had no interests in shares in or debentures of the company or other related body corporate as recorded in the register of directors' shareholdings kept by the company under section 164 of the Companies Act 1967 (the "Act") except as follows:

Name of directors and companies in which interests are held	At beginning of the reporting year	At end of the reporting year	At beginning of the reporting year	At end of the reporting year
		Number of shar	es of no par value	
<u>Kencana Holdings Pte. Ltd.</u>	Direct ir	nterest	Deemed	interest
(The ultimate parent company)				
Henry Maknawi	31,056,776	31,056,776	_	_
Ratna Maknawi	5,172,551	5,172,551	135,932	135,932
Albert Maknawi	2,103,362	2,103,362	_	_
Tengku Alwin Aziz	1,595,406	1,595,406		
Kencana Agri Limited				
(The company)				
Henry Maknawi	1,774,970	1,774,970	152,555,224	152,555,224
Ratna Maknawi	-	-	1,416,530	1,416,530
Tengku Alwin Aziz	418,970	418,970	-	
Soh Yew Hock	_	_	50,000	50,000
Albert Maknawi		-	2,561,380	2,561,380

The directors' interests as at 21 January 2023 were the same as those at the end of the reporting year.

### **Financial Statements** Contents

- **45** Statement by Directors
- 48 Independent Auditor's Report
- 52 Consolidated Statement of Profit or Loss and Other Comprehensive Income
- **53** Statements of Financial Position
- Statements of Changes in Equity 54
- Consolidated Statement of Cash Flows 55
- **56** Notes to the Financial Statements

(a) the accompanying financial statements and the consolidated financial statements are drawn up so as to give a true and fair view of the financial position and performance of the company and, of the financial position and performance of the group for the reporting year covered by the financial statements or consolidated financial statements; and

(b) at the date of the statement, there are reasonable grounds to believe that the company will be able to pay its debts as

## Statement by Directors (Cont'd)

#### Arrangements to enable directors to acquire benefits by means of the acquisition of shares and debentures 4.

Neither at the end of the reporting year nor at any time during the reporting year did there subsist arrangements to which the company is a party, being arrangements whose objects are, or one of whose objects is, to enable directors of the company to acquire benefits by means of the acquisition of shares in or debentures of the company or any other body corporate.

#### Options 5.

During the reporting year, no option to take up unissued shares of the company or other body corporate in the group was granted.

During the reporting year, there were no shares issued by virtue of the exercise of an option to take up unissued shares.

At the end of the reporting year, there were no unissued shares under option.

#### Independent auditor 6.

RSM Chio Lim LLP has expressed willingness to accept re-appointment.

#### Report of audit and risk management committee 7.

The members of the audit and risk management committee at the date of this report are as follows:

Soh Yew Hock	(Chairman of audit and risk management committee and Lead Independent Director)
Tengku Alwin Aziz	(Vice Chairman and Independent Director)
Sim Idrus Munandar	(Independent Director)

The audit and risk management committee performs the functions specified by section 201B (5) of the Act. Among other functions, it performed the following:

- Reviewed with the independent external auditor their audit plan.
- Reviewed with the independent external auditor their evaluation of the company's internal accounting controls relevant to their statutory audit, and their report on the financial statements and the assistance given by management to them.
- Reviewed with the internal auditor the scope and results of the internal audit procedures (including those relating to financial, operational and compliance controls and risk management) and the assistance given by the management to the internal auditor.
- Reviewed the financial statements of the group and the company prior to their submission to the directors of the company for adoption.
- Reviewed the interested person transactions (as defined in Chapter 9 of the Singapore Exchange Securities Trading Limited's Listing Manual).

Other functions performed by the audit and risk management committee are described in the report on corporate governance included in the annual report of the company. It also includes an explanation of how independent auditor objectivity and independence is safeguarded where the independent auditor provides non-audit services.

The audit and risk management committee has recommended to the board of directors that the independent auditor, RSM Chio Lim LLP, be nominated for re-appointment as the independent auditor at the next annual general meeting of the company.

Based on the internal controls established and maintained by the company, work performed by the internal and external auditors, and reviews performed by management, other committees of the board and the board, the audit and risk management committee and the board are of the opinion that the company's internal controls, addressing financial, operational and compliance risks, are adequate as at the end of the reporting year 31 December 2022.

#### 9. Subsequent developments

As announced on 23 November 2021, the company and two of its indirect wholly-owned subsidiaries, PT Alamraya Kencana Mas and PT Langgeng Nusa Makmur, entered into a Conditional Share Sale and Purchase Agreement with PT Central Cipta Murdaya for the sale of 100% of the issued and paid-up share capital of PT Karunia Alam Makmur.

Following the approval of shareholders of the company at the Extraordinary General Meeting held on 23 December 2022, the transaction was completed on 17 February 2023.

There are no other significant developments subsequent to the release of the group's and the company's preliminary financial statements, as announced on 27 February 2023, which would materially affect the group's and the company's operating and financial performance as of the date of this report.

On behalf of the directors

Henry Maknawi Director

29 March 2023



Ratna Maknawi Director

# Independent Auditor's Report

to the Members of KENCANA AGRI LIMITED

### Report on the audit of the financial statements

### Opinion

We have audited the accompanying financial statements of Kencana Agri Limited (the "company") and its subsidiaries (the "group"), which comprise the consolidated statement of financial position of the group and the statement of financial position of the company as at 31 December 2022, and the consolidated statement of profit or loss and other comprehensive income, statement of changes in equity and statement of cash flows of the group, and statement of changes in equity of the company for the reporting year then ended, and notes to the financial statements, including accounting policies.

In our opinion, the accompanying consolidated financial statements of the group and the statement of financial position and statement of changes in equity of the company are properly drawn up in accordance with the provisions of the Companies Act 1967 (the "Act") and Singapore Financial Reporting Standards (International) ("SFRS (I)") so as to give a true and fair view of the consolidated financial position of the group and the financial position of the company as at 31 December 2022 and of the consolidated financial performance, consolidated changes in equity and consolidated cash flows of the group and the changes in equity of the company for the reporting year ended on that date.

### **Basis for opinion**

We conducted our audit in accordance with Singapore Standards on Auditing ("SSAs"). Our responsibilities under those standards are further described in the auditor's responsibilities for the audit of the financial statements section of our report. We are independent of the company in accordance with the Accounting and Corporate Regulatory Authority ("ACRA") Code of Professional Conduct and Ethics for Public Accountants and Accounting Entities ("ACRA Code") together with the ethical requirements that are relevant to our audit of the financial statements in Singapore, and we have fulfilled our other ethical responsibilities in accordance with these requirements and the ACRA Code. We believe that the audit evidence we have obtained is sufficient and appropriate to provide a basis for our opinion.

### Key audit matters

Key audit matters ("KAMs") are those matters that, in our professional judgement, were of most significance in our audit of the financial statements of the current reporting year. These matters were addressed in the context of our audit of the financial statements as a whole, and in forming our opinion thereon, and we do not provide a separate opinion on these matters.

### Valuation of biological assets:

Please refer to Note 2A on accounting policies; Note 2C on critical judgements, assumptions and estimation uncertainties; and Note 21 on biological assets and the annual report on the section on the audit and risk management committee's views and responses to the reported KAMs.

SFRS(I) 1-41 requires that the produce growing on bearer plants (fresh fruit bunches or "FFB") to be measured at fair value less costs to sell at the point of harvest.

We focused on the valuation of biological assets as the fair value measurement requires the use of significant accounting estimates, assumptions and judgement by management as well as their agronomist. Significant components of fair value measurement were determined using assumptions and estimates such as the yield of oil palm trees, annual discount rate and projected selling prices of FFB. Any changes in fair values of these biological assets might significantly affect the group's profit and carrying value of the biological assets. The external valuation reports have highlighted estimation uncertainties arising from COVID-19, and consequently, a higher degree of caution should be exercised when relying upon the valuation. The valuations are based on the information available as at the date of valuations.

Our audit procedures and the audit procedures of the component auditors on biological assets included site visits and substantive testing of management's projections against underlying documentation. Management engaged an independent valuer to perform the valuation exercise on the biological assets (the un-harvested FFB). With the assistance of our internal valuation specialist, we assessed the capabilities, objectivity and competence of the independent valuer. We also considered the assumptions in the input data made by management and the independent valuer through discussions with management and comparisons to industry peers.

We also assessed the adequacy of the disclosures included in the financial statements

### Key audit matters (cont'd)

### Deferred tax assets:

Please refer to Note 2A on accounting policies; Note 2C on critical judgements, assumptions and estimation uncertainties; Note 11 on income tax and the annual report on the section on the audit and risk management committee's views and responses to the reported KAMs.

Substantially all of the group's operations are located in Indonesia. Due to the complexity of the tax legislation in Indonesia in which the significant subsidiaries of the group operate, management is required to exercise a degree of judgement as to the application of corporate tax laws and the recoverability of deferred tax assets. The amount of deferred tax assets recognised and the amount of unrecognised tax losses are disclosed in Note 11 to the financial statements. For Indonesian companies, the realisation of the future income tax benefits from tax loss carryforwards is available for a period of 5 years subject to the conditions imposed by Indonesian laws. Management makes a number of judgements on the future profitability of the significant subsidiaries of the group when recognising deferred tax assets on tax loss carryforwards and other items. The tax reconciliation is included in Note 11 to the financial statements.

Our audit procedures and the audit procedures of the component auditors included the assessment and testing of management's assumptions to determine if it is probable that sufficient taxable income will be available in the future to utilise the deferred tax assets, comparing the consistency of management's profit forecasts with those included in the budgets approved by the directors, assessment of the reasonableness of management's assumptions used in the estimation of future profitability by comparing past forecasted results against actual results and by comparing the key assumptions such as projected selling prices, FFB yield rates, extraction rates, inflation rate and cost of production against external sources and historical trends, as applicable.

We also assessed the adequacy of the disclosures included in Note 11 to the financial statements.

Assessment of impairment allowance on cost of investments in subsidiaries:

Please refer to Note 2A on accounting policies; Note 2C on critical judgements, assumptions and estimation uncertainties; Note 17 on investments in subsidiaries and the annual report on the section on the audit and risk management committee's views and responses to the reported KAMs.

The carrying amount of the cost of investment in subsidiaries amounted to US\$33,463,000, which accounted for approximately 55% of the company's total assets as at the end of the reporting year. Management's assessment of impairment allowance is significant as the recoverable value is measured by value-in-use method which is complex, judgmental and subjective, particularly given the changes in market and economic conditions. Management's cash flow model estimates the relevant future cash flows which are expected to be generated in the future and are discounted to the present value by using a discount rate approximating the weighted cost of capital of the industry. The estimation of future cash flows requires the use of a number of significant operational and predictive assumptions, such as FFB yield rates, extraction rates, projected selling prices and inflation rate amongst others.

Our audit procedures included the review of the discounted cash flow model to assess the appropriateness of the methodology employed by management, comparing the operational assumptions against historical data and trend to assess their reasonableness, evaluation of the reasonableness of the key assumptions used in the impairment analysis, in particular the inflation rate, projected selling prices and the discount rate used in light of the economic and market conditions. We engaged the assistance of our internal valuation specialist to assess the reasonableness of the key predictive assumptions to measure the recoverable amounts.

We also assessed the adequacy of the disclosures included in Note 17 to the financial statements.

### Other information

Management is responsible for the other information. The other information comprises the information included in the statement by directors and the annual report, but does not include the financial statements and our auditor's report thereon.

Our opinion on the financial statements does not cover the other information and we do not express any form of assurance conclusion thereon.

### Independent Auditor's Report (Cont'd)

to the Members of KENCANA AGRI LIMITED

### Other information (cont'd)

In connection with our audit of the financial statements, our responsibility is to read the other information and, in doing so, consider whether the other information is materially inconsistent with the financial statements or our knowledge obtained in the audit or otherwise appears to be materially misstated. If, based on the work we have performed, we conclude that there is a material misstatement of this other information, we are required to report that fact. We have nothing to report in this regard.

### Responsibilities of management and directors for the financial statements

Management is responsible for the preparation of financial statements that give a true and fair view in accordance with the provisions of the Act and the financial reporting standards, and for devising and maintaining a system of internal accounting controls sufficient to provide a reasonable assurance that assets are safeguarded against loss from unauthorised use or disposition; and transactions are properly authorised and that they are recorded as necessary to permit the preparation of true and fair financial statements and to maintain accountability of assets.

In preparing the financial statements, management is responsible for assessing the group's ability to continue as a going concern, disclosing, as applicable, matters related to going concern and using the going concern basis of accounting unless management either intends to liquidate the group or to cease operations, or has no realistic alternative but to do so.

The directors' responsibilities include overseeing the group's financial reporting process.

### Auditor's responsibilities for the audit of the financial statements

Our objectives are to obtain reasonable assurance about whether the financial statements as a whole are free from material misstatement, whether due to fraud or error, and to issue an auditor's report that includes our opinion. Reasonable assurance is a high level of assurance, but is not a guarantee that an audit conducted in accordance with SSAs will always detect a material misstatement when it exists. Misstatements can arise from fraud or error and are considered material if, individually or in the aggregate, they could reasonably be expected to influence the economic decisions of users taken on the basis of these financial statements.

As part of an audit in accordance with SSAs, we exercise professional judgement and maintain professional scepticism throughout the audit. We also:

- (a) Identify and assess the risks of material misstatement of the financial statements, whether due to fraud or error, design and perform audit procedures responsive to those risks, and obtain audit evidence that is sufficient and appropriate to provide a basis for our opinion. The risk of not detecting a material misstatement resulting from fraud is higher than for one resulting from error, as fraud may involve collusion, forgery, intentional omissions, misrepresentations, or the override of internal control.
- (b) Obtain an understanding of internal control relevant to the audit in order to design audit procedures that are appropriate in the circumstances, but not for the purpose of expressing an opinion on the effectiveness of the group's internal control.
- (c) Evaluate the appropriateness of accounting policies used and the reasonableness of accounting estimates and related disclosures made by management.
- (d) Conclude on the appropriateness of management's use of the going concern basis of accounting and, based on the audit evidence obtained, whether a material uncertainty exists related to events or conditions that may cast significant doubt on the group's ability to continue as a going concern. If we conclude that a material uncertainty exists, we are required to draw attention in our auditor's report to the related disclosures in the financial statements or, if such disclosures are inadequate, to modify our opinion. Our conclusions are based on the audit evidence obtained up to the date of our auditor's report. However, future events or conditions may cause the group to cease to continue as a going concern.
- (e) Evaluate the overall presentation, structure and content of the financial statements, including the disclosures, and whether the financial statements represent the underlying transactions and events in a manner that achieves fair presentation.
- (f) Obtain sufficient appropriate audit evidence regarding the financial information of the entities or business activities within the group to express an opinion on the consolidated financial statements. We are responsible for the direction, supervision and performance of the group audit. We remain solely responsible for our audit opinion.

### Auditor's responsibilities for the audit of the financial statements (cont'd)

We communicate with the directors regarding, among other matters, the planned scope and timing of the audit and significant audit findings, including any significant deficiencies in internal control that we identify during our audit.

We also provide the directors with a statement that we have complied with relevant ethical requirements regarding independence, and to communicate with them all relationships and other matters that may reasonably be thought to bear on our independence, and where applicable, related safeguards.

From the matters communicated with the directors, we determine those matters that were of most significance in the audit of the financial statements of the current period and are therefore the key audit matters. We describe these matters in our auditor's report unless law or regulation precludes public disclosure about the matter or when, in extremely rare circumstances, we determine that a matter should not be communicated in our report because the adverse consequences of doing so would reasonably be expected to outweigh the public interest benefits of such communication.

### Report on other legal and regulatory requirements

In our opinion, the accounting and other records required by the Act to be kept by the company and by those subsidiary corporations incorporated in Singapore of which we are the auditors have been properly kept in accordance with the provisions of the Act.

The engagement partner on the audit resulting in this independent auditor's report is Uthaya Chandrikaa d/o Ponnusamy.

RSM Chio Lim LLP Public Accountants and Chartered Accountants Singapore

29 March 2023

Engagement partner - effective from year ended 31 December 2018

Group

# Consolidated Statement of Profit or Loss and Other Comprehensive Income Year Ended 31 December 2022

			up
	Notes	2022 US\$'000	2021 US\$'000
Revenue	4	152,541	128,454
Cost of sales	5	(108,946)	(87,289)
Gross profit		43,595	41,165
Interest income		675	1,089
Other gains	6	4,154	3,952
Changes in fair value of biological assets and plasma receivables	7	(7,415)	13,234
Distribution costs	8	(1,709)	(1,312)
Administrative expenses		(8,931)	(9,762)
Finance costs	9	(15,871)	(16,682)
Other losses	6	(11,473)	(6,403)
Share of results from equity-accounted joint ventures	18	-	(66)
Profit before tax		3,025	25,215
Income tax expense	11	(407)	(8,416)
Net profit for the year	_	2,618	16,799
Other comprehensive (loss) income Items that may be reclassified subsequently to profit or loss:			
Exchange differences on translating group entities' functional currency to US\$ presentation currency, net of tax Items that will not be reclassified to profit or loss:		(2,870)	8
Remeasurements of defined benefit pension plans, net of tax	30	104	267
Other comprehensive (loss) income for the year, net of tax		(2,766)	275
Total comprehensive (loss) income	_	(148)	17,074
Earnings per share			
Earnings per share currency unit		Cents	Cents
Basic and diluted	13	0.91	5.85

### Statements of Financial Position

As at 31 December 2022

		Group		Company		
	Notes	2022	. 2021	2022	2021	
ASSETS		US\$'000	US\$'000	US\$'000	US\$'000	
Non-current assets						
Property, plant and equipment	14	63,083	65,122	_	-	
Right-of-use assets	15	362	442	_	-	
Bearer plants	16	101,896	118,763	_	_	
Investments in subsidiaries	17	_	_	33,463	36,891	
Investments in joint ventures	18	-	-	-	_	
Land use rights	19	24,891	28,622	_	_	
Deferred tax assets	11	5,724	4,702	_	_	
Other receivables	23	5,394	3,668	_	_	
Total non-current assets		201,350	221,319	33,463	36,891	
Current assets						
Biological assets	21	27,871	36,815	_	_	
Inventories	22	16,010	12,932	_	_	
Trade and other receivables	23	29,353	32,839	27,248	31,672	
Other non-financial assets	24	3,142	3,300	1	1	
Cash and cash equivalents	25	16,842	18,727	76	77	
Cash and Cash equivalents	25	93,218	104,613	27,325	31,750	
Asset classified as held-for-sale	20	4,987	8,290	27,525	51,750	
Total current assets	20	98,205	112,903	27,325	31,750	
Total assets		299,555	334,222	60,788	68,641	
		299,333	334,222	00,700	00,041	
EQUITY AND LIABILITIES						
Equity Chara constal	26	02.000	02.000	02.000	02.000	
Share capital	26	93,860	93,860	93,860	93,860	
(Accumulated losses) / Retained earnings		(21,171)	(23,893)	541	2,163	
Other reserve		2,400	2,485	(22.741)	(27.452)	
Translation reserve		(44,557)	(41,687)	(33,741)	(27,452)	
Total equity attributable to owners of the company		30,532	30,765	60,660	68,571	
Non-current liabilities	2.0	00.160				
Advances from customer	29	20,163	-	-	—	
Deferred tax liabilities	11	4,094	5,431	-	—	
Lease liabilities	28	1,312	228	-	—	
Other financial liabilities	27	144,830	179,240	-	-	
Other non-financial liabilities	30	6,423	6,137	-		
Total non-current liabilities		176,822	191,036			
Current liabilities			_			
Income tax payable		736	2,745	-	-	
Trade and other payables	29	39,255	54,006	128	70	
Lease liabilities	28	913	149	-	—	
Other financial liabilities	27	48,417	51,692	_		
		89,321	108,592	128	70	
Liabilities associated with assets classified as						
held-for-sale	20	2,880	3,829	-		
Total current liabilities		92,201	112,421	128	70	
Total liabilities		269,023	303,457	128	70	
Total equity and liabilities		299,555	334,222	60,788	68,641	

The accompanying notes form an integral part of these financial statements.

# Statements of Changes in Equity

Year Ended 31 December 2022

Group	Total equity attributable to owners of the company US\$'000	Share capital US\$'000	Accumulated losses US\$'000	Other <sup>(a)</sup> reserve US\$'000	Reserve on post- employment benefits US\$'000	Translation reserve US\$'000
Current year:						
Opening balance at 1 January 2022	30,765	93,860	(23,893)	2,485	-	(41,687)
Changes in equity:						
Total comprehensive (loss) income for						
the year	(148)	-	2,618	-	104	(2,870)
Transferred to accumulated losses	(85)	_	104	(85)	(104)	
Closing balance at 31 December 2022	30,532	93,860	(21,171)	2,400	-	(44,557)
Previous year:						
Opening balance at 1 January 2021	13,691	93,860	(40,959)	2,485	-	(41,695)
Changes in equity:						
Total comprehensive income for the year	17,074	-	16,799	-	267	8
Transferred to accumulated losses	_	-	267	_	(267)	-
Closing balance at 31 December 2021	30,765	93,860	(23,893)	2,485		(41,687)

(a) Other reserve relates to merger reserve arising from the acquisition of subsidiaries in prior years.

<u>Company</u>	Total equity US\$'000	Share capital US\$'000	Retained earnings US\$'000	Translation reserve US\$'000
Current year:				
Opening balance at 1 January 2022	68,571	93,860	2,163	(27,452)
Changes in equity:				
Total comprehensive loss for the year	(7,911)	_	(1,622)	(6,289)
Closing balance at 31 December 2022	60,660	93,860	541	(33,741)
Previous year:				
Opening balance at 1 January 2021	69,863	93,860	2,629	(26,626)
Changes in equity:				
Total comprehensive loss for the year	(1,292)	_	(466)	(826)
Closing balance at 31 December 2021	68,571	93,860	2,163	(27,452)



# Consolidated Statement of Cash Flows

Year Ended 31 December 2022

Cash flows from operating activities
Profit before tax
Adjustments for:
Interest income
Interest expense
Amortisation of land use rights
Depreciation expense
Fair value changes in biological assets
Fair value changes in plasma receivables
Provision for employment pension benefits (Note 30)
Loss (gain) on disposal of property, plant and equipment
Bearer plants written off (Note 16)
Write back of accruals
Impairment on other receivables from joint venture (Note 23A)
Impairment on assets held for sale (Note 20)
Share of results from equity-accounted joint ventures
Net effect of exchange rate changes in consolidating entities
Operating cash flows before changes in working capital
Inventories
Trade and other receivables
Other non-financial assets
Trade and other payables
Net cash flows from operations
Income taxes paid
Net cash flows from operating activities
Cash flows used in investing activities

#### <u>Cash flows used in investing activities</u> Proceeds from disposal of property, plant and equipment

Purchase of property, plant and equipment Additions to bearer plants Purchase of land use rights Proceeds from sale of investment property classified as held for sale Interest received Net cash flows used in investing activities

### Cash flows used in financing activities

Cash restricted in use Proceeds from borrowings Repayment of borrowings Borrowings attributed to liabilities associated with assets classified as held Repayments of lease liabilities Interest paid Repayment to related parties Net cash flows used in financing activities

### Net increase (decrease) in cash and cash equivalents

Net effect of exchange rate changes on cash and cash equivalents Cash and cash equivalents, consolidated statement of cash flows, beginni Cash and cash equivalents, consolidated statement of cash flows, ending

	Group			
	2022 US\$′000	2021 US\$'000		
	3,025	25,215		
	(675)	(1,089)		
	15,871	16,682		
	1,267	1,289		
	15,324	15,117		
	5,824	(13,168)		
	1,591	(66)		
	1,033	443		
	55	(78)		
	77	41		
	(1,730)	-		
	-	100		
	89	3,281		
	-	66		
	8,489	2,329		
	50,240	50,162		
	(4,280)	(2,378)		
	426	2,550		
	(149)	(1,418)		
	14,991	(3,774)		
	61,228	45,142		
	(6,870)	(5,451)		
	54,358	39,691		
	104	120		
	194 (9,434)	138 (4,209)		
	(887)	(568)		
	(007)	(878)		
	_	2,306		
	675	606		
	(9,452)	(2,605)		
	(9,192)	(2,000)		
	(54)	(5,673)		
	149,143	142,498		
	(175,868)	(156,433)		
ld for sale	(1,140)	_		
	(644)	(300)		
	(16,147)	(17,493)		
	(127)	(398)		
	(44,837)	(37,799)		
	69	(713)		
in a balance	(140)	29		
ning balance	2,942	3,626		
g balance (Note 25A)	2,871	2,942		

The accompanying notes form an integral part of these financial statements.

### Notes to the Financial Statements

31 December 2022

### 1. General

The company is incorporated in Singapore with limited liability. The financial statements are presented in United States dollars and they cover the company (referred to as "parent") and the subsidiaries.

The board of directors approved and authorised these financial statements for issue on the date of the statement by directors. The directors have the power to amend and reissue the financial statements.

The principal activity of the company is investment holding.

The company is listed on the Singapore Exchange Securities Trading Limited ("SGX-ST").

The principal activities of the subsidiaries are described in Note 37 to the financial statements.

The registered office is: 36 Armenian Street, #03-02, Singapore 179934. The company is situated in Singapore.

The financial position of the entity, its cash flows, liquidity position and borrowing facilities are described in the notes to the financial statements. In addition, the notes to the financial statements include the objectives, policies and processes for managing capital, the financial risk management objectives, details of its financial instruments, availability of borrowing facilities and its exposures to credit risk and liquidity risk. The group has financial resources in the form of undrawn borrowing facilities (Note 33E) together with some satisfactory arrangements with a number of customers, bankers and suppliers. The group also had net operating cash inflows in 2022 and 2021. The management has a reasonable expectation that the reporting entity has adequate resources to continue in operational existence for the near future.

As a consequence and in view of the available financial resources and arrangements, the directors believe that the group is well placed to manage its business risks. After consideration of the above, the directors have a reasonable expectation that the group has adequate resources to continue in operational existence for the foreseeable future. Accordingly, the directors continue to adopt the going concern basis in preparing the financial statements.

Uncertainties relating to the current economic conditions:

Management has considered the current economic conditions as well as commodities' inflation and the impact on their customers, supply chains and staffing. There does not currently appear to be either any material impact upon the financial statements or any material uncertainties with respect to events or conditions that may impact the reporting entity unfavourably as at the reporting date or subsequently because of the current economic conditions.

### Statement of compliance with financial reporting standards

These financial statements have been prepared in accordance with the Singapore Financial Reporting Standards (International) ("SFRS(I)s") and the related Interpretations to SFRS(I) ("SFRS(I) INT") as issued by the Singapore Accounting Standards Council. They are in compliance with the provisions of the Companies Act 1967 and with the International Financial Reporting Standards ("IFRSs") issued by the International Accounting Standards Board ("IASB").

### Accounting convention

The financial statements are prepared on a going concern basis under the historical cost convention except where a financial reporting standard requires an alternative treatment (such as fair values) as disclosed where appropriate in these financial statements. The accounting policies in the financial reporting standards may not be applied when the effect of applying them is not material. The disclosures required by financial reporting standards may not be provided if the information resulting from that disclosure is not material.

### 1. General (cont'd)

### Basis of preparation of the financial statements

The preparation of financial statements in conformity with generally accepted accounting principles requires the management to make estimates and assumptions that affect the reported amounts of assets and liabilities and disclosure of contingent assets and liabilities at the date of the financial statements and the reported amounts of revenues and expenses during the reporting year. Actual results could differ from those estimates. The estimates and assumptions are reviewed on an ongoing basis. Apart from those involving estimations, management has made judgements in the process of applying the entity's accounting policies. The areas requiring management's most difficult, subjective or complex judgements, or areas where assumptions and estimates are significant to the financial statements, are disclosed at the end of this footnote, where applicable.

The consolidated financial statements include the financial statements made up to the end of the reporting year of the company and all of its subsidiaries. The consolidated financial statements are the financial statements of the group (the parent and its subsidiaries) presented as those of a single economic entity and are prepared using uniform accounting policies for like transactions and other events in similar circumstances. All significant intragroup balances and transactions are eliminated on consolidation. Subsidiaries are consolidated from the date the reporting entity obtains control of the investee and cease when the reporting entity loses control of the investee.

Changes in the group's ownership interest in a subsidiary that do not result in the loss of control are accounted for within equity as transactions with owners in their capacity as owners. The carrying amounts of the group's interests are adjusted to reflect the changes in their relative interests in the subsidiary. When the group loses control of a subsidiary, it derecognises the assets and liabilities and related equity components of the former subsidiary. Any gain or loss is recognised in profit or loss.

Any investment retained in a former subsidiary is measured at fair value at the date when control is lost and is subsequently accounted as financial assets in accordance with the financial reporting standard on financial instruments.

The company's separate financial statements have been prepared on the same basis, and as permitted by the Companies Act 1967, the company's separate statement of profit or loss and other comprehensive income is not presented.

#### Significant accounting policies and other explanatory information 2.

### 2A. Significant accounting policies

### **Revenue recognition**

The financial reporting standard on revenue from contracts with customers establishes a five-step model to account for revenue arising from contracts with customers. Revenue is recognised at an amount that reflects the consideration to which the entity expects to be entitled in exchange for transferring goods or services to a customer (which excludes estimates of variable consideration that are subject to constraints, such as right of return exists, trade discounts, quality claim adjustments, volume rebates and changes to the transaction price arising from modifications), net of any related sales taxes and excluding any amounts collected on behalf of third parties. An asset (goods or services) is transferred when or as the customer obtains control of that asset. As a practical expedient, the effects of any significant financing component is not adjusted if the payment for the good or service will be within one year.

Sale of goods - Revenue is recognised at a point in time when the performance obligation is satisfied by transferring a promised good or service to the customer. Control of the goods is transferred to the customer, generally on delivery of the goods (in this respect, incoterms are considered).

Payments received from customers are recorded as advances until all the criteria for transfer for control of goods are met.

Services - Revenue from rendering of services is recognised when the entity satisfies the performance obligation at a point in time generally when the significant acts have been completed and when transfer of control occurs or for services that are not significant transactions revenue is recognised as the services are provided.

Rental income - Rental income from operating leases is recognised in profit or loss on a straight-line basis over the term of the relevant lease unless another systematic basis is representative of the time pattern of the user's benefit, even if the payments are not on that basis.

31 December 2022

### 2. Significant accounting policies and other explanatory information (cont'd)

### 2A. Significant accounting policies (cont'd)

### Other income

Interest income - Interest income is recognised using the effective interest method.

Management fee from plasma - Management fee is recognised over the period in which the services are provided.

### **Employee benefits**

Certain overseas subsidiaries of the group are required to provide for employee service entitlements in order to meet the minimum benefits required to be paid to qualified employees as required under existing manpower regulations in Indonesia. Short-term employee benefits are recognised at an undiscounted amount where employees have rendered their services to the group during the accounting period. Post-employment benefits are recognised at discounted amounts when the employees have rendered their services to the group during the accounting periods. Liabilities and reserves are measured using actuarial techniques which include constructive obligations that arise from the group's common practices. In calculating the liabilities, the benefits are discounted by using the projected unit credit method and changes in fair value recognised through other comprehensive income.

This plan is in addition to the contributions to government managed defined contribution retirement benefit plans such as the Central Provident Fund ("CPF") in Singapore which specifies the employer's obligations. Contributions to defined contribution retirement benefit plans are recorded as an expense as they fall due. The entity's legal or constructive obligation is limited to the amount that it agrees to contribute to the CPF.

For employee leave entitlement, the expected cost of short-term employee benefits in the form of compensated absences is recognised in the case of accumulating compensated absences, when the employees render service that increases their entitlement to future compensated absences; and in the case of non-accumulating compensated absences, when the absences occur. A liability for bonuses is recognised where the entity is contractually obliged or where there is constructive obligation based on past practice.

### **Borrowing costs**

Borrowing costs are interest and other costs incurred in connection with the borrowing of funds. Interest expense is calculated using the effective interest rate method. Borrowing costs are recognised as an expense in the period in which they are incurred except that borrowing costs that are directly attributable to the acquisition, construction or production of a qualifying asset that necessarily takes a substantial period of time to get ready for its intended use or sale are capitalised as part of the cost of that asset until substantially all the activities necessary to prepare the qualifying asset for its intended use or sale are complete.

### **Foreign currency transactions**

The functional currency of the company and all of its subsidiaries except for Sawindo Agri Pte. Ltd. is the Indonesian Rupiah ("IDR"). The functional currency of Sawindo Agri Pte. Ltd. is the United States Dollar ("US\$"). The functional currency reflects the primary economic environment in which these entities operate. Transactions in foreign currencies are recorded in the functional currency at the rates ruling at the dates of the transactions. At each end of the reporting year, recorded monetary balances and balances measured at fair value that are denominated in non-functional currencies are reported at the rates ruling at the end of the reporting year and fair value measurement dates respectively.

#### Significant accounting policies and other explanatory information (cont'd) 2.

### 2A. Significant accounting policies (cont'd)

### Foreign currency transactions (cont'd)

All realised and unrealised exchange adjustment gains and losses are dealt with in profit or loss except when a gain or loss on a non-monetary item is recognised in other comprehensive income, any foreign exchange component on that gain or loss is recognised in other comprehensive income. The presentation currency is the US\$ as the financial statements are meant primarily for international users. For the US\$ financial statements, assets and liabilities are translated at year end rates of exchange and the income and expense items are translated at average rates of exchange for the reporting year. The resulting translation adjustments (if any) are recognised in other comprehensive income and accumulated in a separate component of equity. The translations of IDR amounts into US\$ amounts are included solely for the convenience of readers. The reporting year end rates used are US\$1 to IDR15,731 (2021: US\$1 to IDR14,269) which approximate the rate of exchange at the end of the reporting year. The average rates of exchange for the reporting year were US\$1 to IDR14,917 (2021: US\$1 to IDR14,345). Such translation should not be construed as a representation that the US\$ amounts could be converted into IDR at the above or other rates.

### Translation of financial statements of other entities

Each entity in the group determines the appropriate functional currency as it reflects the primary economic environment in which the relevant reporting entity operates. In translating the financial statements of such an entity for incorporation in the consolidated financial statements in the presentation currency, the assets and liabilities denominated in other currencies are translated at end of the reporting year rates of exchange and the income and expense items for each statement presenting profit or loss and other comprehensive income are translated at average rates of exchange for the reporting year. The resulting translation adjustments (if any) are recognised in other comprehensive income and accumulated in a separate component of equity until the disposal of that relevant reporting entity.

#### Income tax

The income taxes are accounted using the asset and liability method that requires the recognition of taxes payable or refundable for the current year and deferred tax liabilities and assets for the future tax consequence of events that have been recognised in the financial statements or tax returns. The measurements of current and deferred tax liabilities and assets are based on provisions of the enacted or substantially enacted tax laws; the effects of future changes in tax laws or rates are not anticipated. Tax expense (tax income) is the aggregate amount included in the determination of profit or loss for the reporting year in respect of current tax and deferred tax. Current and deferred income taxes are recognised as income or as an expense in profit or loss unless the tax relates to items that are recognised in the same or a different period outside profit or loss.

For such items recognised outside profit or loss, the current tax and deferred tax are recognised (a) in other comprehensive income if the tax is related to an item recognised in other comprehensive income and (b) directly in equity if the tax is related to an item recognised directly in equity. Deferred tax assets and liabilities are offset when there is a legally enforceable right to set off current tax assets against current tax liabilities and when they relate to income taxes levied by the same taxation authority and the group intends to settle its current tax assets and liabilities on a net basis. The carrying amount of deferred tax assets is reviewed at each end of the reporting year and is reduced, if necessary, by the amount of any tax benefits that, based on available evidence, are not expected to be realised. A deferred tax amount is recognised for all temporary differences, unless the deferred tax amount arises from the initial recognition of an asset or liability in a transaction which (i) is not a business combination; and (ii) at the time of the transaction, affects neither accounting profit nor taxable profit (tax loss). A deferred tax liability or asset is recognised for all taxable temporary differences associated with investments in subsidiaries and joint arrangements except where the reporting entity is able to control the timing of the reversal of the taxable temporary difference and it is probable that the taxable temporary difference will not reverse in the foreseeable future or for deductible temporary differences, they will not reverse in the foreseeable future and they cannot be utilised against taxable profits.

31 December 2022

### 2. Significant accounting policies and other explanatory information (cont'd)

### 2A. Significant accounting policies (cont'd)

### Property, plant and equipment

Property, plant and equipment are carried at cost on initial recognition and after initial recognition at cost less any accumulated depreciation and any accumulated impairment losses. Depreciation is provided on a straight-line basis to allocate the gross carrying amounts of the assets less their residual values over their estimated useful lives of each part of an item of these assets (or, for leasehold improvements and certain leased assets, the shorter lease term). The annual rates of depreciation are as follows:

Freehold land	-	Depreciation is not provided
Leasehold buildings	_	Over the terms of the lease that are from 1% to 6.25%
Assets under construction	-	Depreciation is not provided until the asset is available for use
Plant, fixtures and equipment	-	12.5% to 25%

An asset is depreciated when it is available for use until it is derecognised even if during that period the item is idle. Fully depreciated assets still in use are retained in the financial statements.

The gain or loss arising from the derecognition of an item of property, plant and equipment is recognised in profit or loss. The residual value and the useful life of an asset is reviewed at least at each end of the reporting year and, if expectations differ significantly from previous estimates, the changes are accounted for as a change in an accounting estimate, and the depreciation charge for the current and future periods are adjusted.

Cost also includes acquisition cost, borrowing cost capitalised and any cost directly attributable to bringing the asset or component to the location and condition necessary for it to be capable of operating in the manner intended by management. Subsequent costs are recognised as an asset only when it is probable that future economic benefits associated with the item will flow to the entity and the cost of the item can be measured reliably. All other repairs and maintenance are charged to profit or loss when they are incurred.

### **Right-of-use assets**

The right-of-use assets are accounted and presented as if they were owned such as property, plant and equipment.

### Land use rights

Land use rights relate to right-of-use assets that have a limited useful life and are depreciated in a manner that reflects the benefits to be derived from these rights. Costs associated with the legal transfer or renewal for titles of land rights, such as legal fees, land survey and re-measurement fees, taxes and other related expenses, are deferred and amortised using the straightline method over the legal terms of the related land rights of thirty-five years.

### **Bearer plants**

Bearer plants related to agricultural activity are accounted for using the cost model within the scope of SFRS(I) 1-16. The immature plants are stated at accumulated costs which consist mainly of accumulated costs of land clearing, planting, fertilising, up-keeping and maintaining the plantation, and allocations of indirect overhead costs up to the time the plants become commercially productive and available for harvest. Costs also include capitalised borrowing costs and other charges incurred in connection with the financing of the development of immature plantations. Immature plants are not depreciated, and are subject to impairment reviews. Mature plantations are stated at historical cost less accumulated depreciation and any accumulated impairment losses. The annual rates of depreciation are as follows:

### Oil palm trees – 5%

Bearer plants include mature and immature oil palm plantations. Oil palm trees have an average life that ranges from 23 to 25 years, with the first 3 to 4 years as immature and the remaining years as mature. In general, an oil palm plantation takes between 3 and 4 years to reach maturity from the time seedlings are planted.

### 2. Significant accounting policies and other explanatory information (cont'd)

### 2A. Significant accounting policies (cont'd)

### **Biological assets**

The biological assets (un-harvested fresh fruit bunches ("FFB") are stated at fair value less costs to sell at the point of harvest. The change in fair value less costs to sell of a biological asset is included in profit or loss for the period in which it arises.

The fair value of biological assets is estimated by reference to the projected harvest quantities and publicly available index prices set by the government for FFB, net of maintenance and harvesting costs and estimated costs to sell.

In determining the estimated FFB projected harvest quantities, the group considers the estimated yield of the biological assets which is dependent on the age of the oil palm trees, the location, soil type and infrastructure.

### Leases of lessee

A lease conveys the right to use an asset (the underlying asset) for a period of time in exchange for consideration. Where a lease arrangement is identified, a liability to the lessor is recognised as a lease obligation calculated at the present value of minimum lease payments. Lease payments are apportioned between finance costs and reduction of the lease liability so as to reflect the interest on the remaining balance of the liability. Finance charges are recorded as an expense, Right-of-use assets are depreciated over the shorter of the estimated useful life of the asset and the lease term of 25 years. Leases with a term of 12 months or less and leases for low value are not recorded as a liability and lease payments are recognised as an expense in profit or loss on a straight-line basis over the lease term.

### Leases of lessor

For a lessor, each lease is classified as either an operating lease or a finance lease. A lease is classified as an operating lease if it does not transfer substantially all the risks and rewards incidental to ownership of an underlying asset. Rental income from operating leases is recognised in profit or loss on a straight-line basis over the term of the relevant lease unless another systematic basis is representative of the time pattern of the user's benefit, even if the payments are not on that basis.

### Subsidiaries

A subsidiary is an entity including unincorporated and special purpose entity that is controlled by the reporting entity and the reporting entity is exposed, or has rights, to variable returns from its involvement with the investee and has the ability to affect those returns through its power over the investee. The existence and effect of substantive potential voting rights that the reporting entity has the practical ability to exercise (that is, substantive rights) are considered when assessing whether the reporting entity controls another entity.

In the reporting entity's separate financial statements, an investment in a subsidiary is accounted for at cost less any allowance for impairment in value. Impairment loss recognised in profit or loss for a subsidiary is reversed only if there has been a change in the estimates used to determine the asset's recoverable amount since the last impairment loss was recognised. The carrying value and the net book value of the investment in a subsidiary are not necessarily indicative of the amount that would be realised in a current market exchange.

### Joint arrangements - joint venture

A joint arrangement (that is, either a joint operation or a joint venture, depending on the rights and obligations of the jointly controlling parties to the arrangement), is one in which the reporting entity is party to an arrangement of which two or more parties have joint control, which is the contractually agreed sharing of control of the arrangement; it exists only when decisions about the relevant activities (that is, activities that significantly affect the returns of the arrangement) require the unanimous consent of the parties sharing control. In a joint venture, the parties with joint control have rights to the net assets of the arrangement. The reporting interests in joint ventures are recognised using the equity method in accordance with the financial reporting standard on joint ventures.

31 December 2022

### 2. Significant accounting policies and other explanatory information (cont'd)

### 2A. Significant accounting policies (cont'd)

### Joint arrangements - joint venture (cont'd)

Under the equity method, the investment is initially recognised at cost and adjusted thereafter for the post-acquisition change in the investor's share of the investee's net assets. The carrying value and the net book value of the investment in the joint venture is not necessarily indicative of the amounts that would be realised in a current market exchange.

The investor's profit or loss includes its share of the investee's profit or loss and the investor's other comprehensive income includes its share of the investee's other comprehensive income. Losses of a joint venture in excess of the reporting entity's interest in the relevant joint venture are not recognised except to the extent that the reporting entity has an obligation. Profits and losses resulting from transactions between the reporting entity and a joint venture are recognised in the financial statements only to the extent of unrelated reporting entity's interests in the joint venture. Unrealised losses are also eliminated unless the transaction provides evidence of an impairment of the asset transferred.

Accounting policies of joint venture are changed where necessary to ensure consistency with the policies adopted by the reporting entity. The reporting entity discontinues the use of the equity method from the date that when its investment ceases to be a joint venture and accounts for the investment in accordance with the financial reporting standard on financial instruments from that date. Any gain or loss is recognised in profit or loss. Any investment retained in the former joint venture is measured at fair value at the date that it ceases to be a joint venture.

In the company's separate financial statements, an investment in joint venture is accounted for at cost less any allowance for impairment in value. Impairment loss recognised in profit or loss for a joint venture is reversed only if there has been a change in the estimates used to determine the asset's recoverable amount since the last impairment loss was recognised. The carrying value and the net book value of an investment in the joint venture are not necessarily indicative of the amounts that would be realised in a current market exchange.

### **Business combinations**

There were no acquisitions during the reporting year.

### Inventories

Inventories are measured at the lower of cost (weighted average method) and net realisable value. Net realisable value is the estimated selling price in the ordinary course of business less the estimated costs of completion and the estimated costs necessary to make the sale. A write-down on cost is made where the cost is not recoverable or if the selling prices have declined. Cost includes all costs of purchase, costs of conversion and other costs incurred in bringing the inventories to their present location and condition.

### Carrying amount of non-financial assets

Irrespective of whether there is any indication of impairment, an annual impairment test is performed at about the same time every year on an intangible asset with an indefinite useful life or an intangible asset not yet available for use. The carrying amount of other non-financial assets is reviewed at the end of each reporting year for indications of impairment and where an asset is impaired, it is written down through profit or loss to its estimated recoverable amount. The impairment loss is the excess of the carrying amount over the recoverable amount and is recognised in profit or loss. The recoverable amount of an asset or a cash-generating unit is the higher of its fair value less costs of disposal and its value-in-use. When the fair value less costs of disposal method is used, any available recent market transactions are taken into consideration. When the value-in-use method is adopted, in assessing the value-in-use, the estimated future cash flows are discounted to their present value using a pre-tax discount rate that reflects current market assessments of the time value of money and the risks specific to the asset. For the purposes of assessing impairment, assets are grouped at the lowest levels for which there are separately identifiable cash flows (cash-generating units). At the end of each reporting year, non-financial assets other than goodwill with impairment loss recognised in prior periods are assessed for possible reversal of the impairment. An impairment loss is reversed only to the extent that the asset's carrying amount does not exceed the carrying amount that would have been measured, net of depreciation or amortisation, if no impairment loss had been recognised.

### 2. Significant accounting policies and other explanatory information (cont'd)

### 2A. Significant accounting policies (cont'd)

### **Financial instruments**

### Recognition and derecognition of financial instruments:

A financial asset or a financial liability is recognised in the statement of financial position when, and only when, the entity becomes party to the contractual provisions of the instrument. All other financial instruments (including regular-way purchases and sales of financial assets) are recognised and derecognised, as applicable, using trade date accounting or settlement date accounting. A financial asset is derecognised when the contractual rights to the cash flows from the financial asset expire or it transfers the rights to receive the contractual cash flows in a transaction in which substantially all of the risks and rewards of ownership of the financial asset are transferred or in which the entity neither transfers nor retains substantially all of the risks and rewards of ownership and it does not retain control of the financial asset. A financial liability is removed from the statement of financial position when, and only when, it is extinguished, that is, when the obligation specified in the contract is discharged or cancelled or expires.

At initial recognition, the financial asset or financial liability is measured at its fair value plus or minus, in the case of a financial asset or financial liability not at fair value through profit or loss, transaction costs that are directly attributable to the acquisition or issue of the financial asset or financial liability.

Classification and measurement of financial assets:

- classified in this category.
- ("FVTOCI"): There were no financial assets classified in this category at reporting year end date.
- category at reporting year end date.
- recognising the gains and losses on them on different bases.

Classification and measurement of financial liabilities:

Financial liabilities are classified as at FVTPL in either of the following circumstances: (1) the liabilities are managed, evaluated and reported internally on a fair value basis; or (2) the designation eliminates or significantly reduces an accounting mismatch that would otherwise arise. All other financial liabilities are carried at amortised cost using the effective interest method. Reclassification of any financial liability is not permitted.

### Cash and cash equivalents

Cash and cash equivalents include bank and cash balances, on demand deposits and any highly liquid debt instruments purchased with an original maturity of three months or less. For the statement of cash flows, the item includes cash and cash equivalents less cash subject to restriction and bank overdrafts payable on demand that form an integral part of cash management. Other financial assets and financial liabilities at fair value through profit or loss are presented within the section on operating activities as part of changes in working capital in the statement of cash flows.

#1. Financial asset classified as measured at amortised cost: A financial asset is measured at amortised cost if it meets both of the following conditions and is not designated as at fair value through profit or loss ("FVTPL"), that is (a) the asset is held within a business model whose objective is to hold assets to collect contractual cash flows; and (b) the contractual terms of the financial asset give rise on specified dates to cash flows that are solely payments of principal and interest on the principal amount outstanding. Typically trade and other receivables, bank and cash balances are

#2. Financial asset that is a debt asset instrument classified as measured at fair value through other comprehensive income

#3. Financial asset that is an equity investment measured at FVTOCI: There were no financial assets classified in this

#4. Financial asset classified as measured at FVTPL: All other financial assets are classified as measured at FVTPL. On initial recognition, management may irrevocably designate a financial asset as measured at FVTPL if doing so eliminates or significantly reduces an accounting mismatch that would otherwise arise from measuring assets or liabilities or

31 December 2022

### 2. Significant accounting policies and other explanatory information (cont'd)

### 2A. Significant accounting policies (cont'd)

### Plasma receivables

Plasma receivables represent loans to Plasma farmers under various Indonesian Government policies as elaborated in Note 31. Plasma receivables are either immediately claimed to the financing banks, or temporarily self-funded by the group for those awaiting bank's funding, or shall be reimbursed by the Plasma farmers. Plasma receivables will include advances to Plasma farmers for loan instalments paid to banks. This account is presented at net amount after financing costs, received from the banks. Bank financing are soft loans obtained by cooperatives whose agreements were signed by Plasma farmers and the respective banks for which the group acts as guarantors for the loan repayments.

Costs incurred during development of the oil palm plantations and temporary funding to the Plasma farmers for working capital purposes are included in plasma receivables in the consolidated statement of financial position. The funds received from the designated banks on behalf of the Plasma farmers for the development and operations of the plantations are deducted from the plasma receivables. Plasma receivables are classified as financial assets classified as measured at amortised cost.

### Fair value measurement

The fair value is the price that would be received to sell an asset or paid to transfer a liability in an orderly transaction between market participants at the measurement date. When measuring the fair value of an asset or a liability, market observable data to the extent possible is used. If the fair value of an asset or a liability is not directly observable, an estimate is made using valuation techniques that maximise the use of relevant observable inputs and minimise the use of unobservable inputs (eg by use of the market comparable approach that reflects recent transaction prices for similar items, discounted cash flow analysis, or option pricing models refined to reflect the issuer's specific circumstances). Inputs used are consistent with the characteristics of the asset / liability that market participants would take into account. The entity's intention to hold an asset or to settle or otherwise fulfil a liability is not taken into account as relevant when measuring fair value.

Fair values are categorised into different levels in a fair value hierarchy based on the degree to which the inputs to the measurement are observable and the significance of the inputs to the fair value measurement in its entirety: Level 1 fair value measurements are those derived from quoted prices (unadjusted) in active markets for identical assets or liabilities. Level 2 fair value measurements are those derived from inputs other than quoted prices included within Level 1 that are observable for the asset or liability, either directly (ie as prices) or indirectly (ie derived from prices). Level 3 fair value measurements are those derived from valuation techniques that include inputs for the asset or liability that are not based on observable market data (unobservable inputs). Transfers between levels of the fair value hierarchy are recognised at the end of the reporting period during which the change occurred.

The carrying values of current financial instruments approximate their fair values due to the short-term maturity of these instruments and the disclosures of fair value are not made when the carrying amount of current financial instruments is a reasonable approximation of the fair value. The fair values of non-current financial instruments may not be disclosed separately unless there are significant differences at the end of the reporting year and in the event the fair values are disclosed in the relevant notes to the financial statements.

In making the fair value measurement for a non-financial asset, management determines the highest and best use of the asset and whether the asset is used in combination with other assets or on a stand-alone basis.

### 2B. Other explanatory information

### Provisions

A liability or provision is recognised when there is a present obligation (legal or constructive) as a result of a past event, it is probable that an outflow of resources embodying economic benefits will be required to settle the obligation and a reliable estimate can be made of the amount of the obligation. A provision is made using best estimates of the amount required in settlement and where the effect of the time value of money is material, the amount recognised is the present value of the expenditures expected to be required to settle the obligation using a pre-tax rate that reflects current market assessments of the time value of money and the risks specific to the obligation. The increase in the provision due to passage of time is recognised as interest expense. Changes in estimates are reflected in profit or loss in the reporting year they occur.

### 2. Significant accounting policies and other explanatory information (cont'd)

#### 2B. Other explanatory information (cont'd)

### Segment reporting

The reporting entity discloses financial and descriptive information about its consolidated reportable segments. Reportable segments are operating segments or aggregations of operating segments that meet specified criteria. Operating segments are components about which separate financial information is available that is evaluated regularly by the chief operating decision maker in deciding how to allocate resources and in assessing the performance. Generally, financial information is reported on the same basis as is used internally for evaluating operating segment performance and deciding how to allocate resources to operating segments.

#### Assets classified as held for sale

Identifiable assets and liabilities and any disposal groups are classified as held for sale if their carrying amount is to be recovered principally through a sale transaction rather than through continuing use. The sale is expected to qualify for recognition as a completed sale within one year from the date of classification, except as permitted by the financial reporting standard on non-current assets held for sale and discontinued operations in certain circumstances. It can include a subsidiary acquired exclusively with a view to resale. Assets that meet the criteria to be classified as held for sale are measured at the lower of carrying amount and fair value less costs of disposal and are presented separately on the face of the statement of financial position. Once an asset is classified as held for sale or included in a group of assets held for sale, no further depreciation or amortisation is recorded. Impairment losses on initial classification of the balances as held for sale are included in profit or loss, even when there is a revaluation. The same applies to gains and losses on subsequent remeasurement.

In addition, the results of discontinued operations are presented separately in profit or loss. A discontinued operation is a component of the business that represents a separate major line of business or geographical area of operations that has been sold, or classified as held for sale or has been abandoned. They are shown separately in profit or loss and comparative figures are restated to reclassify them from continuing to discontinued operations.

### 2C. Critical judgements, assumptions and estimation uncertainties

The critical judgements made in the process of applying the accounting policies that have the most significant effect on the amounts recognised in the financial statements and the key assumptions concerning the future, and other key sources of estimation uncertainty at the end of the reporting year, that have a significant risk of causing a material adjustment to the carrying amounts of assets and liabilities currently or within the next reporting year are discussed below. These estimates and assumptions are periodically monitored to ensure they incorporate all relevant information available at the date when financial statements are prepared. However, this does not prevent actual figures differing from estimates.

### Valuation of biological assets:

The biological assets (un-harvested FFB) are stated at fair value less costs to sell at the point of harvest. This measurement is significant and the process is highly judgemental and is based on assumptions that are affected by expected future market or economic conditions. As a result, judgement is required in evaluating the assumptions and methodologies used by management, in particular those relating to the forecasted revenue growth and profit margins.

The disclosures about measurement of fair values are included in Note 21, which explains that small changes in the key assumptions used could give rise to gains and losses. Actual outcomes could vary from these estimates.

31 December 2022

### 2. Significant accounting policies and other explanatory information (cont'd)

#### 2C. Critical judgements, assumptions and estimation uncertainties (cont'd)

#### Deferred tax assets:

The group has exposure to income taxes in mainly two jurisdictions, Indonesia and Singapore. The entity recognises tax liabilities and tax assets based on an estimation of the likely taxes due, which requires significant judgement as to the ultimate tax determination of certain items. Where the actual amount arising from these issues differs from these estimates, such differences will have an impact on income tax and deferred tax amounts in the period when such determination is made. In addition, management judgement is required in determining the amount of current and deferred tax recognised and the extent to which amounts should or can be recognised. A deferred tax asset is recognised for unused tax losses if it is probable that the entity will earn sufficient taxable profit in future periods to benefit from a reduction in tax payments. This involves the management making assumptions within its overall tax planning activities and periodically reassessing them in order to reflect changed circumstances as well as tax regulations. Moreover, the measurement of a deferred tax asset or liability reflects the manner in which the entity expects to recover the asset's carrying value or settle the liability. As a result, due to their inherent nature, assessments of likelihood are judgemental and not susceptible to precise determination. The income tax amounts are disclosed in Note 11.

#### Assessment of impairment allowance on cost of investments in subsidiaries:

Where there are impairment indicators, an assessment is made whether the investment in the investee has suffered any impairment loss. This measurement requires significant judgement. Management's cash flow model estimates the relevant future cash flows which are expected to be generated in the future and are discounted to the present value by using a discount rate approximating the weighted cost of capital of the industry. The estimation of future cash flows requires the use of a number of significant operational and predictive assumptions, such as FFB yield rates, extraction rates, projected selling prices and inflation rate amongst others. It is impracticable to disclose the extent of the possible effects. It is reasonably possible, based on existing knowledge, that outcomes within the next reporting year that are different from assumptions could require a material adjustment to the carrying amounts. The carrying amounts of the company's investments in subsidiaries is disclosed in Note 17.

#### Property, plant and equipment:

An assessment is made for the reporting year whether there is any indication that the asset may be impaired. If any such indication exists, an estimate is made of the recoverable amount of the asset. The recoverable amounts of cash-generating units, if applicable, is measured based on the fair value less costs of disposal or value-in-use calculations. It is impracticable to disclose the extent of the possible effects. It is reasonably possible, based on existing knowledge, that outcomes within the next reporting year that are different from assumptions could require a material adjustment to the carrying amount of the balances affected. The carrying amounts of property, plant and equipment at the end of the reporting year affected by the assumption are disclosed in the note on property, plant and equipment.

#### Useful lives of property, plant and equipment:

The estimates for the useful lives and related depreciation charges for property, plant and equipment is based on commercial and other factors which could change significantly as a result of innovations and in response to market conditions. The depreciation charge is increased where useful lives are less than previously estimated lives, or the carrying amounts written off or written down for technically obsolete items or assets that have been abandoned. It is impracticable to disclose the extent of the possible effects. It is reasonably possible, based on existing knowledge, that outcomes within the next reporting year that are different from assumptions could require a material adjustment to the carrying amount of the balances affected. The carrying amounts of the relevant property, plant and equipment at the end of the reporting year affected by the assumption are US\$54,136,000 (2021: US\$61,561,000).

### 2. Significant accounting policies and other explanatory information (cont'd)

### 2C. Critical judgements, assumptions and estimation uncertainties (cont'd)

#### Land use rights:

The group holds location permits or *Ijin Lokasi* in respect of plantation land in Indonesia allocated by the Indonesian authorities. Upon the completion of the acquisition of such land, the group will be entitled to begin the process of application for Business Usage Rights ("Hak Guna Usaha" or "HGU") certificates over such land. The Ijin Lokasi may not be extended by the Indonesian authorities and will automatically expire if the group fails to acquire the land covered in the *Ijin Lokasi* within the stipulated validity period of the said *ljin Lokasi*. In such an event, the group may lose their rights granted by the Indonesian authorities under the *liin Lokasi* in respect of the remaining area covered by the original *liin Lokasi*. At the date of this report, the group is in the final process of obtaining HGU certificates for conversion in respect of 4.371 (2021: 4.371) hectares of Kadastral land. Kadastral land is land that is measured to determine the actual land area for the HGU title based on the application submitted by the group. The group is also in the process of acquiring and clearing land held under their land bank prior to the issuance of Kadastral for such land. Prior to the issuance of the HGU certificates, such land is considered as uncertified land. Pending the issue of HGU certificates, the group is permitted to physically occupy and build on the uncertified land and to plant and harvest crops. However, as the administration of land laws and regulations may be subject to a certain degree of discretion by the Indonesian authorities, there is no assurance with certainty that the relevant authorities would not take a different approach or view as regard the uncertified land, its use, registration and future disposal for value. Should the relevant authorities take a different approach or view as regards the same and the group is unable to convert the uncertified land to HGU certified land, the group's interest in the uncertified land as well as the use of such land may be adversely affected. Further details are included in Note 19.

Pension and employee benefits:

The determination of the group's obligations and cost for pension and employee benefits liability is dependent on its selection of certain assumptions used by independent actuaries in calculating such amounts. Those assumptions include among others, discount rates, future annual salary increases, annual employee turnover rates, disability rates, retirement age and mortality rates.

Actual results that differ from the assumptions are recognised immediately in profit or loss as and when they occur. While the group believes that its assumptions are reasonable and appropriate, significant differences in the group's actual experience or significant changes in the assumptions may materially affect its estimated liabilities for pension and employee benefits and net employee benefits expense. The carrying amount of the estimated liabilities for employee benefits as at 31 December 2022 is US\$6,423,000 (2021: US\$6,137,000).

Advances/guarantees under the Plasma Programme:

The group has provided guarantees in respect of loans granted by banks to villagers under the Plasma Programme. The villagers will repay the bank loans from the sale proceeds of FFB. In the event the villagers default on their obligations to repay the bank loans, the banks may call upon the guarantees, which have been provided by the group to the banks to secure the loans of the villagers. The group exercises judgement based on the repayments made to date by the plasma in assessing the likelihood of default and the guarantees crystallising. Details of the bank guarantees provided are disclosed in Note 31.

#### Environmental regulations:

The main environmental concerns relate to the discharge of effluent arising from the milling of FFB and clearance of land and forest for developing the group's plantations. The main social concern relates to possible conflicts that may arise with local communities in the areas around the plantations. Any environmental claims or failure to comply with any present or future regulations could result in the imposition of fines, the suspension or a cessation of the group's operations. The group's plantations are subject to both scheduled and unscheduled inspections by various Indonesian government agencies, each of whom may have differing perspectives or standards from the others. These agencies have the power to examine and control the group's compliances with their environmental regulations, including the imposition of fines and revocation of licenses and land rights. However, governmental agencies may adopt additional regulations that would require the group to spend additional funds on environmental matters.



31 December 2022

### 2. Significant accounting policies and other explanatory information (cont'd)

### 2C. Critical judgements, assumptions and estimation uncertainties (cont'd)

Environmental regulations: (cont'd)

Environmental regulations and social practices in Indonesia tend to be less exact than in developed countries. It is possible that these regulations could become more exact in the future and compliance with them may involve incurring significant costs. This may consequently have an adverse effect on the group's operations. Any failure to comply with the laws and regulations could subject the group to further liabilities. It is impracticable to disclose the extent of the possible effects of the above matters on the consolidated financial statements of the group.

#### Related party relationships and transactions 3.

The financial reporting standard on related party disclosures requires the reporting entity to disclose: (a) transactions with its related parties; and (b) relationships between parents and subsidiaries irrespective of whether there have been transactions between those related parties. A party is related to a party if the party controls, or is controlled by, or can significantly influence or is significantly influenced by the other party.

The ultimate controlling party is Henry Maknawi, a director.

### 3A. Members of a group:

Name	Relationship	Country of incorporation
Kencana Holdings Pte. Ltd.	Ultimate parent company	Singapore

Related companies in these financial statements include the members of the above group of companies. Related parties relate to companies with a common director and/or shareholder.

### **3B.** Related party transactions:

There are transactions and arrangements between the reporting entity and related parties and the effects of these on the basis determined between the parties are reflected in these financial statements. The related party balances and financial guarantee, if any, are unsecured without fixed repayment terms and interest or charge unless stated otherwise.

Intragroup transactions and balances that have been eliminated in these consolidated financial statements are not disclosed as related party transactions and balances below.

In addition to transactions and balances disclosed elsewhere in the notes to the financial statements, this item includes the following significant related party transactions:

<u>Group</u> Related parties:	2022 US\$′000	2021 US\$'000
Sales of goods <sup>(a)</sup>	8,479	6,497
Receiving of service expense <sup>(b)</sup>	(2,377)	(1,775)
Milling fee and sales of empty fruit bunches <sup>(b)</sup>	120	_
Rental income <sup>(b)</sup>	10	_
Interest expense to a shareholder <sup>(a)</sup>	_	(15)
Interest expense to a director (c)		(55)

#### <u>Group</u> loint vonturos

Joint ventures:		
Miscellaneous service income	-	70
Interest income (Note 23A)		134

#### Related party relationships and transactions (cont'd) 3.

#### Related party transactions: (cont'd) 3B.

- (a) entity
- (b) a significant or controlling interest.
- The related party, Henry Maknawi, is a director and an ultimate controlling party. (C)

### 3C. Key management compensation:

Salaries and other short-term employee benefits Post-employment benefits

The above amounts are included under employee benefits expense. Included in the above amounts are the following items:

Remuneration of directors of the company Fees to directors of the company

Further information about the remuneration of individual directors is provided in the report on corporate governance.

Key management personnel include directors and those persons having authority and responsibility for planning, directing and controlling the activities of the group, directly or indirectly.

### 3D. Other receivables from and other payables to related parties:

The trade transactions and the related receivables and payables balances arising from sales and purchases of goods and services are disclosed elsewhere in the notes to the financial statements.

The movements in other receivables from and other payables to related parties are as follows:

### **Company**

**Other receivables:** Balance at beginning of the year Amounts paid in and settlement of liabilities on behalf of th Foreign exchange difference Balance at end of the year (Note 23)

The related party, Wilmar International Limited, has 20% equity interest in and significant influence over the reporting The related parties are companies in which certain directors of the company or their immediate family members have

Group		
2022	2021	
US\$'000	US\$'000	
1,578	1,590	
14	14	

Group		
2022 US\$'000	2021 US\$'000	
969	966	
151	155	

	Subsid	Subsidiaries	
	2022 US\$'000	2021 US\$'000	
	31,672	32,553	
ne company - net	(667)	(476)	
	(3,757)	(405)	
	27,248	31,672	

31 December 2022

# 3. Related party relationships and transactions (cont'd)

# 3D. Other receivables from and other payables to related parties: (cont'd)

	Related	Related parties	
Group	2022 US\$′000	2021 US\$'000	
Other payables:			
Balance at beginning of the year	133	499	
Repayments to related parties	(127)	(398)	
Interest expense (Note 3B)	-	55	
Foreign exchange difference	(6)	(23)	
Balance at end of the year (Note 29)		133	

#### 4. Revenue

Revenue classified by type of good or service:

	Group	
	2022 US\$′000	2021 US\$'000
Sale of goods	152,464	128,034
Logistics and bulking	77	420
	152,541	128,454
Short-term contract – less than 12 months	59,928	83,482
Long-term contract – over 12 months	92,613	44,972
	152,541	128,454

The revenue from sale of goods such as Crude Palm Oil ("CPO"), palm kernel and FFB, and rendering of services is earned from customers who are mainly wholesalers and producers of oil palm products. Also see Note 34. All revenue are recognised at a point-in-time.

The sales consideration is based on the market prices or predetermined monthly contract values.

#### 5. Cost of sales

	Gro	Group	
	2022 US\$′000	2021 US\$'000	
Cost of goods produced and purchases	108,727	86,948	
Cost incurred for rendering of services	219	341	
	108,946	87,289	

(Loss) gain on disposal of property, plant and equipment Foreign exchange translation loss Withholding and other tax losses Write back of accruals <sup>(a)</sup> Insurance claim Impairment on other receivables - joint venture (Note 23A) Impairment for assets held for sale (Note 20) Management fee from plasma Tolling fee Sale of waste Bearer plants written off (Note 16) Quality claims to supplier for prior year purchases
Miscellaneous

Presented in profit or loss as:
Other gains
Other losses
Net

(a) A review of aged outstanding accruals was performed and amounts no longer required were written back.

# 7. Fair value changes in biological assets and plasma receivables

(Loss) gain on fair value changes in biological assets (Note 2 (Loss) gain on fair value changes in plasma receivables

#### Distribution costs 8.

The major components include the following:

Freight and storage costs

Group		
2022 US\$'000	2021 US\$'000	
(55)	78	
(9,936)	(2,396)	
(1,316)	(585)	
1,730	_	
102	-	
-	(100)	
(89)	(3,281)	
1,971	2,754	
91	70	
129	233	
(77)	(41)	
-	447	
131	370	
(7,319)	(2,451)	

4,154	3,952
(11,473)	(6,403)
(7,319)	(2,451)

	Gro	up
	2022 US\$'000	2021 US\$'000
21)	(5,824)	13,168
	(1,591)	66
	(7,415)	13,234

Gro	oup
2022 US\$′000	2021 US\$'000
035,000	039,000
1,632	1,197

72 KENCANA AGRI LIMITED

# Notes to the Financial Statements (Cont'd)

31 December 2022

# 9. Finance costs

	Group	
	2022 US\$′000	2021 US\$'000
Gross finance costs	16,147	17,493
Less: capitalised in bearer plants (Note 16)	(276)	(811)
Net finance costs	15,871	16,682

#### **10.** Employee benefits expense

	Group	
	2022 US\$′000	2021 US\$'000
Short term employee benefits expense	10,365	10,108
Contribution to defined contribution plans	183	156
Other post-employment benefits (Note 30)	1,033	443
Total employee benefit expense	11,581	10,707
Employee benefits expense included in:		
Cost of sales	6,388	5,369
Administrative expenses	5,193	5,338
	11,581	10,707

#### 11. Income tax

### 11A. Components of tax expense recognised in profit or loss include:

	Gro	Group	
	2022 US\$′000	2021 US\$'000	
Current tax expense:			
Current tax expense	2,791	4,658	
Deferred tax (benefit) expense:	(41 5)	2 750	
Deferred tax (benefit) expense	(415)	3,758	
Adjustments in respect of prior years	(1,969)		
	(2,384)	3,758	
Total income tax expense	407	8,416	

The group's operations are predominantly located in Indonesia. Companies in Indonesia are generally subject to a tax rate of 22% (2021: 22%). Accordingly, the Indonesian statutory tax rate of 22% (2021: 22%) is used in the reconciliation below.

# 11. Income tax (cont'd)

# 11A. Components of tax expense recognised in profit or loss include: (cont'd)

The income tax in profit or loss varied from the amount of income tax determined by applying the Indonesian statutory income tax rate of 22% (2021: 22%) to profit before income tax as a result of the following differences:

	Group	
	2022 US\$'000	2021 US\$'000
Profit before tax	3,025	25,215
Share of results from equity-accounted joint ventures	_	66
Profit before tax and share of results from equity-accounted joint ventures, net of tax	3,025	25,281
Income tax expense at the applicable tax rate	666	5,562
Non-allowable items	1,219	3,898
Effect of different tax rates in different countries	91	50
Deferred tax assets not recognised	400	(1,399
Adjustments in respect of prior years	(1,969)	_
Change in tax rate	_	305
Total income tax expense	407	8,416

The amount of income tax payable outstanding as at the end of the reporting year was US\$736,000 (2021: US\$2,745,000).

# 11B. Deferred tax (benefit) expense recognised in profit or loss include:

Changes in biological assets and plasma receivables Employee benefits provision Tax loss carryforwards Others Deferred tax assets not recognised Total deferred tax (benefit) expense recognised in profit or lo

# 11C. Deferred tax expense recognised in other comprehensive income include:

# Deferred tax:

Employee benefits provision Total tax expense recognised in other comprehensive incom

The above amounts are included in the exchange differences on translating IDR functional currency to US\$ presentation currency in other comprehensive income.

	Gro	up
	2022 US\$′000	2021 US\$'000
	(2,285)	3,339
	(94)	(195)
	(745)	3,658
	340	(1,645)
	400	(1,399)
OSS	(2,384)	3,758

	Gro	oup
	2022 US\$'000	2021 US\$'000
	25	74
me	25	74

31 December 2022

### 11. Income tax (cont'd)

# 11D. Deferred tax balance in the statement of financial position:

	Group	
From deferred toy (liskilities) (cosets recognized in profit or loss)	2022 US\$'000	2021 US\$'000
From deferred tax (liabilities)/assets recognised in profit or loss:	(5 ( 12)	(7.020)
Changes in biological assets and plasma receivables	(5,643)	(7,928)
Employee benefits provision	1,495	1,401
Tax loss carryforwards	11,046	10,301
Others	783	1,123
Unrecognised deferred tax assets	(5,968)	(5,568)
From deferred tax liabilities recognised in other comprehensive income:		
Employee benefits provision	(83)	(58)
Net balance	1,630	(729)
Presented in the statement of financial position as follows:		
Deferred tax liabilities	(4,094)	(5,431)
Deferred tax assets	5,724	4,702
Net balance	1,630	(729)

It is impracticable to estimate the amount expected to be settled or used within one year.

The above deferred tax assets for the tax losses that have not been recognised are in respect of entities for which the future profit streams are not probable against which the deductible temporary difference can be utilised.

Included in unrecognised tax losses are losses that will expire as follows:

Unrecognised deferred tax assets:	Tax lo	osses	Unreco deferred	
	2022	2021	2022	2021
Indonesian companies	US\$'000	US\$'000	US\$'000	US\$'000
Indonesian companies:				
Expiring in year				
2022	-	2,818	-	620
2023	9,823	7,218	2,161	1,588
2024	7,873	7,616	1,732	1,676
2025	1,704	1,126	375	247
2026	259	252	57	55
2027	1,186	_	261	_
Singapore companies:				
Unlimited period	8,127	8,127	1,382	1,382
-	28,972	27,157	5,968	5,568

For the Singapore companies, the realisation of the future income tax benefits from tax loss carryforwards and temporary differences from capital allowance is available for an unlimited future period subject to the conditions imposed by law including the retention of majority shareholders as defined. For the Indonesian companies, the realisation of the future income tax benefits from tax loss carryforwards is available for a period of 5 years subject to the conditions imposed by Indonesian laws.

No deferred tax liability of approximately US\$8,541,000 (2021: US\$9,680,000) has been recognised for taxes that would be payable on the undistributed earnings of the group's Indonesian subsidiaries as the group has determined that these undistributed earnings will not be distributed in the foreseeable future.

# 12. Items in the statement of profit or loss and other comprehensive income

In addition to the charges and credits disclosed elsewhere in the notes to the financial statements, the profit or loss includes the following charges:

Audit fees to independent auditors included under administ - company's auditors

- other auditors

Other fees to independent auditors included under adminis - company's auditors

# 13. Earnings per share

The following table illustrates the numerators and denominators used to calculate basic and diluted amount of earnings per share of no par value:

(a) Numerators: Profit attributable to equity holders (US\$'000)

#### (b) Denominators:

Weighted average number of equity shares ('000) Basic and diluted (Note 26)

Earnings per share (US\$ cents)

The weighted average number of equity shares refers to shares in circulation during the reporting period.

The weighted average number of ordinary shares outstanding during the period and for all periods presented are adjusted for events, if any, that have changed the number of ordinary shares outstanding without a corresponding change in resources. The number of ordinary shares outstanding before the event is adjusted for the proportionate change in the number of ordinary shares outstanding as if the event had occurred at the beginning of the earliest period presented.

There is no dilution of earnings per share as there are presently no dilutive shares outstanding as at the end of the reporting year. The denominators used are the same as those detailed above for both basic and diluted earnings per share.

	Gro	Group		
	2022 US\$′000	2021 US\$'000		
trative expenses:				
	88	80		
	91	94		
strative expenses:				
	36	41		

Grou 2022	ւթ 2021
2,618	16,799
287,011	287,011
0.91	5.85

31 December 2022

# 14. Property, plant and equipment

<u>Group</u>	Freehold land US\$'000	Leasehold buildings US\$′000	Assets under construction US\$'000	Plant, fixtures and equipment US\$'000	Total US\$'000
Cost:					
At 1 January 2021	35	36,028	939	106,877	143,879
Foreign exchange difference	-	(416)	3	(1,301)	(1,714)
Additions	_	144	2,899	1,793	4,836
Disposals	-	(4)	(26)	(439)	(469)
Reclassifications	-	197	(289)	92	-
Transfer to asset held for sale <sup>(a)</sup>		(194)	-	(1,035)	(1,229)
At 31 December 2021	35	35,755	3,526	105,987	145,303
Foreign exchange difference	-	(3,387)	(645)	(10,981)	(15,013)
Additions	-	92	7,638	4,233	11,963
Disposals	-	(7)	(46)	(1,512)	(1,565)
Reclassifications	-	546	(1,561)	1,015	-
At 31 December 2022	35	32,999	8,912	98,742	140,688
Accumulated depreciation:					
At 1 January 2021	_	14,434	_	58,750	73,184
Foreign exchange difference	_	(155)	_	(220)	(375)
Depreciation for the year	_	2,203	_	6,297	8,500
Disposals	_	(3)	_	(406)	(409)
Transfer to asset held for sale <sup>(a)</sup>	_	(59)	-	(660)	(719)
At 31 December 2021		16,420	_	63,761	80,181
Foreign exchange difference	_	(1,683)	_	(7,322)	(9,005)
Depreciation for the year	_	2,176	_	5,569	7,745
Disposals	_	(5)	_	(1,311)	(1,316)
At 31 December 2022		16,908	_	60,697	77,605
Carrying value:					
At 1 January 2021	35	21,594	939	48,127	70,695
At 31 December 2021	35	19,335	3,526	42,226	65,122
At 31 December 2022	35	16,091	8,912	38,045	63,083
			0,512	55,015	00,000

During the reporting year ended 31 December 2021, a reclassification from property, plant and equipment to asset held (a) for sale was made. Please see further details in Note 20.

Assets under construction represent partial payments for the construction of the following assets:

	Gro	Group	
	2022 US\$'000	2021 US\$'000	
Leasehold buildings	5,137	1,220	
Plant and equipment	3,775	2,306	
	8,912	3,526	

# 77 ANNUAL REPORT 2022

# 14. Property, plant and equipment (cont'd)

Allocation of the depreciation expense: Bearer plants (Note 16) Cost of sales Administrative expenses Total

Certain items of property, plant and equipment at a carrying value of US\$10,730,000 (2021: US\$12,620,000) are pledged as security for bank facilities (see Note 27).

Certain right-of-use assets with carrying value of US\$2,913,000 (2021: US\$841,000) are included in plant, fixtures and equipment. The related lease liabilities are disclosed in Note 28. The leases prohibit the lessee from selling or pledging the leased assets as security unless permitted by the owners. There are no variable payments linked to an index. The leases do not provide options to purchase the underlying leased assets outright. The leases do not provide options to extend the leases for a further term.

### 15. Right-of-use assets

The details of right-of-use assets in the statement of financial position are as follows:

# Group

Cost: At beginning of the year Foreign exchange difference At end of the year

# Accumulated depreciation:

At beginning of the year Depreciation for the year Foreign exchange difference At end of the year

### Carrying value:

At beginning of the year At end of the year

The right-of-use assets above are for the lease of office and warehouse premises from a related party. The lease agreement covers a period of 25 years from 1 July 2008 to 30 June 2033. The group has prepaid the lease payments to the related party. Accordingly, no lease liability has been recognised.

Also see Note 14 for certain right-of-use assets included in plant, fixtures and equipment. The leases prohibit the lessee from selling or pledging the leased assets as security unless permitted by the owners. There are no variable payments linked to an index. The leases do not provide options to purchase the underlying leased assets outright. The leases do not provide options to extend the leases for a further term.

2022 US\$'000	2021 US\$'000
50	243
7,590	7,714
105	543
7,745	8,500

2022         2021           US\$'000         US\$'000           694         702           (65)         (8)           629         694           252         213           38         42           (23)         (3)           267         252           442         489           362         442	Office and warehouse premises		
$ \begin{array}{cccccccccccccccccccccccccccccccccccc$			
$ \begin{array}{c} (65) & (8) \\ \hline 629 & 694 \\ \hline 252 & 213 \\ 38 & 42 \\ (23) & (3) \\ \hline 267 & 252 \\ \hline 442 & 489 \\ \end{array} $	03\$ 000	039 000	
629         694           252         213           38         42           (23)         (3)           267         252           442         489	694	702	
252       213         38       42         (23)       (3)         267       252         442       489	(65)	(8)	
38         42           (23)         (3)           267         252           442         489	629	694	
38         42           (23)         (3)           267         252           442         489			
(23) (3) 267 252 442 489	252	213	
<u>    267    252</u> <u>    442    489</u>	38	42	
442 489	(23)	(3)	
	267	252	
362 442	442	489	
	362	442	

31 December 2022

# 16. Bearer plants

At end of the year

	Group	
	2022 US\$'000	2021 US\$'000
<u>Cost:</u>		
At beginning of the year	170,071	175,237
Additions	887	568
Capitalisation of interest cost (Note 9)	276	811
Capitalisation of depreciation expense (Note 14)	50	243
Written off	(77)	(51)
Transfer to asset held for sale (a)	_	(4,723)
Foreign exchange difference	(15,865)	(2,014)
At end of the year	155,342	170,071
Accumulated Depreciation:		
At beginning of the year	51,308	45,934
Depreciation for the year	7,285	6,818
Written off	_	(10)
Transfer to asset held for sale (a)	_	(942)
Foreign exchange difference	(5,147)	(492)
At end of the year	53,446	51,308
Carrying Value:		
At beginning of the year	118,763	129,303

(a) During the reporting year ended 31 December 2021, a reclassification from bearer plants to asset held for sale was made. Please see further details in Note 20.

101,896

118,763

Depreciation expense of bearer plants is included in cost of sales.

The interest capitalised is the actual interest incurred on the bank borrowings to finance the development of oil palm plantations. The interest rates are disclosed in Note 27.

At the end of the reporting year, bearer plants comprise of oil palm trees as follows:

	Grou	Group	
	2022	2021	
Planted area amounts:			
- mature (US\$'000)	88,935	83,635	
- immature (US\$'000)	12,961	35,128	
	101,896	118,763	
Planted area size:			
- mature (hectares)	49,504	46,943	
- immature (hectares)	1,291	3,849	
	50,795	50,792	

At the end of reporting year, the bearer plants are pledged for certain bank borrowings (see Note 27).

# 17. Investments in subsidiaries

Movements during the year: At the beginning of the year Foreign exchange difference At the end of the year
Total carrying value comprises: Unquoted shares, at cost Quasi-equity loans receivable Allowance for impairment loss Foreign exchange difference Total
Movements in allowance for impairment: At beginning and end of the year
The quasi-equity loans are interest-free loans to subsi occur in the foreseeable future. They are, in substance
The listing of and information on the subsidiaries are
The recoverable amounts of the investments in sub- using cash flow projections from financial budgets ca were based on the following key assumptions:

Discount rate
Inflation rate
FFB yield rates (metric tonne per hectare)
CPO extraction rates
Projected selling prices per metric tonne (IDR'000)

The VIU calculations applied a discounted cash flow model using cash flow projections.

The calculations of VIU are most sensitive to the following key assumptions:

Discount rate – The discount rate applied to the cash flow projection is post-tax derived from the weighted average cost of capital of the oil palm plantation sectors on the assumption that funds are available at the prevailing rates and will continue to be available throughout the forecast period.

Inflation rate - The inflation rate is based on forecast provided by the Ministry of Finance, Indonesia.

FFB yield rates – Yield per hectare of oil palm trees is determined by reference to guidelines issued by the Indonesian Oil Palm Research Institute (Pusat Penelitian Kelapa Sawit) and PT Socfin Indonesia (Socfindo), which varies with the average age of oil palm trees.

Company		
2022 US\$'000	2021 US\$'000	
36,891	37,320	
(3,428)	(429)	
33,463	36,891	
12,961	12,961	
34,842	34,842	
(339)	(339)	
(14,001)	(10,573)	
33,463	36,891	
220	220	
339	339	

sidiaries for which there are no significant settlements planned or likely to ice, part of the company's net investment in the subsidiaries.

e disclosed in Note 37.

osidiaries have been determined based on value-in-use ("VIU") method alculated for the remaining useful life of each plantation. The calculations

2022	2021
11.8%	10.4%
3.6%	3.0%
6.2 – 27.7	6.0 - 27.0
19.4% - 24.9%	21.5% - 23.5%
10,153 – 10,410	9,313 – 10,044

31 December 2022

## 17. Investments in subsidiaries (cont'd)

Extraction rates - Extraction rates are estimated using the historical extraction rates adjusted for the impact of increasing maturity of the plantations and upkeep costs.

CPO prices - The projected CPO prices were based on the international market prices retrieved from World Bank forecasts and local market prices retrieved from Indonesian Oil Palm Research Institute.

Based on the above analysis, management has assessed that the investments in subsidiaries are not impaired as at 31 December 2022.

### Sensitivity to changes in assumptions

Changes to the assumptions used by management to determine the recoverable amounts may have an impact on the results of the assessment. Management is of the opinion that no reasonably possible change in any of the key assumptions stated above would cause the carrying amount of the investments in subsidiaries to materially exceed their recoverable amounts.

### 18. Investments in joint ventures

	Group	
	2022 US\$'000	2021 US\$'000
Movements during the year:		
At beginning of the year	-	-
Loans and advances to joint ventures (Note 23A)	-	66
Share of results from equity-accounted joint ventures – continuing operations	-	(66)
At end of the year		
Carrying value:		
Loans and advances to joint ventures	-	66
Share of loss from equity-accounted joint ventures	-	(66)
At end of the year		

The listing of and information on the joint arrangements are given below:

Name of joint arrangements, country of incorporation, place of operations and principal activities	Percentage of equity held by the group	
	2022 %	2021 %
Joint venture – PT Cahaya Permata Gemilang. ("CPG") #a Indonesia Investment holding	/0	78.5
Joint venture – PT Belitung Energy. ("BE") #b Indonesia Investment holding	78.5	78.5

### 18. Investments in joint ventures (cont'd)

The listing of and information on the joint arrangements are given below: (cont'd)

# Name of subsidiaries owned by joint arrangement, country of incorporation, place of operations and principal activities

#### Held through PT Cahaya Permata Gemilang

PT Listrindo Kencana ("LK") #a Indonesia Power generation

PT Energy Karya Persada ("EKP") #a Indonesia Power generation

## Held through PT Belitung Energy

PT Energy Cipta Utama ("ECU") #b Indonesia Dormant

- was completed on 10 February 2022.
- member firm is Amir Abadi Jusuf, Aryanto, Mawar dan Rekan ("RSM Indonesia"), Jakarta, Indonesia.

There is no joint venture that is considered material to the reporting entity in the current reporting year.

19. Land use rights

#### Cost:

At beginning of the year Foreign exchange difference Additions Transfer to asset held for sale (a) At end of the year

# Accumulated amortisation:

At beginning of the year Foreign exchange difference Amortisation for the year included under cost of sales Transfer to asset held for sale (a) At end of the year

#### Carrying value:

At beginning of the year At end of the year

Percentage of equity held by the group		
2022	2021	
%	%	

78.5

78.5

78.5 78.5

#a. The disposal of PT Cahaya Permata Gemilang and its subsidiaries, PT Listrindo Kencana and PT Energy Karya Persada

#b. Audited by a member firm of RSM International of which RSM Chio Lim LLP in Singapore is a member. The name of the

Group			
2022	2021		
US\$'000	US\$'000		
38,190	42,584		
(3,550)	(485)		
(3,330)	878		
_	(4,787)		
34,640	38,190		
9,568	9,405		
(948)	(100)		
1,129	1,289		
-	(1,026)		
9,749	9,568		
28,622	33,179		
24,891	28,622		

31 December 2022

# 19. Land use rights (cont'd)

	Gro	Group	
	2022 US\$'000	2021 US\$'000	
Balance to be amortised:			
Not later than one year	1,071	1,180	
Later than one year and not later than five years	4,283	4,720	
Later than five years	19,537	22,722	
	24,891	28,622	

(a) During the reporting year ended 31 December 2021, a reclassification from land use right to asset held for sale was made. Please see further details in Note 20.

The land rights with a carrying value of US\$23,762,000 (2021: US\$27,394,000) have been pledged as security for bank facilities (see Note 27).

At the end of the reporting year, the group's land rights covering a total land area shown below, represent Business Usage Rights ("Hak Guna Usaha" or "HGU") that have been applied for. Out of these land rights, the certificates for 109,948 hectares were obtained before 31 December 2022 while the land rights certificates covering the remaining area of 4,371 hectares are still in the progress of preparation as at the date of this report. The group has been given a permit to arrange for land clearing for oil palm plantation purposes. The land rights will be amortised once the land is available for use by the group.

The legal terms of the group's existing certified land rights expire in various years. The details are as follows:-

Land rights	Year of expiry
10,821 hectares 99,127 hectares 4,371 hectares	2028 – 2032 2033 – 2052 Certificates have yet to be received as of the date of this report
114,319 hectares	Certificates have yet to be received as of the date of this report

During the term of the lease, no other significant payments are required in respect of these land use rights, which are restricted for the use of palm oil plantation. The leases prohibit the lessee from selling or pledging the leased assets as security unless permitted by the owners. There are no variable payments linked to an index. The leases do not provide options to purchase the underlying leased assets outright. The leases do not provide options to extend the leases for a further term.

# 20. Assets held for sale

Details of the assets classified as held for sale are as follows:

	Gro	Group	
	2022 US\$′000	2021 US\$'000	
Disposal of PT Karunia Alam Makmur ("KAM")	4,987	5,558	
Loan receivable from joint venture	_	2,732	
Total assets classified as held for sale	4,987	8,290	

An impairment loss of US\$89,000 (2021: US\$3,281,000) has been recognised for these assets classified as held for sale. The proceeds from disposal are expected to meet the net carrying amount of the relevant assets and liabilities.

# 20. Assets held for sale (cont'd)

#### Disposal of KAM

On 23 November 2021, the company and two of its wholly-owned indirect subsidiaries entered into a Conditional Share Sale and Purchase Agreement with an external party, PT Central Cipta Murdaya for the sale of its entire equity interests in a wholly owned subsidiary, PT Karunia Alam Makmur ("KAM"). Following the approval of shareholders of the company at the Extraordinary General Meeting held on 23 December 2022, the transaction was completed on 17 February 2023. The summary of the carrying amounts of the assets and liabilities of KAM that has been classified as held for sale is as follows:

Cash and cash equivalents Inventories Trade and other receivables Property, plant and equipment, net <sup>(a)</sup> Bearer plants, net <sup>(a)</sup> Land use rights, net <sup>(a)</sup> Total assets of KAM Impairment loss Foreign exchange difference Asset held for sale Trade and other payables Current tax payable Current portion of long term borrowings Estimated liabilities for employee benefits

Long term bank loan Liabilities held for sale Net carrying amount at end of the year

Movements in the above allowance: Balance at beginning of the year Impairment for assets held for sale (Note 6) Balance at the end of the year

(a) Stated net of depreciation expense of US\$90,000, US\$216,000 and US\$138,000 for property, plant and equipment bearer plants and land use rights respectively.

The consideration of US\$4,987,000 has been fully received in February 2023.

#### Loan receivable from joint venture

On 12 December 2019, the company, together with its subsidiary, PT Sawindo Kencana ("SWK"), entered into a Conditional Sales and Purchase Agreement ("CSPA") with PT Biomassa Energi Jaya ("BEJ"), a related party, for the sale of 78.5% of the issued shares and paid-up share capital of PT Cahaya Permata Gemilang ("CPG"). The related assets of CPG and its subsidiaries have been presented in the statement of financial position as "assets held for sale". The sale was completed on 10 February 2022. There was no significant difference in selling price from the carrying value.

2022 US\$′000	2021 US\$′000
56	52
59	59
451	7
382	510
3,224	3,781
3,281	3,761
7,453	8,170
(2,701)	(2,612)
235	—
4,987	5,558
1,330	916
1	6
1,520	1,191
20	31
9	1,685
2,880	3,829
2,107	1,729
(2,612)	_
(89)	(2,612)

216 000 and I	115\$138.000	for property	nlant	and	equinment

(2.701)

(2.612)

31 December 2022

# 20. Assets held for sale (cont'd)

	Group	
	2022 US\$′000	2021 US\$'000
Movements during the year on loan receivable:		
Balance at beginning of the year	2,732	2,541
Proceeds on completion of disposal:		
Down payment received	(1,500)	-
Re-classified as other receivables (Note 23)	(1,232)	-
Additions	_	863
Impairment on assets held for sale (Note 6)	_	(669)
Foreign exchange difference	_	(3)
Balance at end of the year		2,732

The impact of the discontinued operations on the cash flows of the group for the reporting year ended 31 December 2022 and 2021 is as follows:

	Group	
	2022 US\$'000	2021 US\$'000
Operating cash outflows	_	863
Total cash outflows	_	863

#### 21. Biological assets

	Group	
	2022 US\$'000	2021 US\$'000
Movements in fair value		
At beginning of the year	36,815	23,841
Foreign exchange difference	(3,120)	(194)
Fair value less estimated point-of-sale costs (Note 7)	(5,824)	13,168
At end of the year (Level 3)	27,871	36,815

There was no change in the fair value hierarchy during the year. The group's oil palm plantations are located in Indonesia.

Biological assets comprise of un-harvested fresh fruit bunches ("FFB") growing on oil palm trees (bearer plants). The group measures its biological assets at fair value less cost to sell at the point of harvest, which requires the use of estimates and assumptions. Significant components of fair value measurement on a recurrent basis were determined using assumptions and estimates such as the yield of oil palm trees, annual discount rate, and projected selling prices of FFB. Any changes in fair values of these biological assets would affect the group's profit and carrying value of the biological assets. It is impracticable to disclose the extent of the possible effects. It is reasonably possible, based on existing knowledge, that outcomes within the next reporting year that are different from assumptions could require a material adjustment to the carrying amount of the balances affected.

## 21. Biological assets (cont'd)

The fair value of the biological assets was measured with the assistance of KIPP Benedictus Darmapuspita dan Rekan, a firm of independent professional valuers based on the present value of the expected net cash flows of the FFB on the trees as at the valuation date of 31 December 2022. The expected net cash flows of the un-harvested FFB were determined using the forecast market price of FFB. The significant assumptions made in determining the fair values of the un-harvested FFB are as follows:

- un-harvested FFB growing on the oil palm trees in December 2022;
- and
- (iii) which is used as an estimate for the forecasted market prices.

The fair value of biological assets would be affected by changes in the above assumptions used, particularly the FFB prices used and projected volumes of FFB.

#### Sensitivity on unobservable inputs:

Favourable or adverse changes in discount rate, projected selling prices and projected volumes of FFB will increase or decrease the fair value.

If the projected selling prices of FFB used in the above valuation increased or decreased by 5%, assuming all other variables are held constant, the group's profit before tax and the carrying value of biological assets would increase or decrease by approximately US\$2,276,000 (2021: US\$2,734,000) as a result of higher or lower gains arising from changes in fair value of the biological assets.

If the projected volumes of FFB harvested used in the above valuation increased or decreased by 5%, assuming all other variables are held constant, the group's profit before tax and the carrying value of biological assets would increase or decrease by approximately US\$1,958,000 (2021: US\$2,471,000) as a result of higher or lower gains arising from changes in fair value of the biological assets.

If the discount rate used in the above valuation increased or decreased by 1%, assuming all other variables are held constant, the group's profit before tax and the carrying value of biological assets would decrease or increase by approximately US\$74,000 (2021: US\$92,000).

During the reporting year, the group harvested approximately 617,454 tonnes (2021: 585,285 tonnes) of FFB from the oil palm trees.

At the end of the reporting year, the biological assets are pledged for certain bank borrowings (see Note 27).

(i) Projected volumes of FFB to be harvested subsequent to year-end are based on inspection of the actual condition of

(ii) The discount rate used in 2022 is 11.79% per annum (2021: 10.67% per annum). Such discount rates represent the asset specific rate for the group's plantation operations which is applied in the discounted future cash flows calculations;

The projected selling prices of FFB are based on FFB published prices for the respective provinces for December 2022,

31 December 2022

# 21. Biological assets (cont'd)

# Risk management strategy related to agricultural activities:

The group is exposed to the following risks relating to its oil palm plantations.

Regulatory and environmental risks:

The group is subject to laws and regulations in Indonesia. The group has established environmental policies and procedures aimed at compliance with local environmental and other laws.

### Supply and demand risks:

The group is exposed to risks arising from fluctuations in the price and sales volume of CPO and Crude Palm Kernel Oil ("CPKO"). When possible, the group manages this risk by aligning its harvest volumes to market supply and demand. Management performs regular industry trend analyses for projected harvest volumes and pricing.

#### Climate and other risks:

The group's plantations are exposed to the risk of damage from climatic changes, diseases, forest fires and other natural forces. The group has extensive processes in place aimed at monitoring and mitigating those risks, including regular plantation health inspections and industry pest and disease surveys. The group is also insured against natural disasters such as floods and hurricanes.

#### 22. Inventories

	Gro	Group	
	2022 US\$'000	2021 US\$'000	
Raw materials, consumables and supplies	9,729	6,048	
Finished goods and goods for resale (CPO and CPKO)	6,281	6,884	
	16,010	12,932	
Decrease /(Increase) in inventories of finished goods Raw materials and consumables used included in cost of sales	603 40,827	(1,104) 33,337	

Inventories with a carrying value of US\$3,789,000 (2021: US\$2,513,000) are pledged as security for bank facilities (see Note 27).

# 23. Trade and other receivables

<u>Non-current</u> <u>Other receivables:</u> Advances under Plasma Programme (Note 31)

<u>Current</u> <u>Trade receivables:</u> Outside parties

#### Other receivables:

Staff advances Prepaid taxes Value added tax receivable Advances under Plasma Programme (Note 31) Receivable from related party on disposal of joint venture (Note 2 Other receivables

# Total trade and other receivables

Certain receivables with a carrying value of US\$3,073,000 (2021: US\$2,796,000) have been pledged as security for bank facilities (see Note 27).

<u>Current</u> <u>Other receivables:</u> Subsidiaries Less allowance for impairment Total other receivables (Note 3)

Movements in above allowance on other receivables: At beginning of the year Foreign exchange difference At end of the year

The trade receivables are subject to the expected credit loss model under the financial reporting standard on financial instruments. The methodology applied for impairment loss is the simplified approach to measuring expected credit losses ("ECL") which uses a lifetime expected loss allowance for all trade receivables. The expected lifetime losses are recognised from initial recognition of these assets. These assets are grouped based on shared credit risk characteristics and the days past due for measuring the expected credit losses. The expected credit losses are based on the past payment experience and the corresponding historical credit losses experienced within this period. The historical loss rates are adjusted to reflect current and forward-looking information on macroeconomics factors affecting the ability of the customers to settle the receivables. The group deals with regular customers and has arrangements to obtain advance payments to limit its credit risk. At the end of the reporting year, there were no amounts for trade receivables that were impaired.

	Group		
	2022 US\$'000	2021 US\$'000	
	5,394	3,668	
	3,453	4,537	
	25	54	
	5,526	3,565	
	8,341	8,782	
	10,582	15,535	
20)	1,232	-	
	194	366	
	25,900	28,302	
	29,353	32,839	
	34,747	36,507	

Com	pany
2022	2021
US\$'000	US\$'000
32,179	37,030
(4,931)	(5,358)
27,248	31,672
5,358	5,361
(427)	(3)
4,931	5,358

31 December 2022

# 23. Trade and other receivables (cont'd)

At the end of the reporting year, the aging analysis of trade receivables which were past due but not impaired is as follows:

	Group	
	2022 US\$'000	2021 US\$'000
Receivables past due:		
0-90 days past due	221	324
More than 91 days past due	52	14
	273	338

As part of the process of setting customer credit limits, different credit terms are used. The average credit period generally granted to trade customers is about 30 days (2021: 30 days). However, some customers take a longer period to settle the amounts.

Concentration of trade receivable customers as at the end of the reporting year:

	Gro	oup
	2022 U\$\$'000	2021 US\$'000
Top 1 customer	1,277	3,536
Top 2 customers	2,198	4,003
Top 3 customers	2,786	4,131

The other receivables at amortised cost are subject to the expected credit loss ("ECL") model under the financial reporting standard on financial instruments. The group's other receivables at amortised cost and which can be graded as low risk individually are considered to have low credit risk. The company's other receivables are attributed to a few subsidiaries which can be credit risk graded individually and these are recorded in inception net of expected lifetime ECL. At the end of the first reporting period, a loss allowance is recognised at an amount equal to 12 month expected credit losses because there has not been a significant increase in credit risk since initial recognition. At each subsequent reporting date, an evaluation is made whether there is a significant change in credit risk by comparing the debtor's credit risk at initial recognition (based on the original, unmodified cash flows) with the credit risk at the reporting date (based on the modified cash flows). Adjustment to the loss allowance is made for any increase or decrease in credit risk.

#### 23A. Loan receivable from joint venture

	Group	
	2022 US\$'000	2021 US\$'000
Movement during the year:		
Balance at the beginning of the year	-	-
Additions	-	100
Repayments	-	-
Interest income (Note 3B)	-	134
Amount off-set against loan receivable from joint ventures (Note 18)	-	(66)
Allowance for impairment (Note 6)		(100)
Foreign exchange difference		(68)
Balance at the end of the year		_

The loan was carried at amortised cost using the effective interest method. The carrying amount is a reasonable approximation of fair value.

# 24. Other non-financial assets

		Gro	Group Company		pany
		2022 US\$'000	2021 US\$'000	2022 US\$'000	2021 US\$'000
	Advance payments	2,321	1,592	_	
	Prepayments	821	1,708	1	1
	. /	3,142	3,300	1	1
5.	Cash and cash equivalents				
		Gro	oup	Com	pany
		2022 US\$′000	2021 US\$'000	2022 US\$′000	2021 US\$'000
	Not restricted in use	2,871	3,380	76	77
	Deposits pledged for bank facilities	13,971	15,347	_	_
	Cash at end of the year	16,842	18,727	76	77

# 25A. Cash and cash equivalents in consolidated statement of cash flows:

Amount as shown above Bank overdrafts (Note 27) Deposits pledged for bank facilities Cash and cash equivalents for consolidated statement of cas of the year

#### 25B. Non-cash transactions:

Additions to property, plant and equipment include right-of-use assets of US\$2,631,000 (2021: US\$405,000) acquired by means of leases and an amount of US\$536,000 (2021: US\$638,000) that remains unpaid at the end of the year.

### 25C. Reconciliation of liabilities arising from financing activities:

		Cash		
	1 January 2022 US\$'000	flows (net of repayment) US\$'000	Non-cash changes US\$'000	31 December 2022 US\$'000
Lease liabilities <sup>(a)</sup>	377	(644)	2,492 (c)&(d)	2,225
Other financial liabilities (b)	230,932	(26,725)	(10,960) (d)	193,247
Total liabilities from financing activities	231,309	(27,369)	(8,468)	195,472

Group		
2022 US\$'000	2021 US\$'000	
16,842	18,727	
_	(438)	
(13,971)	(15,347)	
2,871	2,942	
	<b>2022</b> US\$'000 16,842 - (13,971)	

31 December 2022

# 25. Cash and cash equivalents (cont'd)

#### 25C. Reconciliation of liabilities arising from financing activities (cont'd):

	1 January 2021 US\$'000	Cash flows (net of repayment) US\$'000	Non-cash changes US\$'000	31 December 2021 US\$'000
Lease liabilities (a)	276	(300)	401 (c)&(d)	377
			(2,876) (e)	
Other financial liabilities (b)	248,525	(13,935)	(782) (d)	230,932
Total liabilities from financing activities	248,801	(14,235)	(3,257)	231,309

(a) Lease liabilities include current and non-current portions. Also see Note 28.

- (b) Other financial liabilities include current and non-current portions. Also see Note 27.
- (c) Additions of right-of-use assets.
- (d) Foreign exchange movements.
- (e) Reclassification of KAM's long term bank loan of US\$1,685,000 and current portion of long term borrowings of US\$1,191,000 as liabilities held for sale. Also see Note 20.

### 26. Share capital

	Number of shares issued ′000	Share capital US\$'000
Ordinary shares of no par value: Balance at 1 January 2021, 31 December 2021 and 31 December 2022	287,011	93,860

The ordinary shares of no par value which are fully paid carry no right to fixed income. The company is not subject to any externally imposed capital requirements except as noted below.

#### Capital management:

The objectives when managing capital are: to safeguard the reporting entity's ability to continue as a going concern, so that it can continue to provide returns for owners and benefits for other stakeholders, and to provide an adequate return to owners by pricing the sales commensurately with the level of risk. The management sets the amount of capital to meet its requirements and the risk taken. There were no changes in the approach to capital management during the reporting year. The management manages the capital structure and makes adjustments to it where necessary or possible in the light of changes in conditions and the risk characteristics of the underlying assets. In order to maintain or adjust the capital structure, the management may adjust the amount of dividends paid to owners, return capital to owners, issue new shares, or sell assets to reduce debt. Adjusted capital comprises all components of equity (that is, share capital and reserves).

In order to maintain its listing on the Singapore Stock Exchange, it has to have share capital with a free float of at least 10% of the shares. The company met the capital requirement on its initial listing and the rules limiting treasury share purchases mean it will continue to satisfy that requirement, as it did throughout the reporting year. Management receives a report from the share registrars frequently on substantial share interests showing the non-free float to ensure continuing compliance with the 10% limit throughout the reporting year.

The management does not set a target level of gearing but uses capital opportunistically to support its business and to add value for shareholders. The key discipline adopted is to widen the margin between the return on capital employed and the cost of that capital.

#### 26. Share capital (cont'd)

### Capital management: (cont'd)

The management monitors the capital on the basis of the debt-to-adjusted capital ratio. This ratio is calculated as net debt/ adjusted capital (as shown below). Net debt is calculated as total borrowings less cash and cash equivalents.

Net debt: All current and non-current borrowings including lease liab Less: cash and cash equivalents Net debt

Adjusted capital: Total equity

Debt-to-adjusted capital ratio

The decrease in the debt-to-adjusted capital ratio for the reporting year resulted mainly from the repayment of borrowings.

All reserves classified on the face of the statements of financial position as retained earnings represent past accumulated earnings and are distributable. The other reserves are not available for cash dividends unless realised.

#### 27. Other financial liabilities

<u>Non-current</u> <u>Floating interest rates:</u> Investment loans (secured) (Note 27A) Term loans (secured) (Note 27A)

#### Current

<u>Floating interest rates:</u> Bank overdrafts (secured) (Notes 25A and 27A) Bank loans (secured) (Note 27A) Investment loans (secured) (Note 27A) Term loans (secured) (Note 27A)

Total other financial liabilities

	Gro	Group		
	2022 US\$′000	2021 US\$'000		
pilities	195,472	231,309		
	(16,842)	(18,727)		
	178,630	212,582		
	20 522			
	30,532	30,765		
	585%	691%		

Group		
2022	2021	
US\$'000	US\$'000	
97,706	119,653	
47,124	59,587	
144,830	179,240	
_	438	
20,873	27,067	
16,428	15,066	
11,116	9,121	
48,417	51,692	
193,247	230,932	

31 December 2022

# 27. Other financial liabilities (cont'd)

# 27A. Bank overdrafts and bank loans

The range of floating interest rates paid was as follows:

	Group		
	2022	. 2021	
Bank overdrafts – secured			
Indonesian Rupiah	-	8.75%	
Bank loans – secured			
United States dollar 6.00%	- 6.86% 4	.00% - 6.00%	
Indonesian Rupiah 6.15% -	- 10.75% 6.	15% - 14.00%	
Investment loans – secured			
United States dollar 5.5	50%	5.50%	
Indonesian Rupiah 9.0	00% 9.	00% - 10.50%	
Term loans – secured			
United States dollar 6.8	86%	3.10%	
Indonesian Rupiah 10.	.00%	_	
Singapore dollar 4.8	85%	2.06%	

The bank overdrafts and other secured banking facilities are covered by way of negative pledges on certain deposits, inventories, receivables, land use rights, property, plant and equipment, bearer plants and biological assets of the group.

The floating rate loans are with interest rates that are re-set regularly at one to three months intervals.

The scheduled maturities of the group's borrowings are as follows:

Long-term borrowings: 2022	Indonesian Rupiah US\$'000	Singapore dollars US\$'000	United States dollars US\$'000	Total US\$'000
2-5 years	66,215	505	57,967	124,687
Over 5 years	13,729	_	6,414	20,143
Total	79,944	505	64,381	144,830
<b>2021</b> 2 – 5 years Over 5 years	58,232 32,667	535 102	80,848 6,856	139,615 39,625
Total	90,899	637	87,704	179,240

The loan agreements include covenants that require the maintenance of certain financial ratios. Any non-compliance with these covenants will result in these loans becoming repayable immediately upon service of a notice by default by the lenders. As at reporting year end, there were certain breaches in loan agreement covenants for loans amounting to US\$47,258,000 (2021: US\$77,974,000) and the lenders have not made a demand for repayment and agreed to waive the breaches prior to the reporting year end.

# 28. Lease liabilities

Lease liabilities, current Lease liabilities, non-current Total
A summary of the maturity analysis of lease liabilities is disclosed
The right-of-use assets are included in plant, fixtures and equip years). The fixed rate of interest for the leases is about 4.1% to 1 repayment basis and no arrangements have been entered into are secured by the lessor's charge over the right-of-use assets.
The fair value of the leases was estimated by discounting the fu year-end interest rates ranging between 4.1% to 11.8% (2021:
Trade and other payables
Non-current
Other payables:

Other	payables:	
	ces from customers	

# **Current**

29.

<u>Trade payables:</u> Outside parties and accrued liabilities Related parties (Note 3)

# Other payables:

Advances from customers
Related parties (Note 3)
Other payables and accrued liabilities

Total trade and other payables

In 2021, other payables to the related parties included balances owing to a director of US\$92,000 which bore interest at 10.5% and was unsecured. This was settled in 2022.

The movements in advances from customers are as follows:

At beginning of the year Advances received during the year Revenue recognised during the year At the end of the year

Group		
2022	2021	
US\$'000	US\$'000	
913	149	
1,312	228	
2,225	377	

losed in Note 33E.

uipment (see Note 14). The average lease term is 3 years (2021: 3 to 11.8% (2021: 6.6% to 13.4%) per year. All leases are on a fixed not for contingent rental payments. The obligations under leases s.

future cash flows payable under the terms of the leases using the 1: 6.6% to 13.4%) per year.

			mpany
2022 US\$'000	2021 US\$'000	2022 US\$'000	2021 US\$'000
20,163	-	-	_
8,269	12,017	_	_
286	-		
8,555	12,017	_	
12,238	22,606	-	-
-	133	-	_
18,462	19,250	128	70
30,700	41,989	128	70
39,255	54,006	128	70
59,418	54,006	128	70

Group		
2022 US\$'000	2021 US\$'000	
22,606	21,370	
92,107	74,959	
(82,312)	(73,723)	
32,401	22,606	

31 December 2022

# 29. Trade and other payables (cont'd)

	Group	
	2022 US\$'000	2021 US\$'000
The aggregate amount of the advances from customers allocated to the performance		
obligations that are unsatisfied as of the end of the reporting year:		
Expected to be recognised within 1 year	12,238	22,606
Expected to be recognised after 1 year but before 2 years	5,761	-
Expected to be recognised after 2 years	14,402	-
At the end of the year	32,401	22,606

The advance consideration relates to monies received from customers for which no transfer of control occurs, and therefore no revenue is recognised. The entity recognises revenue for each respective performance obligation when control of the product transfers to the customers concerned.

#### 30. Other non-financial liabilities

	Gro	Group	
	2022 US\$′000	2021 US\$'000	
Employee pension benefits	6,423	6,137	

#### Estimated liability for employee pension benefits

Besides the benefits provided under the defined contribution retirement plans, the group has recorded additional provisions for employee service entitlements in order to meet the minimum benefits required to be paid to the qualified employees, as required under existing manpower regulations in Indonesia. The additional provisions are measured based on actuarial computations prepared by an independent firm of actuaries, KKA Azwir Arifin & Rekan, using the "Projected Unit Credit" method which is covered in their reports dated 11 January 2023. The related actuarial liabilities for employee pension benefits are as follows:

	Group	
	2022 US\$'000	2021 US\$'000
Present value of employee benefits obligation in addition to the defined contribution		
scheme	7,028	6,207
Foreign currency alignment	(605)	(70)
	6,423	6,137

Changes in the present value of the defined benefits obligation are as follows:

	Gro	Group	
	2022 US\$′000	2021 US\$'000	
Benefits obligation at beginning of the year	6,137	6,137	
Current service costs	220	625	
Interest costs on benefits obligation	435	422	
Actuarial gain	(142)	(342)	
Loss on curtailment	3	-	
Past service costs – vested	375	(604)	
Transfer to liabilities held for sale	-	(31)	
Foreign currency alignment	(605)	(70)	
Benefits obligation at end of the year	6,423	6,137	

# 30. Other non-financial liabilities (cont'd)

# Estimated liability for employee pension benefits (cont'd)

The following table summarises the component of net employee benefits expense recognised in the profit or loss and other comprehensive income:

Current service costs Gains on curtailment Past service costs – vested Interest costs on benefits obligation Components of employee benefits expense recognised in pro-Component of employee benefits gain recognised in other content of the temployee benefits for temployee

The principal assumptions used in determining post-employment obligations for the plan are as follows:

Annual discount rate	:	5.52% to 7.44% in 20
Future annual salary increase	:	5% in 2022 and 2021
Annual employee turnover rate	:	7% in 2022 and 2021 0% at the age of 55
Disability rate	:	10% per year in 2022
Retirement age	:	55 years of age
Mortality rate	:	Indonesian mortality t

The assumptions relating to longevity used to compute the defined benefit obligation liabilities are based on best estimate of the mortality of plan members both during and after employment based on the published mortality tables commonly used by the actuarial profession in each territory concerned.

For the above significant actuarial assumptions, a sensitivity analysis on the defined benefit obligation has been determined based on reasonably possible changes of the assumption occurring at the end of the reporting year, while holding all other assumptions constant:

If the discount rate is 1% higher/(lower) If the salary rate is 1% lower/(higher)

For the above sensitivity analysis, the present value of the defined benefit obligation has been determined using the projected unit credit method at the end of the reporting year. Such sensitivity analysis might not be representative of the actual change in the defined benefit obligation as it is unlikely that the change in assumptions would occur in isolation of one another.

	Group	
	2022 U\$\$'000	2021 US\$'000
	220	625
	3	_
	375	(604)
	435	422
rofit or loss (Note 10) comprehensive income,	1,033	443
•	(104)	(267)
	929	176

022 and 6.87% to 7.59% in 2021

1 for employees under 40 years old and decreasing linearly until years

and 2021

table 4

Gro	oup
Decrease US\$'000	Increase US\$'000
304	(340)
313	(344)

31 December 2022

# 31. Contingent liabilities

# Arrangements under the Plasma Programme

The Indonesian authorities require oil palm plantations to develop the surrounding local plantation areas held by small landholders when applying for land rights for oil palm plantations. This form of assistance to local small landholders is generally known as the Plasma Programme. Under the Plasma Programme, a plantation developer transfers a designated land area to the small landholders, who then operate the plasma plantation under the supervision of the plantation developer.

Certain subsidiaries of the group have implemented the Plasma Programme using plantation business cooperatives scheme (Kredit Koperasi Primer Anggota or "KKPA"), cooperation in local community oil palm plantation scheme (Kebun Kelapa Sawit Rakyat or "KKSR"), and independent plasma scheme (Plasma Mandiri).

Under the KKPA scheme, the villagers typically occupy the land and the group helps to develop the land and manage the oil palms to maturity. The development costs are funded by bank loans, which are guaranteed by the group using the aforementioned land certificates and/or other appropriate forms of security as collateral. Upon maturity of the oil palms, the land will be maintained and managed by the villagers or in the future by the group. The harvested fresh fruit bunches ("FFB") will then be sold to the group. The villagers will repay the loan facilities from a portion of the FFB sale proceeds. The group obtains a power of attorney to manage the accounts of the villagers into which all monies from the sale of FFB will be deposited. This power of attorney allows the group to withdraw funds from such accounts to pay for all the villagers operating costs and expenses. Under the KKSR scheme, the villagers also typically occupy the land. The group will provide seedlings and the regional authorities will provide fertiliser to the villagers. Post-harvest, the FFB will be sold to the group and part of the sale proceeds will be paid to the group and the regional authorities as payment for the seedlings and fertiliser respectively. Plasma Mandiri is a scheme whereby the group will provide the seedlings to the villagers, and the villagers will plant and maintain the plantations. Post-harvest, the FFB will be sold to the group and part of the sale proceeds will be paid to the group as payment for the seedlings provided. There is no government involvement under this scheme.

Costs incurred during development up to conversion of the oil palm plantations and temporary funding to the villagers for working capital purposes are included in other receivables in the statement of financial position. The funds received from the designated banks on behalf of villagers for the development and operations of the plantations are offset against advances under Plasma Programme in the statement of financial position.

The development of plantations is financed by credit investment facilities granted by designated banks to the villagers through local cooperatives as the representatives of the villagers. The loan facilities are secured by the land certificates held by the villagers and corporate guarantees from the group. The credit facility amounts and the outstanding balances of the bank loans granted by the banks to the villagers as at the end of the reporting year are as follows:

	Group	
	2022 US\$'000	2021 US\$'000
Facility amounts	22,059	27,266
Outstanding balances	12,888	15,193

# 31. Contingent liabilities (cont'd)

# Arrangements under the Plasma Programme (cont'd)

As mentioned above, upon maturity of the oil palm, the land will be maintained and managed by the villagers or in the future by the group. The harvested FFB will then be sold to the group. The villagers will repay the loan facilities from a portion of the FFB sale proceeds. In addition, the group may provide temporary funding to the local cooperatives for working capital purposes. The cost of development of plantations and temporary funding provided by the group to local cooperatives as at the end of the reporting year are as follows:

Presented as other receivables (Note 23): Advances under Plasma Programme, current Advances under Plasma Programme, non-current Total

The advances under Plasma Programme that are not secured by bank facilities and to be repaid by villagers using FFB sale proceeds was measured by management at the end of the reporting year based on the present value of the expected net cash flows and recorded at fair value with the following key assumptions.

- (i) Institute (Pusat Penelitian Kelapa Sawit), which varies with the average age of oil palm trees;
- The discount rate for 2022 is 5.50% (2021: 3.50%) per annum; (ii)
- (iii) from FFB) and processing costs. The CPO prices are based on the World Bank forecasts.

The carrying value of advances under Plasma Programme would be affected by changes in the assumptions used.

Relationship of discount rates to carrying value:

Favourable or adverse change in discount rate will increase or decrease carrying value.

# Sensitivity on discount rates:

If the discount rate used in the above valuation increased or decreased by 1%, assuming all other variables are held constant, the group's pre-tax profit or loss and the carrying value of advances under Plasma Programme would decrease or increase by approximately US\$312,000 (2021: US\$190,000) and US\$336,000 (2021: US\$204,000) respectively.

# Sensitivity to other changes in assumptions:

Changes to other assumptions used by management to determine carrying value of advances under Plasma Programme may have impact on the results of the assessment. Management is of the opinion that any possible change in any of the other key assumptions stated above would not cause the advances under Plasma Programme to materially exceed its carrying value.

# 32. Capital commitments

Estimated amounts committed at the end of the reporting year for future capital expenditure but not recognised in the financial statements are as follows:

Commitments for construction of leasehold buildings Commitments for construction of CPO mill and purchase of

Group		
2022 US\$'000	2021 US\$'000	
10,582	15,535	
5,394	3,668	
15,976	19,203	

Yield per hectare of oil palm trees is determined by reference to guidelines issued by the Indonesian Oil Palm Research

The projected selling prices of FFB are derived from adjusting CPO prices to the FFB extraction rate (% of CPO extractable

	Group	
	2022 US\$'000	2021 US\$'000
	1,101	1,548
f plant, fixtures and equipment _	1,906	4,698

31 December 2022

# 33. Financial instruments: information on financial risks

### 33A. Categories of financial assets and liabilities

The following table categorises the carrying amount of financial assets and liabilities recorded at the end of the reporting year:

	Gro	oup	Com	pany
	2022 US\$'000	2021 US\$'000	2022 US\$'000	2021 US\$'000
Financial assets:				
Financial assets measured at amortised cost	21,745	23,630	27,324	31,749
Financial assets at FVTPL	15,976	19,203	-	-
	37,721	42,833	27,324	31,749
<u>Financial liabilities:</u>				
Financial liabilities measured at amortised cost	225,369	266,501	128	70

Further quantitative disclosures are included throughout these financial statements. Certain disclosures for the company have not been made as the financial assets and financial liabilities are not significant.

### 33B. Financial risk management

The main purpose for holding or issuing financial instruments is to raise and manage the finances for the entity's operating, investing and financing activities. There are exposures to the financial risks on the financial instruments such as credit risk, liquidity risk and market risk comprising interest rate, currency risk and price risk exposures. Management has certain practices for the management of financial risks. However these are not formally documented in written form. The guidelines include the following:

- Minimise interest rate, currency, credit and market risk for all kinds of transactions. 1.
- Maximise the use of "natural hedge": favouring as much as possible the natural off-setting of sales and costs and 2. payables and receivables denominated in the same currency and therefore put in place hedging strategies only for the excess balance (if necessary). The same strategy is pursued with regard to interest rate risk.
- All financial risk management activities are carried out and monitored by senior management staff. 3.
- All financial risk management activities are carried out following acceptable market practices. 4.
- 5. When appropriate, consideration is given to entering into derivatives or any other similar instruments solely for hedging purposes.

The entity is exposed to currency and interest rate risks. From time to time, there may be borrowings and foreign exchange arrangements or interest rate swap contracts or similar instruments entered into as derivatives against changes in interest rates, cash flows or the fair value of the financial assets and liabilities.

There have been no changes to the exposures to risk; the objectives, policies and processes for managing the risk and the methods used to measure the risk.

The chief financial officer who monitors the procedures reports to the chief executive officer and the board.

### 33C. Fair value of financial instruments

The analysis of financial instruments that are measured subsequent to initial recognition at fair value, grouped into Levels 1 to 3 are disclosed in the relevant notes to the financial statements. These include both the significant financial instruments stated at amortised cost and at fair value in the statement of financial position. The carrying values of current financial instruments approximate their fair values due to the short-term maturity of these instruments and the disclosures of fair value are not made when the carrying amount of current financial instruments is a reasonable approximation of the fair value.

#### 33. Financial instruments: information on financial risks (cont'd)

#### 33D. Credit risk on financial assets

Financial assets are potentially subject to concentrations of credit risk and failures by counterparties to discharge their obligations in full or in a timely manner. These arise principally from cash balances with banks, cash equivalents, receivables and other financial assets. The maximum exposure to credit risk is the total of the fair value of the financial assets at the end of the reporting year. Credit risk on cash balances with banks and any other financial instruments is limited because the counter-parties are entities with acceptable credit ratings. For expected credit losses ("ECL") on financial assets, the three-stage approach in the financial reporting standard on financial instruments is used to measure the impairment allowance. Under this approach, the financial assets move through the three stages as their credit quality changes.

However, a simplified approach is permitted by the financial reporting standards on financial instruments for financial assets that do not have a significant financing component, such as trade receivables. On initial recognition, a day-1 loss is recorded equal to the 12 month ECL (or lifetime ECL for trade receivables), unless the assets are considered credit impaired. For credit risk on trade receivables, an ongoing credit evaluation is performed on the financial condition of the debtors and an impairment loss is recognised in profit or loss. Reviews and assessments of credit exposures in excess of designated limits are made. Renewals and reviews of credits limits are subject to the same review process.

### 33E. Liquidity risk – financial liability maturity analysis

Liquidity risk refers to the difficulty in meeting obligations associated with financial liabilities that are settled by delivering cash or another financial asset. It is expected that all the liabilities will be settled at their contractual maturity. The average credit period taken to settle trade payables is about 28 days (2021: 50 days). The other payables are with short-term durations. The classification of the financial assets is shown in the statements of financial position as they may be available to meet liquidity needs and no further analysis is deemed necessary.

The following table analyses the non-derivative financial liabilities by remaining contractual maturity (contractual and undiscounted cash flows):

Group	Less than 1 year US\$'000	2 – 3 years US\$'000	4 – 5 years US\$'000	Over 5 years US\$'000	Total US\$'000
Non-derivative financial liabilities:					
<u>2022</u>					
Gross borrowings	61,551	92,228	57,734	21,405	232,918
Gross lease liabilities	1,074	1,383	-	-	2,457
Liabilities held for sale	2,880	-	-	-	2,880
Trade and other payables	27,017	_	_	-	27,017
Total	92,522	93,611	57,734	21,405	265,272
<u>2021</u>					
Gross borrowings	65,287	87,435	81,922	43,273	277,917
Gross lease liabilities	177	245	_	_	422
Liabilities held for sale	4,095	_	_	_	4,095
Trade and other payables	31,400	_	_	_	31,400
Total	100,959	87,680	81,922	43,273	313,834

The company's non-derivative financial liabilities are all due in less than a year and is disclosed in Note 29.

The undiscounted amounts on the borrowings with fixed and floating interest rates are determined by reference to the conditions existing at the reporting date.

The above amounts disclosed in the maturity analysis are the contractual undiscounted cash flows and such undiscounted cash flows differ from the amount included in the statement of financial position. When the counterparty has a choice of when an amount is paid, the liability is included on the basis of the earliest date on which it can be required to pay. The undiscounted amounts on the bank borrowings with fixed and floating interest rates are determined by reference to the conditions existing at the reporting date.

31 December 2022

# 33. Financial instruments: information on financial risks (cont'd)

## 33E. Liquidity risk – financial liability maturity analysis (cont'd)

Financial guarantee contracts - For issued financial guarantee contracts, the maximum amount of the guarantee is allocated to the earliest period in which the guarantee could be called. At the end of the reporting year, no claims on the financial guarantees are expected to be payable. The following table shows the maturity analysis of the contingent liabilities from financial guarantees:

Group	Less than 1 year US\$′000	2 – 5 years US\$'000	Over 5 years US\$'000	Total US\$′000
<u>2022</u>	000		000	
Financial guarantees in respect of the Plasma Programme (Note 31)	3,807	5,727	3,354	12,888
2021 Financial guarantees in respect of the Plasma				

Financial guarantees in respect of the Plasma				
Programme (Note 31)	1,456	7,852	5,885	15,193

The fair value of the financial guarantees is not significant.

Bank facilities:	Group	
	2022 US\$'000	2021 US\$'000
Undrawn borrowing facilities	6,157	4,763

The undrawn borrowing facilities are available for operating activities and to settle other commitments. Borrowing facilities are maintained to ensure funds are available for the operations. A schedule showing the maturity of financial liabilities and unused bank facilities is provided regularly to management to assist in monitoring the liquidity risk.

The company has provided an undertaking of financial support for certain subsidiaries' external liabilities of US\$11,600 (2021: US\$72,000)

#### 33F. Interest rate risk

The interest rate risk exposure is from changes in fixed rates and floating interest rates and it mainly concerns financial liabilities. The interest from financial assets including cash balances is not significant. The following table analyses the breakdown of the significant financial instruments (excluding derivatives) by type of interest rate:

	Group		Company	
	2022 US\$'000	2021 US\$'000	2022 US\$'000	2021 US\$'000
Financial liabilities with interest:				
Floating rate	194,776 (a)	233,808 (a)	_	-
Fixed rate	2,225	469	_	_
Total at end of year	197,001	234,277	_	-
Financial assets with interest:				
Floating rate	16,842	18,727	76	77

Includes US\$1,529,000 (2021: US\$2,876,000) of financial liabilities attributed to liabilities associated with assets (a) classified as held for sale (Note 20).

#### 33. Financial instruments: information on financial risks (cont'd)

### 33F. Interest rate risk (cont'd)

The floating rate debt instruments are with interest rates that are re-set at regular intervals. The interest rates are disclosed in the respective notes.

Sensitivity analysis:

# Financial assets:

A hypothetical variation in interest rates by 100 basis points with all other variables held constant, would have an increase in pre-tax profit or loss for the year by

#### Financial liabilities:

A hypothetical variation in interest rates by 100 basis points with all other variables held constant, would have a decrease in pre-tax profit or loss for the year by

The analysis has been performed for floating interest rate over a year for financial instruments. The impact of a change in interest rates on floating interest rate financial instruments has been assessed in terms of changing of their cash flows and therefore in terms of the impact on profit or loss. The hypothetical changes in basis points are not based on observable market data (unobservable inputs).

# 33G. Foreign currency risks

Foreign exchange risk arises on financial instruments that are denominated in a foreign currency that is a currency other than the functional currency in which they are measured. Currency risk does not arise from financial instruments that are nonmonetary items or from financial instruments denominated in the functional currency as defined in the financial reporting standard on financial instruments: disclosures.

Analysis of significant amounts denominated in non-functional currencies:

#### Group <u>2022</u>

Financial assets: Cash and cash equivalents Total financial assets

Financial liabilities: Borrowings Total financial liabilities Net financial liabilities at the end of the year

Group		Company		
2022 US\$'000	2021 US\$'000	2022 US\$'000	2021 US\$'000	
168	187	1	11	
1,948	2,338	_	_	

SGD dollars US\$'000	USD dollars US\$'000	Total US\$′000
513	118	631
513	118	631
(639)	(86,922)	(87,561)
(639)	(86,922)	(87,561)
(126)	(86,804)	(86,930)

31 December 2022

# 33. Financial instruments: information on financial risks (cont'd)

#### 33G. Foreign currency risks (cont'd)

Group 2021	SGD dollars US\$'000	USD dollars US\$'000	Total US\$'000
<u>Financial assets:</u> Cash and cash equivalents	261	122	383
Total financial assets	261	122	383
<u>Financial liabilities:</u> Borrowings	(771)	(110,645)	(111,416)
Total financial liabilities	(771)	(110,645)	(111,416)
Net financial liabilities at the end of the year	(510)	(110,523)	(111,033)

The company has no significant amounts denominated in non-functional currencies.

There is exposure to foreign currency risk as part of its normal business. In particular, there is significant exposure to US\$ currency risk due to the loans denominated in United States dollars.

		Group	
Sensitivity analysis:	2022 US\$'000	2021 US\$'000	
A hypothetical 10% strengthening in the exchange rate of the functional currency against the US\$ would have a favourable effect on pre-tax profit of	8,680	11,052	
A hypothetical 10% strengthening in the exchange rate of the functional currency against the S\$ would have a favourable effect on pre-tax profit of	13	51	

The above table shows sensitivity to a hypothetical 10% variation in the functional currency against the relevant nonfunctional foreign currencies. The sensitivity rate used is the reasonably possible change in foreign exchange rates. For similar rate weakening of the functional currency against the relevant foreign currencies above, there would be comparable impacts in the opposite direction.

In management's opinion, the above sensitivity analysis is unrepresentative of the foreign currency risks as the historical exposure does not reflect the exposure in future.

#### 33H. Price risk

The group is exposed to commodity price risk due to certain factors, such as weather, government policy, level of demand and supply in the market and the global economic environment resulting from population growth and changes in standards of living, and global production of similar and competitive crops. During its ordinary course of business, the value of its open sales and purchase commitments and inventory of raw material changes continuously in line with movements in the prices of the underlying commodity. To the extent that its open sales and purchase commitments do not match at the end of each business day, the group will be subject to price fluctuations in the commodities market. Consequently, it is the group's policy to minimise the risks arising from the fluctuations in the commodity prices by being partly self-sufficient in CPO and CPKO as this provides a hedge against such cost fluctuations. To the extent it is unable to do so, the group may minimise such risks through direct purchases of the similar commodities or through forward purchase and sales contracts. As such, it may also be exposed to commodity price risk as changes in fair value of forward commodity contracts are recognised directly in the statement of profit or loss and other comprehensive income.

Decisions to enter into forward purchase and sales contracts must be approved by at least two directors and are currently under the purview of the group's chairman and chief executive officer. The group does not enter into forward purchase and sales contracts for speculative purposes.

#### 34. Financial information by operating segments

#### 34A. Information about reportable segment profit or loss, assets and liabilities

Segment reporting is not presented as the group is primarily engaged in the palm oil plantation business. The core business consists of planting of palm oil trees, processing of fresh fruit bunches into palm oil and palm kernel at the palm oil mills and kernel crushing plants and the sale of crude palm oil and palm kernel. The measurement of profit or loss that is used by the chief operating decision makers is on a group basis.

#### 34B. Geographical information

	Revenue		Non-current assets	
	2022 US\$'000	2021 US\$'000	2022 US\$'000	2021 US\$'000
Indonesia	152,541	128,454	187,636	210,322
Singapore	-	-	2,596	2,627
Total	152,541	128,454	190,232	212,949

Revenues are attributed to countries on the basis of the customer's location, irrespective of the origin of the goods and services. The non-current assets are analysed by the geographical area in which the assets are located. The non-current assets exclude any financial instruments and deferred tax assets.

#### 34C. Information about revenue from major customers

Top 1 customer in plantation segment Top 2 customers in plantation segment

Top 3 customers in plantation segment

#### 35. Changes and adoption of financial reporting standards

For the current reporting year, the Singapore Accounting Standards Council issued new or revised financial reporting standards. These applicable new or revised standards did not require any material modification of the measurement methods or the presentation in the financial statements. Those applicable to the reporting entity are listed below.

SFRS(I) No.	Title
SFRS (I) 1-16	Property, Plant and Equipment: Proceed
SFRS (I) 1-37	Onerous Contracts - Costs of Fulfilling
SFRS (I) 1-41	Agriculture – Taxation in fair value mea
Various	Annual Improvements to SFRS (I)s 2018
	SFRS (I) 9 Financial Instruments; SFRS

Group		
2022 US\$′000	2021 US\$'000	
59,825	43,023	
108,024	58,441	
116,391	73,269	

eds before Intended Use - Amendments to a Contract – Amendments to asurements (Annual Improvement Project) 8-2020 - Amendments to SFRS(I) 1 First-time Adoption of SFRS(I); S(I) 16 Leases and SFRS(I) 1-41 Agriculture

31 December 2022

# 36. New or amended standards in issue but not yet effective

For the future reporting years, the Singapore Accounting Standards Council issued certain new or revised financial reporting standards. Adoption of the applicable new or revised standards are expected to result in some non-material changes in the detailed application of the accounting policies and some modifications to financial statements presentation and measurement. Those applicable to the reporting entity for future reporting years are listed below.

SFRS(I) No	Title	Effective date for periods beginning on or after
SFRS (I) 1-1	Presentation of Financial Statements - amendment relating to Classification of Liabilities as Current or Non-current	1 Jan 2024
SFRS (I) 1-1	Disclosure of Accounting Policies - Amendments to SFRS (I) 1-1 and SFRS (I) Practice Statement 2 Making Materiality Judgements	1 Jan 2023
SFRS (I) 1-8	Definition of Accounting Estimates - Amendments to	1 Jan 2023
SFRS (I)10 and SFRS (I) 1-28	Sale or Contribution of Assets between and Investor and its Associate or Joint Venture	To be determined

#### 37. Listing of and information on subsidiaries

# #A. The following subsidiaries are wholly owned by the group:

Name of subsidiaries, country of incorporation, place of operations and principal activities (and independent auditor)

	Cost in books of company	
	2022 US\$'000	2021 US\$'000
Kencana Logistics Pte. Ltd. ("KL") <sup>(a)</sup> Singapore Investment holding	315	315
Kencana Plantations Pte. Ltd. ("KP") <sup>(a)</sup> Singapore Investment holding	2,043	2,043
Sawindo Agri Pte. Ltd. ("SA") <sup>(a)</sup> Singapore Investment holding	10,603	10,603
~	12,961	12,961

### 37. Listing of and information on subsidiaries (cont'd)

#B. The following wholly-owned subsidiaries are held through the above subsidiaries:

Name of subsidiaries, country of incorporation, place of operations and principal activities (and independent auditor)

PT Agri Eastborneo Kencana ("AEK") (b) Indonesia, Agribusiness

PT Agro Inti Kencanamas ("AIK") (b) Indonesia, Agribusiness

PT Agrojava Tirta Kencana ("ATK") (b) Indonesia, Agribusiness

PT Agro Mas Lestari ("AML") (b) Indonesia, Agribusiness

PT Agro Sawit Mas Lestari ("ASML") (b) Indonesia, Agribusiness

PT Alamraya Kencana Mas ("AKM") <sup>(b)</sup> Indonesia, Agribusiness

PT Bumi Permai Sentosa ("BPS") (b) Indonesia, Dormant

PT Citra Megah Kencana ("CMK")<sup>(b)</sup> Indonesia, Agribusiness and transportation

PT Delta Subur Permai ("DSP")<sup>(b)</sup> Indonesia, Agribusiness

PT Indotrust ("IDT") (b) Indonesia, Logistics

PT Kencana Agro Jaya ("KAJ") <sup>(b)</sup> Indonesia, Agribusiness

PT Karunia Alam Makmur ("KAM") <sup>(b),(c)</sup> Indonesia, Agribusiness

PT Karunia Sawit Permai ("KSP") (b) Indonesia, Agribusiness

PT Langgeng Nusa Makmur ("LNM") <sup>(b)</sup> Indonesia, Agribusiness

PT Loka Indah Lestari ("LIL") <sup>(b)</sup> Indonesia, Agribusiness

PT Mentari Bangun Persada ("MBP") (b) Indonesia, Agribusiness and transportation

31 December 2022

### 37. Listing of and information on subsidiaries (cont'd)

#### #B. The following wholly-owned subsidiaries are held through the above subsidiaries: (cont'd)

Name of subsidiaries, country of incorporation, place of operations and principal activities (and independent auditor) (cont'd)

PT Palm Makmur Sentosa ("PMKS") (b) Indonesia, Agribusiness

PT Pelavaran Asia Marine ("PAM") <sup>(b)</sup> Indonesia, Dormant

PT Sawindo Cemerlang ("SCEM") (b) Indonesia, Agribusiness

PT Sawindo Kencana ("SWK") (b) Indonesia, Agribusiness

PT Sawit Kaltim Lestari ("SKL") (b) Indonesia, Agribusiness

PT Sawit Permai Lestari ("SPL") (b) Indonesia, Wholesaler of plantation-related products

PT Sawit Tiara Nusa ("STN") (b) Indonesia, Agribusiness

PT Wira Mas Permai ("WMP") (b) Indonesia, Agribusiness

PT Wira Palm Mandiri ("WPM") <sup>(b)</sup> Indonesia, Wholesaler of plantation-related products

PT Wira Sawit Mandiri ("WSM") (b) Indonesia, Agribusiness

(a) Audited by RSM Chio Lim LLP, a member of RSM International.

- Audited by a member firm of RSM International of which RSM Chio Lim LLP in Singapore is a member. The name (b) of the member firm is Amir Abadi Jusuf, Aryanto, Mawar dan Rekan ("RSM Indonesia"), Jakarta, Indonesia.
- (c) The assets and liabilities of this subsidiary has been classified as held for sale (Note 20).

### 38. Events after the end of the reporting year

The disposal of PT Karunia Alam Makmur was completed on 17 February 2023. Also see Note 20.

# Statistics of Shareholdings

As At 16 March 2023

# Information on shareholdings

Issued and fully paid-up capital	:	SGD133,451,118
Number of shares issued	:	287,011,177
Class of shares	:	ordinary shares
Voting rights	:	one vote per share

### Distribution of shareholders

Size of Shareholdings	No. of Shareholders	%	No. of Shares	%
1 - 99	41	3.43	1,833	0.00
100 - 1,000	161	13.45	92,675	0.03
1,001 - 10,000	694	57.98	2,778,571	0.97
10,001 - 1,000,000	282	23.55	23,883,986	8.32
1,000,001 AND ABOVE	19	1.59	260,254,112	90.68
TOTAL	1,197	100.00	287,011,177	100.00

#### Shareholding held by the public

Based on the information available to the Company as at 16 March 2023, approximately 21.9% of the issued ordinary shares of the Company is held by the public and, therefore, Rule 723 of the Listing Manual issued by the Singapore Exchange Securities Trading Limited is complied with.

#### Substantial shareholders

Name of shareholders

Kencana Holdings Pte Ltd Newbloom Pte. Ltd. Wilmar International Limited<sup>(1)</sup>

# Henry Maknawi<sup>(2)</sup>

Notes:-

- (1) Wilmar International Limited is deemed to be interested in the shares held by Newbloom Pte. Ltd. by virtue of its 100% shareholding interest in Newbloom Pte. Ltd..
- (2)shareholding interest in Kencana Holdings Pte. Ltd..

# **Twenty Largest Shareholders**

#### No. Name

- KENCANA HOLDINGS PTE LTD
- NEWBLOOM PTE LTD 2
- DBS NOMINEES (PRIVATE) LIMITED. 3
- 4 PHILLIP SECURITIES PTE LTD.
- DBS VICKERS SECURITIES (SINGAPORE) PTE LTD 5
- 6 MORPH INVESTMENTS LTD
- SUSANTO AMIN @ LIM HWA MIN 7
- 8 IFAST FINANCIAL PTE. LTD. 9
  - SOEKARTO
- GLOBAL PALM RESOURCES HOLDING LIMITED 10
- 11 FONG SOON YONG
- HENRY MAKNAWI 12
- DICKY PERMANA 13
- SOEPRAPTO KASNAWI ABDUL LATIF 14 15
- OCBC SECURITIES PRIVATE LIMITED 16 KGI SECURITIES (SINGAPORE) PTE. LTD.
- 17 LIM KIM CHIN
- PANG WING SENG 18
- RAFFLES NOMINEES (PTE.) LIMITED 19
- ARIFIN @ LIE TJONG TJIN @ LIE CHANG CHIN 20

Direct interest		Deemed interest		
No. of shares	% of shares	No. of shares	% of shares	
152,555,224	53.15	_	_	
57,402,236	20.00	_	_	
_	-	57,402,236	20.00	
1,774,970	0.62	152,555,224	53.15	

Mr Henry Maknawi is deemed to be interested in the shares held by Kencana Holdings Pte Ltd by virtue of his 43.41%

No. of Shares	%
152,555,224	53.15
57,402,236	20.00
10,761,367	3.75
8,153,825	2.84
5,650,340	1.97
3,937,100	1.37
2,677,250	0.93
2,206,950	0.77
2,168,080	0.76
1,995,600	0.70
1,924,350	0.67
1,774,970	0.62
1,596,090	0.56
1,436,480	0.50
1,307,800	0.46
1,274,100	0.44
1,185,650	0.41
1,143,950	0.40
1,102,750	0.38
1,000,000	0.35
261,254,112	91.03

# Notice of Annual General Meeting

NOTICE IS HEREBY GIVEN That the 2023 Annual General Meeting of the Company will be held by way of electronic means on 28 April 2023 at 2.00 p.m. to transact the following businesses:

# AS ORDINARY BUSINESS

- 1. To receive and adopt the Directors' Statement and Audited Financial Statements of the Company for the year **Resolution 1** ended 31 December 2022 together with the Auditors' Report thereon.
- 2. To re-elect the following director retiring pursuant to the Company's Constitution:

Tengku Alwin Aziz (Article 91)

# [See Explanatory Note (i)]

- To re-elect the following director retiring pursuant to the Company's Constitution: 3.
  - Mr Soh Yew Hock (Article 91)
  - [See Explanatory Note (ii)]
- To approve the Directors' fees of SGD207,900 for the year ended 31 December 2022. 4.
- To re-appoint RSM Chio Lim LLP as the Auditors for the ensuing year and to authorise the Directors to fix their **Resolution 5** 5. remuneration.

# AS SPECIAL BUSINESS

To consider and, if thought fit, to pass the following Resolutions as Ordinary Resolutions, with or without amendments:

#### **Proposed Share Issue Mandate** 6.

"That pursuant to Section 161 of the Companies Act. Cap 1967 and the listing rules of the Singapore Exchange Securities Trading Limited ("SGX-ST"), the Directors of the Company be authorized and empowered to:

- (a) (i) allot and issue shares in the Company ("shares") whether by way of rights, bonus or otherwise; and/or
  - make or grant offers, agreements or options (collectively, "Instruments") that might or would (ii) require shares to be issued, including but not limited to the creation and issue of (as well as adjustments to) options, warrants, debentures or other instruments convertible into shares,

at any time and upon such terms and conditions and for such purposes and to such persons as the Directors of the Company may in their absolute discretion deem fit; and

(notwithstanding the authority conferred by this Resolution may have ceased to be in force) issue shares (b) in pursuance of any Instrument made or granted by the Directors of the Company while this Resolution was in force.

provided that:

- (1) the aggregate number of shares (including shares to be issued in pursuance of the Instruments, made or granted pursuant to this Resolution) to be issued pursuant to this Resolution shall not exceed fifty per centum (50%) of the total number of issued shares (excluding treasury shares and subsidiary holdings, if any) in the capital of the Company (as calculated in accordance with sub-paragraph (2) below), of which the aggregate number of shares and Instruments to be issued other than on a pro rata basis to existing shareholders of the Company shall not exceed twenty per centum (20%) of the total number of issued shares (excluding treasury shares and subsidiary holdings, if any) in the capital of the Company (as calculated in accordance with sub-paragraph (2) below);
- (subject to such calculation as may be prescribed by the SGX-ST) for the purpose of determining the (2)aggregate number of shares that may be issued under sub-paragraph (1) above, the total number of issued shares (excluding treasury shares and subsidiary holdings, if any) shall be based on the total number of issued shares (excluding treasury shares and subsidiary holdings, if any) in the capital of the Company at the time of the passing of this Resolution, after adjusting for:
  - new shares arising from the conversion or exercise of any convertible securities; (a)
  - new shares arising from exercising share options or vesting of share awards, provided that such rules of the SGX-ST: and
  - any subsequent bonus issue, consolidation or subdivision of shares; (C)

and, in sub-paragraph (1) above and this sub-paragraph (2), "subsidiary holdings" has the meaning given to it in the listing rules of the SGX-ST;

Adjustments in accordance with sub-paragraph (2)(a) or sub-paragraph (2)(b) above are only to be made in respect of new shares arising from convertible securities, share options or share awards which were issued and outstanding or subsisting at the time of the passing of this Resolution.

- (3) in exercising the authority conferred by this Resolution, the Company shall comply with the provisions of the listing rules of the SGX-ST for the time being in force (unless such compliance has been waived by the SGX-ST) and the Constitution of the Company; and
- unless revoked or varied by the Company in a general meeting, such authority shall continue in force (4) until the conclusion of the next Annual General Meeting of the Company or the date by which the next Annual General Meeting of the Company is required by law to be held whichever is earlier."

# [See Explanatory Note (iii)]

7. The Proposed Renewal of 2022 IPT

"THAT:-

(a) approval be and is hereby given for the Company, its subsidiaries and associated companies or any of them to enter into any of the transactions falling within the categories of interested person transactions set out in Section 2.2.2 of the Appendix to the Annual Report dated 13 April 2023 (the "Appendix"), with any party who is of the class or classes of interested persons described in Section 2.3 of the Appendix, provided that such transactions are made on normal commercial terms in accordance with the review procedures for interested person transactions as set out in Section 2.6 of the Appendix (the "IPT Mandate");

**Resolution 6** 

Resolution 2

**Resolution 3** 

Resolution 4

share options or share awards were granted in compliance with Part VIII of Chapter 8 of the listing

### **Resolution** 7

### 110

KENCANA AGRI I IMITED

# Notice of Annual General Meeting (Cont'd)

- the IPT Mandate shall, unless revoked or varied by the Company in general meeting, continue to be in (b) force until the conclusion of the next Annual General Meeting of the Company;
- the Audit & Risk Management Committee of the Company be and is hereby authorised to take such (C) action as it deems proper in respect of procedures and/or to modify or implement such procedures as may be necessary to take into consideration any amendment to Chapter 9 of the listing rules which may be prescribed by SGX-ST from time to time; and
- the Directors of the Company and each of them be and are hereby authorised and empowered to (d) complete and to do all such acts and things, and to approve, modify, ratify and execute such documents, acts and things as they, he or she may consider necessary, desirable or expedient to give effect to the abovementioned resolutions."
- To transact any other business which may be properly transacted at an Annual General Meeting. 8.

#### **Explanatory Notes:**

- (i) Tengku Alwin Aziz, if re-elected, will remain as the Chairman of the Nominating Committee and a member of the Audit & Risk Management Committee and the Remuneration Committee. The Board considers Tengku Alwin Aziz to be independent for the purpose of Rule 704(8) of the listing rules of the SGX-ST. Detailed information on Tengku Alwin Aziz can be found under the sections entitled "Board of Directors" and "Additional Information on Directors Nominated for Re-election" of the Company's Annual Report 2022. The Annual Report 2022 was published on 13 April 2023 and is available on the SGX website and on the Company's website. Tengku Alwin Aziz does not have any relationships, including immediate family relationships with the Directors, the Company or its 10% shareholders.
- Mr Soh Yew Hock, if re-elected, will remain as the Chairman of the Audit & Risk Management Committee and a member of the Nominating Committee and Remuneration Committee. The Board considers Mr Soh Yew Hock to be independent for the purpose of Rule 704(8) of the listing rules of the SGX-ST. Detailed information on Mr Soh Yew Hock can be found under the sections entitled "Board of Directors" and "Additional Information on Directors Nominated for Re-election" of the Company's Annual Report 2022. The Annual Report 2022 was published on 13 April 2023 and is available on the SGX website and on the Company's website. Mr Soh Yew Hock does not have any relationships, including immediate family relationships with the Directors, the Company or its 10% shareholders.
- (iii) The proposed Resolution 6 above, if passed, will empower the Directors of the Company, effective until the conclusion of the next Annual General Meeting of the Company, or the date by which the next Annual General Meeting of the Company is required by law to be held or such authority is varied or revoked by the Company in a general meeting, whichever is the earlier, to issue shares, make or grant instruments convertible into shares and to issue shares pursuant to such instruments, up to a number not exceeding, in total, 50% of the total number of issued shares (excluding treasury shares and subsidiary holdings, if any) in the capital of the Company, of which up to 20% may be issued other than on a pro-rata basis to shareholders.

By Order Of the Board

LEE YING YING Company Secretary

Date: 13 April 2023

#### Notes:

#### (a) General

- 1. The Annual General Meeting ("AGM") is being convened, and will be held, by electronic means pursuant to the COVID-19 announcements and on the Company's corporate website at URL http://www.kencanaagri.com.
- Chairman of the Meeting as proxy) at the AGM, are set out below.

#### Participation in the AGM proceedings

- 3. Members will not be able to attend the AGM in person. Members who wish to attend the AGM via electronic means must pre-register themselves status. Pre-registrations received after the deadline will not be processed.
- 4. Following the verification, authenticated members and proxies will receive an email by 5.00 p.m. on 26 April 2023. The email will contain their full name and identification/registration number.
- in order to make the necessary arrangements for them to do so.
- 6. A Depositor shall not be regarded as a member of the Company entitled to participate in the AGM proceedings and to exercise his voting rights thereat unless his name appears on the Depository Register as at 72 hours before the AGM.

#### Submission of questions

- will endeavour to address such questions, which are substantial and relevant, during the AGM.
- 8. Members can also submit questions relating to the resolutions to be tabled for approval at the AGM in advance of the AGM in the following manner
  - (a) via the pre-registration website at https://go.lumiengage.com/kalagm2023
  - Holidays)): or
  - com
  - in each case, to be received no later than 2.00 p.m. on 20 April 2023.
  - verification purposes, failing which the submission will be treated as invalid.
- The Company will address substantial and relevant questions which are submitted by members in advance of the AGM by the stipulated deadline 9. consolidate such questions and consequently not all questions may be individually addressed.

(Temporary Measures) (Alternative Arrangements for Meetings for Companies, Variable Capital Companies, Business Trusts, Unit Trusts and Debenture Holders) Order 2020. Printed copies of the Circular, together with the notice of AGM and accompanying proxy form, will not be sent to members. Instead, the Annual Report, together with the notice of AGM and accompanying proxy form, will be sent to members by electronic means via publication on SGXNet at https://www.sgx.com/securities/company-

2. Alternative arrangements relating to participation in the AGM proceedings via electronic means, submission of questions in advance of the AGM or during the AGM, and voting during the AGM or by appointing a proxy or proxies (including the

or their appointed proxies at https://go.lumiengage.com/kalagm2023 by 2.00 p.m. on 25 April 2023 to enable the Company to verify their

instructions on how to access the live audio-visual webcast and the live audio-only stream of the AGM proceedings. Members and proxies who have registered by the deadline of 2.00 p.m. on 25 April 2023, but do not receive an email by 5.00 p.m. on 26 April 2023, should contact the Company's Share Registrar, Boardroom Corporate & Advisory Services Pte. Ltd. via email at AGM.TeamE@boardroomlimited.com and provide

5. Investors who hold shares through relevant intermediaries (as defined in Section 181 of the Companies Act 1967 of Singapore) (including those who hold shares under the Supplementary Retirement Scheme) and who wish to participate in the AGM proceedings via electronic means or submit questions in advance of the AGM, should contact their respective relevant intermediaries (including SRS Operators) as soon as possible

7. Members and proxies who have registered and been authenticated will be able to ask questions relating to the resolutions to be tabled for approval at the AGM during the AGM by submitting text-based questions through the live chat function on the webcast platform. The Company

(b) by post or sent personally to the office of the Company's Share Registrar, Boardroom Corporate & Advisory Services Pte. Ltd. at 1 Harbourfront Avenue #14-07, Keppel Bay Tower, Singapore 098632 (Opening Hours are 9.00 a.m. to 5.30 p.m., Mondays to Fridays (excluding Public

(c) by electronic mail to the Company's Share Registrar, Boardroom Corporate & Advisory Services Pte. Ltd., at <u>AGM.TeamE@boardroomlimited</u>

If the questions are submitted by post or electronic mail, the member's full name and identification/registration number must be included for

by publishing the responses to the questions on SGXNet at https://www.sgx.com/securities/company-announcements and the Company's corporate website at http://www.kencanaagri.com at least 48 hours before the closing date and time for the lodgement of the proxy forms for the AGM (i.e. by 2.00 p.m. on 25 April 2023). The Company will also address any subsequent clarifications sought, or follow-up questions in respect of such substantial and relevant questions during the AGM. Where substantially similar questions are received, the Company will

112

KENCANA AGRI LIMITED

# Notice of Annual General Meeting (Cont'd)

#### Voting

- 10. Members (whether individual or corporate) who wish to exercise their voting rights at the AGM may cast their votes remotely in real-time during the AGM or appoint proxies to vote on their behalf remotely in real-time during the AGM. Members may also appoint the Chairman of the Meeting as their proxy to vote on their behalf at the AGM. The proxy form for the AGM is available on SGXNet at https://www.sgx.com/ securities/company-announcements and on the Company's corporate website at http://www.kencanaagri.com
- 11. Unless otherwise permitted under the Companies Act 1967 of Singapore, a member of the Company entitled to attend, speak and vote at the AGM may appoint not more than two proxies to attend, speak and vote instead of him. A proxy (including the Chairman of the Meeting as proxy) need not be a member of the Company. A member who is a relevant intermediary (as defined in the Companies Act 1967 of Singapore) may appoint more than two proxies, but each proxy must be appointed to exercise the rights attached to a different share or shares held by such member.
- 12. Where a member appoints more than one proxy, he shall specify the proportion of his shareholding to be represented by each proxy in the proxy form. Where a member appoints the Chairman of the Meeting as his proxy, he must give specific instructions as to voting, or abstentions from voting, in respect of each resolution in the proxy form, failing which the appointment of the Chairman of the Meeting as proxy for the resolution will be treated as invalid
- 13. Investors who hold shares through relevant intermediaries (as defined in Section 181 of the Companies Act 1967 of Singapore) (including those who hold shares under the Supplementary Retirement Scheme) and who wish to participate in the AGM proceedings via electronic means or to appoint proxies to vote must approach their respective relevant intermediaries (including SRS Operators) to submit their instructions by 2.00 p.m. on 19 April 2023, to enable their respective relevant intermediaries to submit proxy forms so that they are received no later than 2.00 p.m. on 25 April 2023.
- 14. A member who wishes to submit a proxy form to appoint a proxy or proxies (including the Chairman of the Meeting as proxy) must first download, complete and sign the proxy form, before submitting it:
  - (a) by post or sent personally to the office of the Company's Share Registrar, Boardroom Corporate & Advisory Services Pte. Ltd. at 1 Harbourfront Avenue #14-07 Keppel Bay Tower, Singapore 098632 (Opening Hours are 9.00 a.m. to 5.30 p.m., Mondays to Fridays (excluding Public Holidavs)): or
  - (b) by electronic mail to the Company's Share Registrar, Boardroom Corporate & Advisory Services Pte. Ltd. at AGM. TeamE@boardroomlimited. com

in either case, to be received not later than 2.00 p.m. on 25 April 2023 (being not less than 72 hours before the time appointed for holding the AGM and at any adjournment thereof), failing which the proxy form will be treated as invalid. Members are strongly encouraged to submit completed proxy forms electronically via email.

#### **Important Notice:**

Due to the evolving COVID-19 situation in Singapore, the Company may change the AGM arrangements at short notice. The Company will announce any changes to the holding or conduct of the AGM via the SGX-ST's website. Shareholders are advised to check the SGX-ST's website regularly for updates on the AGM.

#### Personal data privacy:

By submitting an instrument appointing a proxy(ies) and/or representative(s) to attend, speak and vote at the AGM and/or any adjournment thereof, a member of the Company (i) consents to the collection, use and disclosure of the member's personal data by the Company (or its agents) for the purpose of the processing and administration by the Company (or its agents) of proxies and representatives appointed for the AGM (including any adjournment thereof) and the preparation and compilation of the attendance lists, minutes and other documents relating to the AGM (including any adjournment thereof), and in order for the Company (or its agents) to comply with any applicable laws, listing rules, regulations and/or guidelines (collectively, the "Purposes"), (ii) warrants that where the member discloses the personal data of the member's proxy(ies) and/or representative(s) to the Company (or its agents), the member has obtained the prior consent of such proxy(ies) and/or representative(s) for the collection, use and disclosure by the Company (or its agents) of the personal data of such proxy(ies) and/or representative(s) for the Purposes, and (iii) agrees that the member will indemnify the Company in respect of any penalties, liabilities, claims, demands, losses and damages as a result of the member's breach of warranty.

Photographic, sound and/or video recordings of the AGM may be made by the Company for record keeping and to ensure the accuracy of the minutes prepared of the AGM. Accordingly, the personal data of a member (such as his name, his presence at the AGM and any questions he may raise or motions he propose/second) may be recorded by the Company for such purpose.

# **KENCANA AGRI LIMITED**

(Incorporated in the Republic of Singapore) (Company Registration Number: 200717793E)

### **PROXY FORM** ANNUAL GENERAL MEETING

\*I/We

NRIC/Passport No./Registration No.\_

being a member(s) of Kencana Agri Limited (the "Company"), hereby appoint:

Name	Address	NRIC / Passport Number	Email Address	Proportion of Shareholdings (%)

#### and/or (delete as appropriate)

Name	Address	NRIC / Passport Number	Email Address	Proportion of Shareholdings (%)

or failing the person or both of the persons above, the Chairman of the Meeting as \*my/our proxy/proxies to attend, speak and vote for \*me/us on \*my/our behalf, at the AGM of the Company to be held by electronic means on 28 April 2023 at 2.00 p.m. and at any adjournment thereof. \*I/We direct \*my/our proxy/proxies to vote for or against the resolutions to be proposed at the AGM or to abstain from voting, as indicated hereunder. If no specific direction as to voting is given, \*the proxy/proxies (save where the Chairman of the AGM has been appointed as proxy) will vote or abstain from voting at \*his/her/their discretion, as \*he/she/they will on any other matter arising at the AGM and at any adjournment thereof.

No.	Resolutions
1	Directors' Statement and Audited Accounts for the year
2	Re-election of Tengku Alwin Aziz as Director
3	Re-election of Mr Soh Yew Hock as Director
4	Approval of Directors' fees for the year ended 31 Dece
5	Re-appointment of RSM Chio Lim LLP as Auditors
6	Proposed Share Issue Mandate
7	The Proposed Renewal of 2022 IPT Mandate

### Notes:

đ

- Delete accordingly.
- respective spaces provided.)

Dated this \_\_\_\_\_ \_ day of \_\_\_\_\_ 2023

Signature(s) of member(s) or common seal **IMPORTANT: PLEASE READ NOTES OVERLEAF** 

#### IMPORTANT

 The Annual General Meeting (the "AGM") is being convened and will be held by electronic means pursuant to the COVID-19 (Temporary Measures) (Alternative Arrangements for Meetings for Companies, Variable Capital Companies, Business Trusts, Unit Trusts and Debenture Holders) Order 2020. Printed copies of this Notice of AGM will not be sent to members. Instead, this Notice of AGM will be uploaded on SGXNet at URL <u>https://www2. sgx.com/securities/company-announcements</u> and the Company's website at URL <u>http://www.</u> kencanaagri.com.

2. A member will not be able to attend the AGM in person. Alternative arrangements relating to participation in the AGM proceedings via electronic means, submission of questions in advance of the AGM or during the AGM, and voting during the AGM or by appointing a proxy or proxies (including the Chairman of the Meeting as proxy) at the AGM, are set out in the Notice of AGM. For investors who have used their CPF monies and/or SRS monies to buy the Company's shares, this Proxy Form is not valid for use and shall be ineffective for all intents and purposes if used or purported to be used by them.

4. CPFIS Investors and SRS Investors who wish to appoint the Chairman of the AGM as proxy should approach their respective CPF Agent Banks or SRS Agent Banks to submit their votes by 2.00 p.m. on 19 April 2023, being at least seven (7) working days before the date of the AGM.

	For**	Against**	Abstain**
ar ended 31 December 2022			
ember 2022			

\*\* (Please indicate with a cross [X] in the space provided whether you wish to cast all your votes for or against or to abstain from voting on each resolution as set out in the Notice of AGM. Alternatively, if you wish to exercise your votes both for and against any resolution and/or to abstain from voting on any resolution, please indicate the number of shares in the

Total Number of Shares held:	No. of Shares
(a) CDP Register	
(b) Register of Members	

#### NOTES:

- 1. Please insert the total number of shares in the capital of the Company ("Shares") held by you. If you have Shares entered against your name in the Depository Register (as defined in Section 81SF of the Securities and Futures Act 2001 of Singapore), you should insert that number of Shares. If you have Shares registered in your name in the Register of Members of the Company, you should insert that number of Shares. If you have Shares entered against your name in the Depository Register and Shares registered in your name in the Register of Members, you should insert the aggregate number of Shares. If no number is inserted, this proxy form shall be deemed to relate to all the Shares held by you.
- 2. Members (whether individual or corporate) who wish to exercise their voting rights at the AGM may cast their votes remotely in real-time during the AGM or appoint proxies to vote on their behalf remotely in real-time during the AGM. Members may also appoint the Chairman of the Meeting as their proxy to vote on their behalf at the AGM.
- 3. Unless otherwise permitted under the Companies Act 1967 of Singapore, a member of the Company entitled to attend and vote at the AGM) may appoint not more than two proxies to attend and vote instead of him. A proxy (including the Chairman of the Meeting as proxy) need not be a member of the Company. A member who is a relevant intermediary (as defined in the Companies Act 1967 of Singapore) may appoint more than two proxies, but each proxy must be appointed to exercise the rights attached to a different Share or Shares held by such member.
- 4. Where a member appoints more than one proxy, he shall specify the proportion of his shareholding to be represented by each proxy in the proxy form. Where a member appoints the Chairman of the Meeting as his proxy, he must give specific instructions as to voting, or abstentions from voting, in respect of each resolution in this proxy form, failing which the appointment of the Chairman of the Meeting as proxy for the resolution will be treated as invalid.
- 5. An investor holding Shares through relevant intermediaries (as defined in Section 181 of the Companies Act 1967 of Singapore) ("Investors") (other than CPFIS Investors and SRS Investors) will not be able to pre-register at URL <a href="https://go.lumiengage.com/kalagm2023">https://go.lumiengage.com/kalagm2023</a>. An Investor (other than CPFIS Investors and SRS Investors) who wishes to participate in the live broadcast of the AGM should instead approach his/her relevant intermediary as soon as possible in order for the relevant intermediary to make the necessary arrangements to pre-register.
- 6. A member who wishes to submit a proxy form to appoint a proxy or proxies (including the Chairman of the Meeting as proxy) must first download, complete and sign this proxy form, before submitting it:
  - (a) by post or sent personally to the office of the Company's Share Registrar, Boardroom Corporate & Advisory Services Pte. Ltd. at 1 Harbourfront Avenue #14-07 Keppel Bay Tower, Singapore 098632 (Opening Hours are 9.00 a.m. to 5.30 p.m., Mondays to Fridays (excluding Public Holidays)); or
  - (b) by electronic mail to the Company's Share Registrar, Boardroom Corporate & Advisory Services Pte. Ltd. at <u>AGM.TeamE@</u> <u>boardroomlimited.com</u>;

in either case, to be received not later than **2.00 p.m. on 25 April 2023** (being 72 hours before the time appointed for holding the AGM and at any adjournment thereof), failing which the proxy form will be treated as invalid. Members are strongly encouraged to submit completed proxy forms electronically via email.

- 7. This proxy form must be executed under the hand of the appointor or of his attorney duly authorised in writing. Where this proxy form is executed by a corporation, it must be executed either under its common seal or under the hand of an officer or attorney duly authorised. Where this proxy form is signed on behalf of the appointor by an attorney, the letter or power of attorney or a duly certified copy thereof must (failing previous registration with the Company) be lodged with this proxy form, failing which this proxy form shall be treated as invalid.
- 8. The Company shall be entitled to reject a proxy form which is incomplete, improperly completed or illegible or where the true intentions of the appointor are not ascertainable from the instructions of the appointor specified in the proxy form. In addition, in the case of Shares entered in the Depository Register, the Company may reject a proxy form if the member, being the appointor, is not shown to have Shares entered against his name in the Depository Register as at 72 hours before the time appointed for holding the AGM, as certified by The Central Depository (Pte) Limited to the Company.
- 9. By submitting this proxy form, a member accepts and agrees to the personal data privacy terms set out in the Notice of AGM dated 13 April 2023.



**KENCANA AGRI LIMITED** Registration No. 200717793E

www.kencanaagri.com

# SINGAPORE

36 Armenian Street #03-02 Singapore 179934

# **INDONESIA**

Kencana Tower 8th Floor Business Park Kebon Jeruk Jalan Raya Meruya Ilir No. 88 Jakarta Barat 11620 Indonesia