



VISION

To be the preferred marine support service provider in the offshore marine industry delivering incident-free operations all the time, everywhere.

MISSION

To provide our customers with safe, superior quality, reliable and cost effective marine services delivered by a team, passionate about operational excellence.

CH Offshore Ltd. ("CHO", the "Company"), together with its subsidiaries (the "Group"), is a leading provider of offshore marine assets and services, focused on the offshore marine industry, and more specifically the oil and gas and renewables sector.

The Group's core business is in the ownership and charter of six 12,240 BHP vessels equipped with state-of-the-art facilities for heavier offshore work in deeper waters and the provision of reliable, responsive and effective ship management services for our vessels as well as third party vessels. Over the last forty plus years, we have managed a wide range of offshore vessels including Anchor Handling Tugs, Platform Supply Vessels, Work Boats and Liftboats amongst others.

Our vessels provide offshore support services such as offshore construction support, towing, anchor-handling, supply of deck, liquid and dry bulk cargoes and field support services. The Group operates and charters vessels across the globe from Mexico, Africa, India to South-East Asia extending our support to oil and gas majors, oil field contractors etc.

Building on CHO's long standing history of strength and expertise, the Group will continue to forge excellent relationships with its customers through firm commitment to quality, reliability and high service standards.

KEY MILESTONES

1976

MARCH

Incorporated on 31 March 1976 as Mico Line Pte. Ltd.

APRIL

Mico Line Pte. Ltd. became a wholly-owned subsidiary of Chuan Hup Marine Pte. Ltd. 1979

FEBRUARY

Incorporation of a wholly-owned subsidiary - Garo Pte. Ltd. 1983

JANUARY

Incorporation of a wholly-owned subsidiary -Pembrooke Marine Pte Ltd

AUGUST

Incorporation of a wholly-owned subsidiary -Offshore Gold Shipping Pte Ltd 2005

OCTOBER

Scomi Marine Berhad (Formerly Habib Corporation Berhad) acquired a 29.07% stake from Chuan Hup Holdings Limited

1977

MARCH

Incorporation of wholly-owned subsidiary - CHO Ship Management Pte. Ltd.

JUNE

Incorporation of a wholly-owned subsidiary - Sea Glory Private Limited 1982

SEPTEMBER

Incorporation of a wholly-owned subsidiary -Delaware Marine Pte Ltd 2003

FEBRUARY

Upgraded to SGX-ST Mainboard and underwent a name change to CH Offshore Ltd.

SEPTEMBER

S\$37.2 million Placement of 117,000,000 new shares in CHO 2008

APRIL

Scomi Marine Berhad disposed of its 29.07% stake to Energian Pte Ltd ("Energian") - a whollyowned subsidiary of Falcon Energy Group Limited ("FEG")

2009

JULY

Incorporation of a wholly-owned subsidiary - Venture Offshore Pte. Ltd.

2015

FEBRUARY

FEG, through Energian, increased its stake in CHO to 86.71% via a voluntary unconditional cash offer

CHO became an indirect subsidiary of FEG

2018

JULY

Baker Technology Limited's wholly-owned subsidiary - BT Investment Pte. Ltd. acquired a 52.72% stake in

SEPTEMBER

BT Investment Pte. Ltd. increased its stake in CHC to 54.98%

DECEMBER

Awarded Certification of Participation in the Singapore Environmental Achievement Awards 2018

Awarded Eco-Office Certification by Singapore Environment Council for its premises at 12A Jalan Samulun

2022

JUNE

Incorporation of a wholly-owned subsidiary – CHO Investment Pte. Ltd.

JULY

Sea Offshore Assets Sdn. Bhd. became an indirect subsidiary of CHO

2013

AUGUST

Awarded Meritorious Defence Partner Award, in recognition of commendable contribution towards National Defence

2017

MARCH - APRIL

Energian sold a 21.83% stake to SZ Offshore Investment Pte. Ltd.

High Majestic Sdn. Bhd. became an indirect subsidiary of CHO

Pearl Marine Pte. Ltd. became an indirect subsidiary of CHO

2021


JULY

Incorporation of a wholly-owned subsidiary -Interseas Sdn. Bhd.

2024

JANUARY

Green Ocean Assets Sdn. Bhd. became an indirect subsidiary of CHO



CORPORATE INFORMATION

BOARD OF DIRECTORS

Chairman

Mr Lee Gee Aik (Independent)

Executive

Dr Benety Chang (Chief Executive Officer)

Non-Executive

Ms Jeanette Chang Mr Tan Kiang Kherng Mr Thia Peng Heok George Mr Tham Chee Soon (Independent) Mr Ahmad Nizam Bin Abbas (Independent)

AUDIT & RISK MANAGEMENT COMMITTEE

Mr Tham Chee Soon (Chairman) Mr Lee Gee Aik Mr Thia Peng Heok George

NOMINATING COMMITTEE

Mr Lee Gee Aik (Chairman) Mr Ahmad Nizam Bin Abbas Dr Benety Chang

REMUNERATION COMMITTEE

Mr Ahmad Nizam Bin Abbas (Chairman) Mr Tham Chee Soon Ms Jeanette Chang

COMPANY SECRETARY

Ms Lim Mee Fun

REGISTERED OFFICE

438A Alexandra Road #08-10 Alexandra Technopark Singapore 119967 Tel: (65) 6410 9018

Tel: (65) 6410 9018 Fax: (65) 6862 2336

Email: investors@choffshore.com.sg Website: www.choffshore.com.sg

SHARE REGISTRAR

In.Corp Corporate Services Pte. Ltd. 36 Robinson Road City House #20-01 Singapore 068877

AUDITOR

Ernst & Young LLP
Public Accountants & Certified Public Accountants
One Raffles Quay
North Tower, Level 18
Singapore 048583

AUDIT PARTNER-IN-CHARGE

Mr Shekaran Krishnan (appointed since financial year ended 31 December 2023)

PRINCIPAL BANKER

United Overseas Bank Limited

OUR FLEET



PERIDOT 2010

Dimensions (L x B x D) 61.45 m x 16.4 m x 7.2 m

Main Propulsion 2 x Wartsila Total 12,240 BHP

Bollard Pull 152.2 MT continuous 158.8 MT maximum

Dynamic Positioning System Class 2



INTAN RATU (EX-AQUAMARINE) 2010

Dimensions (L x B x D) 61.45 m x 16.4 m x 7.2 m

Main Propulsion 2 x Wartsila Total 12,240 BHP

Bollard Pull 152.0 MT continuous 157.7 MT maximum

Dynamic Positioning System Class 2



CORAL*

Dimensions (L x B x D) 61.45 m x 16.4 m x 7.2 m

Main Propulsion 2 x Wartsila Total 12,240 BHP

Bollard Pull 157.2 MT continuous 162.0 MT maximum

Dynamic Positioning System Class 2



MUTIARA RATU (EX-LANGERY) 2008

Dimensions (L x B x D) 61.45 m x 16.4 m x 7.2 m

Main Propulsion 2 x Wartsila Total 12,240 BHP

Bollard Pull 151.8 MT continuous 155.1 MT maximum

Dynamic Positioning System Class 2



M LUISA (EX-TURQUOISE) 2008

Dimensions (L x B x D) 61.45 m x 16.4 m x 7.2 m

Main Propulsion 2 x Wartsila Total 12,240 BHP

Bollard Pull 151.8 MT continuous 155.1 MT maximum

Dynamic Positioning System Class 2



PERMATA RATU (EX-ATLANTIC CONQUEROR) 2008

Dimensions (L x B x D) 61.45 m x 16.4 m x 7.2 m

Main Propulsion 2 x Wartsila Total 12,240 BHP

Bollard Pull 153.6 MT continuous 159.2 MT maximum

Dynamic Positioning System Class 2

^{*} co-owner

FINANCIAL REVIEW

STATEMENT OF PROFIT OR LOSS AND OTHER COMPREHENSIVE INCOME

	2024 US\$'000	2023 US\$'000	CHANGES %	EXPLANATORY NOTES
Revenue	26,229	24,094	8.9%	Higher revenue due to higher utilisation of owned vessels but offset by lower revenue from third-party chartered-in vessels
Cost of sales	(15,142)	(20,087)	-24.6%	Lower costs mainly due to lower bunker costs from higher utilisation of owned vessels
Gross profit before direct depreciation	11,087	4,007	176.7%	
Direct depreciation	(4,927)	(4,724)	4.3%	
Gross profit/(loss) after direct depreciation	6,160	(717)	NM	Gross profit for 2024 in line with the increase in revenue and lower costs
Other income	285	260	9.6%	
Allowance for expected credit losses on trade receivables, net	(702)	(1,100)	-36.2%	Additional provision in 2024 for expected credit losses of \$0.83m but offset by writeback of expected credit losses of \$0.13m
Impairment loss on vessel	-	(3,100)	NM	Following the review of recoverable amounts of vessels, no further impairment was required in 2024
Other expenses	(28)	(606)	-95.4%	Decrease due to absence of exchange losses in 2024
Administrative expenses	(3,731)	(3,239)	15.2%	Increase due to higher payroll and higher professional fees
Profit/(loss) from operations	1,984	(8,502)	NM	
Finance costs	(331)	(354)	-6.5%	Decrease due to lower interest rates in 2024
Profit/(loss) before income tax and results of associated companies	1,653	(8,856)	NM	
Share of results of associated companies	-	-	-	No further share of losses from associate due to capping of losses since FY2019
Profit/(loss) before income tax	1,653	(8,856)	NM	
Income tax (expense)/credit	(336)	607	MM	Income tax expense in 2024 mainly due to the profit generated
Profit/(loss) after income tax	1,317	(8,249)	NM	
Attributable to:				
Shareholders of the company	1,138	(8,613)	NM	
Non-controlling interests	179	364	-50.8%	
Total comprehensive income for the period	1,317	(8,249)	NM	

NM: Not meaningful

FINANCIAL REVIEW

STATEMENT OF FINANCIAL POSITION

STATEMENT OF FINANCIAL POSITIO	N			
	2024	2023	Changes	EXPLANATORY NOTES
	US\$'000	US\$'000	%	
CURRENT ASSETS				
Cash and cash equivalents	7,847	4,726	66.0%	Increase mainly due to higher cash generated from operating activities but partially offset by drydocking of vessels
Trade and other receivables	3,511	6,021	-41.7%	Decrease due to lower revenue from third-party chartered-in vessels
Inventories	409	716	-42.9%	, ,
Loan to associated company	2,592	3,027	-14.4%	Decrease due to repayment from associated company
Prepayments	782	270	189.6%	, ,
Total current assets	15,141	14,760	2.6%	
NON-CURRENT ASSETS				
Associated companies	-	-	-	
Deferred tax assets	99	-	NM	
Fixed assets	38,690	39,719	-2.6%	Decrease mainly due to depreciation charge
	,	,		for the year but partially offset by drydocking capital expenditure during the year
Right-of-use assets	37	-	NM	
Total non-current assets	38,826	39,719	-2.2%	
Total assets	53,967	54,479	-0.9%	
CURRENT LIABILITIES				
Payables and accruals	6,305	6,448	-2.2%	
Borrowings	5,031	5,597	-10.1%	Decrease in total borrowings due to
Income tax payable	539	709	-24.0%	repayment of bank loan
Lease liabilities	13	709	-24.0% NM	
Total current liabilities	11,888	12,754	-6.8%	
			0.0,0	
NON-CURRENT LIABILITIES				
Borrowings	-	663		Decrease in total borrowings due to repayment of bank loan
Deferred tax liabilities	446	780	-42.8%	Due to reversal of deferred tax provision
Lease liabilities	23		NM	
Total non-current liabilities	469	1,443	-67.5%	
CAPITAL AND RESERVES				
Issued capital	55.379	55.379	_	
Treasury shares	(46)	(46)	_	
Accumulated losses	(14,303)	(15,441)	-7.4%	Decrease due to net profit for the year
	41,030	39,892	2.9%	
Non-controlling interests	580	390	48.7%	
Total Equity	41,610	40,282	3.3%	
Total liabilities and equity	53,967	54,479	-0.9%	

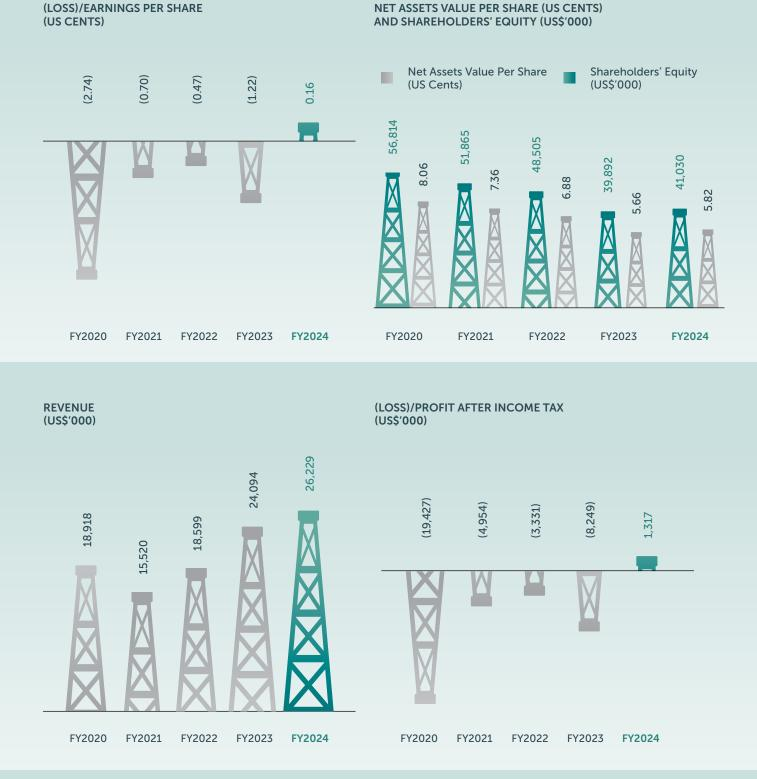
STATEMENT OF CASH FLOWS

	2024 US\$'000	2023 US\$'000	Changes %	EXPLANATORY NOTES
Cash generated from operating activities	7,708	332	NM	Increase due to improved owned vessel operation during the year
Cash used in investing activities	(3,472)	(1,937)	79.2%	Mainly drydocking cost of vessels in 2024
Cash used in financing activities	(1,038)	(910)	14.1%	Higher repayment of bank loans
Net increase/(decrease) in cash and cash equivalents	3,198	(2,515)	NM	
Cash and cash equivalents at beginning of year	4,726	7,322	-35.5%	
Effect of exchange rate changes on cash and cash equivalents	(77)	(81)	-4.9%	
Cash and cash equivalents at end of year	7,847	4,726	66.0%	

FIVE-YEAR FINANCIAL HIGHLIGHTS

	FY2024 US\$'000	FY2023 US\$'000	FY2022 US\$'000	FY2021 US\$'000	FY2020 US\$'000
STATEMENTS OF PROFIT OR LOSS AND OTHER COMPREHENSIVE INCOME					
Revenue	26,229	24,094	18,599	15,520	18,918
Gross profit/(loss) after direct depreciation	6,160	(717)	2,304	(634)	(1,692)
Profit/(loss) before income tax	1,653	(8,856)	(3,992)	(5,369)	(19,778)
Profit/(loss) after income tax	1,317	(8,249)	(3,331)	(4,954)	(19,427)
Gross profit/(loss) margin	23.5%	-3.0%	12.4%	-4.1%	-8.9%
Profit/(loss) before income tax margin	6.3%	-36.8%	-21.5%	-34.6%	-104.5%
Profit/(loss) after income tax margin	5.0%	-34.2%	-17.9%	-31.9%	-102.7%
STATEMENTS OF FINANCIAL POSITION Current assets	15,141	14,760	17,012	19,039	16,288
Non-current assets	38,826	39.719	45,194	49.580	60,848
Total assets	53.967	54,479	62,206	68.619	77,136
Cash and cash equivalents	7.847	4.726	7.322	6,931	3,190
Current liabilities	11,888	12,754	9,973	11,131	13,276
Non-current liabilities	469	1,443	3,713	5.623	7,041
Total liabilities	12,357	14,197	13,686	16,754	20,317
Borrowings	5,031	6,260	7.090	9,193	10,630
Net current assets	3,253	2,006	7.039	7,908	3,012
Non-controlling interests	580	390	15	-	5
Shareholders' equity	41,030	39,892	48,505	51,865	56,814
, ,					
PER SHARE DATA					
Earnings/(loss) Per Share (US cents):					
Basic & Fully diluted	0.16	(1.22)	(0.47)	(0.70)	(2.74)
Net Asset Value Per Share (US cents)	5.82	5.66	6.88	7.36	8.06
Dividends Per Share (US cents)	3.02	3.00	- 0.00	7.50	- 0.00
Dividends (et sindre (os cents)					

FIVE-YEAR FINANCIAL PERFORMANCE



CHAIRMAN'S MESSAGE



Dear Shareholders.

On behalf of the Board of Directors ("Board"), I am pleased to present the Annual Report of CH Offshore Ltd. ("CHO" or the "Company") and its subsidiaries (the "Group") for the financial year ended 31 December 2024 ("FY2024").

2024 was a year of significant economic and geopolitical turbulence. The global economy continued to grapple with persistent inflation and high interest rates, while escalating geopolitical tensions, particularly between major powers, created further uncertainty. The ongoing Ukraine-Russia war and the prolonged Israel-Hamas conflict remained key disruptors, especially in the energy sector, where sanctions against Russia and renewed instability in the Middle East contributed to volatility. Oil prices largely fluctuated within a range of US\$69 to US\$91 per barrel (Brent Crude Oil), with downward pressure driven by weakening global demand. At the same time, OPEC+ nations exerted considerable influence production cuts, through geopolitical instability in the Middle East raised concerns over the security of vital shipping routes, including the Suez

The energy transition continued to gain momentum, yet fossil fuels remained central to global economic activity. In 2024, we observed a strategic shift among major European energy companies, with a renewed focus on oil and gas over green projects in pursuit of near-term profitability¹. The offshore

wind sector faced challenges, including limited profitability, credit constraints, supply chain delays, and policy uncertainties, all of which underscored the complexities of the energy transition.

In the offshore support vessel market, 2024 saw an improvement in day rates and utilisation. However, market sentiment remained volatile, driven by seasonality, market activity, and vessel availability. The year began on a strong note, but uncertainties emerged as the industry faced localised destabilising factors. Notably, rising tensions between Petroleum Sarawak Bhd (Petros) and Petroliam Nasional Bhd (Petronas) over the supervision of oil and gas trading in Sarawak created further market uncertainty in the fourth quarter² whilst Saudi Aramco's decision to halt oil production expansion since the early part of the year resulted in the suspension of 30 rigs as of December 2024. High interest rates and limited financing options continued to restrict new vessel construction, with longterm charters providing some stability.

Despite the challenges of 2024, we remain committed to navigating market uncertainties, driving sustainable growth, and positioning ourselves for long-term success in an evolving energy landscape.

Financial Performance Review

Revenue increased by 8.9% from \$24.09 million in FY2023 to \$26.23 million in FY2024. The increase was due to higher revenue generated from CHO-owned vessels due to the increase in utilisation rate from 44% in FY2023 to 54% and

increase in charter rates in FY2024. This increase was however offset by a decrease in revenue from third partychartered vessels.

The Group recorded a profit after income tax of \$1.32 million in FY2024 compared to the net loss of \$8.25 million in FY2023. The profits in FY2024 was mainly due to higher gross profits, absence of impairment loss on vessel but offset by higher provision of income tax expenses.

Vessel operating expenses in FY2024 of \$15.14 million was lower than FY2023 of \$20.09 million as the Group incurred higher operating costs when CHOowned vessels were not utilised and higher charter expenses in line with the higher revenue from third party charter-in vessels in FY2023. Direct depreciation in FY2024 of \$4.93 million was slightly higher than \$4.72 million in FY2023 due to the completion of drydocking of one of the Group's vessels.

Corporate overheads and other administrative expenses increased by 15.2% from \$3.24 million in FY2023 to \$3.73 million in FY2024 mainly due to the higher payroll and higher professional fees. Other expenses decreased by 83.3% from \$5.17 million in FY2023 to \$0.86 million in FY2024 mainly due to the impairment loss of \$3.10 million in FY2023 and lower expected credit loss on trade receivables in FY2024.

The Group's shareholders' equity increased from \$39.89 million as at 31 December 2023 to \$41.03 million as at 31 December 2024 due to the profit of \$1.14 million earned in FY2024.

Cash and cash equivalents increased from \$4.73 million as at 31 December 2023 to \$7.85 million as at 31 December 2024 mainly due to higher cash generated from operating activities but partially offset by higher drydocking costs of vessels.

Outlook

As we look ahead to 2025, the global economy is expected to navigate a challenging landscape, with overall muted growth projections and significant regional divergences. The evolving policy direction in the United States will likely have far-reaching implications, contributing to a more fragmented economic environment marked by increasing trade barriers, heightened geopolitical rivalries, and

https://www.reuters.com/business/energy/big-oil-backtracks-renewables-push-climate-agenda-falters-2024-12-27/)

Fearnley Offshore Supply, The Offshore Report, Summary 2024 Offshore Support and Specialized Vessels 27 January 2025

CHAIRMAN'S MESSAGE

restrictions on technology and data transfers.³ Additionally, persistent uncertainty surrounding inflation and interest rate movements continues to weigh on economic sentiment, as expectations for rate cuts have been tempered.

In the oil and gas sector, demand growth is anticipated, driven by major industry players selectively increasing investments in exploration production while maintaining strategic capital allocation, capital discipline, and shareholder returns.4 China's recent monetary stimulus measures may provide a boost to economic activity, though overall growth is expected to remain subdued. On the supply side, vessel retirements and limited new builds are expected to keep availability constrained.⁵ The interplay of these factors should support stronger charter rates and utilisation in 2025. However, while recent de-escalation of tensions in the Middle East has provided some relief, the situation remains fragile in the absence of a long-term resolution. This continued uncertainty exposes oil trade flows and price to continued volatility.

Despite these external challenges, we remain steadfast in our commitment to responsible and efficient business practices. We will continue to invest in technology, operational efficiency, and market diversification to enhance our agility in an evolving global landscape. By embracing innovation and sustainability, we aim to create long-term value for our stakeholders while contributing to economic growth.

Sustainability

As we continue our sustainability journey, we take pride in this being our third consecutive year of disclosing our Scopes 1 and 3 emissions in alignment with the Greenhouse Gas Protocol Corporate Standard. Furthermore, begun preparations to we have climate-related incorporate the requirements outlined in the IFRS Sustainability Disclosure Standards for our FY2025 sustainability report. These standards, which fully integrate the recommendations of the Task Force on Climate-related Financial Disclosures, set clear guidelines for sustainability risk and opportunity disclosures (S1) and climate-related risks and opportunities (S2)

The increasing frequency and severity of weather-related events in 2024including hurricanes, floods, wildfires, record-high temperatures underscored the urgency of sustainability as a global priority. As we navigate the evolving energy landscape, collaboration remains essential in addressing climate transition risks. We recognise the importance of working closely with our charterers and clients to explore and implement greener solutions, ensuring a more sustainable future for our industry. Embracing greener technology as it is developed and becomes operationally economically viable is a key step.

Our commitment to excellence is deeply rooted in our PRIME core values—Passion, Respect, Integrity and Honesty, Monetary Discipline, and Excellence—which, together with our "Do No Harm" mindset, form the foundation of our corporate culture and operations. These principles are embedded in our Group's policies and procedures, ensuring that we uphold the highest standards in our interactions with employees, clients, subcontractors, customers, shareholders, and all stakeholders.

By embracing the CHO Way, we reinforce our commitment to safety, responsibility, and sustainability. This means ensuring that we do no harm—to ourselves, to those involved in and impacted by our operations, to the environment in which we operate, and to the relationships we cultivate.

Our employees, both onshore and offshore, are our greatest asset. Fostering a fair, inclusive, and supportive work environment is key to nurturing talent, building a cohesive team, and driving long-term success. We continue to invest in training and development, while also prioritising team-building initiatives and social engagements strengthen camaraderie. I am particularly proud to share that, as part of our "Do No Harm" mindset, we have consistently achieved our zero-fatality target and, in FY2024, recorded a zero Lost Injury Incident rate—a testament to our strong safety culture.

Beyond our organisation, we remain committed to giving back to the communities in which we operate. Our contributions to various charitable initiatives, with a particular focus on youth development, reflect our belief in supporting and uplifting society.

Corporate governance remains a key priority, not only for us but also for our clients and stakeholders. We recognise that strong governance practices are fundamental to earning trust, building long-term partnerships, and ensuring business sustainability while mitigating legal and regulatory risks. We are committed to continuously enhancing our corporate governance framework and invite our stakeholders to join us on this journey toward greater transparency, accountability, and long-term success.

In Appreciation

As I mark my first year on the Board, I am deeply grateful for the warm welcome and collaboration extended to me by my fellow Board Directors and the senior management of the Group. Speaking on behalf of my fellow director, Mr Tham Chee Soon, we are grateful for the support we have received over the past year and remain committed to working together to foster continued growth and progress in the years to come.

I would also like to take this opportunity to express my sincere gratitude to Mr Tan Kian Huay and Mr Tan Pong Tyea, who retired from the Board at the conclusion of AGM 2024. We are profoundly grateful for their service and leadership and we extend our heartfelt appreciation for their lasting impact.

On behalf of the Board, I would also like to extend my deepest thanks to our dedicated employees and valued stakeholders. From the front lines to our leadership team, our employees have demonstrated unwavering commitment, resilience, and passion, transforming challenges into opportunities and driving our collective success.

Equally, the trust and collaboration of our stakeholders — including investors, partners, suppliers, and customers — have been instrumental in our continued growth and evolution. Your support has strengthened our company and laid a strong foundation for a promising future.

Thank you for your commitment, dedication, and belief in our shared vision. Together, we will continue to chart a course toward sustainable growth and long-term success.

Lee Gee AikBoard Chairman,
Independent Director

- ³ World Economic Forum, Centre for the New Economy and Society, Chief Economists Outlook, January 2025
- Deloitte Insights, 2025 Oil and Gas Industry Outlook, 5 December 2024
- Fearnley Offshore Supply, The Offshore Report, Summary 2024 Offshore Support and Specialized Vessels 27 January 2025

GEOGRAPHICAL PRESENCE



BOARD OF DIRECTORS



Mr Lee Gee AikBoard Chairman,
Independent Director

Mr Lee Gee Aik is the Chairman of the Board and Nominating Committee and a member of the Audit & Risk Management Committee. Mr Lee was appointed as an Independent Director on 1 February 2024. Mr Lee was last re-elected as Director on 22 April 2024.

Mr Lee is currently the CFO of AlphaRock Family Office Pte Ltd., a multi-family office with a capital market services licence and a director of AlphaRock Signet VCC.

Mr Lee is an accountant with many years of experience in public accounting, finance and taxation having previously worked with both KPMG Singapore and USA and as a practising public accountant in Singapore. He also has had hospitality industry experience with a leading chain of hotels in Asia.

Mr Lee qualified as a Chartered Certified Accountant with the Association of Chartered Certified Accountants, United Kingdom. He also obtained a Master of Business Administration from Henley Management College, United Kingdom. He is currently a Fellow with the Association of Chartered Certified Accountants, United Kingdom and the Institute of Singapore Chartered Accountants.

He presently also serves as an independent director on the board of Uni-Asia Group Limited and SHS Holdings Limited, and a non-independent non-executive director of Astaka Holdings Limited.



Dr Benety ChangChief Executive Officer
Executive Director

Dr Benety Chang is an Executive Director and CEO of CHO. He was appointed as Non-Executive Director on 27 August 2018 and subsequently re-designated to Executive Director and CEO on 1 September 2018. He was also appointed as Nominating Committee member on 8 October 2018. Dr Chang was last re-elected as Director on 22 April 2024.

Dr Chang is an executive director of Baker Technology Limited ("Baker Tech"), which is the ultimate holding company of CHO.

Baker Tech is a SGX Mainboard-listed company that provides specialised marine offshore equipment and services, focusing mainly on the offshore oil and gas industry.

Dr Chang has extensive experience in the offshore oil and gas industry and was the major founding shareholder and CEO of PPL Shipyard Pte Ltd until his resignation in July 2012.

Dr Chang holds a MBBS degree from the University of Singapore.



Mr Tham Chee Soon Independent Director

Mr Tham Chee Soon was appointed as an Independent Director on 13 July 2023. He is the Chairman of the Audit & Risk Management Committee and a member of Remuneration Committee. Mr Tham was last re-elected as Director on 22 April 2024.

Mr Tham is the founder/director of iCFO Advisors Pte. Ltd. He spent 31 years at Ernst ϑ Young before taking early retirement as an audit partner of Ernst ϑ Young, Singapore in June 2018.

Mr Tham is also an independent director of Tokio Marine Insurance Singapore Ltd and VinFast Auto Ltd. (listed on NASDAQ) as well as the audit committee chairman of Singapore Island Country Club. He also serves on the board of Bone Marrow Donor Programme. Further, he is a director and CFO of RF Acquisition Corp II, a special-purpose acquisition company listed on NASDAQ.



Mr Ahmad Nizam Bin Abbas Independent Director

Mr Ahmad Nizam Bin Abbas is an Independent Director of CHO. He was appointed to this position on 14 May 2021. He is the Chairman of Remuneration Committee and a member of Nominating Committee. Mr Nizam was last re-elected as Director on 22 April 2022. Mr Nizam is due to retire by rotation at the forthcoming AGM and will be seeking re-election as Director at the AGM.

Mr Nizam is currently managing director of Crescent Law Chambers LLC. Prior to setting up his own law firm in 2022, Mr Nizam practised law for over 27 years at various law firms including K&L Gates Straits Law LLC.

Mr Nizam is a member of the Panel of Advisors, Youth Court; Maintenance of Parents' Tribunal, Singapore; Institutional Discipline Advisory Committee; Citizenship Committee of Inquiry, Singapore and Mandatory Aftercare Advisory Committee, Singapore. He is also currently a District Councillor with Central Singapore Community Development Council.

Mr Nizam was a director of MediaCorp Pte. Ltd. and Era Dance Theatre Limited. He has sat on the boards of diverse organisations including statutory boards the Civil Aviation Authority of Singapore and MUIS (Islamic Religious Council of Singapore).

Mr Nizam holds a Bachelor of Arts (Hons) Law and English from University of Keele, United Kingdom, a Master of Laws from the Singapore Management University and is an Advocate and Solicitor of the Singapore Supreme Court.



Mr Thia Peng Heok George Non-Executive Non-Independent Director

Mr Thia Peng Heok George is a Non-Executive Non-Independent Director of CHO. He was appointed as Independent Director on 30 March 2015 and re-designated to Non-Executive Non-Independent Director at the conclusion of AGM held on 22 April 2024. He is a member of the Audit & Risk Management Committee. Mr Thia was last re-elected as Director on 21 April 2023. Mr Thia is due to retire by rotation at the forthcoming AGM and will be seeking re-election as Director at the AGM.

Mr Thia is a Chartered Accountant (Singapore) and practised as an accountant with Cooper Brothers and Co. (now known as PricewaterhouseCoopers). He has more than 35 years of experience in merchant banking and financial services including being managing director at Morgan Grenfell, Merrill Lynch International, Sun Hung Kai Securities and Lum Chang Securities. He was also an executive director and partner of Kay Hian (now UOB Kay Hian Securities). Mr Thia was the executive chairman of two publicly listed companies and had served as an independent director and the chairman of audit committees of several listed companies in Singapore, Malaysia and Indonesia. He was a consultant to the SGX on the training of regulation officers and rendered advice on the development and launch of the alternative board, SGX Catalist.

MrThia is currently an independent director of Yoma Strategic Holdings Limited, and is involved as a board member and trustee at the National Cancer Centre, Singapore.

Mr Thia is also a business consultant for mergers and acquisitions at GAAB Private Limited and Asianic Private Limited and an advisor to a private equity fund focusing on healthcare, eldercare and education.

BOARD OF DIRECTORS



Ms Jeanette Chang Non-Executive, Non-Independent Director

Ms Jeanette Chang is a Non-Executive Non-Independent Director of CHO. She was appointed to this position on 27 August 2018. Ms Chang was last re-elected as Director on 22 April 2024.

Ms Chang is the CEO and executive director of Baker Tech. Ms Chang has an engineering and finance background having previously worked with Mott MacDonald Group in London on UK and Singapore engineering projects and prior to joining Baker Tech, was a director in the Equity Capital Markets team at Barclays Bank PLC where she worked for nine years. She has significant experience in corporate finance especially in relation to fund raising in the capital markets.

Ms Chang holds a Master in Engineering First Class (Civil Engineering) degree from Imperial College London and a Master of Business Administration with Distinction from London Business School.



Mr Tan Kiang Kherng Non-Executive, Non-Independent Director

Mr Tan Kiang Kherng is a Non-Executive Non-Independent Director of CHO. He was appointed to this position on 27 August 2018. Mr Tan was last re-elected as Director on 21 April 2023. Mr Tan is due to retire by rotation at the forthcoming AGM and will be seeking re-election as Director at the AGM.

Mr Tan is the CFO of Baker Tech. Prior to joining Baker Tech, Mr Tan was a senior audit manager with Ernst ϑ Young, Singapore.

Mr Tan holds a Bachelor of Accountancy (Honours) degree from Nanyang Technological University, Singapore and is a member of the Institute of Singapore Chartered Accountants.

KEY EXECUTIVES



Mr Lim Tze Kern Kenny Managing Director CHO Ship Management Pte. Ltd.

Mr Lim Tze Kern Kenny is the Managing Director of CHO Ship Management Pte. Ltd. ("CHOSM"), a wholly owned subsidiary of CHO. He is responsible for upholding successful company operations, implementing business strategies, fostering external business relationships and driving the company's profitability.

He joined CHO as Director of Business Development in February 2017. Mr Lim was promoted to VP of Business Development and Commercial in February 2019 and was appointed as General Manager of CHOSM on 16 September 2020. He was subsequently promoted to Managing Director of CHOSM on 5 February 2021.

Mr Lim has more than 20 years handson experience in the Marine Oil and Gas industry specialising in Offshore Support Vessels ("OSVs") and Offshore Accommodation MODUs. He has extensive knowledge and contacts in the OSV industry and prior to joining CHO, he was the regional general manager at Asetanian Marine Pte Ltd, the offshore marine oil and gas division of Falcon Energy Group Limited.

He holds a Bachelor of Civil Engineering Degree (Hons) from the National University of Singapore.



Mr Lee Mun Keat Financial Controller

Mr Lee Mun Keat is the Financial Controller of CHO. Mr Lee is responsible for overall financial and accounting matters of the group including related regulatory compliance matters with regulatory bodies.

Mr Lee has over 20 years of experience in the accounting and finance industry having spent time as an accountant during the early days of his career before moving into corporate advisory and finance. Mr Lee was previously a senior manager in the Corporate Finance team of MS Corporate Finance Pte. Ltd. and before that was a manager with PrimePartners Corporate Finance and NRA Capital.

He holds a Bachelor of Accountancy Degree from Nanyang Technological University and is a member of the Institute of Singapore Chartered Accountants.

BOARD SUSTAINABILITY STATEMENT

Our Board of Directors ("Board"), together with our Executive Officers and Management team, looks beyond the typical Economic, Environmental, Social and Governance ("EESG") factors to create long-term value for all of our stakeholders through responsible business practices for a sustainable future for the Group.

Sustainability considerations have always been a part of our organisational DNA. The Group recognises that risk management is just as much about opportunities as it is about threats. We are rooted in our core values of Passion, Respect, Integrity and Honesty, Monetary Discipline and Excellence ("PRIME") and driven by our "Do No Harm" corporate philosophy. They guide us in how we do business, treat our people, respect the environment and deliver our solutions. With this philosophy and mind-set, CHO welcomed the SGX requirements on sustainability reporting and commenced its sustainability reporting journey in 2016. With the publication of our ninth sustainability report, we are proud to have increased our efforts and streamlined our strategy through hard work and commitment to the goal of being a responsible business. We continue to strive for greater integration of sustainability in every aspect of work that we do. Our sustainability practices are not just confined to our operations but also extended to our supply chain. We recognise that the Group's operations are highly dependent on having a reliable supply chain providing us with a range of products from equipment and general supplies to vessels.

With this commitment, the Board takes a comprehensive approach and considers a myriad of sustainability issues covering the range of EESG factors in developing the Group's sustainability strategy. The Board meets on an annual basis to review the Group's strategy and budget during which climate-related issues will be considered alongside other issues of concern to the Group. Sustainability is also discussed by the Board during other board meetings during the year and as and when required.

Our sustainability performance is monitored by our Management team in consultation with our Board. Together, they assess and review key material EESG factors to determine the impact on stakeholders, consider and review material topics and boundaries and other sustainability issues. In addition, they monitor all feedback channels from key stakeholders which comprises our employees, shareholders, investors, suppliers and customers and thus are better informed to contribute to the formulation of the Group's sustainability strategy. Management, together with our Risk Management Committee ("RMC"), is responsible for the implementation and integration of sustainability initiatives into daily operations.

ABOUT THE REPORT

This Sustainability Report covers the sustainability performance of the Group for the financial year ended 31 December 2024 in line with the Group's financial reporting year. This report presents the Group's sustainability strategy focused on four key pillars: Economic, Environmental, Social and Governance, and provides an overview of our management approach and maps the Group's progress on its ongoing sustainability journey.

This report has been prepared with reference to the Global Reporting Initiative ("**GRI**") Standards and the relevant GRI 11 Oil and Gas sector standard. The GRI Standards were selected as our main reporting framework as they are globally recognised and relevant for all our stakeholder groups. The GRI Content Index can be found on pages 45 to 48 of this Annual Report. The Sustainability Report also takes into account the inclusion of the recommendations of the Task Force on Climate-related Financial Disclosures ("**TCFD**") and the Singapore Exchange-ST Listing Rules Practice Note 7.6 Sustainability Reporting Guide.

This Sustainability Report covers entities and vessels which we have operational control and includes vessels that we operate on a global basis. This therefore includes third-party vessels which we manage including the Blue Titanium which is owned by Baker Technology Limited.

Although external assurance has not been sought, an internal review of our sustainability reporting processes was conducted by our Internal Auditor, Moore Risk Management Pte. Ltd. on a cycle basis, as part of the internal audit plan.

With the recent revision of our Constitution on 22 April 2024 as part of our sustainability efforts, we have elected for electronic transmission of our Annual Report 2024 and related Appendix (in relation to the renewal of the share buyback mandate and interested person transactions general mandate) which are published on the Group's corporate website at www.choffshore.com.sg. We sincerely hope that Shareholders will support our sustainability efforts towards environmental conservation and to reduce cost and increase operational conservation by embracing electronic communications. We also welcome constructive feedback and suggestions from our stakeholders on ways to improve our sustainability efforts at investors@choffshore.com.sg.

KEY PERFORMANCE INDICATORS FOR FY2024

Employment Types

(as at 31 December 2024)

100%
Full Time Employees in our

Full Time Employees in our Corporate Office & for our Crew



Gender Diversity of Our Employees

(as at 31 December 2024)

Corporate Office:

39%Male

61%

Crew:

100%

0%

Fema

GHG Emissions Intensity

of our operations

tCO₂e/running hour in FY2024



Lost Time Injury ("LTI")

920 LTI Free days (period covering 26 June 2022 until 31 December 2024)



Employee New Hire (Corporate Office)

0% of new hires below 30 years old 63% of new hires between 30 & 50 years



Employee New Hire (Crew)^

16% of new hires below 30 years old

84% of new hires between 30 & 50 years

0% of new hires above 50 years old



 $^{\wedge}$ New employee hire for crew refers to the unique individuals who first joined the Group in FY2024 as one employee may have several rotations (temporary contracts) with the Group.

STAKEHOLDERS GRI 2-29

The Group's long-term sustainability journey begins with the identification of our stakeholders. To strengthen our relationships with our stakeholders, we facilitate regular engagements throughout the year as they provide valuable inputs towards determining our material focus areas. We prioritise stakeholder engagement by focusing on and addressing key concerns of our stakeholders and delivering on our commitments so as to create sustainable value for the Group as well as stakeholders. The following outlines the key topics of interest and engagement methods for each stakeholder group. All stakeholders can reach out to the Group via the Contact Us page on the Group website https://www.choffshore.com.sg/contact-us/ or our dedicated investor relations email address investors@choffshore.com.sg.

STAKEHOLDERS	METHOD AND FREQUENCY OF ENGAGEMENT	TOPICS OF CONCERN	OUR RESPONSE
EMPLOYEES	 Regular "Safety Alerts and Marine Circulars" email to vessel crew Regular health and wellness talks and promotions to corporate employees (e.g., complimentary health checks) Town halls/regular staff meetings Trainings Internship programme 	 Vision, strategy and direction Productivity Collaboration Staff welfare/benefit Staff health/wellness Training and development Career and personal development Health, safety and environment 	We remain committed to attracting top talent and investing in the development of our people. We adopt merit-based recruitment practices while actively promoting diversity and inclusiveness. To demonstrate our commitment to our employees, we have given our Employers' Pledge of Fair Employment Practices to TAFEP. We also encourage our employees to maintain and upkeep their physical and mental health. We are committed to the next generation and provide internship opportunities to students to develop their interest in our sector
SHAREHOLDERS AND INVESTING COMMUNITY	Annual reportsGeneral meetingsSGX announcementsCompany website	 Business strategy and direction Financial performance Corporate governance Dividend pay-out 	Shareholders play an important role in the financing, governance and control aspects of our Company. To develop confidence and trust in our Group, we aim to provide timely and accurate disclosure of the Group's business developments and financials via SGX announcements, our company website and annual report. We seek to address Shareholders' queries in accordance with the prevailing regulations



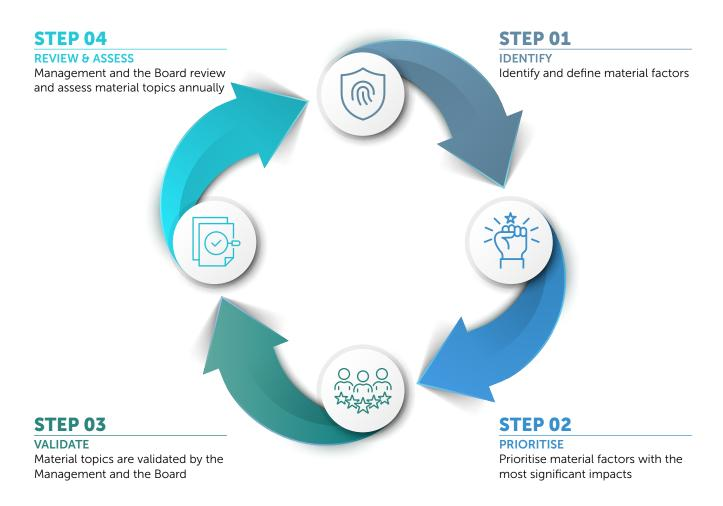
STAKEHOLDERS	METHOD AND FREQUENCY OF ENGAGEMENT	TOPICS OF CONCERN	OUR RESPONSE
CUSTOMER AND BUSINESS PARTNERS	 Customer satisfaction surveys Feedback channels such as email, phone calls and teleconferences Face-to-face meetings Company website 	 Customer satisfaction Contract management Operational performance, quality and responsiveness Health, Safety, Security, Environment ("HSSE") Excellence 	Customer satisfaction is crucial to the success of our business. We strive to provide our customers with safe, superior, reliable and cost effective marine services. We also strive for continuous improvements to better our service delivery
SUPPLIERS AND CONTRACTORS	 Perform assessment and continuous monitoring of key suppliers and contractors Regular meetings, teleconferences and emails Health, Safety and Environment ("HSE") Questionnaire for key contractors 	 Product and service quality, price reliability and suitability to minimise downtime Timely supply of products and services Suppliers' credit terms Compliance with CHO's Procurement Policy and ethical business practices HSE Excellence 	We strive to establish strong, long-term and reliable relationships with our suppliers and contractors and have established robust policies governing supplier selection with a focus on capability, quality, financial stability and business ethics. We do not favour any suppliers. All regular suppliers are reviewed for their fit and ability on a yearly basis by way of an Annual Contractor Audit. The audit ensures that our appointed contractors are in full compliance with our HSE requirements
GOVERNMENT AND REGULATORS	 Industry networking functions Inspections and audits Meetings, teleconferences and emails Grants 	 Compliance with rules and regulations Sharing of industry best practice Environmental compliance Funding and support 	Governments shape operating environments. Political factors, policies and regulations can affect how businesses are run and also create opportunities for companies. We track topics of concern for governments and regulators to ensure that we are equipped to meet government requirements wherever we operate
LOCAL COMMUNITIES	MeetingsCommunity outreach initiativesDonations	 Volunteer programmes Community investment Clean environment 	We engage with community leaders and non-profit organisations to reach out and render support to those in need

MATERIALITY ASSESSMENT GRI 3-1, 3-2

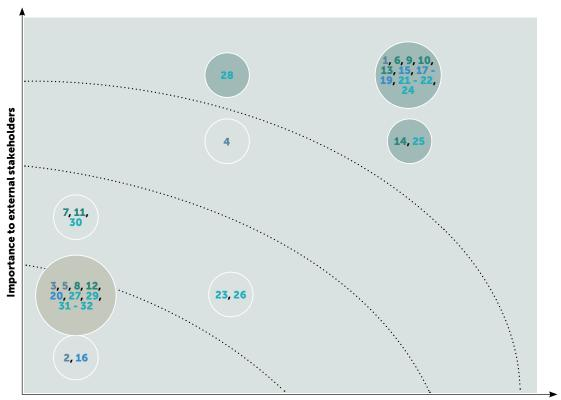
In 2016, we conducted our first materiality assessment and identified key issues that were important to CHO and our stakeholders. On an annual basis, the Group reviews its material topics to account for changes in the impacts (both positive and negative) on stakeholders. In line with this, in FY2024, the Group adopted the steps identified below and conducted a materiality assessment, considering and incorporating inputs from stakeholder engagement, emerging market trends, changes in regulations, climate-related risks and opportunities and economic drivers. After careful evaluation of the impact each topic has on the organisation and stakeholders, the Group's list of material sustainability topics was revised with reference to the GRI Universal Standards 2021.

MATERIALITY METHODOLOGY:

- **IDENTIFY:** Identify material topics through peer benchmarking and sector standard. Material topics should influence assessments and decisions of stakeholders and reflect the Group's significant economic, environmental, social and governance impacts
- **PRIORITISE:** Prioritise the material topics based on decisions of stakeholders, legal / regulatory aspects affecting the Group directly or indirectly and our sustainability goals
- VALIDATE: Material topics which have been prioritised are internally validated by Management and the Board
- REVIEW AND ASSESS: Material topics are reviewed annually by the Management and the Board to ensure that they are current and relevant to the business



Our sustainability strategy focuses on four key EESG pillars: Economic, Environmental, Social and Governance and our material topics have been grouped accordingly. We have focused on the material topics which are of the highest importance to both internal and external stakeholders, i.e. topics in the grey circles in the chart. We have also reviewed the sector standard for oil and gas, GRI 11, and have included additional material topics in our materiality chart below.



Importance to internal stakeholders

LEGEND

ECONOMIC

- 1. Economic performance
- 2. Market presence
- 3. Indirect economic impacts
- 4. Procurement practices
- 5. Tax

GOVERNANCE

- 15. Anti-Corruption
- 16. Anti-Competitive behaviour
- 17. Cyber security & data protection
- 18. Whistleblowing
- 19. Risk Management
- 20. Public Policy

ENVIRONMENT

- 6. Energy
- 7. Water & effluents
- 8. Biodiversity
- 9. GHG Emissions
- 10. Waste
- 11. Supplier Environmental Assessment
- 12 Materials
- 13. Climate adaptation, resilience and transition
- 14. Air emissions

SOCIAL

- 21. Human rights
- 22. Employment
- 23. Labour management relations
- 24. Occupational health & safety
- 25. Training & education
- 26. Freedom of association
- 27. Security practices
- 28. Local communities
- 29. Supplier social assessment
- 30. Customer health & safety
- 31. Marketing & labelling
- 32. Customer privacy

Key material topics of highest importance to both internal and external stakeholders are:

PILLARS	FOCUS AREAS	MATERIAL TOPICS	RELEVANT GRI TOPICS STANDARD DISCLOSURES
ECONOMICS	Economic Excellence	Economic performance	201-1 to 201-4
ENVIRONMENT	Environmental Sustainability	Task Force on Climate-Related Financial Disclosures	
		• Energy	302-1 to 302-5
		• Emissions	305-1 to 305-7
		• Waste	306-1 to 306-5
SOCIAL	People Focus	Employment	401-1 to 401-3
		Training and Education	404-1 to 404-3
		Diversity, Equal Opportunity and Non-discrimination	405-1, 406-1
	Total Workplace Safety & Health	• Occupational Health & Safety	403-1 to 403-7, 403-9 to 403-10
	Community Engagement	Local Communities	
GOVERNANCE	Responsible Business	Anti-corruption	205-1 to 205-3, 415-1
		Code of Conduct	2-15
		Whistleblowing	2-16, 2-25, 2-26
		Human Rights	2-23
		Risk Management	201-2, 205-1
	Data Security	Personal Data	

ECONOMIC EXCELLENCE GRI 201-1, 201-2, 201-3, 201-4







The Group's economic performance is discussed in other sections of our Annual Report 2024 as indicated below:

Chairman's message	Pages 11 - 12
Financial Review	Pages 7 - 8
Five-Year Financial Highlights	Page 9
Risk Management	Page 44
Compensation, Benefits & Engagement	Page 39
Financial Contents	Page 67

In FY2024, the Group received a total of S\$29,500 in financial assistance from the Singapore government comprising of Maritime Cluster Fund (MCF), IRAS, as well as government regulated childcare leave benefits from the Ministry of Social Family Development and NSmen claims from the Ministry of Home Affairs. Course fee defrayments were also provided by St. John Singapore during the financial year.



ENVIRONMENTAL SUSTAINABILITY GRI 302-1 to 302-4, 305-1 to 305-7, 306-1 to 306-5















This material topic has been considered using both the GRI Standards as well as the framework developed by the Task Force on Climate-related Financial Disclosures ("**TCFD**"). The four key pillars as recommended by TCFD are discussed below.

GOVERNANCE

CHO's Board of Directors is responsible for the governance of the Group's risk management and internal controls including climate-related risks and opportunities. The Board meets on an annual basis to review the strategy and budget while considering climate-related issues amongst other issues. Sustainability issues are also discussed by the Board during other board meetings during the year and on an as need basis. Material EESG topics are regularly reviewed to determine relevancy and updates on such EESG factors are provided by Management to the Board.

The Risk Management Committee ("RMC") comprising of the Chief Executive Officer ("CEO"), Financial Controller ("FC"), Managing Director of CHO Ship Management Pte. Ltd. and all departmental heads, perform biannual reviews of the risk register, including sustainability related risks, to identify new risks and review the severity and the applicability of existing risks. The role of the RMC is also to ensure that our sustainability policy and objectives are established and compatible with the Group's strategic direction, implement and integrate our sustainability procedures into our Group's business processes and provide updates to management on a regular basis.

STRATEGY

Climate-related risks and opportunities are identified and integrated into our Group's environmental management system and business strategy through annual strategy board meetings and regular meetings of the RMC and Management. This year, we engaged a third-party consultant to facilitate a refresh of our climate-related risks and opportunities and incorporated qualitative scenario analysis to enhance our understanding of potential impacts. This was conducted in a workshop format, where management and key heads of department collectively assessed our exposure to physical and transition risks under different climate scenarios, reviewed existing control mechanisms, and identified climate-related opportunities that align with our business strategy. The identified climaterelated risks are evaluated based on their likelihood (across the short-, medium-, and long-term) and financial impact.

To guide our assessment, we selected the following scenarios to assess physical and transition risks:

- Physical risks were evaluated using SSP5-8.5
- Transition risks were evaluated using NGFS Net Zero 2050

We also defined timeframes for climate-related risks as follows:

- Short-term (1-3 years)
- Medium-term (3-5 years)
- Long-term (>5 years)

Each identified risk is assessed using a methodology aligned with the Group's latest Enterprise Risk Management Framework ("ERM Framework"), ensuring consistency with our overall risk governance practices. The risk ratings based on the defined time frames are included in the summary table below.

CLIMATE-RELATED RISK ASSESSMENT

a. Physical Risks

CHO focused on the SSP5-8.5 scenario from the IPCC's Sixth Assessment Report and data from the World Resources Institute, as this scenario is expected to have the most significant impacts on physical risks. The SSP5-8.5 scenario projects a global temperature rise above 4°C by 2100, leading to more extreme weather events, rising temperatures, and significant sea level rise. Our findings for such an extreme scenario indicate that our offshore operations could potentially be impacted by the increased intensity of weather events such as extreme heat and severe sea conditions. Harsher weather conditions and rougher sea conditions could lead to longer vessel downtime and even potentially result in structural damage to vessels, requiring costly repairs and maintenance. Additionally, severe weather events could increase safety risks for the offshore crew, underscoring the need for enhanced safety protocols and resilience measures. However, as these intense weather conditions are likely to occur in the long-term, if at all, and not in the short or medium term, the expectation would be for newer vessels to be designed to be able to tolerate such extreme weather events thus reducing these risks significantly.

Beyond acute weather events, rising mean temperatures could pose heat stress risks for our offshore crew. As an example of how temperatures could be affected in this scenario, according to Singapore's Third National Climate Change Study, the number of very hot days and warm nights is expected to rise significantly, potentially becoming a daily occurrence by 2100 under a high-emissions scenario such as SSP5-8.5. Prolonged exposure to extreme heat could result in lower labour productivity and increased health and safety risks for our offshore personnel. To mitigate heat-related risks, shorter offshore work durations and more frequent crew rotations may be required, leading to higher operational costs related to logistics and workforce management.

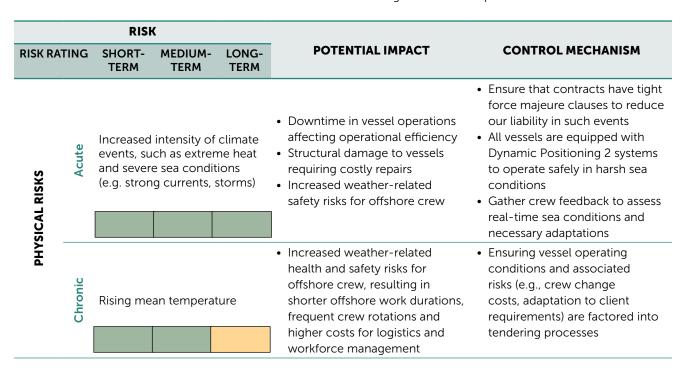
b. Transition Risks

In assessing climate-related transition risks, we have identified several key factors that could impact our operations under the NGFS Net Zero 2050 scenario. This scenario is particularly relevant as it represents the most ambitious global commitments to reduce greenhouse gas ("**GHG**") emissions and achieve carbon neutrality by 2050, influencing regulatory policies, market dynamics and stakeholder expectations in the future.

The enhanced emissions reporting obligations by regulators and the tightening of maritime regulations by the IMO and flag state authorities could drive up our compliance costs significantly. To comply with these evolving regulations, companies will be required to invest in emissions monitoring tools and solutions to implement more robust data collection and reporting systems to ensure accurate and verified measurements of GHG emissions. Third-party verification services will also form part of the requirements.

Another key transition risk is the transition to lower-emissions technology. Under a Net Zero 2050 scenario, the accelerated transition from conventional vessel systems to more sustainable alternatives will necessitate urgent and significant capital expenditure to upgrade our fleet, retrofit existing vessels, and adopt low-carbon fuels such as biofuels or ammonia. While these changes pose financial challenges, they also present an opportunity to future-proof our fleet and maintain long-term competitiveness. By working with technology providers and engine manufacturers, we can explore cost-effective solutions to upgrade our fleet while ensuring economic viability.

Increasing expectations from investors and banks on decarbonisation efforts could impact our access to capital and funding. As lenders and investors place greater emphasis on EESG performance, a lack of transparency or commitment to sustainability could result in higher borrowing costs and reduced funding opportunities. Given the capital-intensive nature of our industry, securing funding is crucial for sustaining long-term growth and competitiveness.



RISK						
RISK RA	TING	SHORT- TERM	MEDIUM- TERM	LONG- TERM	POTENTIAL IMPACT	CONTROL MECHANISM
Increased pricing of GHG emissions, i.e. carbon tax Mandates on and regulation of existing products and services i.e. enhanced emissions reporting obligations by SGX, more stringent maritime/ offshore regulations					• Singapore's upcoming carbon tax increases (\$50-\$80/tCO₂e by 2030) could lead to higher operational costs, particularly under a NGFS Net Zero 2050 scenario	 Impact is assessed to be low as our vessels primarily operate outside of Singapore and are not subject to the carbon tax regime Monitor developments in Singapore's carbon tax policies
		services, ns by SGX,	 Increased compliance costs due to investments in more robust data collection and reporting systems, as well as development of expertise and knowledge to meet regulatory requirements Higher compliance costs due to evolving client-driven requirements and regulatory updates from IMO and flag state authorities 	Monitor regulatory developments including both reporting and maritime regulations, and provide updates to the Board as needed		
TRANSITION RISKS	Technology	Transition technolog	to lower en y	nissions	Higher capital expenditure and operating costs to upgrade our existing high emissions technology to lower emissions technology	Proactively monitor market readiness, industry trends and client requirements to anticipate future demand shifts
	Market	Changing	market beh	aviour	Our customer base is predominantly in oil and gas, a shift towards renewable energy industries could lead to a decrease in revenue	Impact is assessed to be low as we do not anticipate a significant industry-wide shift, however we will leverage our existing expertise to capture opportunities in offshore wind and other renewable energy projects while monitoring market trends and evolving client demands Considered also to be an opportunity
_	ition		stakeholder ons and scru		Increasing scrutiny on sustainability practices could impact brand perception and business opportunities	Maintain transparent EESG disclosures that align with regulatory requirements and industry practices
	Reputation		ed investor a		 Could limit access to capital, raise borrowing costs and affect funding opportunities 	 Engage with investors and financiers to address EESG considerations and demonstrate alignment with market expectations

Medium

Medium-High

High

Low

CLIMATE-RELATED OPPORTUNITY ASSESSMENT

OPPORTUNITY		INITIATIVES
Resource Efficiency	Enhanced efficiency of vessel operations	 Using low sulphur fuel in line with the 2020 Global Sulphur Cap Tracking fuel consumption closely to identify efficiency improvements and minimise consumption Using environmentally friendly anti-fouling hull paint to prevent barnacle growth, leading to lower fuel consumption
Energy Source	Use of low-emission sources or technologies	 Working with technology providers to assess energy- efficient solutions, such as hybrid propulsion systems or alternative fuels (e.g. biofuels) suitable for our fleet operations
Products and Services	Development of new products and services through innovation	Exploring opportunities for new vessel demand, particularly in emerging markets and industries with growing offshore support needs
	Ability to diversify business activities	Ensuring our fleet and operational capabilities and vessels can support various offshore industries, including offshore renewables
Markets	Green financing	 Assessing financing options for hybrid vessels, leveraging green loan incentives to support fleet decarbonisation

By evaluating our climate-related risks and opportunities, we are better positioned to develop our long-term business strategy to manage such risks and maximise such opportunities to stay sustainable and competitive. As this is our inaugural climate-related scenario analysis exercise, we plan to conduct more in-depth assessments in the future to evaluate the resilience of our Group's business strategy against these risks.



RISK MANAGEMENT GRI 201-2

The Board has implemented an Enterprise Management Framework ("ERM Framework") for the identification, assessment, monitoring and reporting of significant risks (including any sanctions-related risks as well as climate-related risks). As part of the assessment of each risk, risks are measured on the basis of the probability of a hazard leading to a consequence and the severity of the consequence. Management and Executive Officers proactively and regularly review the business operations and the environment that the Group operates in, in order to identify areas of risks and ensure mitigating measures are promptly developed to address these risks. As part of the ERM Framework, risk registers were established to document the key risks, risk appetite, risk tolerance, risk evaluation and mitigating controls. Management will regularly review the key risks, both existing and emerging new risks; determine the key owners for the risks identified; ensure risk mitigation actions are promptly and properly implemented; and ensure policies and controls are complied with. Management reports to the Board on the risk registers on a half yearly basis. Preventive controls and mitigation controls are used to manage the respective components of risk as per the appropriate hierarchy of controls to safeguard shareholders' interests and the Group's assets.

In addition to managing climate-related risks and opportunities under the ERM Framework, for the vessels that we manage, we comply with a number of ABS class certificates and environmental plans including International Air, Oil and Sewage Pollution Prevention Certificates, International Energy Efficiency Certificates, Garbage and Ballast Water Management Plans, Ship Energy Efficiency Management Plan amongst others. These plans are very similar to those found under ISO 14001.

To keep up with the rigorous requirements of oil majors and charterers, the Group's main operating subsidiary, CHO Ship Management Pte. Ltd. ("CHOSM"), was successfully certified to the following ISO Management Systems in FY2023.

- 1) ISO 50001: 2018 (Energy Management System)
- 2) ISO 45001 : 2018 (Occupational Health and Safety Management)
- 3) ISO 14001 : 2015 (Environmental Management System)

The first Management Review meeting was held in December 2022 after ISO awareness training was provided to management and heads of departments. Additional training focused on sustainability (e.g. climate-related issues and productivity solutions including Industry 4.0) will help integrate sustainability into our culture and mindset and thus address climate-related risks and opportunities more holistically.

CHOSM aims to adopt ISO 9001 : 2015 (Quality Management System) certification in FY2025.

METRICS AND TARGETS

We use a set of metrics to assess climate-related risks and opportunities in line with our strategy and risk management process. We have been disclosing Scope 1 emissions in relation to our vessel operations since FY2017. For Scope 2 emissions, the properties which we rent include utilities in the rental rate and as such, it is not possible to determine the amount of electricity used in our offices. However, our offices are small, and we ensure that the lights and airconditioning are only used when necessary. As for Scope 3 emissions, we provided our inaugural disclosure in FY2022. As we gain more experience in tracking such metrics, we plan on improving and expanding on our reporting metrics. Our climate-related metrics include:

- Scope 1 GHG emissions
- Scope 3 GHG emissions (i.e. business travel, employee commuting)

COMPLIANCE WITH LAWS AND REGULATIONS

Our fleet complies with all mandatory standards and abides by all relevant treaties for the prevention of marine pollution, including International Maritime Organization ("IMO") resolutions, the International Convention for the Prevention of Pollution from Ships ("MARPOL"), the International Convention for the Safety of Life at Sea ("SOLAS"), the International Maritime Dangerous Goods ("IMDG") code, flag administration, ballast water management, the Shipboard Oil Pollution Emergency Plan regarding oil spills, and other standards regarding sewage, garbage and air pollution, as well as all national, regional and local regulations.

Given the nature of our business of owning and chartering of vessels and the provision of marine support services for the offshore oil and gas industry, we take extra care to ensure that we are in compliance with all applicable regulations (including environmental regulations). Marine transportation is one of the most highly regulated industries in the world. Ships and their crew undergo comprehensive inspections by classification societies, port state control ("PSC") and customer vetting. A PSC inspection is the inspection of a vessel while in port or anchorage to verify that the condition of the vessel, as well as its machinery and equipment, follow international regulations, and that the vessel is manned and operated in compliance with these regulations. In FY2024, there was no PSC inspection conducted across our fleet.

CHO undergoes yearly Document of Compliance audits covering aspects of the International Safety Management ("ISM") Code vis-à-vis the Company's Energy, Health, Safety and Environment Management System ("EnHSEMS") applicable to several jurisdictions including Singapore, Malaysia, Brunei and Vietnam among others. In addition, CHO has its own manual on Bunkering Operations Environmental Compliance based on MARPOL Annex I compliance, which is applicable to all vessels while bunkering, transferring, loading or discharging fuel oil or other oil-based materials. Our crew is trained in these

procedures to ensure operations are carried out without any incidents that may pollute the environment and impact the safety of the vessel and its personnel.

In the year of review, we have had no major breaches of voluntary codes or non-compliance with laws or regulations (including those related to the environment). Our ongoing target continues to be in full compliance of all applicable laws and regulations and to achieve zero cases of non-compliance.

REGULATION	AIM AND ENTRY INTO FORCE	WHAT WE HAVE DONE
IMO BALLAST WATER MANAGEMENT CONVENTION	Sets standards for proper management of ballast water and sediments to prevent the spread of harmful marine species	Our vessels are already in compliance with the basic level (D1) of the IMO Ballast Water Management Convention.
	Entry into force: 8 September 2017	As at the end of FY2024, all our vessels had achieved compliance with level D2 of the IMO Ballast Water Management Convention or had converted to permanent closed loop systems.
IMO 2020 ENHANCED GLOBAL SULPHUR LIMIT (MARPOL ANNEX VI, REGULATION 14)	Enhances existing limits for sulphur content in marine fuel to reduce emissions of sulphur oxides and other pollutants Entry into force: 1 January 2020	Our vessels use marine gas oil ("MGO") with sulphur content of equal or less than 0.5% m/m, which is within the ISO 8217 2017 standard and complies with the Interim spec ISO PAS 23263 from September 2019 and IMO 2020
MARITIME CYBER RISK MANAGEMENT IN SAFETY MANAGEMENT SYSTEM (ANNEX 10, RESOLUTION MSC. 428 (98)) (ADOPTED ON 16 JUNE 2017)	Encourages administrators to ensure that cyber risks are appropriately addressed in safety management systems no later than the first annual verification of the Company's Document of Compliance after 1 January 2021	An accredited third party conducted Cyber Security Awareness training for our onshore and offshore personnel in March 2022
AMENDMENTS TO SULPHUR CONTENT DEFINITION AND SAMPLING (MARPOL ANNEX VI, REGULATION 2)	Entry into force: 1 January 2021 Amendments to Regulation 2 'Definitions' to include new definitions for "Sulphur content of fuel oil", "Low-flashpoint fuel", "MARPOL delivered sample", "In-use sample", and "On board sample" Fuel oil sampling and testing - amendments to Regulation 14 'Sulphur oxides (SO _X) and particulate matter' Appendix I amendments to the International Air Pollution Prevention certificate Appendix VI on the Fuel verification procedure for MARPOL Annex VI fuel oil samples Entry into force: 1 April 2022	We have updated our documentation to comply with the amendments

REGULATION	AIM AND ENTRY INTO FORCE	WHAT WE HAVE DONE
CONTROL OF HARMFUL ANTIFOULING SYSTEMS ON SHIPS (AFS CONVENTION)	To include controls on biocide cybutryne. Ships shall not apply or reapply antifouling systems containing this substance	Our vessels are in compliance with the Control of Harmful Anti-fouling Systems on Ships
	Entry into force: 1 January 2023	
NEW SOLAS CHAPTER XV: SAFETY MEASURES FOR SHIPS CARRYING INDUSTRIAL PERSONNEL (RESOLUTION MSC.521(106))	This new chapter of the SOLAS Convention establishes a standard for the construction, equipment and operation of ships carrying industrial personnel, in order to protect the lives and health of the personnel on board, as well as the environment. SOLAS Chapter XV applies to cargo ships and high-speed cargo craft of 500 gross tonnage and upwards on international voyages and which carry more than 12 industrial personnel. It will also apply to ships below 500 gross tonnage which will transport a large number of industrial personnel either within the confines of a particular coastal State or between a base port and an offshore installation	For all our vessels under the Industrial Personnel Code, we will apply to Flag to adopt a Statement of Compliance and subsequently for full compliance during the next Intermediate Survey or Special Survey/Next Class renewal.
	outside territorial waters.	
	Entry into force: 1 July 2024	

ENERGY & EMISSIONS GRI 302-1 to 302-5, 305-1 to 305-7

We are mindful of our impact on the environment and believe that proactive management of our environmental footprint can enable us to weather climate-related risks and build on climate-related opportunities. We are focused on improving our carbon emission intensity factors, reducing waste generation, improving productivity and increasing sustainability mindshare. To that end, environmental sustainability features prominently in our strategic decision-making processes whether in relation to capital expenditure, operational decisions or investment decisions. Our environmental sustainability efforts are driven by the RMC and operational team and overseen by our Board of Directors.

In 2020, Singapore enhanced its 2030 Nationally Determined Contribution ("NDC") to peak emissions at 65 MtCO₂e around 2030 and under its 2050 Long-term Low-Emissions Development Strategy ("LEDS"), aims to halve emissions from its peak to 33 MtCO₂e by 2050 and achieve net zero emissions by or around mid-century. Singapore's enhanced NDC and LEDS were submitted to the United Nations Framework Convention on Climate Change in the same year. On 25 October 2022, Singapore announced that it was committed to achieving net zero emissions by 2050 and to reduce 2030 emissions to 60 MtCO₂e after peaking emissions earlier.

To advance Singapore's national agenda on sustainability development, the Singapore Green Plan 2030 was launched in March 2021. The aim of the Singapore Green Plan 2030 is to rally bold and collective action to tackle climate change and chart ambitious and concrete targets over the next ten years to position Singapore to achieve its green objectives.

As early as 2019, Singapore introduced a carbon tax (applicable only on facilities that emit 25,000 or more tonnes of CO₂-equivalent (tCO₂e) annually and applies to all sectors without exemption) at \$\$5 per tonne of greenhouse gas emissions. In the 2022 Singapore budget, it was announced that the carbon tax would be raised to \$25 per tonne in 2024 and 2025, and \$45 per tonne in 2026 and 2027, with a view to reaching \$50 to \$80 per tonne by 2030. CHO does not operate any taxable facilities and is therefore not subject to the carbon tax regime. As an SGX listed company, CHO has to comply with SGX's mandatory climate-related reporting requirements which was put in place at the start of 2022. The Group is supportive of the stance that the Singapore Government has taken in relation to sustainability issues and is committed to doing its part to contribute to achieving the goals and objectives as set by the country.

In the year of review, we have had no major breaches of voluntary codes or non-compliance with environmental laws or regulations, thus achieving our target. We aim

to work closely with all stakeholders and regulators to drive environmentally friendly initiatives to improve our environmental performance.

As a vessel owner and operator, we can influence our environmental performance in the following ways: choice of technology adopted by the vessels and how we operate the vessels. Fleet composition (including choice of alternative fuels in the future) and vessel speed, which are dictated by market requirements, continue to be important factors affecting the environmental footprint of our business.

To maximise the efficiency of our fleet and further reduce our vessels' energy consumption, we use innovative technologies and implement a number of operational measures. These include our continuous efforts towards cargo and fleet optimisation, where there is continuous monitoring of both the emission and fuel performance of the whole fleet, while identifying potential operational improvements during navigation. Our Operations Department regularly liaises with our vessel Masters to plan the ocean routing of vessels to ensure the most fuel-efficient route considering the weather, vessels' load and stability conditions.

Vessel speed is also monitored during adverse weather to minimise consumption, while keeping to the vessels' schedule. In order to promote reduction of energy and fuel consumption, our operational procedures include:

 Regular maintenance of vessels, including propeller polishing, sludge removal and cleaning of the hull to improve vessel performance

- Use of environmentally friendly anti-fouling hull paint (compliant to IMO AFS / CONF 26) to prevent barnacle growth
- On a daily basis, monitor and ensure that all operating vessels are sailing with optimised trim and draft
- Use of fuel flow meters, where possible, to find the most efficient speed for our vessels
- Choice of vessels with flexible use of engine configurations to minimise fuel consumption when idling
- Use of low sulphur fuel

The Group's energy usage comes predominantly from direct sources of energy in the form of Marine Gas Oil ("MGO") consumed during vessel operations. In FY2024, the total energy consumed was 656,450 GJ which is approximately 1% more than what was consumed in FY2023. Though we have a slightly smaller number of vessels operating in FY2024 (5 vessels) as compared to FY2023 (7 vessels), the energy consumption has increased slightly due to an increased in towing & anchor handling operations, cargo work at locations and ship steaming. On a total energy per running hour basis, our vessel operations were less efficient in 2024 as we used 7.73 GJ/running hour vs 6.51 GJ/running hour for 2023.

As a result of the increase in total energy consumed, our Scope 1 Greenhouse Gas ("**GHG**") emissions increased slightly, i.e. approximately 1%. However, the GHG emissions intensity of our operations was 0.58 tCO $_2$ e/running hour in 2024 which is an approximately 20% increase from 0.49 tCO $_2$ e/running hour in 2023.

ENERGY CONSUMPTION BY VESSELS (NON-RENEWABLE SOURCES)

	FY2022	FY2023	FY2024
Marine Gas Oil (MGO) (tonnes)	12,311	15,226	15,374
Total running hours	62,200	99,799	84,931
MGO per running hour (MT/hr)	0.20	0.15	0.18
Energy consumed (GJ)**	525,688	650,148	656,450
Energy consumed per running hour (GJ/hr)	8.45	6.51	7.73

^{**} Energy consumed is calculated based on lower calorific value of Marine Gas Oil which is assumed to be 42.7 GJ/tonne of fuel Source: Amendments to the 2014 Guidelines on the Method of Calculation of the Attained Energy Efficiency Design Index (EEDI) for New Ships (Resolution MEPC. 245(66), as amended by Resolution MEPC. 263(68))

SCOPE 1 GHG EMISSIONS

	FY2022	FY2023	FY2024
Total running hours	62,200	99,799	84,931
Total CO ₂ e (tonnes) ¹	39,371	48,693	49,165
GHG emissions intensity (tCO ₂ e per running hour) ²	0.63	0.49	0.58
NO _x (tonnes) ¹	246	305	308
SO _x (tonnes) ¹	13	16	16

¹ Emission factor of $3.198 \text{ tCO}_2\text{e/t}$ for CO_2 , $20.01 \text{ kg NO}_X\text{/t}$ for NO_X and $1.054 \text{ kg SO}_X\text{/t}$ for SO_X for marine gas oil were obtained from the Norwegian Emission Inventory 2016 (Documentation of methodologies for estimating emissions of greenhouse gases and long-range transboundary air pollutants)

The IMO adopted the first set of international mandatory measures to improve ships' energy efficiency in 2011 and since then have adopted further regulatory measures including the initial IMO GHG strategy with the objective of reducing the carbon intensity of international shipping by at least 40% by 2030 and potentially 70% by 2050. Such regulatory measures include the implementation of the Global Sulphur Cap requiring all marine carriers to use low-sulphur fuel (up to 0.5% sulphur content), the adoption of the Data Collection System and more recently the adoption of the Energy Efficiency Design Index, Efficiency Existing Ship Index and Carbon Intensity Indicator. CHO welcomes each new regulation and acts to comply in a timely manner.

CHO strives to play our part in being environmentally responsible and reduce our GHG emissions. We are investing heavily in a number of technical solutions to meet or exceed the new regulations, finding innovative solutions and continuously improving our environmental performance. We have implemented a number of operational measures to further reduce our CO_2 emissions to meet expected new regulations, including those to be adopted by the IMO. We track and analyse energy consumption on vessels via best practice methods in order to improve energy efficiency and reduce both fuel consumption and CO_2 emissions.

Our environmental policy is reflected in the Ship Energy Efficiency Management Plan which ensures that all marine operations for CHO's owned and managed fleet are conducted as efficiently, safely and reliably as possible. In addition to CO_2 , the vessel fuel combustion process also produces Nitrogen Oxides (NO_{χ}) and Sulphur Oxides (SO_{χ}) emissions which are a function of the fuel type, engine age and class. In line with the 2020 Global Sulphur Cap, CHO vessels only use MGO which is considered a clean fuel because it has sulphur content below 0.5% m/m.

With ISO 50001 certification, we are able to increase energy efficiency when operating our vessels as well as promote energy performance. We are implementing environmentally friendly practices to help reduce our energy costs and gain a competitive advantage and green reputation in the market.

Apart from Scope 1 emissions, the Group also tracks emissions outside the Group, covering two categories initiated in 2022, i.e. business air travel and employee commuting by company-hired third-party transportation. The Group's emission outside the Group for FY2024 has increased slightly from 234.43 tCO₂ to 259.60 tCO₂. This marginal increase was contributed mainly by air travel for the Group. There were no significant changes to employee commuting by company-hired third-party transportation.

Description	FY2022	FY2023	FY2024
Group's emission outside the Group (business air travel, employee commuting)	39.06 tCO ₂ ^	234.43 tCO ₂	259.60 tCO ₂

[^] Please refer to the FY2023 Sustainability Report for the explanation in relation to the step up in emissions from FY2022 to FY2023.

We are committed to do our part to combat climate change and look to reduce our energy intensity by optimising our operations and processes, exploring alternative fuel sources and adopting increased energy efficient vessel designs for new vessels during vessel renewal. The biggest contributor to any reduction in emissions would be the adoption of alternative low-carbon fuels and a means to increase energy efficiency in an operationally and economically viable way. However, because our emissions (and emissions intensity) are reliant on our clients' ability to provide us with alternative energy and the activity that is required by our clients when we are on charter. As such, it is difficult for us to have climate (specifically emissions and energy) related targets.

More importantly, while the technology is still nascent and there is little concurrence amongst offshore vessel charterers to support the use of alternative fuels, reduction in emission factors year on year would not be significant.

WASTE MANAGEMENT AND DISPOSAL

GRI 306-1 to 306-5

We are conscious that waste is generated from our operations and any mishandling in disposal may harm the environment. As such, we adopt the responsible waste management hierarchy starting with Reduce, Reuse and Recycle. We see waste reduction as a potential source of cost savings to our business. Onboard our vessels, we actively monitor our waste disposal metrics. Every vessel has a vessel specific Garbage Management Plan ("GMP") which enforces responsible waste disposal for all our vessels.

In line with MARPOL Annex V on prevention of pollution by garbage from vessels, we segregate our waste using different coloured receptacles and dispose of it according to the waste type and location of the vessel. In FY2024, we disposed of approximately 15% less waste as compared to FY2023. This reduction corresponds with the reduced number of vessels managed in 2024.

Onshore, we have supported various reuse and/or recycling programmes in Singapore by collecting paper, textile, rubber shoes and E-waste from employees and work processes for donation and contribution to reuse and recycle causes. We are also promoting recycling within the office by providing recycling bins in each office and on each floor, sending regular reminders regarding reusing and recycling and educating employees on how to recycle and the benefits of recycling.



HAZARDOUS AND NON-HAZARDOUS WASTE GENERATED

Types of Waste	FY2022	FY2023	FY2024
Hazardous (E.g. Used oil, plastics, operational waste)	385.5 m ³	527.5 m ³ *	403.8 m ³
Non-hazardous (E.g. Food waste, domestic waste)	890.8 m ³	969.0 m ³ *	861.8 m ³
Electronic waste	2.5 m ³	1.8 m ³	6.2 m ³
Total waste disposed	1,278.7 m ³	1,498.4 m ³	1,271.8 m ³

^{*} Corrected in FY2024 for reporting error

E-WASTE

In March 2018, the amendments to MARPOL Annex V regarding the addition of E-waste as a new garbage category as well as a new Garbage Record Book format came into force. E-waste encapsulates electrical and electronic equipment including all components, subassemblies and consumables. These can be hazardous to the environment if discarded improperly. Following the integration of these amendments, all of our vessels updated their GMP to include the proper disposal of E-waste. New Garbage Record Books have been introduced to replace the older versions on board to appropriately record E-waste disposals. Onshore, we have not recycled any E-waste in FY2024.

SEWAGE TREATMENT

The disposal of sewage waste onboard is always a primary concern for our crew. For best hygiene practices and overall wellbeing of our crew, all our vessels are equipped with an onboard sewage treatment plant. These treatment plants operate on the principle of having an aeration chamber, where waste is mixed with aerobic bacteria. The bacteria is fed a constant supply of oxygen to stay alive so that a smooth and uninterrupted process of solid sewage treatment can be achieved. When the sewage tank becomes full, the treated sewage will be discharged ashore to an approved sewage tanker. Our crew receives regular training in the operation and maintenance of these plants to ensure they have the necessary knowledge and skills to operate and manage the equipment.

SPILLS

Spills can occur when transferring materials between vessels, while loading and unloading and as a result of overfilling containers. Leaks from storage tanks, hoses, piping or equipment failure can also cause spills. We work to proactively reduce the risk of spills through:

- i) **Effective risk management:** By identifying safety critical equipment where the potential for risk of impact from spills is highest, based on the type of equipment and chemicals used.
- ii) Tracking: We track spills across our operations and report key trends to management and operations teams to help identify the cause of spills and how they can be prevented. We continually work to better understand spill trends by improving spill reporting and analysis where possible.
- iii) Awareness: Before a job begins, we identify and avoid potential spill hazards. We also work to raise spill prevention awareness among staff, crew and contractors to prevent or reduce the number, size and extent of spills that occur in our operations.

When spills do occur, they are reported and cleaned up with the goal of achieving no lasting impact on the environment. Managing our facilities and work practices to

SUSTAINABILITY REPORT

avoid spills, and having an effective response if they occur, is important to our local communities, employees and our business. Our target is to have zero significant spills which we achieved in FY2024. We aim to continue achieving this target in the following year.

PEOPLE FOCUS EMPLOYMENT GRI 401-1 to 401-3









As a service provider, employees are one of our most vital assets and key resources for the long-term viability of our business. Since the onset of the COVID-19 pandemic, we have adapted to the multitude of challenges and will continue to remain responsive and adept at dealing with situations as they arise. The Group's unwavering commitment to building an organisation where employees are happy, healthy and motivated to perform is demonstrated through the various initiatives and policies implemented throughout the Group from diversity, fair employment, training and development and mental and physical health.

During the course of 2024, CHO only had full-time employees. All full-time employees (both permanent and contract based) receive the same benefits.

In 2024, a total of 4 interns from the Higher Nitec ITE were attached to the Company for a period of 20 weeks each. During the internship period, the students were rotated through various departments and performed different job functions to experience a real-life working environment and have the opportunity to put to use the learnings and skillsets that they had accumulated during the course of their academic learning.

During the course of FY2024, the Group had 11 female corporate employees who were entitled to maternity leave and 10 male corporate employees who were entitled to paternity leave. None of the entitled employees had taken any maternity or paternity leave in FY2024.

	FY2022	FY2023	FY2024
Return to work rate	100	100	NA
Retention rate	NA	100	NA

DIVERSITY, EQUAL OPPORTUNITY AND NON-DISCRIMINATION GRI 405-1, 406-1

We embrace diversity and inclusion, aim to attract and retain the best people to work with us, develop their talents and abilities, and most importantly, ensure their safety and well-being. CHO embraces diversity and equal opportunities in various aspects of our business including our hiring policy and remuneration. We believe that diversity brings a combination of experiences, ideas and out-of-box thinking that helps us solve business problems with a broader perspective. In FY2022, we put in place a formal board diversity policy reflecting our commitment to diversity, our targets and our processes and procedures to support Board diversity. From 2018 until mid 2023, we maintained at least a 14% female representation on our Board. However, as we entered a period of board renewal, to ensure a proper handover period, from the end of 2023 to April 2024, female representation on our Board dropped slightly to 12.5%. Post April 2024, our female representation has reverted to 14%.

FAIR EMPLOYMENT

We reward employees fairly based on their ability, performance, contribution and experience. All our employees are given employment contracts with clear terms and conditions and equal employment opportunities are clearly cited in the employee handbook. We abide by labour laws in the country of operation and adopt the Tripartite Guidelines on Fair Employment Practices.

As a member of the Singapore National Employers Federation, we have also signed the Employers' Pledge of Fair Employment Practices to show our commitment to providing a safe and inclusive workplace for our staff. In our hiring policy, CHO looks primarily at a candidate's certifications, experience and ability to perform on the job. We do not discriminate against any particular group of people, and we ensure that we have optimal manpower to match the needs of the business. In fact, as both policy and culture, we embrace and encourage diversity. All our staff in the corporate office are typically hired on a full-time permanent contract (excluding interns), while crew members are offered full-time temporary contracts to meet oil majors' and charterers' requirements.

GENDER DIVERSITY

As at 31 December 2024, among the 28 employees within the corporate office, 11 are male and 17 are female. However, given the nature of the work and the lifestyle onboard the vessels, the sector in general tends to have a predominantly male crew and our Company is no different. As at 31 December 2024, we have 173 all male crew across our fleet. Nonetheless, we continue to be supportive of having female crew members and do not discriminate against them.

CULTURAL DIVERSITY

In CHO, we celebrate cultural diversity. We believe that part of our strength in being able to create solutions that address the needs of our customers, regardless of geography, lies in our pool of talent that comes from all over the world – our employees represent 14 different nationalities. As per previous years, we organised celebrations such as Chinese Lunar New Year, Hari Raya Puasa and Christmas gettogethers, employees' birthdays and had our annual team building retreat, a 3 days, 2 nights event in Kuala Lumpur, Malaysia in 3Q2024.

In 2Q2024, with the kind support of PFP Legacy Singapore, a complementary Will Planning, Lasting Power of Attorney and Advance Medical Directive workshop was organised for all office employees to learn about the importance of legacy planning.



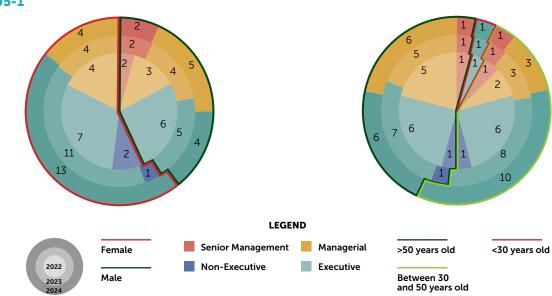
AGE DIVERSITY

In line with the Ministry of Manpower's initiative to promote age friendly workplaces, CHO implemented an Age Management Programme in FY2018. This programme allows us to keep our valued employees who turn 62 on the same employment contract, or to redesign their role and provide the necessary training for reemployment on a modified contract. In FY2021, CHO updated our retirement policy to reflect a later retirement age. This updated policy focuses on implementing key recommendations by the Tripartite Workgroup on Older Workers where the minimum Retirement Age ("RA") and Re-employment Age ("REA") of workers will be raised to 65 and 70 respectively by 2030. The first increases to 63 and 68 respectively took effect from 1 July 2022. These initiatives not only allow us to better address the needs and abilities of our senior staff, we were also able to keep their valuable experience and expertise within the company. We are supportive of increasing the RA and REA as the experience of our matured workers is invaluable and can be passed on to the younger and less experienced employees of the Company.

In line with the "promote age-friendly workplaces" programme, we provide free health screening for all our employees together with other health talks.

SUMMARY OF OUR SOCIAL PERFORMANCE INDICATORS

GROUP DIVERSITY GRI 405-1



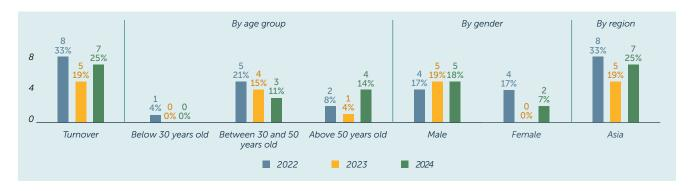
SUSTAINABILITY REPORT

CORPORATE OFFICE

Total number and rate (%)^ of new employee hire (Corporate Office)



Total number and rate (%)^ of employee turnover (Corporate Office)

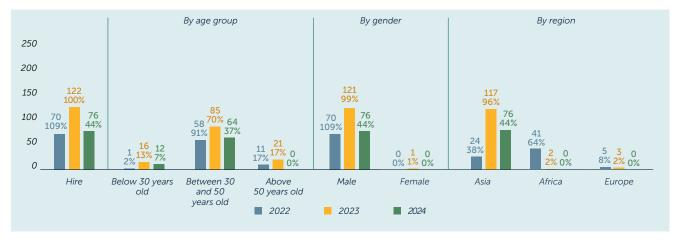


^ Percentages are calculated based on total employee number (Corporate Office), as at 31 December 2024 Due to rounding, percentages presented may not reflect the absolute figures

All of our new hires in our Corporate Office in Singapore are from Asia (Singapore, Malaysia and the Philippines).

CREW

Total number* and rate (%)^ of new employee hire (Crew)



Percentage are calculated based on total employee numbers (crew) as at 31 December 2024

Due to rounding, percentages presented may not reflect the absolute figures

The number of new employee hires for crew refers to the number of unique individual who first joined the Group in FY2024 as one employee may have several rotations (temporary contracts)

COMPENSATION, BENEFITS & ENGAGEMENT GRI 201-3, 401-3

Our Group complies with the Employment Act in Singapore as well as other acts and regulations which may apply in relation to employment in Singapore e.g. Child Development Co-Savings Act, Immigration Act. In addition to providing the benefits as per the requirements of the Employment Act, all of our employees also enjoy a comprehensive range of benefits including paid annual leave, medical benefits and group insurance policies.

For our crew, we abide by the Marine Labour Convention ("MLC") and the International Convention on Standards of Training, Certification and Watchkeeping for Seafarers ("STCW"). The MLC aims to ensure comprehensive protection of the rights of seafarers by having countries and vessel owners commit to providing decent working and living conditions for seafarers. The STCW on the other hand sets minimum qualification standards for various crew members.

To engage our employees and to support their mental well-being, the Group facilitates and encourages employee engagement including having various open lines of communication. Our organisational structure is flat, and we operate on an open door policy which provides full access for all employees to Directors and Management. All employees (including crew) have easy access to supervisors, managers, senior management and directors who provide a listening ear and help address concerns where possible.

The Group also invests heavily in an extensive healthcare support system where our employees and appointed dependents are entitled to healthcare insurance including hospitalisation, outpatient and dental cover. To promote healthy work-life balance for our employees, the Group adopts a five-day working week, and we promote webinars relating to mental and physical health. Physical posters and e-posters in relation to health promotions or lifestyle recommendations are also displayed to encourage employees to adopt healthy lifestyle choices.

A health screening is the first step to safeguarding the health of our employees. Early detection and timely intervention pave the way for early treatment and can reduce future complications and treatment cost. With the support of healthcare professionals from Minmed, CHO organised a complimentary health screening at the office on 25 October 2024 which was attended by 25 employees. Each employee was later provided with an individual health report and a private follow-up teleconsult review with a doctor. Medical recommendations (if any) were provided to employees.

In line with the Singapore Child Development Co-Savings Act which is put in place to encourage family building (including financial support), the Group's adoption of the Employment Act also entitles eligible employees to parental leave in the form of paid maternity, paternity and childcare

leave. We support our employees in taking parental leave to promote family values and mental health.

Our Group adheres to Singapore's social security system of which the Central Provident Fund ("CPF") is a key pillar. CPF helps Singapore Citizens and Permanent Residents set aside funds to build a strong foundation for retirement. Under the CPF scheme, the Group and its employees make monthly contributions, depending on age of employee, salary earned etc and in accordance with prevailing regulations, to the employees' CPF accounts.

TRAINING & DEVELOPMENT GRI 404-1 to 404-3

To remain competitive, CHO recognises the need to develop our most important asset – our people – to maximise their potential and bring wider business benefits. With ongoing training and development, employees will have up-to-date and relevant skills, broader and more indepth industry knowledge and will be kept abreast of the latest technological developments.

Our crew is required to attend various monthly, quarterly and bi-monthly training on International Ship and Port Facility Security ("ISPS") as well as on emergency response to ensure that they have the necessary skills to respond in the event of an actual emergency. We hold regular inhouse and external training programs for our corporate office employees covering both soft skills and more specific training for various job roles.

Training courses (both in-person and virtual) attended by the employees in the corporate office in FY2024 include:

EXTERNAL TRAINING

- 1. Top Executive Workplace Safety & Health
- 2. 45th Shared Awareness Meeting (SAM) Event
- 3. Offshore Vessel Management Self-Assessment (OVMSA)
- 4. Internal Auditor of an Integrated Management System (ISM Code, ISO 9001, ISO 14001, ISO 45001)
- 5. Provision of Offshore Transportation and Installation Campaign for KMSE Field Development Project
- 6. EY Financial Reporting Update 2024
- 7. Navigation Assessments and Audits
- 8. Internal Auditor ISM-ISPS-MLC for Shipping Companies
- 9. Company Security Officer (CSO) Training Course,
- 10. Internal Auditor Training by ABS
- 11. Designated Person Ashore (DPA) Training Course
- 12. New Maritime Regulations and their impact on Ship Operations
- 13. SGX-GRI Sustainability Reporting Learning Series: Scope 3 Emissions Accounting and Reporting
- 14. Eyeing Asia: Employment Law in Malaysia
- 15. Mid Career Programme
- 16. HRD Corp Workshop training
- 17. Master Flexible Work Arrangement (FWA) & Progressive Wage Model (PWM) Strategies
- 18. Flex@work Understanding the Tripartite Guidelines on Flexible Work Arrangement

SUSTAINABILITY REPORT

- 19. Occupational First Aid Course / Refresher Occupational First Aid Course
- 20. Insights on Next Year's (2025) Employment Compensation landscape
- 21. Transforming The Way You Work with The Usage of Al
- 22. DP Induction Basic
- 23. Office Management Skills for Admin Professionals
- 24. Effective Team Communication (through Experiential learning)
- 25. Crewing Management The Role of a Crewing Manager

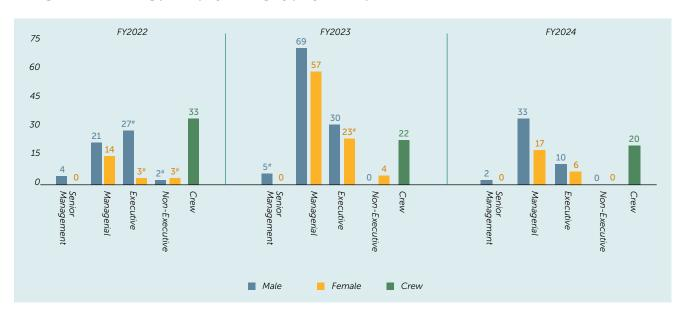


INTERNAL TRAINING

- 1. Corporate Governance Training:
 - a) General understanding of PDPA
 - b) Anti-Bribery & Corruption Policy
 - c) Code of Conduct Policy
 - d) Whistleblowing Policy
 - e) Gift & Hospitality Policy
- 2. Enterprise Resource Planning and Vessel Management
- 3. Cybersecurity Awareness Training: Email Security
- 4. Cybersecurity Awareness Training: What is Bitlocker and BitLocker Recovery
- 5. Orientation / Safety / Security Induction for New Staff

In FY2024, our corporate office employees attended an average of 13 hours of training per person. The number of training hours fell as we completed the bulk of the training for our newly adopted Enterprise Resource Planning and Vessel Management System. In addition to the formal academic training (both virtual and physical), we have also encouraged employees to participate in seminars and webinars. The webinar sessions have not been included in the training hours above. In the same year, our crew attended an average of 20 hours per person as compared to 22 hours in FY2023. The training hours for crew has remained relatively stable.

Average hours of training per employee category per year (Corporate Office & Crew)



TOTAL WORKPLACE SAFETY & HEALTH

GRI 403-1 to 403-7, 403-9 to 403-10

Given the nature of our operations especially onboard vessels, health and safety is of utmost importance to us. CHO is committed to providing a safe operational environment for our offshore and onshore employees, customers and partners and aims to ensure that appropriate control measures are in place to mitigate any safety risks posed to stakeholders and assets. In the second half of 2022, the WSH Council issued an Approved Code of Conduct ("ACOP") in relation to Chief Executives' and Board of Directors' Workplace Safety and Health duties with a specific focus on four guiding principles. The systems and processes we had in place prior to the issuance of the ACOP already address the bulk of the measures indicated in the ACOP and since then, we have included further initiatives to address some of the measures more explicitly.

We are committed to ensuring full compliance with the 1974 International Convention for the Safety of Life at Sea, which is an international maritime treaty which requires Signatory Flag States to ensure that their vessels comply with minimum safety standards in construction, equipment and operation.

Our crew have been briefed on health and safety requirements during their initial orientation and provided with the Company's EnHSEMS Manual for their guidance on all health and safety concerns onboard. Mandatory safety training specific to the job scope of the crew are provided during orientation. Examples of safety training provided include: BOSIET, Crane Operator, H2S, HLO, HOIT, IMDG, RIGGER, Banksman, Security Awareness training.

The Group's main operating subsidiary, CHOSM is certified to the following ISO Management Systems in FY2023.

- 1) ISO 50001 : 2018 (Energy Management System)
- 2) ISO 45001: 2018 (Occupational Health and Safety Management)
- 3) ISO 14001: 2015 (Environmental Management System)

STOP WORK AUTHORITY ("SWA")

We provide regular training on health and safety which covers both our onshore and offshore personnel. We introduced the STOP Work Authority intervention campaign, which encourages our crew members to stop an activity if they observe a fellow crew member not abiding by safety protocols.

SAFETY ALERTS AND MARINE CIRCULARS

We implemented 'Safety Alerts and Marine Circulars' communication to disseminate information regarding our safety policies and share best safety practices. Such communication is shared via emails to our vessel masters who are then required to share the communication with the rest of the crew and declare compliance. Onshore



employees are also encouraged to share real examples of unsafe situations or practices they observe on our premises to our Health and Safety team, and this is shared companywide which allows for learning across different vessels and regions.

C.A.R.E. CARD INITIATIVE (BEHAVIOUR BASED SAFETY)

One of the most successful initiatives we implemented to improve the health and safety of our staff is the C.A.R.E. Card. The ultimate goal of CHO's C.A.R.E. Card system is to create and maintain a safety culture where employees care for each other and actively intervene when they observe unsafe acts and conditions. It also provides an avenue for reinforcement of safe behaviours.

Apart from being designed as a tool for observation and feedback and enhancing the culture of actively caring for each other, the acronym C.A.R.E. stands for:

- **C** Comprehend the activity (Observe the behaviours and conditions closely)
- A– Act (Intervene for positive feedback or corrective discussion)
- **R** Reinforce (Affirm safe behaviours)
- **E** Eliminate unsafe behaviours and conditions by appropriate corrective feedback

As an observation tool, the C.A.R.E. Card covers key areas of observation that are major contributors to accidents. They are:

- HSSE awareness / Life saving rules
- Adherence to permits and procedures
- People (body positions / reactions)
- Tools and equipment
- Personal protective equipment
- Material handling
- Housekeeping
- Environmental / working conditions and housekeeping
- Welfare

SUSTAINABILITY REPORT

The C.A.R.E. Card also provides a section to document the use of SWA. Each crew member is required to submit at least one observation via a C.A.R.E. Card each month. The C.A.R.E. Cards received are analysed and common unsafe behaviours are addressed through corrective actions. To reinforce the importance of working safely, best practices are translated into informative posters for sharing with the rest of the employees. In FY2024, a total of 1,277 C.A.R.E. Cards were contributed by our fleet of vessels.

As at 31 December 2024, CHO achieved 920 Lost Time Injury Free Days (period covering 26 June 2022 until 31 December 2024) and zero cases of high consequence injuries (excluding fatality). However, there were two cases of recordable injury sustained, and therefore, the total recordable injury frequency rate ("TRIFR") increased to 1.91 in FY2024. The Group's target is to achieve zero cases of lost time injury and recordable injury in FY2025.

Work-related injury statistics

	FY2022	FY2023	FY2024
No. of Days (in year)	365	365	366
Man-Hours	450,520	557,684 ⁴	522,404
Fatalities	0	0	0
High Consequence Injuries ¹	1	0	0
Lost Time Injury ²	1	0	0
Recordable Injury ³	1	0	2
Fatality Frequency Rate	0.00	0.00	0.00
High Consequence Injury Frequency Rate	1.115	0.00	0.00
Lost Time Injury Frequency Rate (LTIFR)	1.115	0.00	0.00
Total Recordable Injury Frequency Rate (TRIFR)	1.115	0.00	1.91

- ¹ High consequence injuries are work-related injuries that result in a fatality or in an injury from which the worker cannot, does not, or is not expected to recover fully to pre-injury health status within six months
- Lost time injury incidents include high consequence injuries
- 3 Recordable injuries include fatalities, lost time injuries, restricted work injuries and medical treatment (work related) injuries
- 4 Correction to include onshore manhours
- 5 Restated in FY2024 for consistent reporting

We have not had any incidents or cases in relation to work-related ill health.

We continually emphasise the personal responsibility that all our workers have for their own safety and that of their co-workers. After any accidents, a thorough investigation is carried out to help us understand the root cause and to take relevant corrective actions to prevent recurrence. The investigation process is clearly defined in the EnHSEMS Manual to guide the appointed investigator in conducting the investigation. In the case of near miss incidents, open and transparent reporting is highly encouraged as they provide valuable learning lessons, which can eventually be applied within the EnHSEMS to implement preventive measures in preventing future incidents.

We have a target of zero harm and engage our staff, crew and other stakeholders we work with to create a safe and productive working environment. For office-based employees, ergonomics chairs have been provided to ensure physical wellbeing. To further promote employees' health, staff was encouraged to attend regular Zoom talks on health and wellness. Annual wellness check-ups will also be conducted for all employees.

COMMUNITY ENGAGEMENT

Good corporate citizenship matters more than before in today's environment of globalisation. We are committed to improving the well-being and development of the community and environment in which we operate.

In 1Q2024, a group of CHO employees volunteered their time at Food From The Heart ("**FFTH**") warehouse checking food products expiry dates, sorting food items and packing them into goodie bags for distribution to FFTH beneficiaries. The Company started supporting FFTH warehouse packing in 2023.

DONATIONS TO CHARITIES

Continuing the worthy cause from last year, CHO supported four charities in 2024 focused on the younger generation, notably:

- 1. Singapore Children's Society
- 2. Limitless.sq
- 3. Samaritans of Singapore Limited
- 4. Club Rainbow (Singapore)

CHO strongly believes in giving back to the community and corporate donation is one of the many wholesome channels that allows the Company to play its part for the larger society. Two of the charities which we support have a focus on mental health issues faced by people, especially youth, who are dealing with stresses from home, work and school life and provide a safety net for such vulnerable individuals.

Apart from corporate donations, CHO also supported SIAS Corporate Governance Week by way of cash contribution. The Company started supporting SIAS since 2022.

In the spirit of giving back to society and the underprivileged, employees of CHO came together to make personal contributions to support "Food From The Heart Toy Buffet 2024", a program where the toys collected will be distributed to 2,500 underprivileged children aged 5 – 12 year old during a charity event held on 8 November 2024 at the National Technological University, Lee Kong Chian Lecture Theatre. The program opened an opportunity for employees to bless the beneficiaries during the year-end festive season. Employees also set aside their time to wrap the presents and provide a personal touch to each gift. A total of 78 toys were purchased in this charity drive to bless the beneficiaries registered with Food From The Heart, an IPC-status food bank in Singapore committed to battling hunger in Singapore.

RESPONSIBLE BUSINESS GRI 2-15, 2-16, 2-23, 2-25, 2-26, 201-1, 205-1 to 205-3, 415-1

GOVERNANCE

CHO has adopted a zero-tolerance policy towards any form of bribery and corruption and we are committed to acting transparently, fairly and with integrity in all our business activities and relationships. Our Anti-Bribery and Corruption Policy ("Policy") sets out the Group's policies and guiding principles on how to conduct our businesses with honesty, fairness and to a high ethical standard. The Policy applies to Directors and Officers, employees (full and parttime), contract workers (including crew), and consultants, representatives, agents and intermediaries engaged by the Group. The Policy works hand in hand with our Code of Conduct Policy and Whistleblowing Policy. Compliance with all three policies is of paramount importance and any non-compliance is treated as a serious violation and may lead to termination of employment or even legal sanctions. We have communicated our Policies to all our employees (including crew), Directors and Officers also conduct annual training on such policies. These policies are also made publicly available to our other stakeholders on our corporate website.

Our Code of Conduct Policy addresses many of the ethical and legal issues that we might face and serves as a guide to ensure that our actions and behaviours are in line with the Company's expectations and are fair and ethical. Some of the considerations covered by the Code of Conduct Policy include conflicts of interest, fair competition, equal employment opportunities, accurate books and records, insider trading and safeguarding confidential information among others.

Our Whistleblowing Policy serves to encourage and provide a channel for stakeholders, including employees to report in good faith and in confidence, without fear of reprisals, concerns about possible wrongdoing or breach of applicable laws, regulations, policies or other matters. The Whistleblowing Policy and Procedure allows independent investigation of such matters and for appropriate follow-up action to be taken. Our target is to not have any confirmed or suspected cases of corruption, nor any reports of concerns raised or brought to the attention of the Audit & Risk Management Committee and we achieved that in FY2024.

The Group has in place a Human Rights Statement committing to upholding the International Human Rights Principles as set out in the Universal Declaration of Human Rights and International Labour Organisation's Declaration on Fundamental Principles and Rights at Work. The Group does not tolerate unethical labour practices such as slavery, forced labour, child labour and human trafficking in any of our operations and business practices and all of our employees, subcontractors, suppliers and vendors are expected to adhere to our policies.

DATA SECURITY

The Group has in place a Personal Data Protection Policy to protect the privacy and confidentiality of all personal data of our employees and stakeholders. We are guided by the Personal Data Protection Act ("PDPA") which outlines how we should manage all personal data. The Group has also appointed a Data Protection Officer to oversee and ensure that all personal data is managed in accordance with the PDPA.

The Group has also taken precautionary steps to secure and protect the collection of personal data. With the PDPA being updated at the start of 2021, external training (by Singapore Association for Continuing Education) was provided to our employees who handle personal data regularly as part of their daily work. Other employees who had significantly less exposure to personal data underwent an in-house training session instead. This ensured that all our employees were updated on the changes to the PDPA and are made aware of any corporate obligations and liabilities. Annual refresher training is provided to all employees.

SUSTAINABILITY REPORT

RISK MANAGEMENT GRI 201-2, 205-1

At CHO, we are committed to maintaining our corporate governance standards with the aid of strong internal controls and a robust risk management system. On a six-monthly basis and as and when required, the Board, supported by the Risk Management Committee, reviews existing risks and considers changes and trends in the market environment as well as business operations to further enhance and build on our ERM Framework to minimise significant exposures to financial, industry-related and operational risks (including any sanctions-related and climate-related risks) to better safeguard stakeholders' interest and the Group's assets whilst delivering sustainable value to shareholders. The ERM Framework and all its implementation actions are regularly assessed and evaluated by the Board to ensure that the Group's strategic objectives and risk appetite are aligned.

FINANCIAL RISKS

- Review Group's strategy and financial performance regularly to ensure continued liquidity
- Continue to explore new market opportunities for sustainable growth and development
- Where possible, seek upfront charter hire payment and ensure robust charterparty terms to address defaults in payment. Purchase relevant insurance policies to mitigate the risks
- Where possible, hedge foreign currency fluctuations naturally by a sale or purchase of a matching asset or liability of the same currency and amount
- Undertake spot conversion to Singapore Dollar when rates are favourable for loan repayment and local expenses
- Carry out credit checks and financial reviews of new clients / customers

INDUSTRY-RELATED RISKS

- Cautiously reducing our cost base and curtailing discretionary expenditure to ensure that the Group remains resilient amidst adversity
- Exploration of new market opportunities (including in the renewables sector) for sustainable growth and development
- Increase focus on management of third-party vessels and evaluate suitable vessels for acquisition for fleet renewal

HEALTH AND SAFETY RISKS

- Cultivate safe-at-work habits and practices
- Raise awareness of International Safety Management Code and manuals and conduct regular trainings
- Attend regular training programmes and conduct safety promotions

- Provide mandatory internal safety briefings and induction programmes and external competency training (where required) in addition to employee's orientation programmes.
- Conduct periodic fire evacuation and security drills to ensure preparedness and cooperation during emergencies

OPERATIONAL RISKS

- Maintain close adherence to Planned Maintenance System
- Diversify vendor, supplier and subcontractor base to reduce reliance on any given suppliers
- Identify vendors/suppliers local to vessels to ensure continuity of supplies
- Plan for business continuity and response measures to address disruption of business operations
- Improve IT security and accessibility to allow working from home as part of business continuity plan
- Ensure that new contracts / charters have sufficient protections in relation to force majeure clauses including the potential adverse development of the COVID-19 pandemic

GOVERNANCE RISKS

- Update and review governance policies on a regular basis and provide annual training to employees
- Provide and maintain ease of communication to management to enable stakeholders especially employees to raise matters in addition to whistleblowing reporting options
- Regularly assess exposure and nexus to sanctionsrelated risks and keep abreast of changes to applicable Sanctions List

CLIMATE-RELATED PHYSICAL AND TRANSITION RISKS

In additional to the Risks discussed on pages 26 - 29,

- Raise awareness of climate risks and sustainability considerations amongst employees & crew so that sustainability issues form part of strategic decision making in relation to procedures, asset purchases, facilities etc
- Consider vessels with greener emissions during acquisition evaluation
- Widen customer base and knowledge within renewables sector
- Maintain a strong balance sheet to weather any climaterelated impacts
- Ensure proper maintenance and repair of vessels to reduce impact on environment
- Ensure that contracts have appropriate force majeure clauses to address possible extreme weather conditions

GRI CONTENT INDEX

Statement of use	CH Offshore Ltd. has reported the information cited in this GRI content index for the period 1 January 2024 to 31 December 2024 with reference to the GRI Standards
GRI 1 used	GRI 1: Foundation 2021

GRI STANDARD	DISCLOSURE	Page Reference and Response	Alignment to SGX Core ESG Metrics
GRI 2: General Dis	sclosures (2021)		
GRI 2-1	Organisational details	4, 5	
GRI 2-2	Entities included in the organization's sustainability reporting	19	
GRI 2-3	Reporting period, frequency and contact point	Reporting Period: 1 Jan 2024 - 31 Dec 2024 Reporting Frequency: Annually	
GRI 2-4	Restatements of information	35, 40, 42	
GRI 2-5	External assurance	19	Assurance
GRI 2-6	Activities, value chain and other business relationships	18	
GRI 2-7	Employees	36	
GRI 2-8	Workers who are not employees	36	
GRI 2-9	Governance structure and composition	18	
GRI 2-10	Nomination and selection of the highest governance body	18	
GRI 2-11	Chair of the highest governance body	18	
GRI 2-12	Role of the highest governance body in overseeing the management of impacts	18	
GRI 2-13	Delegation of responsibility for managing impacts	18	
GRI 2-14	Role of the highest governance body in sustainability reporting	18	
GRI 2-15	Conflicts of interest	43, 44	
GRI 2-16	Communication of critical concerns	43, 44	
GRI 2-17	Collective knowledge of the highest governance body	26	
GRI 2-18	Evaluation of the performance of the highest governance body	18, 26	
GRI 2-19	Remuneration policies	Corporate Governance Report 57-59	
GRI 2-20	Process to determine remuneration	Corporate Governance Report 57-59	
GRI 2-21	Annual total compensation ratio	Corporate Governance Report 57-59	
GRI 2-22	Statement on sustainable development strategy	18	Alignment with Frameworks
GRI 2-23	Policy commitments	43, 44	
GRI 2-24	Embedding policy commitments	43, 44	

GRI CONTENT INDEX

GRI STANDARD DISCLOSURE		Page Reference and Response	Alignment to SGX Core ESG Metrics
GRI 2-25	Processes to remediate negative impacts	26, 43, 44	
GRI 2-26	Mechanisms for seeking advice and raising concerns	43, 44	
GRI 2-27	Compliance with laws and regulations	26, 30, 31	
GRI 2-28	Membership associations	26, 30, 31	
GRI 2-29	Approach to stakeholder engagement	21, 22	
GRI 2-30	Collective bargaining agreements	None of our employees are covered by collective bargaining agreements	
GRI 3-1	Process to determine material topics	26, 43, 44	
GRI 3-2	List of material topics	23 - 25	
Economics: Econo	mic Excellence		
GRI 201 Economic	201-1: Direct economic value generated and distributed	25	
Performance (2016)	201-2: Financial implications and other risks and opportunities due to climate change	25 - 30, 43, 44	
	201-3: Defined benefit plan obligations and other retirement plans	25, 39	
	201-4: Financial assistance received from government	25, 39, 40	
Environment: Env	ironmental Sustainability		
GRI 302 Energy (2016)	302-1: Energy consumption within the organization	32 - 34	
	302-2: Energy consumption outside of the organization	32 - 34	Energy Consumption
	302-3: Energy intensity	32 - 34	
	302-4: Reduction of energy consumption	32 - 34	
	302-5: Reductions in energy requirements of products and services	32 - 34	
GRI 305 Emissions	305-1: Direct (Scope 1) GHG emissions	26 - 29, 32 - 34	
(2016)	305-3: Other indirect (Scope 3) GHG emissions	26 - 29, 32 - 34	_
	305-4: GHG emissions intensity	26 - 29, 32 - 34	_
	305-5: Reduction of GHG emissions	26 - 29, 32 - 34	 Greenhouse Gas Emissions ("GHG")
	305-6: Emissions of ozone-depleting substances (ODS)	26 - 29, 32 - 34	_
	305-7: Nitrogen oxides (NO _{χ}), sulphur oxides (SO _{χ})	26 - 29, 32 - 34	_

GRI STANDARD	DISCLOSURE	Page Reference and Response	Alignment to SGX Core ESG Metrics		
GRI 306 Waste (2020)	306-1: Waste generation and significant waste- related impacts	26 - 29, 34 - 36			
	306-2: Management of significant waste-related impacts	26 - 29, 34 - 36			
	306-3: Waste generated	26 - 29, 34 - 36	Waste Generation		
	306-4: Waste diverted from disposal	26 - 29, 34 - 36			
	306-5: Waste directed to disposal	26 - 29, 34 - 36			
Social: People Foo	cus				
GRI 401 Employment	401-1: New employee hires and employee turnover	36 - 40			
(2016)	401-2: Benefits provided to full-time employees that are not provided to temporary or part-time employees	36 - 40	Employment		
	401-3: Parental leave	36 - 40			
GRI 404 Training and Education	404-1: Average hours of training per year per employee	36 - 40			
(2016)	404-2: Programs for upgrading employee skills and transition assistance programs	36 - 40	Development and Training		
	404-3: Percentage of employees receiving regular performance and career development reviews	36 - 40	—— numing		
GRI 405 Diversity and Equal Opportunity (2016)	405-1: Diversity of governance bodies and employees	36 - 39	Board Composition, Management Diversity, Gender Diversity, Age- Based Diversity		
GRI 406 Non- discrimination (2016)	406-1: Incidents of discrimination and corrective actions taken	36, 37			
Social: Total Work	cplace Safety and Health				
GRI 403 Occupational	403-1: Occupational health and safety management system	41, 42			
Health and Safety (2018)	403-2: Hazard identification, risk assessment and incident investigation	41, 42			
	403-3: Occupational health services	41, 42			
	403-4: Worker participation, consultation and communication on occupational health and safety	41, 42	Occupational		
	403-5: Worker training on occupational health and safety	41, 42	Health and Safety Certifications		
	403-6: Promotion of worker health	41, 42			
	403-7: Prevention and mitigation of occupational health and safety impacts directly lined by business relationships	41, 42			
	403-9: Work-related injuries	41, 42			
	403-10: Work-related ill health	41, 42			

GRI CONTENT INDEX

GRI STANDARD	DISCLOSURE	Page Reference and Response	Alignment to SGX Core ESG Metrics
Governance: Resp	onsible Business		
GRI 205 Anti- Corruption (2016)	205-1: Operations assessed for risks related to corruption	43, 44	
	205-2: Communication and training about anti- corruption policies and procedures	40, 43, 44	Ethical Behaviour
	205-3: Confirmed incidents of corruption and actions taken	43, 44	
GRI 201 Economic	201-1: Direct economic value generated and distributed	43, 44	
Performance (2016)	201-2: Financial implications and other risks and opportunities due to climate change	25 - 30, 43, 44	
GRI 415 Public Policy (2016)	415-1: Political contributions	43, 44	

Topics in the applicable GRI Sector Standard determined as not material:

TOPIC	EXPLANATION

GRI 11: Oil and Gas Sector 2021	
Topic 11.4 Biodiversity	Although our vessels operate in oil fields, these are leased by our clients. Our own operations do not involve any development of oil and gas assets. This topic is not deemed to be material.
Topic 11.6 Water and effluent	Our operations do not involve extration and processing of oil or gas. The amount of water which we use during our operations is not significant. We dispose waste water in accordance with local regulations. This topic is not deemed to be material.
Topic 11.7 Closure and rehabilitation	We do not own or operate any oil and gas facilities/fields. This topic is not deemed to be material to us.
Topic 11.12 Forced labour and modern slavery	Our annual audit of manning agencies ensures that the agencies do not practice unethical labour practices. As part of our HR policies and Human Rights Statement, our Group does not tolerate unethical labour practices such as forced labour and slavery. This topic is not deemed to be material.
Topic 11.13 Freedom of association and collective bargaining	The vessels we operate are mainly ASEAN flag vessels where unions are legal and as a Group, we do not prevent our employees from joining trade unions nor engaging in collective bargaining. This topic is not deemed to be material.
Topic 11.14 Economic impact	Although economic performance and our contribution to local employment, procurement and communities are important, as a small medium enterprise, our economic impact and contribution to local activities is not material. The importance of employment, procurement and communities to our Group are covered in other material topics.
Topic 11.16 Land and resource rights	Our operations do not involve owning or operating oil and gas fields. Land and resource rights are not pertinent.
Topic 11.17 Rights of indigenous peoples	Our areas of operations are not home to any communities or people who would be classified as indigenous.
Topic 11.18 Conflict and security	Security personnel are only provided by our charterers for deloyment on our vessels where required in higher war risk areas. These security personnel are not appointed by us and do not interact with local communities when on our vessels.
Topic 11.19 Anti-competitive behaviour	The Group is in the process of putting in place procedures to formalise our policy on anti- competitive behaviour and as such, has not disclosed this factor as a material factor in this financial year.
Topic 11.21 Payments to governments	Our operations do not involve complex financial transactions and only involve typical payments to governments in the form of tax and lease payments. As such, this factor is not material.
Topic 11.22 Public policy	As a Singapore based public limited company, our Group is governed by strict rules relating to public disclosure and policy. Further, our Anti-Bribery and Corruption Policy prevents contributions to political parties or persons. Consequently, this is not deemed a material topic.

CH Offshore Ltd. ("CHO" or the "Company") and its subsidiaries (collectively, the "Group") recognise the importance of, and is committed to, maintaining high standards of corporate governance to ensure greater transparency and maximise long-term shareholder value.

As the Company's shares are listed on the Main Board of the Singapore Exchange Securities Trading Limited ("SGX-ST"), the Company seeks to comply with the listing rules of the SGX-ST as prescribed in the Listing Manual of the SGX-ST ("Listing Rules") and is guided in its corporate governance practices by the revised Code of Corporate Governance issued in 2018 ("Code").

The Board of Directors ("Board") is pleased to outline the main corporate governance framework and practices of the Company in this report, with specific reference made to each of the principles and provisions as set out in the Code. This report describes the Company's corporate governance practices that were in place throughout the financial year ended 31 December 2024 ("FY2024"). Where there were variations in the Company's corporate governance practices from the provisions as set out in the Code ("Provisions"), explanations as to how the Company's practices were consistent with the intent of the Principle in question is provided in the relevant paragraph of this report. The Company reviews its practices on ongoing basis, as and when required.

The Company has been actively demonstrating its commitment to good corporate governance by sponsoring a range of corporate governance events. These sponsorships demonstrate the Company's recognition of the importance of ongoing education and dialogue in corporate governance space.

(A) BOARD MATTERS

The Board's Conduct of Affairs

PRINCIPLE 1:

The Company is headed by an effective Board which is collectively responsible and works with Management for the long-term success of the Company.

The Board oversees the business affairs of the Group. It provides leadership and guidance to Management, sets strategic objectives, ensures that the necessary financial and human resources are in place, and reviews management performance, with a view to achieving long-term success for the Group. The Board also ensures the adequacy of the Group's control and risk framework and standards and ensures that obligations to its shareholders and other key stakeholders are understood and met. The long-term vision and strategy for the Group is formulated and discussed at Board level, and its implementation, including articulation to shareholders and employees, is delegated to the Management led by the Executive Director. Management works with, and is accountable to, the Board.

Provision 1.1 of the Code

All Directors objectively discharge their duties and responsibilities as fiduciaries and take decisions in the best interests of the Group at all times. A Director who is interested in a transaction or proposed transaction will declare his/her interest and abstain from deliberations unless the Board is of the opinion that his/her presence and participation is necessary to enhance the efficacy of such discussions. Directors are required to abstain from voting in relation to conflict-related matters.

The Board has put in place a Code of Conduct Policy & Procedures to assist and guide the Directors and employees in acting honestly, ethically and respectfully and in identifying, disclosing and managing financial and non-financial conflicts of interest situations, both potential and actual. The Code of Conduct Policy & Procedures further serve to emphasise the Group's commitment to ethics and compliance with the law, including but not limited to fair competition and modern slavery, for the protection of the Group's interest and the promotion of transparency for the benefit of shareholders. The Code of Conduct Policy & Procedures is available to the public via the Company's corporate website. In February 2025, CHO updated its Code of Conduct Policy & Procedures to enhance the Group's commitment to ethical business practices and robust corporate governance. The revisions aim to clarify compliance expectations, strengthen the guidelines on managing both financial and non-financial conflicts of interest, mandate stricter record-keeping and new appendices to better support compliance and governance. To ensure transparency and compliance with Section 156 of the Companies Act 1967, all Directors are required to disclose all directorships (for both active and dormant companies), significant officer roles and memberships as soon as is practicable if there are changes and at a minimum, at each board meeting.

The Board has also adopted an Anti-Bribery & Corruption Policy detailing the Group's policy and procedures with respect to the conduct of the Group's business and operations in an ethical, honest, fair and professional manner. The Anti-Bribery & Corruption Policy applies to all Directors, officers, employees and contract workers (including crew) and, where necessary and appropriate, outside parties acting on behalf of the Group, including but not limited to consultants, representatives, agents and intermediaries engaged by the Group. A Gift and Hospitality Policy has been put in place to set out the Group's specific thresholds in relation to appropriate and acceptable gifts and hospitality to offer to or receive from clients, vendors and other relevant third parties.

Provision 1.2 of the Code

The Company recognises the importance of appropriate training for its Directors. Newly-appointed Directors will be given briefings and an orientation on the business activities of the Group and its strategic directions, their duties and responsibilities as Directors, as well as a board meeting calendar for the year. They are furnished with information outlining their duties and obligations. From time to time, the Directors are provided with updates on any changes in relevant laws and regulations, Code, financial reporting standards and industry related matters.

In addition, the Directors are also encouraged to attend relevant training programmes, seminars and workshops to enhance their skills and knowledge. Where appropriate, the Directors' training expenses will be borne by the Company. At the Audit & Risk Management Committee ("ARMC") meetings, the external auditor would update the ARMC and the Board on new or revised accounting standards which are applicable to the Company or the Group.

If a newly appointed Director does not have any prior experience as a director of a listed company, the Company will arrange for such first-time Director to attend the Mandatory Training in accordance with Rule 210(5)(a) of the Listing Manual, at the expense of the Company, conducted by the Singapore Institute of Directors in order for the first-time Director to familiarise himself/herself with the roles and responsibilities of a director of public listed company in Singapore.

Mr Lee Gee Aik, who was appointed as an Independent Director on 1 February 2024, has prior experience as a director of companies listed on SGX-ST.

All Directors have completed a training course on sustainability as prescribed by the SGX-ST.

Newly appointed Directors would receive an electronic induction pack containing information and documents relating to the Group's latest management accounts and analysis, annual report, governance policies and practices. They would be briefed by the Management separately on the Group's business activities, financial performance and key risk areas.

The Nominating Committee ("NC") reviews and makes recommendations on the training and professional development program to the Board. The Board was apprised of the training programmes attended by each Director in FY2024.

Provision 1.3 of the Code

The Group has in place an internal guide regarding matters that require the Board's oversight including but not limited to the following:

- (1) providing entrepreneurial leadership, setting strategic directions and long-term goals of the Group, and ensuring that the necessary financial and human resources are in place for the Group to meet its objectives;
- (2) determining the Group's risk appetite and risk tolerance and establishing a framework of prudent and effective controls that enables risk to be assessed and managed, including safeguarding of shareholders' interests and the Group's interests;
- (3) reviewing and evaluating Management performance towards achieving organisational goals;
- (4) identifying key stakeholder groups and recognising that their perceptions affect the Group's reputation;
- (5) setting the Group's values and standards (including ethical standards), and ensuring that obligations to shareholders and other stakeholders are understood and met:
- (6) considering sustainability issues, e.g. economic, environmental, social and governance aspects, as part of its strategy formulation:
- (7) reviewing and approving corporate governance practice and ensuring the Group's compliance with laws, regulations, policies, directives, guidelines and internal code of conduct; and
- (8) reviewing and approving major investments, divestments and funding proposals, annual budgets and financial plans, halfyear and full-year results announcements, annual audited financial statements and declaration of dividends.

Each Director exercises his/her objective judgement to act in good faith and in the best interest of the Company to enhance the long-term value of the Group for its shareholders.

The Company has established financial authorisation and approval limits for borrowings, investments, acquisitions, disposals, capital and operating expenditures. There is a formal delegation of authority matrix that sets out financial approval limits for the Board and Management regarding operational expenditure, capital expenditure, investments, financial costs and cheque and banking signatory arrangements.

Provision 1.4 of the Code

The Board is supported by the Board Committees which were established to assist the Board in discharging its responsibilities of overseeing the Group's affairs and enhancing corporate governance. These Board Committees are the ARMC, the Remuneration Committee ("RC") and the NC. The Board delegates specific responsibilities to these Board Committees which operate within specified terms of reference setting out the scope of their duties and responsibilities and procedures governing the manner in which each Board Committee is to operate and how decisions are to be taken. The Board accepts that while these Board Committees have the authority to examine particular issues and will report back to the Board with their decisions and/or recommendations for the Board's endorsements, the ultimate responsibility on all matters lies with the Board.

Provision 1.5 of the Code

Board meetings are typically scheduled to coincide with half-yearly financial results reporting in order to facilitate review of unaudited half year and full year financial results of the Group. In addition, board meetings are also held after the close of each of the first and third quarters to provide updates to the Directors on the interim financial positions and performance of the Group. To facilitate Directors' attendance at meetings, the dates of Board and Board Committee meetings as well as Annual General Meeting ("AGM") are scheduled in advance, typically before the start of the financial year. Ad-hoc Board and Board Committee meetings are arranged as and when circumstances require.

Matters before the Board are diligently deliberated by the Board to ensure that the interests of the Company are protected.

Meetings via telephone or videoconference are permitted under the Company's Constitution. In between Board meetings, important matters are discussed in person or via telephone or other electronic means and are tabled for Board decision via circulating resolutions in writing. Supporting memorandum or papers are circulated to the Directors where relevant. Directors with multiple Board representations would ensure that sufficient time and attention are given to the affairs of the Company.

Attendance at Board and Board Committee Meetings during FY2024 are set out as follows⁽¹⁾:

	BOARD		ARMC		RC		NC	
DIRECTORS	No. of Meetings Held	No. of Meetings Attended						
Mr Lee Gee Aik (2)	4	4	4	4(4)	1	1*	-	-
Dr Benety Chang	5	5	5	5*	1	1*	1	1
Ms Jeanette Chang	5	5	5	5(4)	1	1	1	1*
Mr Tan Kiang Kherng	5	5	5	5*	1	1*	1	1*
Mr Tham Chee Soon	5	5	5	5	1	1*	1	1*
Mr Ahmad Nizam Bin Abbas	5	4	5	5*	1	1*	1	1*
Mr Thia Peng Heok George	5	4	5	5	1	1	1	1
Mr Tan Kian Huay (3)	2	2	2	2	1	1	1	1
Mr Tan Pong Tyea (3)	2	1	2	1*	1	0	1	1*

Notes:

- (1) Refers to meetings held/attended while each Director was in office.
- (2) Mr Lee Gee Aik was appointed as Independent Director on 1 Feb 2024. Mr Lee Gee Aik, Mr Tham Chee Soon and Mr Ahmad Nizam Bin Abbas were appointed as members of ARMC, NC & RC on 1 March 2024. They attended meetings of board committees held prior to their respective appointments as invitees.
- (3) Mr Tan Kian Huay and Mr Tan Pong Tyea retired as Directors immediately after the conclusion of AGM held on 22 Apr 2024 ("AGM 2024").
- (4) Attended as a mix of invitees and members.
- * Attended as a mix of

Provision 1.6 of the Code

Directors are, from time to time, furnished with detailed information concerning the Group to enable them to be fully cognizant of the decisions and actions of the Group's executive management. All Directors have unrestricted access to the Group's records and information to enable them to keep abreast of the Group's financial position. Detailed Board and Board Committee papers are prepared for each Board and Board Committee meeting and are circulated before each meeting. Board papers are, in general, distributed to the Directors at least five days before the Board and Board Committee meetings so that the Directors have sufficient time to review them to formulate any questions they may have to allow the meetings to be more focused and efficient. As and when required, the Board would be briefed on prospective corporate actions and potential developments at an early stage before formal board approval is sought.

The Board and Board Committee papers include sufficient information from Management on financial, business and corporate issues to enable the Directors to be properly briefed on issues to be considered at Board and Board Committee meetings. Directors are at liberty to request from Management additional information as needed to make informed decisions.

If a Director was unable to attend a Board or Board Committee meeting, he/she would still receive all the papers and materials for discussions at that meeting. The relevant Director would review them and advise the Chairman or Board Committee Chairman of his/her views and comments (if any) on the matters to be discussed so that they may be conveyed to other members at the meeting.

From time to time, when necessary or required, Directors may engage beyond scheduled board meetings to deepen their understanding of the Group's operations and affairs. Such engagements, whether held individually or collectively, may involve discussions with other Board members, the Chief Executive Officer ("CEO"), and/or the Financial Controller ("FC").

Provision 1.7 of the Code

All Directors have separate and independent access to all levels of senior executives in the Group and the Company Secretary (whose duties and responsibilities are clearly defined) and are encouraged to speak to other employees to seek additional information if they so require.

The Company Secretary attends all Board meetings. The Secretary of Board Committees assists in ensuring coordination and liaison between the Board, Board Committees and Management. The Company Secretary, together with Management, also ensures that the Company complies with all applicable statutory and regulatory rules. The appointment and the removal of the Company Secretary rest with the Board as a whole.

Each Director has the right to seek independent legal and other professional advice, at the Company's expense, concerning any aspect of the Group's operations or undertakings in order to fulfil their duties and responsibilities as Directors.

Board Composition and Guidance

PRINCIPLE 2:

The Board has an appropriate level of independence and diversity of thought and background in its composition to enable it to make decisions in the best interests of the Company.

As at the date of this report, the Board comprises of: three Independent Directors, three Non-Executive Non-Independent Directors and one Executive Director. The Directors of the Company as at the date of this report are as follows:

Mr Lee Gee Aik Chairman, Independent Director
Dr Benety Chang CEO & Executive Director

Ms Jeanette Chang
Mr Tan Kiang Kherng
Mr Thia Peng Heok George
Non-Executive Non-Independent Director
Non-Executive Non-Independent Director

Mr Tham Chee Soon Independent Director
Mr Ahmad Nizam Bin Abbas Independent Director

Provisions 2.1, 2.2 & 2.3 of the Code

A Director who is independent in conduct, character and judgement and has no relationship with the Company, its related corporations, its substantial shareholders or its officers that could interfere, or be reasonably perceived to interfere, with the exercise of the Director's independent judgement in the best interests of the Group, is considered to be independent.

As announced by SGX RegCo in January 2023, the tenure of independent directors serving on the boards of issuers listed on the SGX-ST is capped at nine years.

As of the date of this report, none of the Independent Directors have served on the Board for more than nine years. The tenure of each Independent Director is monitored so that the process for Board renewal is commenced ahead of any Independent Director reaching the nine-year mark to facilitate a smooth transition and to ensure that the Board continues to have an appropriate balance of independence.

Following the nine year cap imposed on the tenure of independent directors, the following board renewal process took place in FY2024.

- (i) Retirement of Mr Tan Kian Huay as an Independent Director at the conclusion of the AGM 2024, having served on the Board for more than nine years;
- (ii) Retirement of Mr Tan Pong Tyea as a Non-Executive Non-Independent Director at the conclusion of the AGM 2024, having served on the Board for more than fourteen years;
- (iii) Re-designation of Mr Thia Peng Heok George from Independent Director to Non-Executive Non-Independent Director at the conclusion of the AGM 2024; and
- (iv) Change of Board Chair and Board Committees Chairs at the conclusion of the AGM 2024 following the re-designation of Mr Thia Peng Heok George and the retirement of Mr Tan Kian Huay as outlined above.

The NC reviews the independence of each Director on an annual basis, and as and when circumstances require, by taking into account, inter alia, the criteria provided in the Listing Rules and the Code, the existence of any relationships between such Director and the Group, its related corporations, its substantial shareholders and officers and if applicable, whether such relationships can interfere, or be reasonably perceived to interfere, with the exercise of such Director's independent judgment. The NC has determined that all the Independent Directors are independent and have no relationship (whether familial, business, financial, employment or otherwise) with the Company, its related corporations, substantial shareholders or officers, which could interfere or be perceived to interfere with the Director's independent judgement.

The current composition of the Board complies with the recommendation of the Code that Independent Directors make up at least one third of the Board as the Board Chairman is an Independent Director.

None of the Directors are related to one another except for Dr Benety Chang and Ms Jeanette Chang. Ms Jeanette Chang is the daughter of Dr Benety Chang. The background of each Director is set out in the "Board of Directors" section of this Annual Report.

Provision 2.4 of the Code

The NC reviews the size and composition of the Board and its Board Committees annually. The NC and Board are of the view that the size and level of independence of the Board is appropriate and that the Board comprises of Directors who as a group have an appropriate balance and mix (as well as breadth and depth) of skills, knowledge, experience and diversity of thought, so as to foster constructive and robust debate and avoid groupthink. To ensure a smooth transition following (i) the retirements of Mr Tan Kian Huay and Mr Tan Pong Tyea; and (ii) the re-designation of Mr Thia Peng Heok George's role to Non-Executive Non-Independent Director, both taking place after the conclusion of the AGM 2024, the NC and Board made a strategic decision to increase the Board strength to nine members on a temporary basis. While acknowledging the contributions of all nine directors during this interim period, the NC is confident that the Board's return to seven members after the AGM 2024 continues to uphold a well-balanced, appropriately sized, and effective governance framework that aligns with the evolving needs of the Group.

The Board put in place a Board Diversity Policy in August 2022. In addition to gender diversity, the NC and the Board believe that there are multiple dimensions to diversity which should also be considered and therefore the standard selection criteria based on an effective blend of competencies, skills, extensive experience and knowledge to strengthen the Board should remain a priority.

The Board Diversity Policy provides that the NC shall endeavour to ensure that female candidates are included for consideration when identifying candidates to be appointed as new directors, with the aim of having at least one female Director on the Board. If it were the case that no Director on the Board is female, then within the course of a year, the NC will strive to appoint another female director to the Board while also considering other aspects of diversity. Currently one out of seven directors on the Board is female, in recognition of the importance and value of gender diversity.

One board member is from a racial minority group. The Board Diversity Policy does not set any specific target for ethnic diversity in the boardroom but the NC will work towards fostering and maintaining ethnic diversity, if possible.

Although no specific targets have been set for boardroom age diversity, the Board currently comprises of Directors spanning a wide age gap with ages ranging from late 40s to more than 70 years old. This wide age gap amongst the Directors brings a rich diversity of perspectives and experiences, contributing to the depth and breadth of the Board's expertise and decision-making.

Each Director has been appointed based on the strength of his/her calibre, experience, grasp of corporate strategy and potential to contribute to the Group and its businesses. The Board encompasses a broad spectrum of expertise and knowledge, spanning crucial domains like the marine and offshore industry, accounting and finance, business and management, human resources, legal affairs, risk management, and strategic planning. This diversity extends to experience in auditing and liquidation, mergers and acquisitions and various other industry-specific insights. Such a comprehensive blend of skills and perspectives is fundamental for the effectiveness of both the Board and its Committees, ensuring well-rounded governance, strategic and effective oversight.

The NC and the Board believe that geographical diversity is not necessarily a contributory factor for the Group's specific corporate structure and business model. Board members with international experience can also bring global insights and perspectives regardless of their geographical origin.

The NC believes that there is an appropriate balance of industry knowledge, skills, background, experience, professional qualifications, age and gender on the Board, and is satisfied that the objectives of the Board Diversity Policy continue to be met. The Board is committed to building an open, inclusive and collaborative culture and recognises the importance of all aspects of diversity in supporting the achievement of its strategic objectives, growth and sustainable development.

The profile and key information regarding the Directors is set out in the "Board of Directors" section on pages 14 to 16 and "Directors' Statement" section on pages 68 to 70 of this Annual Report.

Provision 2.5 of the Code

The Independent Directors meet without the presence of Management from time to time and on a need basis, and any relevant feedback would be provided to the Board and/or Chairman, as appropriate. The Company also benefits from Management's ready access to its Directors for guidance and exchange of views both within and outside the formal environment of the Board and Board Committee meetings.

Chairman and Chief Executive Officer

PRINCIPLE 3:

There is a clear division of responsibilities between the leadership of the Board and Management, and no one individual has unfettered powers of decision-making.

Provision 3.1 of the Code

Different individuals assume the Chairman and the CEO functions in CHO. There is a clear separation of the roles and responsibilities between the Chairman and the CEO.

As at the date of this report, Mr Lee Gee Aik is the Chairman of the Board and is an Independent Director. Dr Benety Chang is the CEO of the Group. The Board Chairman and the CEO are not related to each other.

Provision 3.2 of the Code

The Chairman is responsible for leading and ensuring the effectiveness of the Board. This includes promoting a culture of openness and debate at the Board, ensuring that the members of the Board work together with integrity and competence, facilitating the effective contribution of all Directors and promoting high standards of corporate governance. The Chairman also ensures appropriate relations within the Board and between the Board and Management, engaging Management in constructive debate on strategy, business operations, enterprise risk and other plans. The Chairman also ensures effective communication with shareholders and other stakeholders.

The CEO is responsible for the leadership and overall management of the affairs of the Group. The CEO also sets strategic objectives and implements strategies to achieve long-term sustainable growth of the Group and value creation.

Provision 3.3 of the Code

Given that Mr Lee Gee Aik is an Independent Director, the position of Lead Independent Director is not required in line with the Code. As Independent Board Chairman, Mr Lee Gee Aik continues to hold a private session with the other Independent Directors and remains as the principal liaison to address shareholders' concerns, if any.

Board Membership

PRINCIPLE 4:

The Board has a formal and transparent process for the appointment and re-appointment of Directors, taking into account the need for progressive renewal of the Board.

Provision 4.1 of the Code

The NC has put in place a formal and transparent process for all appointments to the Board. It has adopted written terms of reference defining its membership, administration and duties.

The NC's primary functions are to evaluate and review nominations for appointment and re-appointment to the Board and the various committees, to assess the effectiveness of the Board, to nominate any Directors for re-election at the AGM, having regards to the Director's contribution and performance (such as attendance, preparedness, participation and candor), to determine whether or not the Director is independent, to review the Board succession plan for Directors and to review the training and professional development programs for the Board.

During the year, the NC held one scheduled meeting with full attendance.

Provision 4.2 of the Code

As at the date of this report, the NC is chaired by Mr Lee Gee Aik with Dr Benety Chang and Mr Ahmad Nizam Bin Abbas as members. The majority of the NC members, including the Chairman, are Independent Directors. The NC maintains its view that the appointment of a Lead Independent Director would not be necessary given that the Board Chairman is independent.

Provisions 4.3, 4.4 & 4.5 of the Code

In the event that the appointment of a new Director is required, the NC will tap on the resources of the Directors' contacts and/or engage external consultants to source for potential candidates. The NC will seek to identify the competencies and attributes that may be required for the Board to fulfil its responsibilities and may engage recruitment consultants or other independent experts to undertake research on or assess potential candidates for new positions on the Board. The NC then meets with the shortlisted potential candidates with the appropriate profile to assess suitability and to ensure that the candidates are aware of the expectation and the level of commitment required, before nominating the most suitable candidate to the Board for appointment as Director.

The NC also conducts an annual review of the independence of a Director having regard to the circumstances set forth in Provision 2.1 of the Code and Rule 210(5)(d) of the Listing Rule of SGX-ST. The NC has reviewed the independence of the Directors and affirmed that Mr Lee Gee Aik, Mr Tham Chee Soon and Mr Ahmad Nizam Bin Abbas are independent and free from any relationship outlined in the Code. Each of the Independent Directors has also confirmed his independence.

The NC also determines annually whether a Director with multiple board representations and other principal commitments is able to and has adequately discharged his/her duties as a Director of the Company. The NC is of the view that, setting a maximum number of listed company board representations a Director should have is not meaningful, as the contribution of each Director would depend on their individual circumstances, including whether they have a full-time vocation or other responsibilities. The Board shares this view. Notwithstanding the number of listed company board representations and other principal commitments which the Directors held, the NC was of the view that the Directors have been able to devote sufficient time and attention to the affairs of the Company and they are able to fulfill their duties as Directors of the Company. There is no Alternate Director on the Board

At each AGM of the Company, not less than one third of the Directors for the time being (being those who have been longest in office since their last re-election) are required to retire from office by rotation. A retiring Director is eligible for re-election by the shareholders of the Company at the AGM. Also, all newly appointed Directors during the year will hold office only until the next AGM and will be eligible for re-election. The NC, with each NC member abstaining in respect of his own re-election, has recommended to the Board the nomination of Directors retiring under Article 119 of the Company's Constitution, namely Mr Thia Peng Heok George, Mr Tan Kiang Kherng and Mr Ahmad Nizam Bin Abbas, for re-election at the forthcoming AGM of the Company.

The details of Mr Thia Peng Heok George, Mr Tan Kiang Kherng and Mr Ahmad Nizam Bin Abbas who will be seeking for re-election at the forthcoming AGM are set out on pages 134 to 142 of this Annual Report.

NAME OF DIRECTOR		DATE OF LAST RE-ELECTION	PRESENT DIRECTORSHIPS IN OTHER LISTED COMPANIES AND OTHER PRINCIPAL COMMITMENTS	PAST DIRECTORSHIPS IN OTHER LISTED COMPANIES HELD OVER THE PRECEDING 3 YEARS
MR LEE GEE AIK	1 Feb 2024	22 Apr 2024	Present Directorship in Other Listed Companies: Non-Independent Non-Executive Director, Astaka Holdings Limited Independent Director, SHS Holdings Limited Independent Director, Uni-Asia Group Limited	Anchun International Holdings Limited
			Other Present Principal Commitments: Chief Financial Officer, AlphaRock Family Office Pte. Ltd. Director, AlphaRock Singnet VCC	
DR BENETY CHANG	27 Aug 2018	22 Apr 2024	Present Directorship in Other Listed Companies: • Executive Director, Baker Technology Limited Other Present Principal Commitments:	• Nil
MS JEANETTE CHANG	27 Aug 2018	22 Apr 2024	 Nil Present Directorship in Other Listed Companies: Executive Director, Baker Technology Limited Other Present Principal Commitments: Chief Executive Officer, Baker Technology Limited 	• Nil
MR TAN KIANG KHERNG	27 Aug 2018	21 Apr 2023	Present Directorship in Other Listed Companies: Nil Other Present Principal Commitments: Chief Financial Officer, Baker Technology Limited	• Nil

NAME OF DIRECTOR	DATE OF FIRST APPOINTMENT	RE-ELECTION	PRESENT DIRECTORSHIPS IN OTHER LISTED COMPANIES AND OTHER PRINCIPAL COMMITMENTS	PAST DIRECTORSHIPS IN OTHER LISTED COMPANIES HELD OVER THE PRECEDING 3 YEARS
MR THAM CHEE SOON	13 Jul 2023	22 Apr 2024	Present Directorship in Other Listed Companies: Independent Director, VinFast Auto Ltd. Executive Director, RF Acquisition Corp	Ecowise Holdings LimitedHwa Hong Corporation Limited
			 Other Present Principal Commitments: Founder, iCFO Advisors Pte. Ltd. Board Member, Audit & Governance Committee Chairman, Bone Marrow Donor Programme Independent Director & Audit Committee Chairman, Tokio Marine Insurance Singapore Ltd. Chief Financial Officer, RF Acquisition Corp II Audit Committee Chairman, Singapore Island Country Club 	
MR AHMAD NIZAM BIN ABBAS	14 May 2021	22 Apr 2022	Present Directorship in Other Listed Companies: Nil	• Nil
			Other Present Principal Commitments: Managing Director, Crescent Law Chambers Member, Maintenance of Parents' Tribunal, Singapore Member, Institutional Discipline Advisory Committee, Singapore Member, Citizenship Committee of Inquiry, Singapore Member, Mandatory Aftercare Advisory Committee, Singapore Associate Faculty, School of Law, Singapore University of Social Sciences District Councillor, Central Singapore Community Development Council	
MR THIA PENG HEOK GEORGE	30 Mar 2015	21 Apr 2023	Present Directorship in Other Listed Companies: • Independent Director, Yoma Strategic Holdings Limited	• Nil
			Other Present Principal Commitments: • Member of Board of Trustees, National Cancer Centre of Singapore	

Board Performance

PRINCIPLE 5:

The Board undertakes a formal annual assessment of its effectiveness as a whole, and that of each of its board committees and individual Directors.

Provisions 5.1 & 5.2 of the Code

The Board noted the Code's recommendation that the NC be responsible for assessing the Board as a whole, and that of each of the Board Committees and individual Directors.

The NC assesses the Board's effectiveness as a whole by completing a Board Assessment Checklist. The Board Assessment Checklist takes into consideration factors such as the Board's structure, conduct of meetings, risk management and internal controls and the Board's relationship with Management. The NC also assesses the Board's performance based on a set of quantitative criteria and financial performance indicators as well as share price performance which allow for comparison with industry peers.

The NC assesses each Board Committee's effectiveness as a whole by completing Board Committee Assessments for each Board Committee.

The NC has no issue with Mr Lee Gee Aik carrying on with his dual role as Board Chairman and NC Chairman given that he is an independent director. The large and diverse Board also makes it difficult for the Board Chairman or any other Director to assert undue influence over the appointment of directors.

The NC also evaluates the performance of each Director. The criteria includes each Director's commitment of time for Board and Board Committee meetings, level of participation, contribution and deliberation of issues at formal meetings as well as informal settings, such as informal discussions and interactions beyond the confines of the formal board meetings through the sharing of views, advice and experience, knowledge and understanding of the Group's major risk factors as well as performance of tasks delegated to the Director, to form a holistic understanding of each Director's impact and effectiveness.

The NC is of the view that the primary objective of the assessment exercise is to create a platform to identify the Board's strengths and make recommendations for improvements to be tabled to the Board for discussion and comment with a view to strengthening the effectiveness of the Board. The Company does not engage an external facilitator in respect of the assessment of performance of the Board and Board Committees. The NC has full authority to engage external facilitators to assist in carrying out the evaluation process, if the need arises.

The NC has reviewed and is satisfied with the performance and effectiveness of the Board and the Board Committees and the contribution by individual Directors to the effectiveness of the Board for FY2024.

(B) REMUNERATION MATTERS

Procedures for Developing Remuneration Policies

PRINCIPLE 6:

The Board has a formal and transparent procedure for developing policies on Director and executive remuneration, and for fixing the remuneration packages of individual Directors and Key Management Personnel. No Director is involved in deciding his or her own remuneration.

Provision 6.1 of the Code

The RC has adopted written terms of reference defining its membership, administration and duties.

The primary functions of the RC are to review and recommend to the Board a framework of remuneration for the Directors, CEO and Key Management Personnel, including but not limited to Director's fees, salaries, allowances, bonuses, options and benefits in kind, to perform annual review of the remuneration of employees related to the Directors and substantial shareholders (if any) and to implement and administer the CH Offshore Employee Share Option Scheme.

No member of the RC is involved in deliberating in respect of any remuneration, compensation or any form of benefits to be granted to him/her.

The recommendations of the RC have been submitted for endorsement by the entire Board of Directors.

Provision 6.2 of the Code

As at the date of this report, the RC is chaired by Mr Ahmad Nizam Bin Abbas with Mr Tham Chee Soon and Ms Jeanette Chang as members. Mr Ahmad Nizam Bin Abbas and Mr Tham Chee Soon are Independent Directors.

During the year, the RC held one scheduled meeting with full attendance.

Provision 6.3 of the Code

The RC reviews the Company's obligations under the service agreements of the Executive Director and Key Management Personnel that would arise in the event of termination of these service agreements to ensure that such service agreements contain fair and reasonable termination clauses.

Provision 6.4 of the Code

In discharging its functions, the RC may, at the Company's expense, obtain such independent legal and other professional advice as it deems necessary. The Company has not engaged any remuneration consultants during the year under review.

Level and Mix of Remuneration

PRINCIPLE 7:

The level and structure of remuneration of the Board and Key Management Personnel are appropriate and proportionate to the sustained performance and value creation of the Company, taking into account the strategic objectives of the Company.

Provisions 7.1 and 7.3 of the Code

In setting remuneration packages, the Company takes into account pay and employment conditions within the same industry and in comparable companies, as well as the Group's relative performance and the performance of individual Executive Director and Key Management Personnel. Consideration is also given to whether the remuneration packages are competitive and sufficient to ensure that the Company is able to attract and retain the best available executive talent, without being excessively generous and/or encouraging behaviour contrary to the Group's risk profile. These remuneration guidelines and considerations are designed to motivate the Executive Director and Key Management Personnel to provide good stewardship of the Company and to successfully manage the Company over the long term.

To promote the long-term success of the Company, none of the Executive Director's and Key Management Personnel's remuneration is tied solely and specifically to the profitability of the Company or the Group.

The Executive Director does not receive Directors' fees. The remuneration for the Executive Director and Key Management Personnel comprises a base/fixed salary, allowance and a variable performance related bonus, which is designed to align the interests of the Executive Director and Key Management Personnel with those of shareholders and promote the long-term success of the Group.

The RC reviews the remuneration of Directors and Key Management Personnel on an annual basis to ensure that it is commensurate with their performance, giving due regard to the financial and commercial health and business needs of the Company.

The CH Offshore Employee Share Option Scheme (the "**Scheme**") was implemented on 27 May 2016 as an incentive plan for employees of the Group based on individual performance. The primary objectives of the Scheme include retention of key employees of the Group whose contributions are essential to the long-term growth and profitability of the Group, instilling loyalty and a stronger identification by participants with the long-term goals of the Company and attraction of potential employees with relevant skills to contribute to our Group creating value for the shareholders so as to align the interests of participants to the interests of the shareholders. Details of the Scheme are disclosed under the Directors' Statement set out in pages 68 to 70 of this Annual Report.

Provision 7.2 of the Code

The RC adopted a Directors' fee framework in which the Independent Directors and Non-Executive Non-Independent Director (save for Shareholders' Nominated Directors) will receive Directors' fees in accordance with their contributions, taking into account factors such as effort and time spent, roles and responsibilities and the need to pay competitive fees to attract, retain and motivate these Directors. The Directors' fees are reviewed every three years. The Directors' fees comprise a basic fee, an allowance for Board Chairman and additional fees for appointment as Chairman of the respective Board Committees as per the table below.

DIRECTORS' FEE FRAMEWORK FOR FY2024 AND FY2025:	FY2024	FY2025
		(Proposed)
Basic Fee for Board Members	\$\$42,000 per annum	S\$44,000 per annum
Allowance for Board Chairman	-	S\$12,000 per annum
Audit & Risk Management Committee Chairman	50% of Basic Fee	50% of Basic Fee
Remuneration / Nominating Committee Chairman	25% of Basic Fee	25% of Basic Fee

The Independent Directors are not compensated to the extent that their independence may be compromised.

Each Shareholders' Nominated Director does not receive fees in accordance with the above directors' fee framework. However the RC and the Board proposed a fixed monthly Director's Fee for each such Director to be paid quarterly in arrears for shareholders' approval at the forthcoming AGM.

The Company noted that the Code has recommended the incorporation of appropriate "claw-back mechanisms" to allow the Company to reclaim the variable incentive-based component of remuneration from Directors and Key Management Personnel. There are, at present, no provisions allowing the Company to reclaim incentive components of remuneration from the Executive Director and Key Management Personnel in exceptional circumstances of misstatement of financial results, or of misconduct resulting in financial loss to the Company. The Company should be able to avail itself to remedies against the Executive Director and Key Management Personnel in the event of such breach of fiduciary duties.

Disclosure on Remuneration

PRINCIPLE 8:

The Company is transparent on its remuneration policies, level and mix of remuneration, the procedure for setting remuneration, and the relationships between remuneration, performance and value creation.

Provisions 8.1(a) and 8.3 of the Code

Directors' remuneration for FY2024 is disclosed below:

Remuneration paid or accrued to Directors for FY2024

NAME OF DIRECTORS	FIXED COMPONENT (S\$ ¹)	BONUS COMPONENT (\$\$ ²)	DIRECTORS' FEES (S\$)	TOTAL COMPENSATION (\$\$)
MR LEE GEE AIK	-	-	45,701	45,701
DR BENETY CHANG (3)	274,020	20,000	-	294,020
MS JEANETTE CHANG (3)	-	-	48,000	48,000
MR TAN KIANG KHERNG	-	-	48,000	48,000
MR THAM CHEE SOON	-	-	56,516	56,516
MR AHMAD NIZAM BIN ABBAS	-	-	49,258	49,258
MR THIA PENG HEOK GEORGE	-	-	51,726	51,726
MR TAN KIAN HUAY (4)	-	-	16,209	16,209
MR TAN PONG TYEA (4)	-	-	14,820	14,820

Notes

- (1) Fixed component refers to fixed/base salary earned, employer CPF and transport allowance.
- (2) Bonus component refers to Annual Wage Supplement and variable performance related bonus.
- (3) Ms Jeanette Chang, a Non-Executive Non-Independent Director, is the daughter of Dr Benety Chang, who is the CEO & Executive Director of the Company.
- (4) Mr Tan Kian Huay and Mr Tan Pong Tyea retired at the conclusion of the AGM 2024.

Provisions 8.1(b) and 8.3 of the Code

Key Management Personnel remuneration, as disclosed below, is shown in bands of \$\$250,000.

Remuneration paid or accrued to Key Management Personnel for FY2024

NAME OF KEY MANAGEMENT PERSONNEL	FIXED COMPONENT (%¹)	BONUS COMPONENT (%²)	BENEFIT (%)	TOTAL COMPENSATION (%)
S\$250,000 and up to S\$500,000 MR LIM TZE KERN KENNY	93	7	-	100
Below \$\$250,000 MR LEE MUN KEAT	93	7	-	100

Notes:

- (1) Fixed component refers to fixed/base salary earned, employer CPF and transport allowance.
- (2) Bonus component refers to Annual Wage Supplement and variable performance related bonus.

As at the date of this Corporate Governance Report, there were two Key Management Personnel in the Group. The aggregate remuneration paid to the two Key Management Personnel for FY2024 was \$\$470,116.

There were no termination, retirement and post-employment benefits granted to any Director, the CEO, Executive Director and Key Management Personnel for FY2024.

The Board, on the recommendation of the RC, has considered Provision 8.1 of the Code in the context of the Group and after careful consideration, believes that the disclosures provided above are adequate in helping shareholders and stakeholders to understand how remuneration of Key Management Personnel are determined, and the distinct correlations between remuneration,

performance, and value creation for Key Management Personnel who are not Directors. The Company believes that it may not be in the Group's best interest to disclose the remuneration of the Key Management Personnel to the level as recommended by the Code, given highly competitive hiring landscape conditions and the need to retain the Group's essential talent pool.

Provision 8.2 of the Code

Save as disclosed in the above remuneration table for Directors, there is no employee in the Group who is an immediate family member of any of the Directors or the CEO and whose remuneration exceeded \$\$100,000 during FY2024. "Immediate family member" means spouse, child, adopted child, step-child, brother, sister and parent.

Ms Jeanette Chang, a Non-Executive Non-Independent Director, who is also the daughter of Dr Benety Chang (the CEO and Executive Director of the Company) received remuneration in the form of Director Fees. The amount of fees received by Ms Jeanette Chang is less than the prescribed amount of \$\$100,000 and is subject to shareholders' approval at the forthcoming AGM.

(C) ACCOUNTABILITY AND AUDIT RISK MANAGEMENT AND INTERNAL CONTROLS

PRINCIPLE 9:

The Board is responsible for the governance of risk and ensures that Management maintains a sound system of risk management and internal controls, to safeguard the interests of the Company and its shareholders.

Provision 9.1 of the Code

Risk management is an integral part of the Group's business strategy. In order to safeguard and create value for stakeholders, the Group proactively manages risks and embeds the risk management process into the Group's planning and decision-making process. The Board has overall responsibility for the governance of the Group's risk management and internal controls. The Risk Management Committee ("RMC") has been set up to assist the Board in performing reviews and updates of the risk register to identify new risks and re-rank the severity and the applicability of the existent risks. The RMC comprises of CEO/Executive Director, FC, Executive Officer(s) and all departmental heads.

The Board determines the Group's levels of risk tolerance and risk policies and oversees Management in the design, implementation and monitoring of the risk management and internal controls systems. The Board considers the nature and extent of the significant risks which the Group may take in achieving its strategic objectives and value creation and reviews and guides Management in the formulation of risk policies and processes to effectively and proactively identify, evaluate and manage significant risks to safeguard shareholders' interests and the Group's assets.

In response to the evolving business environment, and therefore changing risks and opportunities, the Board proactively refreshes and strengthens the Group's risk management culture as and when required. This enhancement was achieved by adopting the Enterprise Risk Management Framework & Policy ("ERMFP"), which is based on the Committee of Sponsoring Organizations of the Treadway Commission ("COSO") framework. The COSO framework, widely utilised by publicly traded companies around the world, is a system designed to establish robust internal controls. These controls are integrated into business processes to ensure resilient and adaptive risk management strategy in line with the dynamic nature of the Group's business landscape.

The ERMFP set outs the policies and processes relating to enterprise risk management throughout the Group, for the identification, assessment, monitoring and reporting of significant risks (including but not limited to sustainability risks and sanctions-related risks). The Company maintains a risk register which identifies the material risks facing the Group and implements internal controls to manage or mitigate those risks. The RMC presents the risk register (with revisions, if any) to the ARMC and Board for review and discussion on a half yearly basis. The half yearly review process ensures that the ERMFP matrix remains dynamic and responsive to both internal and external risk factors, thus maintaining its relevance and providing a comprehensive view of the Group's total risk landscape. Through these ongoing efforts, the Group effectively develops and implements targeted mitigation strategies that safeguard shareholder interests and protect the Group's assets.

The internal audits are conducted to assess the adequacy and effectiveness of the Group's system of internal controls in addressing financial, operational, information technology and compliance risks. The work of the internal auditor and the report of the external auditors have enabled the identification of key risks which are reported to the ARMC to facilitate the Board's oversight of the effectiveness of risk management and the adequacy of mitigating measures taken by Management to address the underlying risks. In addition, material control weaknesses over financial reporting, if any, are highlighted by the external auditor in the course of the statutory audit.

All audit findings and recommendations made by the internal and external auditors are reported to the ARMC and significant findings are discussed at the ARMC meetings. Management follows up on all recommendations to ensure timely remediation of audit issues and reports the status to the ARMC.

While the offshore oil and gas industry may periodically encounter sanction-related challenges, the Group has proactively adjusted its operations and strategic planning to address these considerations. It has robust due diligence processes to ensure all business activities are fully comply with international trade laws and regulations. By carefully selecting its customer base and focusing on clients from politically stable countries, the Group minimises exposure to potential sanctions. Additionally, it maintains a diversified supply chain that is independent of suppliers or subcontractors from countries at risk of sanctions, further reducing any associated risks.

Provision 9.2(a) and 9.2(b) of the Code

The Board has received written assurance from the CEO and the FC as well as the relevant Key Management Personnel that:

- (a) The financial records of the Group have been properly maintained and the financial statements for FY2024 give a true and fair view of the Group's operations and finances; and
- (b) The risk management systems (including sustainability risks and any sanctions-related risks) and internal controls (including material financial, operational, compliance and information technology controls) are adequate and effective.

The Board also confirmed that there has been no material change in its risk of being subject to any sanctions-related law or regulation.

Based on the risk management and internal controls established and maintained by the Group, work performed by the internal and external auditors and reviews performed by Management and the Board Committees and the written assurance received from the CEO and the FC as well as the relevant Key Management Personnel, the Board, with the concurrence of the ARMC, is of the opinion that the Group's risk management systems (including sustainability risks and sanctions-related risks) and internal controls, which the Group considers relevant and material to its business and operations, are adequate and effective to address financial, operational, compliance and information technology controls.

The Board noted that the system of risk management and internal controls established by the Group provides reasonable, but not absolute, assurance that the Group will not be adversely affected by any event that can be reasonably foreseen as it strives to achieve its business objectives. In this regard, the Board also notes that no system of risk management and internal controls can provide absolute assurance against the occurrence of material errors, poor judgement in decision making, human error, losses, fraud or other irregularities.

The Board is updated quarterly on the Group's financial position and performance with explanations for significant variances in financial performance. The Board is also provided with quarterly updates on key business and operational activities, including sustainability and workplace safety and health related matters.

As part of the risk management process, general IT controls and cyber security measures are also reviewed to ensure that IT risks and cybersecurity threats are identified and mitigated. Various risk mitigation measures have been implemented to ensure the strength of the Group's cybersecurity posture. These measures, amongst others, include conducting vulnerability assessments, managing privileged access, and cybersecurity awareness trainings for all employee.

In addition, as part of the Group's business continuity plan, IT disaster recovery planning and tests are conducted to ensure that critical IT systems remain functional during a crisis.

The Group is committed to ensuring proper internal controls and systems are in place to manage its tax risks, by aligning its tax strategy with corporate governance principles, particularly in response to the risk-based approach adopted by the Inland Revenue Authority of Singapore. A Tax Governance Policy was adopted in July 2023 to strengthen the Group's tax governance and risk management frameworks, in line with global trends and the growing emphasis on ESG reporting.

Audit & Risk Management Committee

PRINCIPLE 10:

The Board has an Audit & Risk Management Committee which discharges its duties objectively.

Provision 10.1 of the Code

The primary functions of the ARMC are:

- Review with the external auditor the audit plan including the nature and scope of the audit before its commencement, the
 annual reports, Management letters and Management's response;
- Review significant financial reporting issues and judgements (including legal, regulatory and tax related matters that may have material impact on the financial statements) so as to ensure the integrity of the financial statements of the Group and any formal announcements relating to the Group's financial performance. This includes a review of (i) half year and full year financial statements before submission to the Board for its approval of publication via SGXNet; and (ii) interim financial positions and performance of the Group;
- Review the independence and objectivity of the external auditor taking into consideration the requirements under the Accountants Act 2004 of Singapore;
- Review the nature and extent of non-audit services performed by the external auditor;
- Examine the scope of internal audit procedures and the results of the internal audit;

- Review the effectiveness of the Company's internal audit function and ensure that it is adequately resourced and has appropriate standing within the Company;
- Review the assistance given by Management to the external and internal auditors;
- Meet with the external and internal auditors without the presence of Management at least annually;
- Review interested person transactions falling within the scope of Chapter 9 of the Listing Manual of the SGX-ST;
- Make recommendations to the Board on the appointment/re-appointment/removal of the external auditor and approve the audit fees and terms of engagement of the external auditor;
- Review the adequacy of the Company's risk management systems (including but not limited to sustainability risks and sanctions related risks) and internal controls, including financial, operational, compliance and information technology controls and report on any pertinent aspects of risks thereto and ensure that a review of the effectiveness of the Company's internal controls is conducted at annually;
- Review the assurance from the CEO and the FC on the financial records and financial statements:
- Investigate any matter which falls within the ARMC's terms of reference, having full access to and co-operation by Management and the full discretion to invite any Director or Executive Officer to attend its meetings, and reasonable resources to enable it to discharge its functions properly;
- Undertake such other reviews and projects as may be requested by the Board and report to the Board its findings from time to time on matters arising and requiring the attention of the ARMC; and
- Undertake such other functions and duties as may be prescribed by statute and the Listing Rules or recommended by the Code and by such amendments made thereto from time to time. Apart from the duties listed above, the ARMC may commission and review the findings of internal investigations into matters where there is suspected fraud or irregularity, or failure of internal controls or infringement of any Singapore or other applicable law, rule or regulation, which has or is likely to have material impact on the Company's or Group's operating results and/or financial position.

The ARMC has been given full access to and has obtained the co-operation of Management. The ARMC has reasonable resources to enable it to discharge its functions properly.

The ARMC met five times during the year under review. Details of ARMC members and their attendance at meetings are provided on page 51. The external auditor, internal auditor (if required), the CEO, the FC and Company Secretary were also in attendance.

During the year, the ARMC reviewed the half year and full year results of FY2024, including the adequacy of disclosures as well as the key changes in accounting policies applied. In the review of the financial statements, the ARMC has discussed the Key Audit Matters with Management and the external auditor. The ARMC concurs with the basis and conclusions in the external auditor's report with respect to the Key Audit Matters.

Provision 10.2 of the Code

As at the date of this report, the ARMC is chaired by Mr Tham Chee Soon with Mr Lee Gee Aik and Mr Thia Peng Heok George as members. Mr Tham Chee Soon and Mr Lee Gee Aik are Independent Directors.

Mr Tham Chee Soon is highly qualified to chair the ARMC. With 30 years in tenure at Ernst & Young, where he ascended to the position of Audit Partner, providing a solid foundation for overseeing financial integrity and risk management. Mr Tham holds a Bachelor's degree in Accountancy from the National University of Singapore. He is also a Fellow of Chartered Accountant (Singapore), a Licensed Insolvency Practitioner, a Certified Public Accountant (US and Australia), and a CFA Charterholder.

All members of the ARMC are appropriately qualified, with all members having the requisite financial management expertise and experience.

Provision 10.3 of the Code

None of the members of the ARMC were partners or directors of the Company's external auditors, Ernst & Young LLP ("EY"), within a period of two years prior to his or her appointment as a member of the ARMC, and none of the members of the ARMC hold any financial interest in EY.

Provision 10.4 of the Code

The internal audit function is outsourced to Moore Risk Management Pte. Ltd., an associate of international public accounting firm, Moore Stephens LLP. The internal auditor reports to the Chairman of the ARMC on any material weaknesses and risks identified in the course of the internal audit, which will also be communicated to Management. Management will accordingly update the ARMC on the status of the remedial action plans.

The internal auditor meets the Standards for the Professional Practice of Internal Auditing set by The Institute of Internal Auditor. The ARMC has reviewed the adequacy of the internal audit function and is satisfied that the Company's internal audit function is staffed by qualified and experienced personnel.

During FY2024, the internal auditor completed an internal audit review of the Group including procurement & payment, IT general control & cyber security, enterprise risk management and Interested Person Transactions. The findings and recommendations of the internal auditor, Management's responses and implementations have been reviewed and approved by the ARMC.

The ARMC ensures that Management provides good support to the internal auditor and adequate access to documents, records, properties and personnel when requested in order for the internal auditor to carry out its function accordingly. The internal auditor also has unrestricted access to the ARMC on internal audit matters.

The ARMC is satisfied that the Group's internal audit function was independent, effective and adequately resourced.

Provision 10.5 of the Code

The ARMC meets annually with the external auditor and with the internal auditor without the presence of Management. These meetings enable the external auditor and internal auditor to raise issues encountered in the course of their work directly to the ARMC.

The ARMC reviewed and approved the external auditor's audit plan for the year and assessed the quality of the work carried out by the external auditor in accordance with the Audit Quality Indicators Disclosure Framework published by the Accounting and Corporate Regulatory Authority, and is satisfied with the performance. Taking into account the requirements under the Accountants Act 2004 of Singapore, the ARMC has undertaken a review of all the non-audit services provided by the external auditor during the year under review and is satisfied that such services would not, in the ARMC's opinion, affect the independence and objectivity of the external auditor. For details of fees paid/payable to the external auditor in respect of audit and non-audit services, please refer to Note 19 to the Financial Statements on page 116.

In reviewing the nomination of EY for re-appointment as the Company's external auditor for FY2025, the ARMC had considered the adequacy and appropriate resources and experience of the firm and the assigned audit engagement partner, other audit engagements and the number and experience of the supervisory and professional staff assigned to the Group's audit.

Both the ARMC and Board have reviewed the appointment of a different auditor for its significant associated company and are satisfied that the appointment of a different auditor would not compromise the standard and effectiveness of the audit of the Company. Accordingly, the Company has complied with Listing Rule 712 and 716.

Changes to accounting standards and accounting issues which have a direct impact on the financial statements were reported to the ARMC and highlighted by the external auditor in their meetings with the ARMC.

Each member of the ARMC abstains from voting on resolutions and making any recommendation and/or participating in discussion on matters in which he/she is interested. Ms Jeanette Chang stepped down as a member of ARMC on 22 April 2024. Prior to stepping down, she did not participate in ARMC discussions in relation to any interested person transactions with Baker Technology Limited and its subsidiaries ("Baker Tech Group") or any matter that might give rise to a conflict of interest with Baker Tech Group. Ms Jeanette Chang abstained from voting on such proposals at ARMC meetings during her tenure as a member of ARMC.

Whistleblowing Policy

The Company has implemented a Whistleblowing Policy, which serves to encourage and provide a channel for stakeholders to report in good faith and in confidence, without fear of reprisals, concerns about possible wrongdoing or breach of applicable laws, regulations, policies or other matters. The objective for such arrangement is to ensure independent investigation of such matters and for appropriate follow-up action.

The Whistleblowing Policy establishes the processes by which whistleblowing complaints are handled and the confidentiality and identity of the whistleblower is maintained and protected.

The ARMC ensures that independent investigations and any appropriate follow up actions are carried out. Details of this Whistleblowing Policy have been disseminated and made available to all employees of the Group. The Company's Whistleblowing Policy is also published on its website. To date, there were no reports received through the whistleblowing mechanism.

(D) SHAREHOLDERS RIGHTS AND ENGAGEMENT

Shareholder Rights and Conduct of General Meetings

PRINCIPLE 11:

The Company treats all shareholders fairly and equitably in order to enable them to exercise shareholders' rights and have the opportunity to communicate their views on matters affecting the company. The Company gives shareholders a balanced and understandable assessment of its performance, position and prospects.

Provision 11.1 of the Code

The Company is committed to treat all shareholders fairly and equitably to facilitate the exercise of their ownership rights by providing them with adequate, timely and sufficient information pertaining to the changes of Group's business which could have a material impact on the Company's share price.

Provision 11.2 of the Code

Each distinct issue is proposed as a separate resolution at general meetings. All resolutions proposed at general meetings shall be put to vote by way of a poll pursuant to Rule 730A(2) of the Listing Manual. All votes cast, for or against, and the respective percentages, in respect of each resolution are tallied and disclosed at the meeting and an announcement with the detailed results showing the numbers of votes cast for and against for each resolution and the respective percentage will be released via SGXNet after the general meetings.

Each item of special business included in the notice of the general meetings will be accompanied by explanation of the effects of a proposed resolution. Separate resolutions are proposed for each substantially separate issue at general meetings. Detailed information on each item in the AGM agenda is provided in the explanatory notes to the Notice of AGM on pages 127 to 133 of this Annual Report to enable shareholders to exercise their vote on an informed basis. For resolutions on the election or re-election of Directors, the Company provides sufficient information on the background of Directors, their contributions to the Company, and the Board and Board Committee positions they are expected to hold upon election.

However, where the issues are interdependent and linked so as to form one significant proposal, the Company may propose "bundled resolutions" and will set out the reasons and material implication in the notices to the meeting or its accompanying appendices. An independent scrutineer will be appointed to count and validate the votes cast at the meetings. The total number of votes cast for or against the resolutions and the respective percentages are also announced in a timely manner after the general meeting via SGXNet. Each share is entitled to one vote.

Provision 11.3 of the Code

The Chairman of each of the ARMC, RC and NC, or members of the respective Committees standing in for them, are present at each AGM, and other general meetings held by the Company, if any, to address shareholders' queries. Senior Management is also present at general meetings to respond, if necessary, to operational questions from shareholders that may be raised. The external auditor will also be present to address queries regarding the conduct of the audit and the preparation and content of the auditor's report

Provision 11.4 of the Code

The Group believes in encouraging shareholders' participation at general meetings. A shareholder who is entitled to attend and vote may either vote in person or in absentia through the appointment of one or more proxies (who can either be named individuals nominated by the shareholder to attend the meeting or the Chairman of the meeting as the shareholder may select). The Company's Constitution allows a shareholder of the Company to appoint up to two proxies to attend and vote in place of the shareholder. Specified intermediaries, such as banks and capital markets services licence holders which provide custodial services, may appoint more than two proxies. This will enable indirect investors, including CPF investors, to be appointed as proxies to participate in shareholders' meetings. Such indirect investors, where so appointed, will have the same rights as direct investors to vote at the shareholders' meetings. Voting in absentia by mail, facsimile or email is currently not permitted to ensure proper authentication of the identity of shareholders and their voting intent.

Provision 11.5 of the Code

Minutes of general meetings recording the substantial and relevant comments and queries relating to the agendas of the general meetings raised by shareholders, together with responses from the Board and Management, are prepared by the Company Secretary. These minutes were published on both the Company's website and SGXNet within a month of the general meetings.

Provision 11.6 of the Code

The Group does not have a fixed dividend policy. The form, frequency and amount of dividends will depend on the Group's earnings, general financial condition, results of operations, capital requirements, cash flow, general business condition, development plans and other factors as the Directors may deem appropriate.

Engagement with Shareholders

PRINCIPLE 12:

The Company communicates regularly with its shareholders and facilitates the participation of shareholders during general meetings and other dialogues to allow shareholders to communicate their views on various matters affecting the Company.

Provision 12.1, 12.2 and 12.3 of the Code

The Company communicates information to shareholders and the investing community through announcements that are released to the SGX-ST via SGXNet. Such announcements include financial results, material transactions, and other developments relating to the Group requiring disclosure under the corporate disclosure policy of the SGX-ST.

In addition to the above, the shareholders can access the Company's corporate website (https://www.choffshore.com.sg/) at their convenience to receive updates. The Company's corporate website also provides information about the Company, its services, announcements and financial results released on SGXNet as well as annual reports of the Company.

The Annual Report and Notice of AGM are published on the SGX website and the Company's website. The Notice of AGM, which sets out all items of business to be transacted at the AGM, is also advertised in the newspapers. In alignment with the Group's sustainability strategy, printed copies of the Annual Report and Appendix are provided only upon request. This would minimise paper waste and reduce the environmental footprint associated with mass printing and distribution.

The Company does not practise selective disclosure. In line with continuing disclosure obligations of the Company pursuant to the Listing Rules and the Companies Act 1967, the Board's policy is that all shareholders should be informed (through SGXNet) of all major developments that impact the Group on an equal and timely manner.

The Group has specifically entrusted its CEO/Executive Director and FC with the responsibility of facilitating communications with shareholders and analysts and attending to their queries or concerns.

Although the Company does not have an investor relations policy, in addition to communicating with shareholders at the AGM, shareholders may raise questions to the Company through the Company's website to which the Company may respond.

(E) MANAGING STAKEHOLDERS RELATIONSHIPS

PRINCIPLE 13:

The Board adopts an inclusive approach by considering and balancing the needs and interests of material stakeholders, as part of its overall responsibility to ensure that the best interests of the Company are served.

Provisions 13.1, 13.2 and 13.3 of the Code

The Company regularly engages its stakeholders through various mediums and channels to ensure that its business interests are aligned with those of its stakeholders. The Company's stakeholders have been identified as those who are impacted by its business and operations and those who are similarly able to impact the Company's business and operations. The Company's efforts on sustainability are focused on creating sustainable value for its key stakeholders, which include employees, shareholders and financiers, clients and business partners, suppliers and contractors, government and regulators and local communities.

The Company has identified key areas of focus in relation to the management of stakeholder relationships. For details on the key areas of focus, please refer to the Sustainability Report on pages 18 to 48 of this Annual Report.

In line with the Board's commitment to maintain high ethical standards which are integral to its corporate identity and business, the Company has the following corporate policies in place:

- (i) Code of Conduct Policy & Procedures
- (ii) Anti-Bribery & Corruption Policy
- (iii) Whistleblowing Policy
- (iv) Personal Data Protection Policy
- (v) Tax Governance Policy
- (vi) Health, Safety & Environment Policies.

These policies are available on the Company's website.

(F) DEALING IN SECURITIES

The Company has clear guidelines for dealings in securities by Directors and employees. CHO's Directors and employees are prohibited from dealing in CHO's shares for a period of one month prior to the announcement of the Company's half year and full year financial results. In addition, Directors and employees are also expected to observe insider trading laws at all times even when dealing in securities within permitted trading periods.

Reminders are sent to Directors and employees of the Group on the prohibition of trading in CHO's securities at least one month before the announcement of the Company's half year and full year financial results. The same reminders also address the required compliance of Listing Rule 1207(19)(b) which prohibits them from dealing in CHO's securities on short-term considerations.

The Board confirms that it has complied with Listing Rule 1207(19)(b).

(G) MATERIAL CONTRACTS

Except as disclosed above and in the financial statements for FY2024, there were no material contracts of the Company or its subsidiaries involving the interests of the CEO, Directors or controlling shareholders during FY2024.

(H) INTERESTED PERSON TRANSACTIONS

All interested person transactions ("**IPTs**") are subject to review by the ARMC which determines whether such transactions are in the best interest of the Company and shareholders.

The Company has put in place an internal procedure to track IPTs of the Company. The Finance Department is in charge of maintaining an IPTs Register in accordance with the reporting requirements stipulated in Chapter 9 of the SGX-ST Listing Manual. The IPTs Register is reviewed by ARMC and Board on quarterly basis. The Company also maintains the list of interested persons and their associates (which is to be updated immediately if there are any changes) to enable identification of interested persons. The list of interested persons is subject to review, verification and/or affirmation on a quarterly basis by each board member.

The aggregate value of IPTs entered into under review is as follows:

		AGGREGATE VALUE OF ALL IPTS	AGGREGATE VALUE OF
		DURING THE FINANCIAL YEAR	ALL IPTS CONDUCTED
		UNDER REVIEW (EXCLUDING	UNDER SHAREHOLDERS'
		TRANSACTIONS LESS THAN	MANDATE PURSUANT TO
		S\$100,000 AND TRANSACTIONS	RULE 920 OF THE LISTING
		CONDUCTED UNDER	MANUAL (EXCLUDING
		SHAREHOLDERS' MANDATE	TRANSACTIONS LESS
	NATURE OF	PURSUANT TO RULE 920)	THAN \$\$100,000)
INTERESTED PERSON TRANSACTIONS	RELATIONSHIP	(US\$'000)	(US\$'000)
Baker Technology Group of Companies	See Note (1)	112	636

Notes

(1) As of the date of this report, Baker Technology Limited ("Baker Tech") holds 54.98% shareholding interest in the Company via its wholly owned subsidiary, BT Investment Pte Ltd. Dr Benety Chang, Ms Jeanette Chang, Mr Tan Kiang Kherng are Directors of the Company. Each of them is an associate of Baker Tech Group.

None of the IPTs in FY2024 can be classified as provision of financial assistance.

At the forthcoming AGM, the Company will seek to renew shareholders' approval for the Company, its subsidiaries and associated companies to enter into transactions falling within the categories of interested person transactions described in the Appendix dated 9 April 2025 with any party who is of the class or classes of interested persons described in the said Appendix, provided that such transactions are entered into in accordance with the review procedures set out in the said Appendix.

CONCLUSION

The Company recognises the importance of good corporate governance practices for maintaining and promoting investor confidence. The Company will continue to review and improve its corporate governance practices on an ongoing basis.

FINANCIAL CONTENTS

Directors' statement	68
Independent auditor's report	71
Statements of financial position	75
Statement of profit or loss and other comprehensive income	76
Statements of changes in equity	77
Consolidated statement of cash flows	78
Notes to the financial statements	79

DIRECTORS' STATEMENT

The directors are pleased to present their statement to the members together with the audited consolidated financial statements of CH Offshore Ltd. (the "Company") and its subsidiaries (collectively, the "Group") and the statement of financial position and statement of changes in equity of the Company for the financial year ended 31 December 2024.

In the opinion of the directors,

- (i) the consolidated financial statements of the Group and the statement of financial position and statement of changes in equity of the Company are drawn up to give a true and fair view of the financial position of the Group and of the Company as at 31 December 2024, and the financial performance, changes in equity and cash flows of the Group and changes in equity of the Company for the year ended on that date and;
- (ii) as at the date of this statement, there are reasonable grounds to believe that the Company will be able to pay its debts as and when they fall due.

1. DIRECTORS

The directors of the Company in office at the date of this statement are:

Mr Lee Gee Aik
Dr Benety Chang
Ms Jeanette Chang
Mr Tan Kiang Kherng
Mr Thia Peng Heok George
Mr Ahmad Nizam Bin Abbas
Mr Tham Chee Soon

(Appointed on 1 February 2024)

2. ARRANGEMENTS TO ENABLE DIRECTORS TO ACQUIRE SHARES AND DEBENTURES

Neither at the end of nor at any time during the financial year was the Company a party to any arrangement whose objects are, or one of whose objects is, to enable the directors of the Company to acquire benefits by means of the acquisition of shares or debentures of the Company or any other body corporate.

3. DIRECTORS' INTERESTS IN SHARES AND DEBENTURES

The following directors, who held office at the end of the financial year, had, according to the register of directors' shareholdings required to be kept under Section 164 of the Companies Act 1967, an interest in shares and share options of the Company and related corporations (other than wholly-owned subsidiaries) as stated on the following page:

DIRECTORS' STATEMENT

3. DIRECTORS' INTERESTS IN SHARES AND DEBENTURES (CONT'D)

		Direct interest			Deemed interest		
	At	At	At	At	At	At	
Name of director	1.1.2024	31.12.2024	21.1.2025	1.1.2024	31.12.2024	21.1.2025	
The Company Ordinary shares							
Dr Benety Chang	_	_	_	387,535,300	387,535,300	387,535,300	
Ultimate holding company Baker Technology Limited Ordinary shares							
Dr Benety Chang	93,987,401	94,151,601	94,151,601	19,151,771	19,151,771	19,151,771	

By virtue of Section 7 of the Companies Act 1967, Dr Benety Chang is deemed to have an interest in all the related corporations of the Company.

Except as disclosed in this statement, no director who held office at the end of the financial year had interest in shares, share options, warrants or debentures of the Company, or of related corporations, either at the beginning of the financial year, or at the end of the financial year.

4. SHARE OPTIONS

(a) Options to take up unissued shares

The Employee Share Option Scheme (the "Scheme") in respect of unissued ordinary shares in the Company was approved by the shareholders of the Company at an Extraordinary General Meeting held on 27 May 2016.

The scheme is administered by the Remuneration Committee ("RC") whose members are:

Mr Ahmad Nizam Bin Abbas (Chairman, Independent Director)

Ms Jeanette Chang (Non-Executive Non-Independent Director)

Mr Tham Chee Soon (Independent Director)

During the financial year, no option to take up unissued shares of the Company or any corporation in the Group was granted.

(b) Options exercised

During the financial year, there were no shares of the Company or any corporation in the Group issued by virtue of the exercise of an option to take up unissued shares.

(c) Unissued shares under option

At the end of the financial year, there were no unissued shares of the Company or any corporation in the Group under option.

DIRECTORS' STATEMENT

5. AUDIT AND RISK MANAGEMENT COMMITTEE

During the year, the Company renamed the Audit Committee as Audit and Risk Management Committee ("ARMC"). The ARMC comprises three Non-Executive Directors. The members of the committee are:

Mr Tham Chee Soon (Chaiman, Independent Director)

Mr Thia Peng Heok George (Non-Executive Non-Independent Director)

Mr Lee Gee Aik (Independent Director)

The ARMC has met five times during the financial year and has carried out its functions in accordance with Section 201B(5) of the Companies Act 1967. In performing those functions, the ARMC reviewed:

- the scope and the results of internal audit procedures with the internal auditor;
- the audit plan of the Company's external auditor and any recommendations on internal accounting controls arising from the statutory audit;
- the assistance given by the Company's management to the external auditor: and
- the financial statements of the Company and the consolidated financial statements of the Group for the financial year ended 31 December 2024 and the accompanying external auditor's audit report before their submission to the Board of Directors.

The ARMC has recommended to the directors the nomination of Ernst & Young LLP as external auditor of the Company at the forthcoming Annual General Meeting of the Company.

The ARMC has full access to and the co-operation of the Company's management and has been given the resources required for it to discharge its function properly. It also has full discretion to invite any director and executive officer to attend its meetings. The external and internal auditors have unrestricted access to the ARMC. Further details regarding the ARMC's functions are disclosed in the Corporate Governance Report included in the Company's Annual Report.

6. AUDITOR

Ernst & Young LLP have expressed their willingness to accept re-appointment as auditor.

On behalf of the board of Directors

Mr Lee Gee Aik Chairman

Dr Benety Chang Chief Executive Officer

Singapore 12 March 2025

To the members of CH Offshore Ltd. and its subsidiaries

REPORT ON THE AUDIT OF THE FINANCIAL STATEMENTS

Opinion

We have audited the financial statements of CH Offshore Ltd. (the "Company") and its subsidiaries (collectively, the "Group"), which comprise the statements of financial position of the Group and the Company as at 31 December 2024, the statement of profit or loss and other comprehensive income of the Group, the statements of changes in equity of the Group and the Company and consolidated statement of cash flows of the Group for the year then ended, and notes to the financial statements, including material accounting policy information.

In our opinion, the accompanying consolidated financial statements of the Group, the statement of financial position and the statement of changes in equity of the Company are properly drawn up in accordance with the provisions of the Companies Act 1967 (the "Act") and Singapore Financial Reporting Standards (International) ("SFRS (I)") so as to give a true and fair view of the consolidated financial position of the Group and the financial position of the Company as at 31 December 2024 and of the consolidated financial performance, consolidated changes in equity and consolidated cash flows of the Group and changes in equity of the Company for the year ended on that date.

Basis for Opinion

We conducted our audit in accordance with Singapore Standards on Auditing ("SSAs"). Our responsibilities under those standards are further described in the Auditor's Responsibilities for the Audit of the Financial Statements section of our report. We are independent of the Group in accordance with the Accounting and Corporate Regulatory Authority ("ACRA") Code of Professional Conduct and Ethics for Public Accountants and Accounting Entities ("ACRA Code") together with the ethical requirements that are relevant to our audit of the financial statements in Singapore, and we have fulfilled our other ethical responsibilities in accordance with these requirements and the ACRA Code. We believe that the audit evidence we have obtained is sufficient and appropriate to provide a basis for our opinion.

Key Audit Matters

Key audit matters are those matters that, in our professional judgement, were of most significance in our audit of the financial statements of the current period. These matters were addressed in the context of our audit of the financial statements as a whole, and in forming our opinion thereon, and we do not provide a separate opinion on these matters. For each matter below, our description of how our audit addressed the matter is provided in that context.

We have fulfilled our responsibilities described in the Auditor's Responsibilities for the Audit of the Financial Statements section of our report, including in relation to these matters. Accordingly, our audit included the performance of procedures designed to respond to our assessment of the risks of material misstatement of the financial statements. The results of our audit procedures, including the procedures performed to address the matters below, provide the basis for our audit opinion on the accompanying financial statements.

Impairment assessment of vessels

As at 31 December 2024, the Group owned 5 vessels with an aggregate carrying value of US\$37,479,000. Impairment testing was conducted by comparing the carrying amount of the vessels to their recoverable amounts, determined based on the value in use calculation. Further, in 2023, the Company commenced legal proceedings against the charterer of one of the vessels for unpaid charter hire and for redelivery of the vessel after the termination of the charterparty in April 2023. The accumulated impairment and update on the legal proceedings are set out in Note 9 to the consolidated financial statements. There was no additional impairment in 2024.

To the members of CH Offshore Ltd. and its subsidiaries

Key Audit Matters (cont'd)

Impairment assessment of vessels (cont'd)

This area was significant to our audit as the carrying value of the vessels represented 69% of the Group's total assets as at 31 December 2024 and significant judgement and estimates were involved in determining the recoverable amount of the vessels.

Our audit procedures included, amongst others, obtaining an understanding of management's impairment assessment process, including the identification of cash-generating units and indicators of impairment. We involved our internal valuation specialist in reviewing the valuation methodology and key valuation assumptions used by management such as discount rates, charter rates, drydocking expenditure and residual values against comparable market data, considering the specifications and age of the vessels. We also tested the reasonableness of management's key assumptions to available industry and historical data applicable to the Group, including performing sensitivity analysis on the key assumptions. In respect of the vessel involved in the ongoing legal proceedings, we considered the legal advice from the Group's external legal counsel, and evaluated the basis for management's key assumptions surrounding the expected timing of the resolution of the legal proceedings, repossession and redeployment of the vessel, and the related expenditures and loss exposures.

We also reviewed the adequacy of relevant disclosures set out in Notes 3 and 9 to the consolidated financial statements.

Recoverability of trade receivables

As at 31 December 2024, the carrying amount of the Group's trade receivables, net of allowance for expected credit loss ("ECL") of US\$8,388,000 amounted to US\$2,311,000, which represented 15% of its current assets.

The collectability of trade receivables is a key element of the Group's working capital management, and is managed on an ongoing basis by management. The Group determines the ECL of trade receivables by making debtor-specific assessment of expected impairment loss for overdue trade receivables and using a provision matrix for remaining trade receivables that is based on its historical credit loss experience, debtors' ability to pay and forward-looking information specific to the debtors and economic environment. This assessment requires management to exercise significant judgement. Accordingly, we determined this as a key audit matter.

Our audit procedures included, amongst others, obtaining an understanding of the Group's processes and key controls relating to the monitoring of trade receivables and considering their ageing to identify collection risks, as well as the Group's process in determining whether a debtor is credit impaired. We performed audit procedures including, amongst others, reviewing the ECL model used by the management in assessing the recoverability of trade receivables and reviewing management's assessment of the recoverability of long outstanding and overdue trade receivables. We tested the reasonableness of management's assumptions and inputs used in the ECL model by comparing to historical credit loss rates, and reviewed data and information that management has used, including consideration of forward-looking information based on specific economic data. We checked the arithmetic accuracy of management's computation of ECL. We reviewed the debtor ageing analysis and checked to subsequent receipts from major debtors. We obtained documentary evidence, representation and explanations from management to assess the recoverability of long outstanding debts, where applicable. In addition, we reviewed the adequacy of the disclosures relating to impairment of trade receivables and credit risk in Note 5 and Note 22 to the consolidated financial statements respectively.

To the members of CH Offshore Ltd. and its subsidiaries

Other Information

Management is responsible for other information. The other information comprises the information included in the annual report, but does not include the financial statements and our auditor's report thereon.

Our opinion on the financial statements does not cover the other information and we do not express any form of assurance conclusion thereon.

In connection with our audit of the financial statements, our responsibility is to read the other information and, in doing so, consider whether the other information is materially inconsistent with the financial statements or our knowledge obtained in the audit or otherwise appears to be materially misstated. If, based on the work we have performed, we conclude that there is a material misstatement of this other information, we are required to report that fact. We have nothing to report in this regard.

Responsibilities of Management and Directors for the Financial Statements

Management is responsible for the preparation of financial statements that give a true and fair view in accordance with the provisions of the Act and SFRS(I), and for devising and maintaining a system of internal accounting controls sufficient to provide a reasonable assurance that assets are safeguarded against loss from unauthorised use or disposition; and transactions are properly authorised and that they are recorded as necessary to permit the preparation of true and fair financial statements and to maintain accountability of assets.

In preparing the financial statements, management is responsible for assessing the Group's ability to continue as a going concern, disclosing, as applicable, matters related to going concern and using the going concern basis of accounting unless management either intends to liquidate the Group or to cease operations, or has no realistic alternative but to do so.

The directors' responsibilities include overseeing the Group's financial reporting process.

Auditor's Responsibilities for the Audit of the Financial Statements

Our objectives are to obtain reasonable assurance about whether the financial statements as a whole are free from material misstatement, whether due to fraud or error, and to issue an auditor's report that includes our opinion. Reasonable assurance is a high level of assurance, but is not a guarantee that an audit conducted in accordance with SSAs will always detect a material misstatement when it exists. Misstatements can arise from fraud or error and are considered material if, individually or in the aggregate, they could reasonably be expected to influence the economic decisions of users taken on the basis of these financial statements.

As part of an audit in accordance with SSAs, we exercise professional judgement and maintain professional skepticism throughout the audit. We also:

- Identify and assess the risks of material misstatement of the financial statements, whether due to fraud or error, design and perform audit procedures responsive to those risks, and obtain audit evidence that is sufficient and appropriate to provide a basis for our opinion. The risk of not detecting a material misstatement resulting from fraud is higher than for one resulting from error, as fraud may involve collusion, forgery, intentional omissions, misrepresentations, or the override of internal control.
- Obtain an understanding of internal control relevant to the audit in order to design audit procedures that are appropriate in the circumstances, but not for the purpose of expressing an opinion on the effectiveness of the Group's internal control.
- Evaluate the appropriateness of accounting policies used and the reasonableness of accounting estimates and related disclosures made by management.

To the members of CH Offshore Ltd. and its subsidiaries

Auditor's Responsibilities for the Audit of the Financial Statements (cont'd)

- Conclude on the appropriateness of management's use of the going concern basis of accounting and, based on the audit evidence obtained, whether a material uncertainty exists related to events or conditions that may cast significant doubt on the Group's ability to continue as a going concern. If we conclude that a material uncertainty exists, we are required to draw attention in our auditor's report to the related disclosures in the financial statements or, if such disclosures are inadequate, to modify our opinion. Our conclusions are based on the audit evidence obtained up to the date of our auditor's report. However, future events or conditions may cause the Group to cease to continue as a going concern.
- Evaluate the overall presentation, structure and content of the financial statements, including the disclosures, and whether the financial statements represent the underlying transactions and events in a manner that achieves fair presentation.
- Plan and perform the group audit to obtain sufficient appropriate audit evidence regarding the financial information of the entities or business units within the group as a basis for forming an opinion on the group financial statements. We are responsible for the direction, supervision and review of the audit work performed for purposes of the group audit. We remain solely responsible for our audit opinion.

We communicate with the directors regarding, among other matters, the planned scope and timing of the audit and significant audit findings, including any significant deficiencies in internal control that we identify during our audit.

We also provide the directors with a statement that we have complied with relevant ethical requirements regarding independence, and to communicate with them all relationships and other matters that may reasonably be thought to bear on our independence, and where applicable, related safeguards.

From the matters communicated with the directors, we determine those matters that were of most significance in the audit of the financial statements of the current period and are therefore the key audit matters. We describe these matters in our auditor's report unless law or regulation precludes public disclosure about the matter or when, in extremely rare circumstances, we determine that a matter should not be communicated in our report because the adverse consequences of doing so would reasonably be expected to outweigh the public interest benefits of such communication.

REPORT ON OTHER LEGAL AND REGULATORY REQUIREMENTS

In our opinion, the accounting and other records required by the Act to be kept by the Company and by those subsidiary corporations incorporated in Singapore of which we are the auditors have been properly kept in accordance with the provisions of the Act.

The engagement partner on the audit resulting in this independent auditor's report is Shekaran Krishnan.

Ernst & Young LLP
Public Accountants and
Chartered Accountants
Singapore
12 March 2025

STATEMENTS OF FINANCIAL POSITION

31 December 2024

		Gr	oup	Com	npany
	Note	2024	2023	2024	2023
		US\$'000	US\$'000	US\$'000	US\$'000
ASSETS					
Current assets					
Cash and cash equivalents	4	7,847	4,726	3,254	1,452
Trade and other receivables	5	3,511	6,021	17,698	23,327
Inventories		409	716	12	361
Loan to associated company	6	2,592	3,027	_	_
Prepayments	_	782	270	61	55
Total current assets	_	15,141	14,760	21,025	25,195
Non-current assets					
Other receivables	5	_	_	7,936	4,676
Subsidiary companies	7	_	_	8,704	8,704
Associated companies	8	_	-	_	_
Deferred tax assets	13	99	-	_	_
Fixed assets	9	38,690	39,719	4,090	12,911
Right-of-use assets	10	37	-	_	_
Total non-current assets		38,826	39,719	20,730	26,291
Total assets	_	53,967	54,479	41,755	51,486
LIABILITIES AND EQUITY					
Current liabilities					
Payables and accruals	11	6,305	6,448	31,557	43,841
Borrowings	12	5,031	5,597	5,031	5,597
Income tax payable		539	709	_	_
Lease liabilities	10	13			
Total current liabilities	_	11,888	12,754	36,588	49,438
Non-current liabilities					
Borrowings	12	_	663	_	663
Deferred tax liabilities	13	446	780	_	555
Lease liabilities	10	23	_	_	_
Total non-current liabilities	_	469	1,443		1,218
Capital and reserves					
Issued capital	14	55,379	55,379	55,379	55,379
Treasury shares	15	(46)	(46)	(46)	(46)
Accumulated losses	_	(14,303)	(15,441)	(50,166)	(54,503)
		41,030	39,892	5,167	830
Non-controlling interests		580	390	-	-
Total equity	_	41,610	40,282	5,167	830
Total liabilities and equity	_	53,967	54,479	41,755	51,486
iotal habitities and equity	_	33,307	51,775	12,733	51,700

STATEMENT OF PROFIT OR LOSS AND OTHER COMPREHENSIVE INCOME

For the financial year ended 31 December 2024

		Group	
	Note	2024	2023
		US\$'000	US\$'000
Revenue	16	26,229	24,094
Cost of sales	10	(15,142)	(20,087)
Cost of suics	_	(13,112)	(20,007)
Gross profit before direct depreciation		11,087	4,007
Others – direct depreciation		(4,927)	(4,724)
			,
Gross profit/(loss)		6,160	(717)
Other income	17	418	625
Other expenses	19	(863)	(5,171)
Administrative expenses		(3,731)	(3,239)
Finance cost	_	(331)	(354)
Profit/(loss) before income tax and results of associated companies		1,653	(8,856)
Share of results of associated companies	_		
Profit/(loss) before income tax		1,653	(8,856)
Income tax (expense)/credit	18	(336)	607
meetine tax (experise)/electic		(550)	
Profit/(loss) for the year representing total comprehensive income			
for the year	19 _	1,317	(8,249)
Attributable to:			
Equity holders of the Company		1,138	(8,613)
Non-controlling interests		179	364
Total comprehensive income for the year		1,317	(8,249)
	_		
Earnings/(loss) per share:			
Basic and fully diluted (US cents)	20 _	0.16	(1.22)

STATEMENTS OF CHANGES IN EQUITY

For the financial year ended 31 December 2024

	Issued capital US\$'000	Treasury shares US\$'000	Accumulated losses	Total US\$'000	Non- controlling interests US\$'000	Total equity US\$'000
Group						
Balance at 1 January 2023 Loss for the year, representing total comprehensive income	55,379	(46)	(6,828)	48,505	15	48,520
for the year	_	_	(8,613)	(8,613)	364	(8,249)
Total comprehensive income	55,379	(46)	(15,441)	39,892	379	40,271
Changes in ownership interests in subsidiaries Issuance of shares to						
non-controlling interests	_	_	_	_	11	11
Balance at 31 December 2023	55,379	(46)	(15,441)	39,892	390	40,282
Profit for the year, representing total comprehensive income for the year		_	1,138	1,138	179	1,317
Total comprehensive income	55,379	(46)	(14,303)	41,030	569	41,599
Changes in ownership interests in subsidiaries Issuance of shares to non-controlling interests	_	_	_	_	11	11
Balance at 31 December 2024	55,379	(46)	(14,303)	41,030	580	41,610
			Issued capital US\$'000	Treasury shares US\$'000	Accumulated losses US\$'000	Total equity US\$'000
Company						
Balance at 1 January 2023 Loss for the year, representing tota	I		55,379	(46)	(50,874)	4,459
comprehensive income for the y			_	_	(3,629)	(3,629)
Balance at 31 December 2023 Profit for the year, representing total		_	55,379	(46)	(54,503)	830
comprehensive income for the y		_	_	_	4,337	4,337
Balance at 31 December 2024		_	55,379	(46)	(50,166)	5,167

CONSOLIDATED STATEMENT OF CASH FLOWS

For the year ended 31 December 2024

Operating activities Profit/(loss) before tax 1,653 (8,856) Adjustments for: Depreciation of fixed assets 9 4,939 4,743 Depreciation of right-of-use assets 10 16 - Profit on sale of fixed assets 9 4,939 4,743 Depreciation of right-of-use assets 10 16 - Profit on sale of fixed assets 33 35 - Impairment loss on vessel 9 - 3,100 Interest expense 311 354 - 1,00 1152 Interest expenses 19(b) 855 1,465 -		Note	2024	2023
Operating activities I,653 (8,856) Profit/(loss) before tax 1,653 (8,856) Adjustments for: 9 4,939 4,743 Depreciation of fixed assets 9 4,939 4,743 Depreciation of right-of-use assets 10 16 - Profit on sale of fixed assets 9 - 3,100 Inpairment loss on vessel 9 - 3,100 Interest income 17 (40) (152) Interest expense 331 354 Net foreign exchange (gain)/loss - unrealised (137) 521 Expected credit losses on trade receivables 19(b) 835 1,465 Write-back of expected credit losses on trade receivables 19(b) 835 1,465 Operating cash flows before movements in working capital 7,461 810 Decrease/(increase) in trade and other receivables 1 1,786 (2,283) Increase in prepayments 8 1,124 1,973 Cash generated from operations 8 1,124 1,973 <t< th=""><th></th><th>Note</th><th></th><th></th></t<>		Note		
Profit/(loss) before tax 1,653 (8,856) Adjustments for: Depreciation of fixed assets 9 4,939 4,743 Depreciation of right-of-use assets 10 16 - Profit on sale of fixed assets 10 16 - Profit on sale of fixed assets 10 16 - Impairment loss on vessel 9 - 3,100 Interest income 17 (40) (152) Interest expense 1331 354 Net foreign exchange (gain)/loss – unrealised (137) 521 Expected credit losses on trade receivables 19(b) 835 1,465 Write-back of expected credit losses on trade receivables 17 (133) 365 Operating cash flows before movements in working capital 7,461 810 Decrease (increase) in trade and other receivables 17 (133) 365 Increase in prepayments 8 (124) 1,973 Cash generated from operations 8 (124) 1,973 Cash generated from operations 8			334 333	200 000
Adjustments for: Adjustments for: Adjustments for: Adjustments for: Adjustments for: Adjustment for: Adjus	Operating activities			
Depreciation of fixed assets 9 4,939 4,743 Depreciation of right-of-use assets 10 16 - Profit on sale of fixed assets (3) - Impairment loss on vessel 9 - 3,100 Interest income 17 (40) (152) Interest expense 331 354 Net foreign exchange (gain)/loss – unrealised (137) 521 Expected credit losses on trade receivables 19(b) 835 1,465 Write-back of expected credit losses on trade receivables 17 (133) (365) Operating cash flows before movements in working capital 7,461 810 Decrease/(increase) in trade and other receivables A 1,786 (2,283) Increase in inventories 307 23 (Decrease)/increase in pepayables and accruals 8 (124) 1,973 Cash generated from operations 8,918 522 1 1,973 1 Increase in inventories 8 (340) (348) 1 1,464 1 1,973 1 <td>Profit/(loss) before tax</td> <td></td> <td>1,653</td> <td>(8,856)</td>	Profit/(loss) before tax		1,653	(8,856)
Depreciation of right-of-use assets 10 16 - Profit on sale of fixed assets (3) - - 3,100 Indigenation of the profit on sale of fixed assets 9 - 3,100 Interpet on sale of fixed assets 9 - 3,100 Interest income 17 (40) (152) Interest expense 331 354 1,25 Interest expense 19(b) 835 1,465 1,465 With ore ore credit losses on trade receivables 19(b) 835 1,465 1,465 With ore credit losses on trade receivables 17 (133) (356) 1,465 With ore credit losses on trade receivables 17 (133) (356) 1,465 With ore credit losses on trade receivables 17 (133) (356) 1,465 With ore credit losses on trade receivables 17 (133) (356) 1,465 With ore credit losses on trade receivables 17 (133) (356) 1,465 With ore credit losses on trade receivables 17 (133) 436 1,40 8 1,102 1,102 1,102 1,102 1,102 1,102	Adjustments for:			
Profit on sale of fixed assets (3) - Impairment loss on vessel 9 - 3,100 Interest income 17 (40) (152) Interest expense 331 354 Net foreign exchange (gain)/loss - unrealised (137) 521 Expected credit losses on trade receivables 19(b) 835 1,465 Write-back of expected credit losses on trade receivables 17 (133) (365) Operating cash flows before movements in working capital 7,461 810 Decrease/(increase) in trade and other receivables A 1,786 (2,283) Increase in prepayments (512) (1) Decrease in inventories 307 23 (Decrease)/increase in payables and accruals B (124) 1,786 Cash generated from operations B (340) (348) Interest paid B (340) (348) Interest paid B (340) (348) Interest paid B (340) (348) Interest paid <t< td=""><td>Depreciation of fixed assets</td><td>9</td><td>4,939</td><td>4,743</td></t<>	Depreciation of fixed assets	9	4,939	4,743
Impairment loss on vessel 9 - 3,100 Interest income 17 (40) (152) Interest expense 331 354 Net foreign exchange (gain)/loss - unrealised (137) 521 Expected credit losses on trade receivables 19(b) 835 1,465 Write-back of expected credit losses on trade receivables 17 (133) (365) Operating cash flows before movements in working capital 7,461 810 Decrease/lincrease) in trade and other receivables A 1,786 (2,283) Increase in prepayments (512) (1) Decrease/lincrease in inventories 307 23 (Decrease)/increase in payables and accruals B (124) 1,973 Cash generated from operations B (124) 1,973 Cash generated from operations B (340) (348) Increst received A A 69 185 Income tax paid 9 (3,916) (2,368) Repayment of brized assets 9 9 - <td>Depreciation of right-of-use assets</td> <td>10</td> <td>16</td> <td>_</td>	Depreciation of right-of-use assets	10	16	_
Interest income 17 (40) (152) Interest expense 331 354 Net foreign exchange (gain)/loss – unrealised (137) 521 Expected credit losses on trade receivables 19(b) 835 1,465 Write-back of expected credit losses on trade receivables 17 (133) (365) Operating cash flows before movements in working capital 7,461 810 Decrease/(increase) in trade and other receivables A 1,786 (2.283) Increase in prepayments (512) (11 Decrease in inventories 307 23 (Decrease)/increase in payables and accruals B (124) 1,973 Cash generated from operations 8,918 522 Interest paid B (340) (348) Income tax paid B (340) (348) Income tax paid B (340) (348) Income tax paid B (340) (348) Repayment of loan from associated company 435 431 Proceeds from disposal of fixed assets<	Profit on sale of fixed assets		(3)	_
Interest expense	Impairment loss on vessel	9	_	3,100
Net foreign exchange (gain)/loss – unrealised (137) 521 Expected credit losses on trade receivables 19(b) 835 1,465 Write-back of expected credit losses on trade receivables 7 (133) (365) Operating cash flows before movements in working capital 7,461 810 Decrease/(increase) in trade and other receivables A 1,786 (2,283) Increase in prepayments (512) (1) Decrease (increase) in inventories 307 23 (Decrease)/increase in payables and accruals B (124) 1,973 Cash generated from operations 8,918 522 Interest paid B (340) (348) Interest received A 69 185 Income tax paid (939) (27) Net cash generated from operating activities 7,708 332 Investing activities 9 (3,916) (2,368) Repayment of loan from associated company 435 431 Proceeds from disposal of fixed assets 9 9 - Net cash used i	Interest income	17	(40)	(152)
Expected credit losses on trade receivables 19(b) 835 1.465 Write-back of expected credit losses on trade receivables 17 (133) (365) Operating cash flows before movements in working capital 7,461 810 Decrease/(increase) in trade and other receivables A 1,786 (2,283) Increase in prepayments (512) (1) Decrease in inventories 307 23 (Decrease)/increase in payables and accruals B (124) 1,973 Cash generated from operations B (340) (348) Interest paid	Interest expense		331	354
Write-back of expected credit losses on trade receivables 17 (133) (365) Operating cash flows before movements in working capital 7,461 810 Decrease/(increase) in trade and other receivables A 1,786 (2,283) Increase in prepayments (512) (1) Decrease in inventories 307 23 (Decrease)/increase in payables and accruals B (124) 1,973 Cash generated from operations 8,918 522 Interest paid B (340) 3528 Increase received A 69 185 Income tax paid (933) (27) Net cash generated from operating activities (939) (27) Net cash generated from operating activities 9 (3,916) (2,368) Repayment of loan from associated company 435 431 Proceeds from disposal of fixed assets 9 9 - Net cash used in investing activities 12 (1,037) (921) Financing activities 11 11 Repayment of bank	Net foreign exchange (gain)/loss – unrealised		(137)	521
Operating cash flows before movements in working capital Decrease/(increase) in trade and other receivables 7,461 810 Decrease/(increase) in trade and other receivables A 1,786 (2,283) Increase in prepayments (512) (1) Decrease in inventories 307 23 (Decrease)/increase in payables and accruals B (124) 1,973 Cash generated from operations B (340) (348) Interest paid B (340) (348) Income tax paid A 69 185 Income tax paid (939) (27) Net cash generated from operating activities 7,708 332 Investing activities Purchases of fixed assets 9 (3,916) (2,368) Repayment of loan from associated company 435 431 Proceeds from disposal of fixed assets 9 9 - Net cash used in investing activities (3,472) (1,937) Proceeds from issuance of shares to non-controlling interests 11 11 Payment of principal portion of lea	Expected credit losses on trade receivables	19(b)	835	1,465
Operating cash flows before movements in working capital Decrease/(increase) in trade and other receivables 7,461 810 Decrease/(increase) in trade and other receivables A 1,786 (2,283) Increase in prepayments (512) (1) Decrease in inventories 307 23 (Decrease)/increase in payables and accruals B (124) 1,973 Cash generated from operations B (340) (348) Interest paid B (340) (348) Income tax paid A 69 185 Income tax paid (939) (27) Net cash generated from operating activities 7,708 332 Investing activities Purchases of fixed assets 9 (3,916) (2,368) Repayment of loan from associated company 435 431 Proceeds from disposal of fixed assets 9 9 - Net cash used in investing activities (3,472) (1,937) Proceeds from issuance of shares to non-controlling interests 11 11 Payment of principal portion of lea	Write-back of expected credit losses on trade receivables	17	(133)	(365)
Decrease/(increase) in trade and other receivables A 1,786 (2,283) Increase in prepayments (512) (1) Decrease in inventories 307 23 (Decrease)/increase in payables and accruals B (124) 1,973 Cash generated from operations 8,918 522 Interest paid B (340) (348) Increase received A 69 185 Income tax paid (939) (27) Net cash generated from operating activities 7,708 332 Investing activities Purchases of fixed assets 9 (3,916) (2,368) Repayment of loan from associated company 435 431 Proceeds from disposal of fixed assets 9 9 9 Net cash used in investing activities (3,472) (1,937) Proceeds from issuance of shares to non-controlling interests 11 11 Payment of principal portion of lease liabilities (12) - Net cash used in financing activities 3,198 (2,515)			7,461	810
Decrease in inventories 307 23 (Decrease)/increase in payables and accruals B (124) 1,973 Cash generated from operations 8,918 522 Interest paid B (340) (348) Interest received A 69 185 Income tax paid (939) (27) Net cash generated from operating activities 7,708 332 Investing activities 9 (3,916) (2,368) Repayment of loan from associated company 435 431 Proceeds from disposal of fixed assets 9 9 9 Net cash used in investing activities (3,472) (1,937) Financing activities 12 (1,037) (921) Proceeds from issuance of shares to non-controlling interests 11 11 11 Payment of principal portion of lease liabilities (1,038) (910) Net cash used in financing activities 3,198 (2,515) Cash and cash equivalents at beginning of financial year 4,726 7,322		А	1,786	(2,283)
Coach generated from operations B (124) 1,973 Cash generated from operations 8,918 522 Interest paid B (340) (348) Interest received A 69 185 Income tax paid (939) (27) Net cash generated from operating activities 7,708 332 Investing activities Purchases of fixed assets 9 (3,916) (2,368) Repayment of loan from associated company 435 431 Proceeds from disposal of fixed assets 9 9 - Net cash used in investing activities (3,472) (1,937) Financing activities Repayment of bank loans 12 (1,037) (921) Proceeds from issuance of shares to non-controlling interests 11 11 Payment of principal portion of lease liabilities (1,038) (910) Net cash used in financing activities 3,198 (2,515) Cash and cash equivalents at beginning of financial year 4,726 7,322	Increase in prepayments		(512)	(1)
Cash generated from operations 8,918 522 Interest paid B (340) (348) Interest received A 69 185 Income tax paid (939) (27) Net cash generated from operating activities 7,708 332 Investing activities \$\frac{3}{2}\$ (3,916) (2,368) Repayment of loan from associated company 435 431 Proceeds from disposal of fixed assets 9 9 - Net cash used in investing activities (3,472) (1,937) Financing activities 12 (1,037) (921) Proceeds from issuance of shares to non-controlling interests 11 11 Payment of principal portion of lease liabilities (1,037) (921) Net cash used in financing activities (1,038) (910) Net increase/(decrease) in cash and cash equivalents 3,198 (2,515) Cash and cash equivalents at beginning of financial year 4,726 7,322	Decrease in inventories		307	23
Cash generated from operations 8,918 522 Interest paid B (340) (348) Interest received A 69 185 Income tax paid (939) (27) Net cash generated from operating activities 7,708 332 Investing activities \$\frac{3}{2}\$ (3,916) (2,368) Repayment of loan from associated company 435 431 Proceeds from disposal of fixed assets 9 9 - Net cash used in investing activities (3,472) (1,937) Financing activities 12 (1,037) (921) Proceeds from issuance of shares to non-controlling interests 11 11 Payment of principal portion of lease liabilities (1,037) (921) Net cash used in financing activities (1,038) (910) Net increase/(decrease) in cash and cash equivalents 3,198 (2,515) Cash and cash equivalents at beginning of financial year 4,726 7,322	(Decrease)/increase in payables and accruals	В	(124)	1,973
Interest paid B (340) (348) Interest received A 69 185 Income tax paid (939) (27) Net cash generated from operating activities 7,708 332 Investing activities Variety of live assets 9 (3,916) (2,368) Repayment of loan from associated company 435 431 431 435 431 431 435 431 431 437			8,918	
Interest received Income tax paid (939) (27) Net cash generated from operating activities 7,708 332 Investing activities Purchases of fixed assets 9 (3,916) (2,368) Repayment of loan from associated company 435 431 Proceeds from disposal of fixed assets 9 9 9 - Net cash used in investing activities (3,472) (1,937) Financing activities Repayment of bank loans 12 (1,037) (921) Proceeds from issuance of shares to non-controlling interests 11 11 Payment of principal portion of lease liabilities (1,038) (910) Net increase/(decrease) in cash and cash equivalents 3,198 (2,515) Cash and cash equivalents at beginning of financial year 4,726 7,322		В	(340)	(348)
Net cash generated from operating activities7,708332Investing activities9(3,916)(2,368)Purchases of fixed assets9(3,916)(2,368)Repayment of loan from associated company435431Proceeds from disposal of fixed assets99-Net cash used in investing activities(3,472)(1,937)Financing activities12(1,037)(921)Proceeds from issuance of shares to non-controlling interests1111Payment of principal portion of lease liabilities(12)-Net cash used in financing activities(1,038)(910)Net increase/(decrease) in cash and cash equivalents3,198(2,515)Cash and cash equivalents at beginning of financial year4,7267,322	·	Α		
Net cash generated from operating activities7,708332Investing activities9(3,916)(2,368)Purchases of fixed assets9(3,916)(2,368)Repayment of loan from associated company435431Proceeds from disposal of fixed assets99-Net cash used in investing activities(3,472)(1,937)Financing activities12(1,037)(921)Proceeds from issuance of shares to non-controlling interests1111Payment of principal portion of lease liabilities(12)-Net cash used in financing activities(1,038)(910)Net increase/(decrease) in cash and cash equivalents3,198(2,515)Cash and cash equivalents at beginning of financial year4,7267,322	Income tax paid		(939)	(27)
Purchases of fixed assets Repayment of loan from associated company Proceeds from disposal of fixed assets Perceeds from disposal of fixed assets Net cash used in investing activities Financing activities Repayment of bank loans Repayment of bank loans Proceeds from issuance of shares to non-controlling interests Payment of principal portion of lease liabilities Net cash used in financing activities Net increase/(decrease) in cash and cash equivalents Cash and cash equivalents at beginning of financial year 9 (3,916) (2,368) 431 431 432 (1,937) 9 9 9 9 - (1,937) (1,937) (1,037) (921) 11 11 11 11 11 11 11 11 11 11 11 11 11		_		
Purchases of fixed assets Repayment of loan from associated company Proceeds from disposal of fixed assets Perceeds from disposal of fixed assets Net cash used in investing activities Financing activities Repayment of bank loans Repayment of bank loans Proceeds from issuance of shares to non-controlling interests Payment of principal portion of lease liabilities Net cash used in financing activities Net increase/(decrease) in cash and cash equivalents Cash and cash equivalents at beginning of financial year 9 (3,916) (2,368) 431 431 432 (1,937) 9 9 9 9 - (1,937) (1,937) (1,037) (921) 11 11 11 11 11 11 11 11 11 11 11 11 11				
Repayment of loan from associated company Proceeds from disposal of fixed assets Proceeds from disposal of fixed assets Per cash used in investing activities Financing activities Repayment of bank loans Repayment of bank loans Proceeds from issuance of shares to non-controlling interests Payment of principal portion of lease liabilities Payment of principal portion of lease liabilities Net cash used in financing activities Net increase/(decrease) in cash and cash equivalents Cash and cash equivalents at beginning of financial year 4,726 7,322		0	(7.04.6)	(0.760)
Proceeds from disposal of fixed assets 9 9 9 - Net cash used in investing activities (3,472) (1,937) Financing activities Repayment of bank loans 12 (1,037) (921) Proceeds from issuance of shares to non-controlling interests 11 11 11 Payment of principal portion of lease liabilities (12) - Net cash used in financing activities (1,038) (910) Net increase/(decrease) in cash and cash equivalents 3,198 (2,515) Cash and cash equivalents at beginning of financial year 4,726 7,322		9	, ,	
Net cash used in investing activities Financing activities Repayment of bank loans Proceeds from issuance of shares to non-controlling interests Payment of principal portion of lease liabilities Net cash used in financing activities Net increase/(decrease) in cash and cash equivalents Cash and cash equivalents at beginning of financial year (1,937) (1,937) (1,937) (1,037) (921) (11) (11) (11) (11) (11) (11) (11)		0		431
Financing activities Repayment of bank loans Proceeds from issuance of shares to non-controlling interests Payment of principal portion of lease liabilities Net cash used in financing activities Net increase/(decrease) in cash and cash equivalents Cash and cash equivalents at beginning of financial year 12 (1,037) (921) 11 11 11 11 11 (12) - (1,038) (910)	•	9		- (4.077)
Repayment of bank loans Proceeds from issuance of shares to non-controlling interests Payment of principal portion of lease liabilities Net cash used in financing activities Net increase/(decrease) in cash and cash equivalents Cash and cash equivalents at beginning of financial year 12 (1,037) (921) 11 11 12 (1,037) (921) 13 11 14 12 15 (1,037) (921) 16 12 17 2 (1,037) (921) 18 11 11 19 2 (1,037) (921) 19 2 2 2 2 2 2 2 2 2 2 2 2 2 2 2 2 2 2 2	Net cash used in investing activities	_	(3,4/2)	(1,937)
Repayment of bank loans Proceeds from issuance of shares to non-controlling interests Payment of principal portion of lease liabilities Net cash used in financing activities Net increase/(decrease) in cash and cash equivalents Cash and cash equivalents at beginning of financial year 12 (1,037) (921) 11 11 12 (1,037) (921) 13 11 14 12 15 (1,037) (921) 16 12 17 2 (1,037) (921) 18 11 11 19 2 (1,037) (921) 19 2 2 2 2 2 2 2 2 2 2 2 2 2 2 2 2 2 2 2	Financing activities			
Proceeds from issuance of shares to non-controlling interests Payment of principal portion of lease liabilities (12) - Net cash used in financing activities (1,038) (910) Net increase/(decrease) in cash and cash equivalents Cash and cash equivalents at beginning of financial year 4,726 7,322	-	12	(1.037)	(921)
Payment of principal portion of lease liabilities (12) – Net cash used in financing activities (1,038) (910) Net increase/(decrease) in cash and cash equivalents 3,198 (2,515) Cash and cash equivalents at beginning of financial year 4,726 7,322				11
Net cash used in financing activities(1,038)(910)Net increase/(decrease) in cash and cash equivalents3,198(2,515)Cash and cash equivalents at beginning of financial year4,7267,322			(12)	_
Net increase/(decrease) in cash and cash equivalents Cash and cash equivalents at beginning of financial year 3,198 (2,515) 4,726 7,322				(910)
Cash and cash equivalents at beginning of financial year 4,726 7,322			(=,===,	(==7)
· · · · · · · · · · · · · · · · · · ·	Net increase/(decrease) in cash and cash equivalents			(2,515)
Effects of exchange rate changes on cash and cash equivalents (27)	Cash and cash equivalents at beginning of financial year		4,726	7,322
Lifects of exchange rate changes on cash and cash equivalents	Effects of exchange rate changes on cash and cash equivalents		(77)	(81)
Cash and cash equivalents at 31 December 7,847 4,726	Cash and cash equivalents at 31 December	_	7,847	4,726

Notes to the consolidated statement of cash flows:

Note A:

During the financial years ended 31 December 2023 and 31 December 2024, there were no interest income earned from third parties and associated company. An amount of US\$230,000 (2023: US\$260,000) remains unpaid at the end of the reporting period and is presented in "Trade and other receivables".

Note B:

During the year, total interest charged by the bank amounted to US\$330,000 (2023: US\$354,000). An amount of US\$45,000 (2023: US\$55,000) of interest due to the bank remains unpaid at the end of the reporting period and is presented in "Payables and accruals".

The accompanying accounting policies and explanatory notes form an integral part of the financial statements

For the financial year ended 31 December 2024

1. CORPORATE INFORMATION

The Company (Unique Entity No. 197600666D) is listed on the Singapore Exchange Securities Trading Limited and is incorporated and domiciled in the Republic of Singapore with its principal place of business and registered office at 12A, Jalan Samulun, Singapore 629131. The financial statements are expressed in United States Dollars.

The immediate holding company is BT Investment Pte. Ltd. and the ultimate holding company is Baker Technology Limited. Both companies are incorporated in Singapore.

The principal activities of the Company are that of investment holding and the owning and chartering of vessels. The principal activities of the subsidiaries and associated companies are set out in Notes 7 and 8 respectively.

2. ACCOUNTING POLICIES

2.1 Basis of preparation

The consolidated financial statements of the Group and the balance sheet and statement of changes in equity of the Company have been prepared in accordance with Singapore Financial Reporting Standards (International) (SFRS(I)).

The consolidated financial statements have been prepared on the historical cost basis except as disclosed in the accounting policies below.

The consolidated financial statements are presented in United States Dollar (USD or US\$) and all values are rounded to the nearest thousand (\$'000), except when otherwise indicated.

The Group has prepared the financial statements on the basis that it will continue to operate as a going concern.

The Group presents assets and liabilities in the statement of financial position based on current/non-current classification. An asset is current when it is:

- Expected to be realised or intended to be sold or consumed in the normal operating cycle
- Held primarily for the purpose of trading
- Expected to be realised within twelve months after the reporting period
 Or
- Cash or cash equivalent unless restricted from being exchanged or used to settle a liability for at least twelve months after the reporting period

All other assets are classified as non-current.

A liability is current when:

- It is expected to be settled in the normal operating cycle
- It is held primarily for the purpose of trading
- It is due to be settled within twelve months after the reporting period
 Or
- There is no unconditional right to defer the settlement of the liability for at least twelve months after the reporting period

The Group classifies all other liabilities as non-current.

Deferred tax assets and liabilities are classified as non-current assets and liabilities.

For the financial year ended 31 December 2024

2. ACCOUNTING POLICIES (CONT'D)

2.2 Fundamental accounting policy

As at 31 December 2024, the Company is in a net current liabilities position of US\$15,563,000 (2023: US\$24,243,000). The Directors have considered the financial position of the Company and are of the opinion that the going concern basis is appropriate for the preparation of the financial statements as the Company has received an undertaking from the subsidiaries of the Company, to not exercise the right to call upon the amount due from the Company within the next 12 months from the date of this report.

2.3 Changes in accounting policies

The accounting policies adopted are consistent with those of the previous financial year except in the current financial year, the Group has adopted all the new and amended standards which are relevant to the Group and are effective for annual periods beginning on 1 January 2024. The adoption of these standards did not have any material effect on the financial statements of the Group and the Company.

2.4 Standards issued but not yet effective

The Group has not adopted the following standards applicable to the Group that have been issued but not yet effective:

Description	Effective for annual periods beginning on or after
Amendments to SFRS(I) 1-21 The Effects of Changes in Foreign Exchange Rates: Lack of Exchangeability	1 January 2025
Amendments to SFRS(I) 9 Financial Instruments and SFRS(I) 7 Financial Instruments:	1 January 2026
Disclosures: Amendments to the Classification and Measurement of	
Financial Instruments	
Annual Improvements to SFRS(I)s – Volume 11	1 January 2026
Amendments to SFRS(I) 9 Financial Instruments and SFRS(I) 7 Financial Instruments:	1 January 2026
Disclosures: Contracts Referencing Nature-dependent Electricity	
SFRS(I) 18 Presentation and Disclosure in Financial Statements	1 January 2027
SFRS(I) 19 Subsidiaries without Public Accountability: Disclosures	1 January 2027
Amendments to SFRS(I) 10 Consolidated Financial Statements and SFRS(I) 1-28	To be determined
Investment in Associates and Joint Ventures: Sale or Contribution of Assets	
between an Investor and its Associate or Joint Venture	

The adoption of the standards above is not expected to have a material impact on the financial statements in the year of initial application.

2.5 Basis of consolidation and business combinations

(a) Basis of consolidation

The consolidated financial statements comprise the financial statements of the Company and its subsidiaries as at 31 December 2024. Control is achieved when the Group is exposed, or has rights, to variable returns from its involvement with the investee and has the ability to affect those returns through its power over the investee. Specifically, the Group controls an investee if, and only if, the Group has:

- Power over the investee (i.e., existing rights that give it the current ability to direct the relevant activities
 of the investee)
- Exposure, or rights, to variable returns from its involvement with the investee
- The ability to use its power over the investee to affect its returns

For the financial year ended 31 December 2024

2. ACCOUNTING POLICIES (CONT'D)

2.5 Basis of consolidation and business combinations (cont'd)

(a) Basis of consolidation (cont'd)

Generally, there is a presumption that a majority of voting rights results in control. To support this presumption and when the Group has less than a majority of the voting or similar rights of an investee, the Group considers all relevant facts and circumstances in assessing whether it has power over an investee, including:

- The contractual arrangement(s) with the other vote holders of the investee
- Rights arising from other contractual arrangements
- The Group's voting rights and potential voting rights

The Group re-assesses whether or not it controls an investee if facts and circumstances indicate that there are changes to one or more of the three elements of control. Consolidation of a subsidiary begins when the Group obtains control over the subsidiary and ceases when the Group loses control of the subsidiary. Assets, liabilities, income and expenses of a subsidiary acquired or disposed of during the year are included in the consolidated financial statements from the date the Group gains control until the date the Group ceases to control the subsidiary.

Profit or loss and each component of other comprehensive income (OCI) are attributed to the equity holders of the parent of the Group and to the non-controlling interests, even if this results in the non-controlling interests having a deficit balance. In circumstances where there are arrangements between the parent and the non-controlling interests that affect the attribution of losses to the non-controlling interests, the deficit balance will not be recognised.

When necessary, adjustments are made to the financial statements of subsidiaries to bring their accounting policies in line with the Group's accounting policies. All intra-group assets and liabilities, equity, income, expenses and cash flows relating to transactions between members of the Group are eliminated in full on consolidation.

A change in the ownership interest of a subsidiary, without a loss of control, is accounted for as an equity transaction.

If the Group loses control over a subsidiary, it derecognises the related assets (including goodwill), liabilities, non-controlling interest and other components of equity, while any resultant gain or loss is recognised in profit or loss. Any investment retained is recognised at fair value.

(b) Business combinations and goodwill

Business combinations are accounted for using the acquisition method. The cost of an acquisition is measured as the aggregate of the consideration transferred, which is measured at acquisition date fair value, and the amount of any non-controlling interests in the acquiree. For each business combination, the Group elects whether to measure the non-controlling interests in the acquiree at fair value or at the proportionate share of the acquiree's identifiable net assets. Acquisition-related costs are expensed as incurred and included in administrative expenses.

For the financial year ended 31 December 2024

2. ACCOUNTING POLICIES (CONT'D)

2.5 Basis of consolidation and business combinations (cont'd)

(b) Business combinations and goodwill (cont'd)

The Group determines that it has acquired a business when the acquired set of activities and assets include an input and a substantive process that together significantly contribute to the ability to create outputs. The acquired process is considered substantive if it is critical to the ability to continue producing outputs, and the inputs acquired include an organised workforce with the necessary skills, knowledge, or experience to perform that process or it significantly contributes to the ability to continue producing outputs and is considered unique or scarce or cannot be replaced without significant cost, effort, or delay in the ability to continue producing outputs.

When the Group acquires a business, it assesses the financial assets and liabilities assumed for appropriate classification and designation in accordance with the contractual terms, economic circumstances and pertinent conditions as at the acquisition date. This includes the separation of embedded derivatives in host contracts by the acquiree.

Any contingent consideration to be transferred by the acquirer will be recognised at fair value at the acquisition date. Contingent consideration classified as equity is not remeasured and its subsequent settlement is accounted for within equity. Contingent consideration classified as an asset or liability that is a financial instrument and within the scope of SFRS(I) 9 *Financial Instruments*, is measured at fair value with the changes in fair value recognised in the statement of profit or loss in accordance with SFRS(I) 9. Other contingent consideration that is not within the scope of SFRS(I) 9 is measured at fair value at each reporting date with changes in fair value recognised in profit or loss.

Goodwill is initially measured at cost (being the excess of the aggregate of the consideration transferred and the amount recognised for non-controlling interests and any previous interest held over the net identifiable assets acquired and liabilities assumed). If the fair value of the net assets acquired is in excess of the aggregate consideration transferred, the Group re-assesses whether it has correctly identified all of the assets acquired and all of the liabilities assumed and reviews the procedures used to measure the amounts to be recognised at the acquisition date. If the reassessment still results in an excess of the fair value of net assets acquired over the aggregate consideration transferred, then the gain is recognised in profit or loss.

After initial recognition, goodwill is measured at cost less any accumulated impairment losses. For the purpose of impairment testing, goodwill acquired in a business combination is, from the acquisition date, allocated to each of the Group's cash-generating units (CGUs) that are expected to benefit from the combination, irrespective of whether other assets or liabilities of the acquiree are assigned to those units.

Where goodwill has been allocated to a CGU and part of the operation within that unit is disposed of, the goodwill associated with the disposed operation is included in the carrying amount of the operation when determining the gain or loss on disposal. Goodwill disposed in these circumstances is measured based on the relative values of the disposed operation and the portion of the cash-generating unit retained.

2.6 Transactions with non-controlling interests

Non-controlling interest represents the equity in subsidiaries not attributable, directly or indirectly, to owners of the Company.

Changes in the Company's ownership interest in a subsidiary that do not result in a loss of control are accounted for as equity transactions. In such circumstances, the carrying amounts of the controlling and non-controlling interests are adjusted to reflect the changes in their relative interests in the subsidiary. Any difference between the amount by which the non-controlling interest is adjusted and the fair value of the consideration paid or received is recognised directly in equity and attributed to owners of the Company.

For the financial year ended 31 December 2024

2. ACCOUNTING POLICIES (CONT'D)

2.7 Foreign currency

The Group's consolidated financial statements are presented in United States Dollars, which is also the Company's functional currency. For each entity, the Group determines the functional currency and items included in the financial statements of each entity are measured using that functional currency.

The Group uses the direct method of consolidation and on disposal of a foreign operation, the gain or loss that is reclassified to profit or loss reflects the amount that arises from using this method.

(a) Transactions and balances

Transactions in foreign currencies are initially recorded by the Group's entities at their respective functional currency spot rates at the date the transaction first qualifies for recognition.

Monetary assets and liabilities denominated in foreign currencies are translated at the functional currency spot rates of exchange at the reporting date.

Differences arising on settlement or translation of monetary items are recognised in profit or loss with the exception of monetary items that are designated as part of the hedge of the Group's net investment in a foreign operation. These are recognised in OCI until the net investment is disposed of, at which time, the cumulative amount is reclassified to profit or loss. Tax charges and credits attributable to exchange differences on those monetary items are also recognised in OCI.

Non-monetary items that are measured in terms of historical cost in a foreign currency are translated using the exchange rates at the dates of the initial transactions. Non-monetary items measured at fair value in a foreign currency are translated using the exchange rates at the date when the fair value is determined. The gain or loss arising on translation of non-monetary items measured at fair value is treated in line with the recognition of the gain or loss on the change in fair value of the item (i.e., translation differences on items whose fair value gain or loss is recognised in OCI or profit or loss are also recognised in OCI or profit or loss, respectively).

In determining the spot exchange rate to use on initial recognition of the related asset, expense or income (or part of it) on the derecognition of a non-monetary asset or non-monetary liability relating to advance consideration, the date of the transaction is the date on which the Group initially recognises the non-monetary asset or non-monetary liability arising from the advance consideration. If there are multiple payments or receipts in advance, the Group determines the transaction date for each payment or receipt of advance consideration.

(b) Consolidated financial statements

On consolidation, the assets and liabilities of foreign operations are translated into USD at the rate of exchange prevailing at the reporting date and their statements of profit or loss are translated at exchange rates prevailing at the dates of the transactions. The exchange differences arising on translation for consolidation are recognised in OCI. On disposal of a foreign operation, the component of OCI relating to that particular foreign operation is reclassified to profit or loss.

Any goodwill arising on the acquisition of a foreign operation and any fair value adjustments to the carrying amounts of assets and liabilities arising on the acquisition are treated as assets and liabilities of the foreign operation and translated at the spot rate of exchange at the reporting date.

For the financial year ended 31 December 2024

2. ACCOUNTING POLICIES (CONT'D)

2.8 Subsidiaries

A subsidiary is an investee that is controlled by the Group. The Group controls an investee when it is exposed, or has rights, to variable returns from its involvement with the investee and has the ability to affect those returns through its power over the investee.

In the Company's separate financial statements, investment in subsidiaries are accounted for at cost less any impairment losses.

2.9 Associates

An associate is an entity over which the Group has significant influence. Significant influence is the power to participate in the financial and operating policy decision of the investee, but is not control or joint control over those policies.

The considerations made in determining significant influence are similar to those necessary to determine control over subsidiaries. The Group's investment in its associates is accounted for using the equity method.

Under the equity method, the investment in an associate is initially recognised at cost. The carrying amount of the investment is adjusted to recognised changes in the Group's share of net assets of the associate since the acquisition date. Goodwill relating to the associate is included in the carrying amount of the investment and is not tested for impairment separately.

The statement of profit or loss reflects the Group's share of the results of operations of the associate. Any changes in OCI of those investees is presented as part of the Group's OCI. In addition, when there has been a change recognised directly in the equity of the associate, the Group recognises its share of any changes, when applicable, in the statement of changes in equity. Unrealised gains and losses resulting from transactions between the Group and the associate are eliminated to the extent of the interest in the associate.

The aggregate of the Group's share of profit or loss of an associate is shown on the face of the statement of profit or loss outside operating profit and represents profit or loss after tax and non-controlling interests in the subsidiaries of the associate.

The financial statements of the associate are prepared for the same reporting period as the Group. When necessary, adjustments are made to bring the accounting policies in line with those of the Group.

After application of the equity method, the Group determines whether it is necessary to recognise an impairment loss on its investment in its associate. At each reporting date, the Group determines whether there is objective evidence that the investment in the associate is impaired. If there is such evidence, the Group calculates the amount of impairment as the difference between the recoverable amount of the associate and its carrying value, and then recognises the loss within 'Share of results of associated companies' in the statement of profit or loss.

Upon loss of significant influence over the associate, the Group measures and recognises any retained investment at its fair value. Any difference between the carrying amount of the associate upon loss of significant influence and the fair value of the retained investment and proceeds from disposal is recognised in profit or loss.

For the financial year ended 31 December 2024

2. ACCOUNTING POLICIES (CONT'D)

2.10 Property, plant and equipment

All items of property, plant and equipment are initially recorded at cost. Subsequent to recognition, property, plant and equipment other than freehold land and buildings are measured at cost less accumulated depreciation and any accumulated impairment losses.

The cost includes the cost of replacing part of the plant and equipment and borrowing costs for long-term construction projects if the recognition criteria are met. The cost of an item of property, plant and equipment is recognised as an asset if, and only if, it is probable that future economic benefits associated with the item will flow to the Group and the cost of the item can be measured reliably.

When significant parts of plant and equipment are required to be replaced at intervals, the Group depreciates them separately based on their specific useful lives. Likewise, when a major inspection is performed, its cost is recognised in the carrying amount of the plant and equipment as a replacement if the recognition criteria are satisfied. All other repair and maintenance costs are recognised in profit or loss as incurred.

Depreciation is computed on a straight-line basis over the estimated useful lives of the assets as follows:

Vessels – 25 years Drydocking expenditure – 5 years

Furniture, fittings and equipment – 3 years to 5 years

Assets under construction included in plant and equipment are not depreciated as these assets are not yet available for use.

Subsequent additions to the vessel are stated at cost and depreciated on a straight-line basis over the vessel's remaining useful lives at the date on which such costs are incurred.

Drydocking expenditure refers to major inspections and overhauls which are required at regular intervals of 5 years over the useful life of the vessels to allow the continued use of the vessels. When a major inspection and overhaul is performed, any remaining carrying amount of the cost of the previous inspection is derecognised. Drydocking expenditure is recognised in the carrying amount of the vessels as a replacement if the following recognition criteria are met:

- it is probable that future economic benefits associated with the asset will flow to the entity; and
- the cost of the asset to the entity can be measured reliably.

The Group reviews the estimated residual values and estimated useful lives of assets at least annually. In particular, the Group considers the impact of health, safety and environmental legislation in its assessment of expected useful lives and estimated residual values. Furthermore, the Group considers climate-related matters, including physical and transition risks.

An item of property, plant and equipment and any significant part initially recognised is derecognised upon disposal (i.e., at the date the recipient obtains control) or when no future economic benefits are expected from its use or disposal. The gain or loss arising on disposal or retirement of an item of fixed assets (calculated as the difference between the net disposal proceeds and the carrying amount of the asset) is recognised in the statement of profit or loss when the asset is derecognised.

The residual values, useful lives and methods of depreciation of property, plant and equipment are reviewed at each financial year end and adjusted prospectively, if appropriate.

Fully depreciated assets still in use are retained in the financial statements until they are no longer in use and no further charge for depreciation is made in respect of these assets.

For the financial year ended 31 December 2024

2. ACCOUNTING POLICIES (CONT'D)

2.11 Leases

The Group assesses at contract inception whether a contract is, or contains, a lease. That is, if the contract conveys the right to control the use of an identified asset for a period of time in exchange for consideration.

Group as a lessee

The Group applies a single recognition and measurement approach for all leases, except for short-term leases and leases of low-value assets. The Group recognises lease liabilities to make lease payments and right-of-use assets representing the right to use the underlying assets.

(i) Right-of-use assets

The Group recognises right-of-use assets at the commencement date of the lease (i.e., the date the underlying asset is available for use). Right-of-use assets are measured at cost, less any accumulated depreciation and impairment losses, and adjusted for any remeasurement of lease liabilities. The cost of right-of-use assets includes the amount of lease liabilities recognised, initial direct costs incurred, and lease payments made at or before the commencement date less any lease incentives received. Right-of-use assets are depreciated on a straight-line basis over the shorter of the lease term and the estimated useful lives of the assets, as follows:

Office space – 1 to 3 years

If ownership of the leased asset transfers to the Group at the end of the lease term or the cost reflects the exercise of a purchase option, depreciation is calculated using the estimated useful life of the asset.

The right-of-use assets are also subject to impairment as set out in Note 2.12.

(ii) Lease liabilities

At the commencement date of the lease, the Group recognises lease liabilities measured at the present value of lease payments to be made over the lease term. The lease payments include fixed payments (including in-substance fixed payments) less any lease incentives receivable, variable lease payments that depend on an index or a rate, and amounts expected to be paid under residual value guarantees. The lease payments also include the exercise price of a purchase option reasonably certain to be exercised by the Group and payments of penalties for terminating the lease, if the lease term reflects the Group exercising the option to terminate.

Variable lease payments that do not depend on an index or a rate are recognised as expenses (unless they are incurred to produce inventories) in the period in which the event or condition that triggers the payment occurs.

In calculating the present value of lease payments, the Group uses its incremental borrowing rate at the lease commencement date because the interest rate implicit in the lease is not readily determinable. After the commencement date, the amount of lease liabilities is increased to reflect the accretion of interest and reduced for the lease payments made. In addition, the carrying amount of lease liabilities is remeasured if there is a modification, a change in the lease term, a change in the lease payments (e.g., changes to future payments resulting from a change in an index or rate used to determine such lease payments) or a change in the assessment of an option to purchase the underlying asset.

(iii) Short-term leases and leases of low-value assets

The Group applies the short-term lease recognition exemption to its short-term leases of machinery and equipment (i.e., those leases that have a lease term of 12 months or less from the commencement date and do not contain a purchase option). It also applies the lease of low-value assets recognition exemption to leases of office equipment that are considered to be low value. Lease payments on short-term leases and leases of low-value assets are recognised as expense on a straight-line basis over the lease term.

For the financial year ended 31 December 2024

2. ACCOUNTING POLICIES (CONT'D)

2.11 Leases (cont'd)

Group as a lessor

Leases in which the Group does not transfer substantially all the risks and rewards incidental to ownership of an asset are classified as operating leases. Rental income arising is accounted for on a straight-line basis over the lease terms and is included in revenue in the statement of profit or loss due to its operating nature. Initial direct costs incurred in negotiating and arranging an operating lease are added to the carrying amount of the leased asset and recognised over the lease term on the same basis as rental income. Contingent rents are recognised as revenue in the period in which they are earned.

2.12 Impairment of non-financial assets

The Group assesses, at each reporting date, whether there is an indication that an asset may be impaired. If any indication exists, or when an annual impairment testing for an asset is required, the Group estimates the asset's recoverable amount.

An asset's recoverable amount is the higher of an asset's or CGU's fair value less cost of disposal and its value in use. The recoverable amount is determined for an individual asset, unless the asset does not generate cash inflows that are largely independent of those from other assets or groups of assets. When the carrying amount of an asset or CGU exceeds its recoverable amount, the asset is considered impaired and is written down to its recoverable amount.

In assessing value in use, the estimated future cash flows are discounted to their present value using a pre-tax discount rate that reflects current market assessments of the time value of money and the risks specific to the asset. In determining fair value less costs of disposal, recent market transactions are taken into account. If no such transactions can be identified, an appropriate valuation model is used. These calculations are corroborated by valuation multiples, quoted share prices for publicly traded companies or other available fair value indicators.

The Group bases its impairment calculation on most recent budgets and forecast calculations, which are prepared separately for each of the Group's CGUs to which the individual assets are allocated.

Impairment losses of continuing operations are recognised in the statement of profit or loss in expense categories consistent with the function of the impaired asset, except for assets that are previously revalued where the revaluation was taken to OCI. In this case, the impairment is also recognised in OCI up to the amount of any previous revaluation.

For assets excluding goodwill, an assessment is made at each reporting date to determine whether there is an indication that previously recognised impairment losses no longer exist or have decreased. If such indication exists, the Group estimates the asset's or CGU's recoverable amount. A previously recognised impairment loss is reversed only if there has been a change in the assumptions used to determine the asset's recoverable amount since the last impairment loss was recognised. The reversal is limited so that the carrying amount of the asset does not exceed its recoverable amount, nor exceed the carrying amount that would have been determined, net of depreciation, had no impairment loss been recognised for the asset in prior years. Such reversal is recognised in statement of profit or loss unless the asset is carried at revalued amount, in which case, the reversal is treated as a revaluation increase. Impairment losses relating to goodwill cannot be reversed in future periods.

The Group assesses where climate risks could have a significant impact, such as the introduction of emission-reduction legislation that may increase operating costs. These risks in relation to climate-related matters are included as key assumptions where they materially impact the measure of recoverable amount. These assumptions have been included in the cash-flow forecasts in assessing value in use amounts.

For the financial year ended 31 December 2024

2. ACCOUNTING POLICIES (CONT'D)

2.13 Financial instruments – initial recognition and subsequent measurement

A financial instrument is any contract that gives rise to a financial asset of one entity and a financial liability or equity instrument of another entity.

(a) Financial assets

Initial recognition and measurement

Financial assets are classified, at initial recognition, as subsequently measured at amortised cost, fair value through OCI, and fair value through profit or loss.

The classification of financial assets at initial recognition depends on the financial asset's contractual cash flow characteristics and the Group's business model for managing them. With the exception of trade receivables that do not contain a significant financing component or for which the Group has applied the practical expedient, the Group initially measures a financial asset at its fair value plus, in the case of a financial asset not at fair value through profit or loss, transaction costs. Trade receivables that do not contain a significant financing component or for which the Group has applied the practical expedient are measured at the transaction price.

In order for a financial asset to be classified and measured at amortised cost or fair value through OCI, it needs to give rise to cash flows that are 'solely payments of principal and interest (SPPI)' on the principal amount outstanding. This assessment is referred to as the SPPI test and is performed at an instrument level. Financial assets with cash flows that are not SPPI are classified and measured at fair value through profit or loss, irrespective of the business model.

The Group's business model for managing financial assets refers to how it manages its financial assets in order to generate cash flows. The business model determines whether cash flows will result from collecting contractual cash flows, selling the financial assets, or both. Financial assets classified and measured at amortised cost are held within a business model with the objective to hold financial assets in order to collect contractual cash flows while financial assets classified and measured at fair value through OCI are held within a business model with the objective of both holding to collect contractual cash flows and selling.

Purchases or sales of financial assets that require delivery of assets within a time frame established by regulation or convention in the market place (regular way trades) are recognised on the trade date, i.e., the date that the Group commits to purchase or sell the asset.

Subsequent measurement

For purposes of subsequent measurement, financial assets are classified in four categories:

- Financial assets at amortised cost (debt instruments)
- Financial assets at fair value through OCI with recycling of cumulative gains and losses (debt instruments)
- Financial assets designated at fair value through OCI with no recycling of cumulative gains and losses upon derecognition (equity instruments)
- Financial assets at fair value through profit or loss

Financial assets at amortised cost (debt instruments)

Financial assets at amortised cost are subsequently measured using the effective interest (EIR) method and are subject to impairment. Gains and losses are recognised in profit or loss when the asset is derecognised, modified or impaired.

The Group's financial assets at amortised cost includes trade and other receivables, loan to associated company and cash and cash equivalents.

For the financial year ended 31 December 2024

2. ACCOUNTING POLICIES (CONT'D)

2.13 Financial instruments – initial recognition and subsequent measurement (cont'd)

(a) Financial assets (cont'd)

Subsequent measurement (cont'd)

Financial assets at fair value through OCI (debt instruments)

For debt instruments at fair value through OCI, interest income, foreign exchange revaluation and impairment losses or reversals are recognised in the statement of profit or loss and computed in the same manner as for financial assets measured at amortised cost. The remaining fair value changes are recognised in OCI. Upon derecognition, the cumulative fair value change recognised in OCI is recycled to profit or loss.

Financial assets designated at fair value through OCI (equity instruments)

Upon initial recognition, the Group can elect to classify irrevocably its equity investments as equity instruments designated at fair value through OCI when they meet the definition of equity under SFRS(I) 1-32 *Financial Instruments: Presentation* and are not held for trading. The classification is determined on an instrument-by instrument basis.

Gains and losses on these financial assets are never recycled to profit or loss. Dividends are recognised as other income in the statement of profit or loss when the right of payment has been established, except when the Group benefits from such proceeds as a recovery of part of the cost of the financial asset, in which case, such gains are recorded in OCI. Equity instruments designated at fair value through OCI are not subject to impairment assessment.

Financial assets at fair value through profit or loss

Financial assets at fair value through profit or loss are carried in the statement of financial position at fair value with net changes in fair value recognised in the statement of profit or loss.

This category includes derivative instruments and listed equity investments which the Group had not irrevocably elected to classify at fair value through OCI. Dividends on listed equity investments are recognised as other income in the statement of profit or loss when the right of payment has been established.

A derivative embedded in a hybrid contract, with a financial liability or non-financial host, is separated from the host and accounted for as a separate derivative if: the economic characteristics and risks are not closely related to the host; a separate instrument with the same terms as the embedded derivative would meet the definition of a derivative; and the hybrid contract is not measured at fair value through profit or loss. Embedded derivatives are measured at fair value with changes in fair value recognised in profit or loss. Reassessment only occurs if there is either a change in the terms of the contract that significantly modifies the cash flows that would otherwise be required or a reclassification of a financial asset out of the fair value through profit or loss category.

For the financial year ended 31 December 2024

2. ACCOUNTING POLICIES (CONT'D)

2.13 Financial instruments – initial recognition and subsequent measurement (cont'd)

(a) Financial assets (cont'd)

Derecognition

A financial asset (or, where applicable, a part of a financial asset or part of a group of similar financial assets) is primarily derecognised (i.e., removed from the Group's consolidated statement of financial position) when:

- The rights to receive cash flows from the asset have expired
- The Group has transferred its rights to receive cash flows from the asset or has assumed an obligation to pay the received cash flows in full without material delay to a third party under a 'pass-through' arrangement; and either (a) the Group has transferred substantially all the risks and rewards of the asset, or (b) the Group has neither transferred nor retained substantially all the risks and rewards of the asset, but has transferred control of the asset

When the Group has transferred its rights to receive cash flows from an asset or has entered into a pass-through arrangement, it evaluates if, and to what extent, it has retained the risks and rewards of ownership.

When it has neither transferred nor retained substantially all of the risks and rewards of the asset, nor transferred control of the asset, the Group continues to recognise the transferred asset to the extent of its continuing involvement. In that case, the Group also recognises an associated liability. The transferred asset and the associated liability are measured on a basis that reflects the rights and obligations that the Group has retained.

Continuing involvement that takes the form of a guarantee over the transferred asset is measured at the lower of the original carrying amount of the asset and the maximum amount of consideration that the Group could be required to repay.

(b) Financial liabilities

Initial recognition, measurement and presentation

Financial liabilities are classified, at initial recognition, as financial liabilities at fair value through profit or loss, loans and borrowings, payables, or as derivatives designated as hedging instruments in an effective hedge, as appropriate.

All financial liabilities are recognised initially at fair value and, in the case of loans and borrowings and payables, net of directly attributable transaction costs.

The Group's financial liabilities include payables and accruals, borrowings and lease liabilities.

Subsequent measurement

For purposes of subsequent measurement, financial liabilities are classified in two categories:

- Financial liabilities at fair value through profit or loss
- Financial liabilities at amortised cost (loans and borrowings)

For the financial year ended 31 December 2024

2. ACCOUNTING POLICIES (CONT'D)

2.13 Financial instruments – initial recognition and subsequent measurement (cont'd)

(b) Financial liabilities (cont'd)

Subsequent measurement (cont'd)

Financial liabilities at fair value through profit or loss

Financial liabilities at fair value through profit or loss include financial liabilities held for trading and financial liabilities designated upon initial recognition as at fair value through profit or loss.

Financial liabilities are classified as held for trading if they are incurred for the purpose of repurchasing in the near term. This category also includes derivative financial instruments entered into by the Group that are not designated as hedging instruments in hedge relationships as defined by SFRS (I) 9. Separated embedded derivatives are also classified as held for trading unless they are designated as effective hedging instruments.

Gains or losses on liabilities held for trading are recognised in the statement of profit or loss.

Financial liabilities designated upon initial recognition at fair value through profit or loss are designated at the initial date of recognition, and only if the criteria in SFRS (I) 9 are satisfied. The Group has not designated any financial liability as at fair value through profit or loss.

Financial liabilities at amortised cost (loans and borrowings)

After initial recognition, interest-bearing loans and borrowings are subsequently measured at amortised cost using the EIR method. Gains and losses are recognised in profit or loss when the liabilities are derecognised as well as through the EIR amortisation process.

Amortised cost is calculated by taking into account any discount or premium on acquisition and fees or costs that are an integral part of the EIR. The EIR amortisation is included as finance costs in the statement of profit or loss.

This category generally applies to payables and accruals (Note 11), borrowings (Note 12) and lease liabilities (Note 10).

Derecognition

A financial liability is derecognised when the obligation under the liability is discharged or cancelled or expires.

When an existing financial liability is replaced by another from the same lender on substantially different terms, or the terms of an existing liability are substantially modified, such an exchange or modification is treated as the derecognition of the original liability and the recognition of a new liability. The difference in the respective carrying amounts is recognised in the statement of profit or loss.

(c) Offsetting of financial instruments

Financial assets and financial liabilities are offset and the net amount is reported in the consolidated statement of financial position if there is a currently enforceable legal right to offset the recognised amounts and there is an intention to settle on a net basis, to realise the assets and settle the liabilities simultaneously.

For the financial year ended 31 December 2024

2. ACCOUNTING POLICIES (CONT'D)

2.14 Cash and cash equivalents

Cash and cash equivalents comprise cash at bank and on hand and short-term highly liquid deposits with a maturity of one to three months (2023: one month), that are readily convertible to a known amount of cash and subject to an insignificant risk of changes in value. For the purpose of the consolidated statement of cash flows, cash and cash equivalents consist of cash and short-term deposits, as defined above, net of outstanding bank overdrafts as they are considered an integral part of the Group's cash management.

2.15 Impairment of financial assets

The Group recognises an allowance for ECLs for all debt instruments not held at fair value through profit or loss. ECLs are based on the difference between the contractual cash flows due in accordance with the contract and all the cash flows that the Group expects to receive, discounted at an approximation of the original effective interest rate. The expected cash flows will include cash flows from the sale of collateral held or other credit enhancements that are integral to the contractual terms.

ECLs are recognised in two stages. For credit exposures for which there has not been a significant increase in credit risk since initial recognition, ECLs are provided for credit losses that result from default events that are possible within the next 12-months (a 12-month ECL). For those credit exposures for which there has been a significant increase in credit risk since initial recognition, a loss allowance is required for credit losses expected over the remaining life of the exposure, irrespective of timing of the default (a lifetime ECL).

For trade receivables and contract assets, the Group applies a simplified approach in calculating ECLs. Therefore, the Group does not track changes in credit risk, but instead recognises a loss allowance based on lifetime ECLs at each reporting date. The Group has established a provision matrix that is based on its historical credit loss experience, adjusted for forward-looking factors specific to the debtors and the economic environment.

For debt instruments at fair value through OCI, the Group applies the low credit risk simplification. At every reporting date, the Group evaluates whether the debt instrument is considered to have low credit risk using all reasonable and supportable information that is available without undue cost or effort. In making that evaluation, the Group reassesses the internal credit rating of the debt instrument. In addition, the Group considers that there has been a significant increase in credit risk when the contractual payments are more than 30 days past due.

The Group considers a financial asset in default when contractual payments are 365 days past due. However, in certain cases, the Group may also consider a financial asset to be in default when internal or external information indicates that the Group is unlikely to receive the outstanding contractual amounts in full before taking into account any credit enhancements held by the Group. A financial asset is written off when there is no reasonable expectation of recovering the contractual cash flows.

2.16 Inventories

Inventories, comprising bunker stocks on board of vessels for consumption purposes and other spare parts, are stated at lower of cost and net realisable value. Cost is calculated using the first-in first-out method and comprises all costs of purchase, costs of conversion and other costs incurred in bringing the inventories to their present location and condition. Net realisable value is the estimated selling price in the ordinary course of business, less estimated costs necessary to make the sale.

When necessary, allowance is provided for damaged, obsolete and slow moving items to adjust the carrying value of inventories to the lower of cost and net realisable value.

For the financial year ended 31 December 2024

2. ACCOUNTING POLICIES (CONT'D)

2.17 Borrowing costs

Borrowing costs directly attributable to the acquisition, construction or production of an asset that necessarily takes a substantial period of time to get ready for its intended use or sale are capitalised as part of the cost of the asset. All other borrowing costs are expensed in the period in which they occur. Borrowing costs consist of interest and other costs that an entity incurs in connection with the borrowing of funds.

2.18 Provisions

Provisions are recognised when the Group has a present obligation (legal or constructive) as a result of a past event, it is probable that an outflow of resources embodying economic benefits will be required to settle the obligation and a reliable estimate can be made of the amount of the obligation. When the Group expects some or all of a provision to be reimbursed, for example, under an insurance contract, the reimbursement is recognised as a separate asset, but only when the reimbursement is virtually certain. The expense relating to a provision is presented in the statement of profit or loss net of any reimbursement.

If the effect of the time value of money is material, provisions are discounted using a current pre-tax rate that reflects, when appropriate, the risks specific to the liability. When discounting is used, the increase in the provision due to the passage of time is recognised as a finance cost.

2.19 Financial guarantee

A financial guarantee contract is a contract that requires the issuer to make specified payments to reimburse the holder for a loss it incurs because a specified debtor fails to make payment when due in accordance with the terms of a debt instrument.

Financial guarantees are recognised initially at fair value, adjusted for transaction costs that are directly attributable to the issuance of the guarantee. Subsequent to initial recognition, financial guarantees are recognised as income in the profit or loss over the period of the guarantee. If it is probable that the liability will be higher than the amount initially recognised less amortisation, the liability is recorded at the higher amount with the difference charged to the profit or loss.

2.20 Employee benefits

(a) Defined contribution plans

The Group participates in the national pension schemes as defined by the laws of the countries in which it has operations. In particular, the Singapore companies in the Group make contributions to the Central Provident Fund scheme in Singapore and the Malaysia companies in the Group make contributions to the Employee Provident Fund in Malaysia, both of which are defined contribution pension scheme. Contributions to defined contribution pension schemes are recognised as an expense in the period in which the related service is performed.

(b) Employee leave entitlements

Employee entitlements to annual leave are recognised as a liability when they are accrued to the employees. The undiscounted liability for leave expected to be settled wholly before twelve months after the end of the reporting period is recognised for services rendered by employees up to the end of the reporting period.

For the financial year ended 31 December 2024

2. ACCOUNTING POLICIES (CONT'D)

2.21 Other income

(a) Interest income

Interest income is accrued on a time basis, by reference to the principal outstanding and at the effective interest rate applicable.

(b) Dividend income

Dividend income is recognised when the shareholders' rights to receive payment have been established.

2.22 Revenue

Revenue is measured based on the consideration to which the Group expects to be entitled in exchange for transferring promised goods or services to a customer, excluding amounts collected on behalf of third parties.

Revenue is recognised when the Group satisfies a performance obligation by transferring a promised good or service to the customer, which is when the customer obtains control of the good or service. A performance obligation may be satisfied at a point in time or over time. The amount of revenue recognised is the amount allocated to the satisfied performance obligation.

(a) Charter hire

The Group's charter contracts consist of time charters and bare boat charters. In the case of time charter, revenue is separated into a lease component and a service component.

The lease component represents the lease of the vessel and is accounted for using the lease standard. Revenue from the chartering of vessels is recognised on a straight-line basis over the charter period.

The service component includes the provision of crew and other services under the time charter contracts. The Group separates the components by allocating the transaction price based on their relative stand-alone selling prices. Revenue from the provision of other ancillary services including crew and other marine ancillary services are recognised over time on a straight-line basis over the charter period.

(b) Management fee and agency fee

Management fee earned from rendering of services are recognised over the service period. Revenue from agency contracts are recognised at a point in time upon completion of the underlying transaction of which the agency fee is earned.

2.23 Taxes

(a) Current income tax

Current income tax assets and liabilities for the current and prior periods are measured at the amount expected to be recovered from or paid to the taxation authorities. The tax rates and tax laws used to compute the amount are those that are enacted or substantively enacted at the end of the reporting period in the countries where the Group operates and generates taxable income.

Current income taxes are recognised in profit or loss except to the extent that the tax relates to items recognised outside profit or loss, either in OCI or directly in equity. Management periodically evaluates positions taken in the tax returns with respect to situations in which applicable tax regulations are subject to interpretation and establishes provisions where appropriate.

For the financial year ended 31 December 2024

2. ACCOUNTING POLICIES (CONT'D)

2.23 Taxes (cont'd)

(b) Deferred tax

Deferred tax is provided using the liability method on temporary differences at the end of the reporting date between the tax bases of assets and liabilities and their carrying amounts for financial reporting purposes.

Deferred tax liabilities are recognised for all temporary differences, except:

- When the deferred tax liability arises from the initial recognition of goodwill or of an asset or liability in a transaction that is not a business combination and, at the time of the transaction, affects neither the accounting profit nor taxable profit or loss.
- In respect of taxable temporary differences associated with investments in subsidiaries, associates and
 interests in joint arrangements, when the timing of the reversal of the temporary differences can be
 controlled and it is probable that the temporary differences will not reverse in the foreseeable future.

Deferred tax assets are recognised for all deductible temporary differences, the carry forward of unused tax credits and unused tax losses, to the extent that it is probable that taxable profit will be available against which the deductible temporary differences, and the carry forward of unused tax credits and unused tax losses can be utilised except:

- When the deferred tax asset relating to the deductible temporary difference arises from the initial recognition of an asset or liability in a transaction that is not a business combination and, at the time of the transaction, affects neither the accounting profit nor taxable profit or loss; and
- In respect of deductible temporary differences associated with investments in subsidiaries, associates and interests in joint arrangements, deferred tax assets are recognised only to the extent that it is probable that the temporary differences will reverse in the foreseeable future and taxable profit will be available against which the temporary differences can be utilised.

The carrying amount of deferred tax assets is reviewed at the end of each reporting period and reduced to the extent that it is no longer probable that sufficient taxable profit will be available to allow all or part of the deferred tax asset to be utilised.

Unrecognised deferred tax assets are reviewed at the end of each reporting period and are recognised to the extent that it has become probable that future taxable profits will allow the deferred tax asset to be recovered.

Deferred tax assets and liabilities are measured at the tax rates that are expected to apply in the year when the asset is realised or the liability is settled, based on tax rates (and tax laws) that have been enacted or substantively enacted at the reporting date.

Deferred tax relating to items recognised outside profit or loss is recognised outside profit or loss. Deferred tax items are recognised in correlation to the underlying transaction either in OCI or directly in equity.

Tax benefits acquired as part of a business combination, but not satisfying the criteria for separate recognition at that date, are recognised subsequently if new information about facts and circumstances change. The adjustment is either treated as a reduction in goodwill (as long as it does not exceed goodwill) if it was incurred during the measurement period or recognised in profit or loss.

For the financial year ended 31 December 2024

2. ACCOUNTING POLICIES (CONT'D)

2.23 Taxes (cont'd)

(b) Deferred tax (cont'd)

The Group offsets deferred tax assets and deferred tax liabilities if and only if it has a legally enforceable right to set off current tax assets and current tax liabilities and the deferred tax assets and deferred tax liabilities relate to income taxes levied by the same taxation authority on either the same taxable entity or different taxable entities which intend either to settle current tax liabilities and assets on a net basis, or to realise the assets and settle the liabilities simultaneously, in each future period in which significant amounts of deferred tax liabilities or assets are expected to be settled or recovered.

(c) Sales tax

Revenues, expenses and assets are recognised net of the amount of sales tax except:

- When the sales tax incurred on a purchase of assets or services is not recoverable from the taxation authority, in which case, the sales tax is recognised as part of the cost of acquisition of the asset or as part of the expense item as applicable; and
- When receivables and payables are stated with the amount of sales tax included.

The net amount of sales tax recoverable from, or payable to, the taxation authority is included as part of receivables or payables in the statement of financial position.

2.24 Government grants

Government grants are recognised where there is reasonable assurance that the grant will be received and all attached conditions will be complied with. When the grant relates to an expense item, it is recognised as income on a systematic basis over the periods that the related costs, for which it is intended to compensate, are expensed. When the grant relates to an asset, it is recognised as income in equal amounts over the expected useful life of the related asset.

When the Group receives grants of non-monetary assets, the asset and the grant are recorded at nominal amounts and released to profit or loss over the expected useful life of the asset, based on the pattern of consumption of the benefits of the underlying asset by equal annual instalments.

2.25 Share capital and share issuance expenses

Proceeds from issuance of ordinary shares are recognised as share capital in equity. Incremental costs directly attributable to the issuance of ordinary shares are deducted against share capital.

2.26 Treasury shares

Own equity instruments that are reacquired (treasury shares) are recognised at cost and deducted from equity. No gain or loss is recognised in profit or loss on the purchase, sale, issue or cancellation of the Group's own equity instruments. Any difference between the carrying amount and the consideration, if reissued, is recognised in the share premium. Voting rights related to treasury shares are nullified for the Group and no dividends are allocated to them respectively.

For the financial year ended 31 December 2024

2. ACCOUNTING POLICIES (CONT'D)

2.27 Contingencies

A contingent liability is:

- (a) a possible obligation that arises from past events and whose existence will be confirmed only by the occurrence or non-occurrence of one or more uncertain future events not wholly within the control of the Group; or
- (b) a present obligation that arises from past events but is not recognised because:
 - (i) It is not probable that an outflow of resources embodying economic benefits will be required to settle the obligation; or
 - (ii) The amount of the obligation cannot be measured with sufficient reliability.

A contingent asset is a possible asset that arises from past events and whose existence will be confirmed only by the occurrence or non-occurrence of one or more uncertain future events not wholly within the control of the Group.

Contingent liabilities and assets are not recognised on the balance sheet of the Group, except for contingent liabilities assumed in a business combination that are present obligations and which the fair values can be reliably determined.

2.28 Related parties

A related party is defined as follows:

- (a) A person or a close member of that person's family is related to the Group and Company if that person; or
 - (i) Has control or joint control over the Company;
 - (ii) Has significant influence over the Company; or
 - (iii) Is a member of the key management personnel of the Group or Company or of a parent of the Company.
- (b) An entity is related to the Group and the Company if any of the following conditions applies; or
 - (i) The entity and the Company are members of the same group (which means that each parent, subsidiary and fellow subsidiary is related to the others);
 - (ii) One entity is an associate or joint venture of the other entity (or an associate or joint venture of a member of a group of which the other entity is a member).
 - (iii) Both entities are joint ventures of the same third party.
 - (iv) One entity is a joint venture of a third entity and the other entity is an associate of the third entity.
 - (v) The entity is a post-employment benefit plan for the benefit of employees of either the Company or an entity related to the Company. If the Company is itself such a plan, the sponsoring employers are also related to the Company.
 - (vi) The entity is controlled or jointly controlled by a person identified in (a).
 - (vii) A person identified in (a) (i) has significant influence over the entity or is a member of the key management personnel of the entity (or of a parent of the entity).

For the financial year ended 31 December 2024

2. ACCOUNTING POLICIES (CONT'D)

2.29 Climate-related matters

The Group considers climate-related matters in estimates and assumptions, where appropriate. This assessment includes a wide range of possible impacts on the group due to both physical and transition risks. Even though the Group believes its business model and products will still be viable after the transition to a low-carbon economy, climate-related matters increase the uncertainty in estimates and assumptions underpinning several items in the financial statements. Even though climate-related risks might not currently have a significant impact on measurement, the Group is closely monitoring relevant changes and developments, such as new climate-related legislation. The items and considerations that are most directly impacted by climate-related matters are:

- Useful life of property, plant and equipment. When reviewing the residual values and expected useful lives
 of assets, the Group considers climate-related matters, such as climate-related legislation and regulations
 that may restrict the use of assets or require significant capital expenditures.
- Impairment of non-financial assets. The value-in-use may be impacted in several different ways by transition risk in particular, such as climate-related legislation and regulations and changes in demand for the Group's products and services.

2.30 Events after the reporting period

If the Group receives information after the reporting period, but prior to the date of authorisation for issue about conditions that existed at the end of the reporting period, it will assess whether the information affects the amounts that is recognised in its consolidated financial statements. The Group will adjust the amounts recognised in its financial statements to reflect any adjusting events after the reporting period and update the disclosures that relate to those conditions in light of the new information. For non-adjusting events after the reporting period, the Group will not change the amounts recognised in its consolidated financial statements, but will disclose the nature of the non-adjusting event and an estimate of its financial effect, or a statement that such an estimate cannot be made, if applicable.

3. SIGNIFICANT ACCOUNTING JUDGEMENTS AND ESTIMATES

The preparation of the Group's consolidated financial statements requires management to make judgements, estimates and assumptions that affect the reported amounts of revenues, expenses, assets and liabilities and the accompanying disclosures, and the disclosure of contingent liabilities. Uncertainty about these assumptions and estimates could result in outcomes that require a material adjustment to the carrying amount of the asset or liability affected in the future periods.

3.1 Judgements made in applying accounting policies

Management is of the opinion that there were no significant judgements made in applying the accounting policies in the consolidated financial statements.

3.2 Key sources of estimation uncertainty

The key assumptions concerning the future and other key sources of estimation uncertainty at the reporting date, that have a significant risk of causing a material adjustment to the carrying amounts of assets and liabilities within the next financial year, are described below. The Group based its assumptions and estimates on parameters available when the consolidated financial statements were prepared. Existing circumstances and assumptions about future developments, however, may change due to market changes or circumstances arising beyond the control of the Group. Such changes are reflected in the assumption when they occur.

For the financial year ended 31 December 2024

3. SIGNIFICANT ACCOUNTING JUDGEMENTS AND ESTIMATES (CONT'D)

3.2 Key sources of estimation uncertainty (cont'd)

(a) Impairment of vessels

The carrying amounts of the Group's vessels are reviewed at the end of the reporting period to determine whether there is any indication that those vessels have suffered an impairment loss or previously recognised impairment loss has reversed. In determining the impairment loss or reversal to be recorded for the Group's vessels, management has computed the value in use and considered the respective CGUs of the Group in deriving the recoverable amount of the Group's vessels that are compared against their carrying amount.

Each vessel is defined as a CGU due to the contractual arrangements entered into with the respective charterparties.

In the current year, management computed the value in use by estimating the future cash flows expected to be generated by the vessels based on the discount rate of 12.00% per annum (2023: 12.00% per annum) which reflects the current market assessment of the time value of money and the risks specific to the Group.

The calculation of value in use for the Group's vessels is most sensitive to the following assumptions that are subject to estimation uncertainty:

- Gross margins
- Discount rate
- Daily charter rates and growth rates
- Expected vessel utilisation rates
- Drydocking expenditure and residual values
- For a vessel subject to legal proceedings (Note 9), the expected timing and probability of the resolution of the legal proceedings, the Group's repossession of the vessel and the expenditures and exposure to losses involved

Based on the above internal and external sources of information, management has carried out a review of the recoverable amount of the Group's vessels.

For 4 out of 5 of the Group's wholly owned vessels, no impairment loss or reversal was recognised for the financial years ended 31 December 2024 and 2023. For the remaining vessel that is subject to legal proceedings disclosed in Note 9, due to the unavailability of this vessel for chartering operations until completion of the legal proceedings and the additional incidental and maintenance expenditures required, the Group recognised an impairment loss of US\$3,100,000 in the financial year ended 31 December 2023 as the carrying amount of this vessel was in excess of its recoverable amount. No further impairment loss or reversal was recognised for the current financial year. The vessel is in the support of offshore oil and gas industry operating segment.

The recoverable amount of vessels is most sensitive to the forecasted charter rate and expected vessel utilisation rate used in the value in use model. If both the forecasted charter rate and vessel utilisation rate decrease by 5%, an impairment loss of US\$4,861,000 (2023: US\$1,250,000) will need to be recognised. Additionally, for the vessel which is subject to legal proceedings, a significant change to the expected timing of the resolution of the legal proceedings and the Group's repossession of the vessel would affect its recoverable amount.

The carrying amounts of the Group's and Company's vessels at the end of the reporting period are disclosed in Note 9.

For the financial year ended 31 December 2024

3. SIGNIFICANT ACCOUNTING JUDGEMENTS AND ESTIMATES (CONT'D)

3.2 Key sources of estimation uncertainty (cont'd)

(b) Useful lives and residual value of vessels

The cost of vessels is depreciated on a straight-line basis over their estimated economic useful lives. The Group reviews the estimated useful lives and residual value of its vessels at the start of each reporting period. In determining the residual values and useful lives of vessels, management considers factors such as market prices of used vessels, expected usage levels, maintenance and repair cost, technical or commercial obsolescence. Changes in these factors could potentially impact the economic useful lives and residual value of these assets, and thereby resulting in changes in future depreciation charges. Such changes are accounted for prospectively.

The carrying amount of the Group's vessels are disclosed in Note 9.

(c) Provision for expected credit losses on trade receivables

The Group uses a provision matrix to calculate ECL for trade receivables. The provision rates are based on days past due for groupings of various customer segments that have similar loss patterns.

The provision matrix is initially based on the Group's historical observed default rates. The Group will calibrate the matrix to adjust historical credit loss experience with forward-looking information. At every reporting date, historical default rates are updated and changes in the forward-looking estimates are analysed.

The assessment of the correlation between historical observed default rates, forecast economic conditions and ECLs is a significant estimate. The amount of ECLs is sensitive to changes in circumstances and of forecast economic conditions. The Group's historical credit loss experience and forecast of economic conditions may also not be representative of customer's actual default in the future. The information about the ECLs on the Group's trade receivables is disclosed in Note 5.

The carrying amount of trade receivables as at 31 December 2024 is U\$\$2,516,000 (2023: U\$\$5,633,000).

(d) Allowance for expected credit losses on amounts due from subsidiary companies and loan to associated company

When measuring ECL, the Group assessed the latest performance and financial position of the counterparties, adjusted for the future outlook of the industry in which the counterparties operate in. Loss given default is an estimate of the loss arising on default. It is based on the difference between the contractual cash flows due and those that the Group expects to recover. Probability of default constitutes a key input in measuring ECL. Probability of default is an estimate of the likelihood of default over a given time horizon, the calculation of which includes assumptions and expectations of future conditions.

The information about the ECLs on the Group's trade receivables is disclosed in Note 5.

(e) Impairment of investment in subsidiaries

The Company assesses at each reporting date whether there is any objective evidence that the interests in subsidiaries are impaired. To determine whether there is objective evidence of impairment, the Company considers factors such as the industry performance, technology changes, operating and financing cash flows. Management will also consider the financial condition and business prospects of the interest.

Where there is objective evidence of impairment, the recoverable amounts are estimated based on the forecasted performance of the subsidiaries. The carrying amounts of the Company's investment in subsidiaries at the reporting date are disclosed in Note 7.

For the financial year ended 31 December 2024

4. CASH AND CASH EQUIVALENTS

		Group		ompany
	2024	2023	2024	2023
	US\$'000	US\$'000	US\$'000	US\$'000
Cash on hand	18	32	_	_
Cash at bank	6,329	3,694	1,754	452
Short-term deposits	1,500	1,000	1,500	1,000
·	7,847	4,726	3,254	1,452

Cash at banks earns interest at floating rates based on daily bank deposit rates. Short-term deposits are made for periods of one to three months, depending on the immediate cash requirements of the Group, and earn interest at the respective short-term deposit rates ranging from 4.02% to 5.04% (2023: 4.09% to 5.04%) per annum.

5. TRADE AND OTHER RECEIVABLES

	Group		Company	
	2024	2023	2024	2023
	US\$'000	US\$'000	US\$'000	US\$'000
Trade and other receivables (current):				
Trade receivables	2,311	5,404	_	_
Amounts due from related parties (trade)	_	_	_	_
Amounts due from related parties (non-trade)	_	_	_	_
Amounts due from related companies (trade)	205	_	_	_
Amounts due from associated companies (trade)	_	229	_	_
Amounts due from associated company (non-trade)	369	271	1	1
Amounts due from subsidiary company (trade)	_	_	370	_
Amounts due from subsidiary companies (non-trade)	_	_	17,084	14,794
Other receivables	356	114	228	29
Goods and services tax ("GST") recoverable	27	3	15	3
Income tax recoverable	243	_	_	_
Dividend receivable from subsidiary companies	_	_	_	8,500
	3,511	6,021	17,698	23,327
Other receivables (non-current):				
			7.076	1 676
Amounts due from subsidiary company (non-trade)			7,936	4,676
Total trade and other receivables (excluding GST				
recoverable and income tax recoverable)	3,241	6,018	25,619	28,000
Add: Cash and cash equivalents (Note 4)	7,847	4,726	3,254	1,452
Add: Loan to associated company (Note 6)	2,592	3,027	-	_
Total financial assets carried at amortised cost	13,680	13,771	28,873	29,452

Trade receivables are non-interest bearing and are generally on 30 to 90 days' terms. They are recognised at their original invoice amounts which represent their fair values on initial recognition.

As at 31 December 2024, included in other receivables are advances of US\$9,000 (2023: US\$14,000) paid to vessel management agents of the Group.

Amounts due from associated companies are unsecured, interest-free and repayable on demand except for those disclosed in Note 6.

For the financial year ended 31 December 2024

5. TRADE AND OTHER RECEIVABLES (CONT'D)

Amounts due from subsidiary companies

At the Company level, amounts due from subsidiary companies are unsecured, interest-free and repayable on demand except for an amount of US\$525,000 (2023: US\$525,000) which bears interest at 8.04% (2023: 8.04%) per annum and is repayable over a period of 1 year (2023: 2 years), an amount of US\$4,676,000 (2023: US\$6,000,000) which bears interest at 6.5% (2023: 6.5%) per annum and is repayable over a period of 4 years (2023: 5 years) and an amount of US\$5,535,000 (2023: US\$Nil) which bears interest at 6.5% (2023: Nil%) per annum and is repayable over a period of 5 years (2023: Nil years). In view of uncertainties in collectability, the Company did not recognise interest income from the amount of US\$525,000 (2023: US\$525,000) in the financial year ended 31 December 2024 and 2023.

During the financial year ended 31 December 2023, the Company waived off an amount of US\$36,000 due from subsidiary companies.

Amounts due from related parties

Related parties refer to the Company's substantial shareholder, Falcon Energy Group Limited and its related companies.

Amounts due from related parties are unsecured, interest-free and repayable on demand except for an amount of US\$4,100,000 (2023: US\$4,100,000) which bears interest at 4.30% (2023: 4.30%) per annum due from Falcon Energy Group Limited. In view of uncertainties in collectability, the Group did not recognise this interest income in the financial years ended 31 December 2024 and 2023.

As at 31 December 2024, the Group has made cumulative allowances for doubtful debts for the other receivables due from Falcon Energy Group Limited and its related companies amounting to US\$8,557,000 (2023: US\$8,557,000) out of gross amounts amounting to US\$8,557,000 (2023: US\$8,557,000).

Expected credit loss on trade receivables due from third parties

The Group provides for lifetime expected credit losses for all trade receivables using a provision matrix. The basis of determination of loss allowance are disclosed in Note 22(a).

	Gross amount US\$'000	Group Loss allowance US\$'000	Carrying amount US\$'000
2024			
Current	1,018	_	1,018
< 3 months past due	1,110	_	1,110
3 to 6 months past due	1,018	(835)	183
6 to 12 months past due	_	_	_
>12 months past due	7,553	(7,553)	
	10,699	(8,388)	2,311
2023			
Current	4,097	_	4,097
< 3 months past due	1,186	_	1,186
3 to 6 months past due	112	_	112
6 to 12 months past due	627	(618)	9
>12 months past due	7,059	(7,059)	
	13,081	(7,677)	5,404

For the financial year ended 31 December 2024

5. TRADE AND OTHER RECEIVABLES (CONT'D)

Receivables that are impaired

The Group's trade receivables that are impaired at the end of the reporting period and the movement of the allowance for expected credit losses are as follows:

	Group		
	2024 US\$'000	2023 US\$'000	
	033,000	033,000	
Nominal amounts			
Trade receivables	10,699	13,081	
Amount due from related parties (trade)	1,672	1,672	
Amount due from related parties (non-trade)	6,885	6,885	
Amount due from related companies (trade)	205	_	
Amount due from associated company (trade)	_	229	
Amount due from associated company (non-trade)	369	271	
Other receivables	356	114	
GST recoverable	27	3	
Income tax recoverable	243		
	20,456	22,255	
Less: allowances for expected credit losses on:			
Trade receivables	(8,388)	(7,677)	
Amount due from related parties (trade)	(1,672)	(1,672)	
Amount due from related parties (non-trade)	(6,885)	(6,885)	
	(16,945)	(16,234)	
Carrying amount of trade and other receivables	3,511	6,021	

	Group		
	2024	2023	
	US\$'000	US\$'000	
Movement in allowance accounts:			
At 1 January	16,234	17,817	
Charge for the year	835	1,465	
Write-back	(133)	(365)	
Write-off	_	(2,683)	
Effects of exchange rate differences	9	_	
At 31 December	16,945	16,234	

Trade and other receivables that are individually determined to be impaired at the end of the reporting period relate to debtors that are in significant financial difficulties and have defaulted on payments. These receivables are not secured by any collateral or credit enhancements.

For the financial year ended 31 December 2024

6. LOAN TO ASSOCIATED COMPANY

		Group
	2024	2023
	U\$\$'000	US\$'000
Loan to associated company	3,818	4,253
Less: Allowance for expected credit losses	(1,226)	(1,226)
	2,592	3,027
Movement in allowance account:		
At 1 January and 31 December	1,226	1,226

The loan to associated company is unsecured and bears interest at 4.26% (2023: 4.26%) per annum. During the year, the Group received US\$435,000 (2023: US\$431,000) from associated company. In view of uncertainties in collectability, the Group did not recognise this interest income in the financial year ended 31 December 2024 and 2023.

7. SUBSIDIARY COMPANIES

	Со	Company	
	2024	2023	
	US\$'000	US\$'000	
Unquoted equity shares, at cost	8,751	8,751	
Amounts due from subsidiaries*	3,710	3,710	
Less: Allowance for impairment	(3,757)	(3,757)	
	8,704	8,704	

^{*} Settlement of the amounts due from subsidiaries is at the discretion of the subsidiaries. Consequentially, these amounts form part of the Company's net investment in the subsidiaries.

Movement in allowance account

		Company	
	2024	2023	
	US\$'000	US\$'000	
At 1 January and 31 December	3,757	3,757	

Transactions between the Company and its subsidiaries have been eliminated on consolidation and are disclosed in Note 24.

For the financial year ended 31 December 2024

7. SUBSIDIARY COMPANIES (CONT'D)

Details of the Company's subsidiaries at the end of the financial year are as follows:

	Countries of incorporation and operations	Propor owne interest a power 2024 %	rship nd voting	Principal activities
Held by the Company				
CHO Ship Management Pte. Ltd. (a)	Singapore	100	100	Ship management and investment holding
Delaware Marine Pte Ltd ^(a)	Singapore	100	100	Investment holding
Sea Glory Private Limited ^(a)	Singapore	100	100	Ship owning and chartering
Garo Pte. Ltd. ^(a)	Singapore	100	100	Ship owning and chartering
Offshore Gold Shipping Pte Ltd ^(a)	Singapore	100	100	Ship owning and chartering
Pembrooke Marine Pte Ltd(a)	Singapore	100	100	Ship owning and chartering
Venture Offshore Pte. Ltd.(a)	Singapore	100	100	Ship owning and chartering
CHO Investment Pte. Ltd. ^(a)	Singapore	100	100	Investment holding
Held by CHO Ship Management Pte. Ltd.				
High Majestic Sdn. Bhd. (b)(c)	Malaysia	49	49	Ship owning and chartering
Held by Delaware Marine Pte Ltd				
Pearl Marine Pte. Ltd. ^(b)	Malaysia	100	100	Ship owning and chartering
Held by CHO Investment Pte. Ltd.				
Interseas Sdn. Bhd. (b)	Malaysia	29	29	Ship owning and chartering
Sea Offshore Assets Sdn. Bhd. (b)(c)	Malaysia	49	49	Trading, ship owning and chartering
Green Ocean Assets Sdn. Bhd. ^{(b)(c)}	Malaysia	49	-	Trading, ship owning and chartering
Held by Sea Offshore Assets Sdn. Bhd.				
Interseas Sdn. Bhd. ^(b)	Malaysia	51	51	Ship owning and chartering

<u>Notes</u>

On 23 August 2023, Interseas Sdn. Bhd. ("Interseas") issued 250,000 new shares at RM1 per share. The result of the share issuance had no impact on the Group's effective ownership interest in Interseas.

On 18 January 2024, the Group incorporated a wholly-owned subsidiary, Green Ocean Assets in Malaysia. The investment in Green Ocean Assets amounted to RM1 (approximately US\$0.22).

On 13 March 2024, Green Ocean Assets issued 99,999 new shares at RM1 per share. The result of the share issuance diluted the Group's effective ownership interest in Green Ocean Assets from 100% to 49%. The Group continues to have control over Green Ocean Assets due to the power to control the financial and operating policies of Green Ocean Assets by virtue of it having majority Directors on Green Ocean Assets' Board.

⁽a) Audited by Ernst & Young LLP, Singapore.

⁽b) Audited by member firms of Ernst & Young Global in the respective countries.

High Majestic Sdn. Bhd. ("High Majestic"), Sea Offshore Assets Sdn. Bhd. ("Sea Offshore Assets") and Green Ocean Assets Sdn. Bhd. ("Green Ocean Assets") are deemed to be subsidiaries as the Company has power to control the financial and operating policies of High Majestic, Sea Offshore Assets and Green Ocean Assets.

For the financial year ended 31 December 2024

8. ASSOCIATED COMPANIES

Details of the Group's associates at the end of the financial year are as follows:

Name	Country of incorporation	Principal activities	Proportion (%) of ownership interest	
			2024	2023
			%	%
Held by the Company Gemini Sprint Sdn. Bhd. ^(a)	Malaysia	Dormant	-	49
<u>Held by Venture Offshore Pte. Ltd.</u> PT Bahtera Nusantara Indonesia ^(b)	Indonesia	Ship owning and chartering	49	49

a) Audited by other CPA firms in Malaysia

Gemini Sprint Sdn. Bhd. has been liquidated pursuant to members' voluntary liquidation in 2024.

In accordance with the requirements of Rules 715 and 716 of the SGX-ST Listing Manual, the directors of the Company and the ARMC, having reviewed the appointment of different auditors for the Group's significant associate, are satisfied that the appointment would not compromise the standard and effectiveness of the audit of the Group.

The accumulated losses of an associated company in excess of the Group's interest in that associated company which is not included in these financial statements using equity method of accounting amounted to US\$147,000 (2023: US\$307,000).

Aggregate information about the Group's investments in associated companies that are not individually material are as follows:

	2024 US\$'000	2023 US\$'000
Profit after tax, representing total comprehensive income		_

Summarised balance sheet

The summarised financial information in respect of PT Bahtera Nusantara Indonesia, based on its IFRS financial statements and a reconciliation with the carrying amount of the investment in the consolidated financial statements are as follows:

		PT Bahtera Nusantara Indonesia	
	2024	2023	
	US\$'000	US\$'000	
Current assets	2,012	3,467	
Non-current assets	6,851	7,305	
Total assets	8,863	10,772	
Current liabilities	9,164	11,399	
Total liabilities	9,164	11,399	
Net liabilities	(301)	(627)	
Proportion of the Group's ownership	49%	49%	
Carrying amount of the investment			

⁽b) Audited by other CPA firm in Indonesia

For the financial year ended 31 December 2024

8. ASSOCIATED COMPANIES (CONT'D)

Summarised statement of comprehensive income

		PT Bahtera Nusantara Indonesia	
	2024	2023	
	US\$'000	US\$'000	
Revenue	3,545	3,361	
Operating expenses	(3,062)	(3,057)	
Other expenses	(156)	(301)	
Other income	42	2	
Profit before tax	369	5	
Income tax expense	(43)	(53)	
Profit/(loss) after tax	326	(48)	
Group's share of results for the year			

9. FIXED ASSETS

Cost: Balance at 1 January 2023 122,980 8,531 305 229 132,045 Additions - 1,797 8 563* 2,368 Disposals - (965) (11) - (976) Transfer from construction in progress 39 - - (59) - Balance at 31 December 2023 302 753 133,437 Additions - - 29 3,887* 3,916 Disposals - - 29 3,887* 3,916 Disposals - - - 29 3,887* 3,916 Transfer from construction in progress - - - 29 3,887* 3,916 Transfer from construction in progress - - - 29 3,887* 3,916 Transfer from construction in progress - - 16,588 (24) - 1,662 Transfer from construction in progress - - 8,531		Vessels US\$'000	Drydocking expenditure US\$'000	Furniture, fittings and equipment US\$'000	Construction in progress US\$'000	Total US\$'000
Balance at 1 January 2023 122,980 8,531 305 229 132,045 Additions - 1,797 8 563* 2,368 Disposals - (965) (11) - (976) Transfer from construction in progress 39 - - (39) - Balance at 31 December 2023 123,019 9,363 302 753 133,437 Additions - - - 29 3,887* 3,916 Disposals - (1,638) (24) - (1,662) Transfer from construction in progress - 3,452 - (3,452) - Balance at 31 December 2024 123,019 11,177 307 1,188 135,691 Accumulated depreciation: Balance at 1 January 2023 57,020 5,985 282 - 63,287 Depreciation 3,598 1,126 19 - 4,743 Disposals - (965) (11) - (976) Balance at 31 December 2023 - (965) (11) - 67,054 Depreciation 3,274 1,653 12 - 4,939 Disposals - <td>Group</td> <td></td> <td></td> <td></td> <td></td> <td></td>	Group					
Additions - 1,797 8 563* 2,368 Disposals - (965) (11) - (976) Transfer from construction in progress 39 - - (39) - Balance at 31 December 2023 and 1 January 2024 123,019 9,363 302 753 133,437 Additions - - 29 3,887* 3,916 Disposals - (1,638) (24) - (1,662) Transfer from construction in progress - 3,452 - (3,452) - Balance at 31 December 2024 123,019 11,177 307 1,188 135,691 Accumulated depreciation: Balance at 1 January 2023 57,020 5,985 282 - 63,287 Depreciation 3,598 1,126 19 - 4,743 Disposals - (965) (11) - (976) Balance at 31 December 2023 - (60,618 6,146 290 - 67,054 Depreciation 3,274 1,653 12 - 4,939 Disposals - (1,638) (18) - (1,656) Balance at	Cost:					
Disposals - (965) (11) - (976) Transfer from construction in progress 39 - - (39) - Balance at 31 December 2023 302 753 133,437 Additions - - 29 3,887* 3,916 Disposals - (1,638) (24) - (1,662) Transfer from construction in progress - 3,452 - (3,452) - Balance at 31 December 2024 123,019 11,177 307 1,188 135,691 Accumulated depreciation: Balance at 1 January 2023 57,020 5,985 282 - 63,287 Depreciation 3,598 1,126 19 - 4,743 Disposals - (965) (11) - (976) Balance at 31 December 2023 - (965) (11) - (976) Balance at 31 December 2024 63,892 6,161 284 - 70,337		122,980	- ,			
Transfer from construction in progress 39 - - (39) - Balance at 31 December 2023 and 1 January 2024 123,019 9,363 302 753 133,437 Additions - - 29 5,887* 3,916 Disposals - (1,638) (24) - (1,662) Transfer from construction in progress - 3,452 - (3,452) - Balance at 31 December 2024 123,019 11,177 307 1,188 135,691 Accumulated depreciation: Balance at 1 January 2023 57,020 5,985 282 - 63,287 Depreciation 3,598 1,126 19 - 4,743 Disposals - (965) (11) - (976) Balance at 31 December 2023 - 60,618 6,146 290 - 67,054 Depreciation 3,274 1,653 12 - 4,939 Disposals - (1,638)		_		_	563*	,
Balance at 31 December 2023 and 1 January 2024 123,019 9,363 302 753 133,437 Additions 29 3,887* 3,916 Disposals - (1,638) (24) - (1,662) Transfer from construction in progress - 3,452 - (3,452) - Balance at 31 December 2024 123,019 11,177 307 1,188 135,691 Accumulated depreciation: Balance at 1 January 2023 57,020 5,985 282 - 63,287 Depreciation 3,598 1,126 19 - 4,743 Disposals - (965) (11) - (976) Balance at 31 December 2023 and 1 January 2024 60,618 61,146 290 - 67,054 Depreciation 13,274 1,653 12 - 4,939 Disposals - (1,638) 18 - (1,656) Balance at 31 December 2024 63,892 6,161 284 - 70,337 Accumulated impairment: Balance at 1 January 2023 23,564 23,564 Impairment 3,100 3,100 Balance at 31 December 2023, 1 January 2024 and 31 December 2024 26,664 Carrying amount: Balance at 31 December 2024 53,2463 5,016 23 1,188 38,690		-	(965)	(11)	(70)	(9/6)
and 1 January 2024 123,019 9,363 302 753 133,437 Additions — — — 29 3,887* 3,916 Disposals — (1,638) (24) — (1,662) Transfer from construction in progress — 3,452 — (3,452) — Balance at 31 December 2024 123,019 11,177 307 1,188 135,691 Accumulated depreciation: Balance at 1 January 2023 57,020 5,985 282 — 63,287 Depreciation 3,598 1,126 19 — 4,743 Disposals — (965) (11) — (976) Balance at 31 December 2023 60,618 6,146 290 — 67,054 Depreciation 3,274 1,653 12 — 4,939 Disposals — (1,638) (18) — (1,656) Balance at 31 December 2024 63,892 6,161 284 — 70,337 Accumulated impairment: Balance at 31 De		39			(39)	
Additions - - 29 3,887* 3,916 Disposals - (1,638) (24) - (1,662) Transfer from construction in progress - 3,452 - (3,452) - Balance at 31 December 2024 123,019 11,177 307 1,188 135,691 Accumulated depreciation: Balance at 1 January 2023 57,020 5,985 282 - 63,287 Depreciation 3,598 1,126 19 - 4,743 Disposals - (965) (11) - (976) Balance at 31 December 2023 - (965) (11) - (976) Balance at 31 December 2024 60,618 6,146 290 - 67,054 Depreciation 3,274 1,653 12 - 4,939 Disposals - (1,638) (18) - (1,656) Balance at 31 December 2024 63,892 6,161 284 - 70,337		127.010	0.767	702	757	177 /177
Disposals - (1,638) (24) - (1,662) Transfer from construction in progress - 3,452 - (3,452) - Balance at 31 December 2024 123,019 11,177 307 1,188 135,691 Accumulated depreciation: Balance at 1 January 2023 57,020 5,985 282 - 63,287 Depreciation 3,598 1,126 19 - 4,743 Disposals - (965) (11) - (976) Balance at 31 December 2023 - (965) (11) - 67,054 Depreciation 3,274 1,653 12 - 4,939 Disposals - (1,638) (18) - (1,656) Balance at 31 December 2024 63,892 6,161 284 - 70,337 Accumulated impairment: Balance at 31 December 2023, 3,100 - - - 23,564 Impairment 3,100 <t< td=""><td><u>.</u></td><td>123,019</td><td>9,303</td><td></td><td></td><td> ,</td></t<>	<u>.</u>	123,019	9,303			,
Transfer from construction in progress Balance at 31 December 2024 - 3,452 - (3,452) - Accumulated depreciation: Balance at 1 January 2023 57,020 5,985 282 - 63,287 Depreciation 3,598 1,126 19 - 4,743 Disposals - (965) (11) - (976) Balance at 31 December 2023 - (965) (11) - 67,054 Depreciation 3,274 1,653 12 - 4,939 Disposals - (1,638) (18) - (1,656) Balance at 31 December 2024 63,892 6,161 284 - 70,337 Accumulated impairment: Balance at 1 January 2023 23,564 - - - 23,564 Impairment 3,100 - - - 3,100 Balance at 31 December 2024 26,664 - - - - 26,664 Carrying amount: <td></td> <td>_</td> <td>(1.638)</td> <td></td> <td>5,007</td> <td>-</td>		_	(1.638)		5,007	-
Accumulated depreciation: Balance at 1 January 2023 57,020 5,985 282 - 63,287 Depreciation 3,598 1,126 19 - 4,743 Disposals - (965) (11) - (976) Balance at 31 December 2023 and 1 January 2024 60,618 6,146 290 - 67,054 Depreciation 3,274 1,653 12 - 4,939 Disposals - (1,638) (18) - (1,656) Balance at 31 December 2024 63,892 6,161 284 - 70,337 Accumulated impairment: Balance at 1 January 2023 23,564 - - - 23,564 Impairment 3,100 - - - 3,100 Balance at 31 December 2023, - - - - 26,664 Carrying amount: Balance at 31 December 2024 32,463 5,016 23 1,188 38,690	·	_		(= :,	(3.452)	(1,001)
Balance at 1 January 2023 57,020 5,985 282 – 63,287 Depreciation 3,598 1,126 19 – 4,743 Disposals – (965) (11) – (976) Balance at 31 December 2023 – (60,618 6,146 290 – 67,054 Depreciation 3,274 1,653 12 – 4,939 Disposals – (1,638) (18) – (1,656) Balance at 31 December 2024 63,892 6,161 284 – 70,337 Accumulated impairment: Balance at 1 January 2023 23,564 – – – 23,564 Impairment 3,100 – – – 3,100 Balance at 31 December 2023, 26,664 – – – – 26,664 Carrying amount: Balance at 31 December 2024 32,463 5,016 23 1,188 38,690		123,019		307		135,691
Balance at 1 January 2023 57,020 5,985 282 – 63,287 Depreciation 3,598 1,126 19 – 4,743 Disposals – (965) (11) – (976) Balance at 31 December 2023 – (60,618 6,146 290 – 67,054 Depreciation 3,274 1,653 12 – 4,939 Disposals – (1,638) (18) – (1,656) Balance at 31 December 2024 63,892 6,161 284 – 70,337 Accumulated impairment: Balance at 1 January 2023 23,564 – – – 23,564 Impairment 3,100 – – – 3,100 Balance at 31 December 2023, 26,664 – – – – 26,664 Carrying amount: Balance at 31 December 2024 32,463 5,016 23 1,188 38,690						
Depreciation 3,598 1,126 19 - 4,743 Disposals - (965) (11) - (976) Balance at 31 December 2023 - 60,618 6,146 290 - 67,054 Depreciation 3,274 1,653 12 - 4,939 Disposals - (1,638) (18) - (1,656) Balance at 31 December 2024 63,892 6,161 284 - 70,337 Accumulated impairment: Balance at 1 January 2023 23,564 - - - 23,564 Impairment 3,100 - - - 3,100 Balance at 31 December 2023, 26,664 - - - - 26,664 Carrying amount: Balance at 31 December 2024 32,463 5,016 23 1,188 38,690	•					
Disposals - (965) (11) - (976) Balance at 31 December 2023 and 1 January 2024 60,618 6,146 290 - 67,054 Depreciation 3,274 1,653 12 - 4,939 Disposals - (1,638) (18) - (1,656) Balance at 31 December 2024 63,892 6,161 284 - 70,337 Accumulated impairment: Balance at 1 January 2023 23,564 - - - 23,564 Impairment 3,100 - - - 3,100 Balance at 31 December 2023, - - - - 26,664 Carrying amount: Balance at 31 December 2024 32,463 5,016 23 1,188 38,690					_	
Balance at 31 December 2023 and 1 January 2024 60,618 6,146 290 - 67,054 Depreciation 3,274 1,653 12 - 4,939 Disposals - (1,638) (18) - (1,656) Balance at 31 December 2024 63,892 6,161 284 - 70,337 Accumulated impairment: Balance at 1 January 2023 23,564 23,564 Impairment 3,100 3,100 Balance at 31 December 2024 26,664 26,664 Carrying amount: Balance at 31 December 2024 32,463 5,016 23 1,188 38,690	·	3,598	,		_	,
and 1 January 2024 60,618 6,146 290 - 67,054 Depreciation 3,274 1,653 12 - 4,939 Disposals - (1,638) (18) - (1,656) Balance at 31 December 2024 63,892 6,161 284 - 70,337 Accumulated impairment: Balance at 1 January 2023 23,564 - - - - 23,564 Impairment 3,100 - - - 3,100 Balance at 31 December 2023, 26,664 - - - - 26,664 Carrying amount: Balance at 31 December 2024 32,463 5,016 23 1,188 38,690	·		(965)	(11)		(976)
Depreciation 3,274 1,653 12 – 4,939 Disposals – (1,638) (18) – (1,656) Balance at 31 December 2024 63,892 6,161 284 – 70,337 Accumulated impairment: Balance at 1 January 2023 23,564 – – – – 23,564 Impairment 3,100 – – – – 3,100 Balance at 31 December 2023, 1 January 2024 and 31 December 2024 26,664 – – – – 26,664 Carrying amount: Balance at 31 December 2024 32,463 5,016 23 1,188 38,690		60 61 9	6 1 4 6	200		67.054
Disposals - (1,638) (18) - (1,656) Balance at 31 December 2024 63,892 6,161 284 - 70,337 Accumulated impairment: Balance at 1 January 2023 23,564 - - - - 23,564 Impairment 3,100 - - - 3,100 Balance at 31 December 2023, - - - - 26,664 Carrying amount: Balance at 31 December 2024 32,463 5,016 23 1,188 38,690					_	
Balance at 31 December 2024 63,892 6,161 284 - 70,337 Accumulated impairment: Balance at 1 January 2023 23,564 - - - 23,564 Impairment 3,100 - - - 3,100 Balance at 31 December 2023, - - - - 26,664 Carrying amount: - - - - 26,664 Balance at 31 December 2024 32,463 5,016 23 1,188 38,690	•	J,Z/ 4	•		_	-
Accumulated impairment: Balance at 1 January 2023 23,564 - - - 23,564 Impairment 3,100 - - - 3,100 Balance at 31 December 2023, - - - - 26,664 Carrying amount: - - - - 26,664 Balance at 31 December 2024 32,463 5,016 23 1,188 38,690	•	63,892			_	
Balance at 1 January 2023 23,564 - - - 23,564 Impairment 3,100 - - - 3,100 Balance at 31 December 2023, - - - - - 26,664 Carrying amount: - - - - - 26,664 Balance at 31 December 2024 32,463 5,016 23 1,188 38,690						
Impairment 3,100 - - - - 3,100 Balance at 31 December 2023, 1 January 2024 and 31 December 2024 26,664 - - - - 26,664 Carrying amount: Balance at 31 December 2024 32,463 5,016 23 1,188 38,690						
Balance at 31 December 2023, 1 January 2024 and 31 December 2024 Carrying amount: Balance at 31 December 2024 32,463 5,016 23 1,188 38,690			_	_	_	
1 January 2024 and 31 December 2024	·	3,100	_		_	3,100
Carrying amount: Balance at 31 December 2024 32,463 5,016 23 1,188 38,690		06.664				06.664
Balance at 31 December 2024 32,463 5,016 23 1,188 38,690	1 January 2024 and 31 December 2024	26,664	_			26,664
Balance at 31 December 2024 32,463 5,016 23 1,188 38,690	Carrying amount:					
		32,463	5,016	23	1,188	38,690
	Balance at 31 December 2023		3,217	12	753	

 $^{^{\}star} \quad \text{Construction in progress pertains to drydocking expenses for one vessel (2023: one vessel)}.$

For the financial year ended 31 December 2024

9. FIXED ASSETS (CONT'D)

			Furniture,		
	Vessels	Drydocking expenditure	fittings and equipment	Construction in progress	Total
	US\$'000	US\$'000	US\$'000	US\$'000	US\$'000
Company					
Cost:					
Balance at 1 January 2023	66,969	4,214	72	190	71,445
Additions	_	_	1	563*	564
Disposals	(25,703)	(965)	(2)	_	(26,670)
Balance at 31 December 2023					
and 1 January 2024	41,266	3,249	71	753	45,339
Additions	_	_	3	2,690*	2,693
Disposals	(20,591)	(5,083)	(6)	_	(25,680)
Transfer from construction in progress		3,443	_	(3,443)	_
Balance at 31 December 2024	20,675	1,609	68	_	22,352
Accumulated depreciation:					
Balance at 1 January 2023	34,625	4,074	58	_	38,757
Depreciation	1,985	112	9	_	2,106
Disposals	(13,716)	(937)	(2)	_	(14,655)
Balance at 31 December 2023					
and 1 January 2024	22,894	3,249	65	_	26,208
Depreciation	785	_	3	_	788
Disposals	(11,867)	(1,640)	(6)	_	(13,513)
Balance at 31 December 2024	11,812	1,609	62		13,483
Accumulated impairment:					
Balance at 1 January 2023	7,335	_	_	_	7,335
Impairment	3,100	_	_	_	3,100
Disposals	(4,215)	_	_	_	(4,215)
Balance at 31 December 2023					
and 1 January 2024	6,220	_	_	_	6,220
Disposals	(1,441)	_	_	_	(1,441)
As at 31 December 2024	4,779	_	_	_	4,779
					<u> </u>
Carrying amount: Balance at 31 December 2024	4,084		e		4.000
Balance at 31 December 2024 Balance at 31 December 2023	12,152		6	753	4,090 12,911
paratice at 21 pecellinet 2023	12,132		0	/33	12,911

A vessel with carrying value of US\$8,001,000 (2023: US\$9,287,000) is pledged to the bank as security for one of the Company's bank loans.

^{*} Construction in progress pertains to drydocking expenses for one vessel (2023: one vessel).

For the financial year ended 31 December 2024

9. FIXED ASSETS (CONT'D)

In early 2023, the Company commenced arbitration proceedings in Singapore against its charterer for unpaid charter hire of approximately US\$2,100,000 on one of the Company's vessels. In February 2024, the charterer filed a counterclaim of approximately US\$3,400,000 in response to the Company's claim.

In 2023 and 2024, the arbitral tribunal issued the following (collectively the "Arbitration Awards"):

- A final partial award in the amount of approximately US\$1,600,000 in relation to unpaid charter hire plus interest based on a standby hire rate;
- A final award in relation to an urgent mandatory injunction requiring the charterer to redeliver the vessel to the Company after the termination of the charterparty in April 2023;
- Dismissed the counterclaim filed by the charterer; and
- A final partial award of approximately US\$1,250,000 in relation to unpaid charter hire on a full rate including interest.

The decision of the arbitral tribunal in relation to the above final partial awards are final and not subject to appeal.

Since then, the Company has been working with its legal counsel on the enforcement of the Arbitration Awards in the foreign jurisdiction in which the charterer is located. The Arbitration Awards are enforceable in this country as it is a party to the International Treaties on enforcement of arbitration awards, such as the Hague Convention and the New York Convention. The law in this country affords the right and provides for procedural rule for enforcement of such foreign judgments and awards. Due to the time taken to meet the administrative and procedural requirements of the foreign courts, the application was filed in December 2023.

The foreign courts will have to carry out an analysis of the following:

- Whether the Arbitration Awards are duly authenticated; and
- Whether the arbitration proceedings are in line with the principles of the law of this foreign country.

The Company's legal counsel has advised that it could take approximately one to two years from the commencement of legal proceedings to complete the proceedings in this foreign jurisdiction.

Based on advice from its legal counsel, the Company is confident that the Arbitration Awards will be enforceable. However, due to the unavailability of this vessel for chartering operations until completion of the legal proceedings and the additional incidental and maintenance expenditures, the Company had recorded an impairment charge of US\$3,100,000 for the financial year ended 31 December 2023 (Note 3.2(a)). No impairment loss or reversal was recognised for the financial year ended 31 December 2024.

10. LEASES

Group as a lessee

The Group has lease contracts for rental of office spaces used in its operations. Leases of office spaces generally have lease terms between 1 year and 3 years. The Group's obligations under its leases are secured by the lessor's title to the lease asset.

The Group also has certain leases of office space with lease terms of 12 months or less and leases of office equipment with low value. The Group applies the 'short-term lease' and 'lease of low-value assets' recognition exemptions for these leases.

For the financial year ended 31 December 2024

10. LEASES (CONT'D)

Group as a lessee (cont'd)

Set out below are the carrying amounts of right-of-use assets recognised and the movements during the period:

	Offic	e space
	2024	2023
	US\$'000	US\$'000
Group		
As at 1 January	-	_
Additions	53	_
Depreciation expense	(16)	_
As at 31 December	37	_

Set out below are the carrying amounts of lease liabilities and the movements during the period:

	Group		
	2024	2023	
	US\$'000	US\$'000	
As at 1 January	_	-	
Additions	49	_	
Accretion of interest	1	_	
Payments	(13)	_	
Effects of exchange rate fluctuations	(1)	_	
As at 31 December	36	_	
Current	13	_	
Non-current	23	_	
	36	_	

The maturity analysis of lease liabilities is disclosed in Note 22(b).

The following are the amounts recognised in profit or loss:

	G	roup
	2024	2023
	US\$'000	US\$'000
Depreciation expense of right-of-use assets	16	_
Interest expense on lease liabilities	1	_
Expenses relating to short-term leases (included in administrative expenses)	112	120
Expenses relating to low-value assets (included in administrative expenses)	2	2
	131	122

In the current financial year, the Group has total cash outflow for lease of US\$117,000 (2023: US\$122,000).

For the financial year ended 31 December 2024

11. PAYABLES AND ACCRUALS

	Group		Con	npany
	2024	2023	2024	2023
	US\$'000	US\$'000	US\$'000	US\$'000
Trade payables	2,213	1,804	270	324
Trade accruals	3,192	3,520	761	1,112
Amounts due to related companies (trade)	15	262	_	_
Amounts due to related companies (non-trade)	14	2	4	2
Amounts due to associated companies (trade)	578	790	_	_
Amounts due to associated companies (non-trade)	26	_	_	_
Amounts due to subsidiary companies (trade)	_	_	838	559
Amounts due to subsidiary companies (non-trade)	_	_	29,682	41,844
Other payables	267	70	2	_
Total payables and accruals	6,305	6,448	31,557	43,841
Add: Borrowings (Note 12)	5,031	6,260	5,031	6,260
Total financial liabilities carried at amortised cost	11,336	12,708	36,588	50,101

The credit terms granted by suppliers ranged from 30 to 90 days (2023: 30 to 90 days). The Group has financial risk management policies in place to ensure that all payables are within the credit time frame.

The amounts due to related companies, associated companies, subsidiary companies (non-trade) are unsecured, non-interest bearing, repayable on demand and to be settled in cash.

12. BORROWINGS

		Group and Company		
	Maturity	2024	2023	
		US\$'000	US\$'000	
Current:				
Bank loan A	2025	4,390	4,547	
Bank loan B	2025	641	1,050	
	_	5,031	5,597	
Non-current:				
Bank loan B	2025	_	663	
	_	_	663	
Total borrowings	_	5,031	6,260	

Bank loan A:

The bank loan is a secured revolving credit facility which bears effective interest rate of 6.41% (2023: 6.58%) per annum and is denominated in Singapore dollars.

Bank loan B:

The bank loan is unsecured with a tenure of 60 months, bears interest at 3.00% (2023: 3.00%) per annum and is denominated in Singapore dollars. This is a Temporary Bridging Loan under Enterprise Financing Scheme for working capital assistance. For the first 12 months, the Group shall only service the interest on the loan.

For the financial year ended 31 December 2024

12. BORROWINGS (CONT'D)

Reconciliation of liabilities arising from financing activities

The table below details changes in the Group's liabilities arising from financing activities, including both cash and non-cash changes as follows:

	1 January 2024 US\$'000	Repayment US\$'000	Foreign exchange movement US\$'000	Others US\$'000	31 December 2024 U\$\$'000
Group					
Borrowings					
– Current	5,597	(1,037)	(181)	652	5,031
Non-current	663	_	(11)	(652)	_

	1 January 2023 US\$'000	Repayment US\$'000	Foreign exchange movement US\$'000	Others US\$'000	31 December 2023 US\$'000
Group Borrowings - Current - Non-current	5,481 1,609	(921)	84 7	953 (953)	5,597 663

The "Others" column includes the effect of reclassification of non-current portion of borrowings to current due to the passage of time. The Group classifies interest paid as cash flows from operating activities.

13. DEFERRED TAX

Reconciliation of deferred tax liabilities, net

	Accelerated tax depreciation US\$'000	Unutilised capital allowance US\$'000	Provisions US\$'000	Total US\$'000
Group				
At 1 January 2023	(2,857)	193	560	(2,104)
Credit to profit or loss for the year (Note 18)	1,511	(193)	6	1,324
At 31 December 2023 and 1 January 2024	(1,346)	_	566	(780)
Credit to profit or loss for the year (Note 18)	900	99	(566)	433
At 31 December 2024	(446)	99		(347)
Deferred tax assets Deferred tax liabilities Deferred tax liabilities, net			_	99 (446) (347)

For the financial year ended 31 December 2024

13. DEFERRED TAX (CONT'D)

Reconciliation of deferred tax liabilities, net (cont'd)

	Accelerated tax depreciation US\$'000	Provision US\$'000	Total US\$'000
Company			
At 1 January 2023	(1,778)	560	(1,218)
Credit to profit or loss for the year	657	6	663
At 31 December 2023 and 1 January 2024	(1,121)	566	(555)
Credit to profit or loss for the year	1,121	(566)	555
At 31 December 2024		_	
Deferred tax assets Deferred tax liabilities			_ _
Deferred tax liabilities, net		_	

Certain deferred tax assets and liabilities have been offset in accordance with the Group's and Company's accounting policy. The following is the analysis of the deferred tax balances (after offset) for statement of financial position purposes:

		Group	C	ompany
	2024	2023	2024	2023
	US\$'000	US\$'000	US\$'000	US\$'000
Deferred tax assets	99	_	_	_
Deferred tax liabilities	(446)	(780)	_	(555)
	(347)	(780)	_	(555)

In deriving at the Group and Company's deferred tax exposure, management has considered the flag type of each vessel and the future periods of which these vessels will continue to derive income not exempted under Section 13A in the computation of the Group and Company's taxable temporary difference.

14. ISSUED CAPITAL

		Group an	d Company	
	2024	2023	2024	2023
	'000	'000	US\$'000	US\$'000
	Number of or	rdinary shares		
Issued and paid-up capital:				
At the beginning and end of the year	705,091	705,091	55,379	55,379

Fully paid ordinary shares are denominated in Singapore Dollar which have no par value, carry one vote per share and carry a right to dividends as and when declared by the Company.

For the financial year ended 31 December 2024

15. TREASURY SHARES

		Group an	d Company	
	2024	2023	2024	2023
	'000	'000	US\$'000	US\$'000
	Number of ord	inary shares		
At the beginning and end of the year	198	198	46	46

The Group and Company acquired 198,000 of its own shares through purchases on Singapore Exchange. The total amount paid to acquire the shares was US\$46,000 and has been deducted from shareholders' equity. These shares are held as "treasury shares". The Group and Company intend to reissue these shares to executives who are granted share options under the employee share option plan in the foreseeable future.

16. REVENUE

		Group	
	At a point		
Timing of transfer of good or service	in time	Over time	Total
	US\$'000	US\$'000	US\$'000
2024			
Charter hire revenue	_	13,624	13,624
Other ancillary charter hire revenue	_	12,237	12,237
Management and agency fee	27	341	368
	27	26,202	26,229
2023			
Charter hire revenue	_	14.496	14.496
		,	,
Other ancillary charter hire revenue	_	9,187	9,187
Management and agency fee	74	337	411
	74	24,020	24,094

The Group accounts for the lease of vessels for bareboat charter and time charter under SFRS(I) 16 Leases as leases revenue. Time charter comprises lease of vessels and provision of other ancillary services. Other ancillary services include provision of crew and other services under time charter contracts. The Group separates the lease and non-lease components of time charter by allocating the transaction price based on their relative stand-alone selling prices. Other ancillary time charter revenue is recognised over time. Management fee are recognised over the service period and agency fee are recognised at a point in time.

17. OTHER INCOME

	C	iroup
	2024	2023
	US\$'000	US\$'000
Interest income from banks	40	152
Grant income	47	30
Write-back of expected credit loss on trade receivables	133	365
Profit on sale of fixed assets	3	_
Net foreign exchange gain	84	_
Others	111	78
	418	625

For the financial year ended 31 December 2024

18. INCOME TAX (EXPENSE)/CREDIT

(a) Income tax (expense)/credit comprises:

	Group	
	2024	2023
	US\$'000	US\$'000
Income tax		
 Current 	(744)	(711)
 Under provision in respect of prior years 	(25)	(6)
Deferred tax (Note 13)		
 Over provision in respect of prior years 	85	_
 Origination and reversal of temporary differences 	348	1,324
	(336)	607

(b) A reconciliation between income tax and the product of accounting profit/(loss) multiplied by the applicable corporate tax rate for the financial years ended 31 December 2024 and 2023 were as follows:

	Group	
	2024	2023
	US\$'000	US\$'000
Profit/(loss) before income tax	1,653	(8,856)
Income tax expense/(benefit) at statutory tax rate at 17%	281	(1,505)
Effects of different tax rates of companies operating in different jurisdictions	(3)	103
Income not subject to tax ⁽¹⁾	(334)	(382)
Net loss not eligible for tax benefit recognition(1)	_	564
Utilisation of deferred tax assets previously not recognised	(843)	(79)
Non-deductible expenses	592	144
Deferred tax assets not recognised	698	518
Under/(over) provision in respect of prior years	(60)	6
Effect of partial exemption and tax relief	(16)	(6)
Others	21	30
Income tax expense/(credit)	336	(607)

¹⁾ This includes net income/loss exempted under Section 13A and tax exemption under Section 43(6) of Income Tax Act 1947.

(c) Unrecognised tax losses

At the end of the reporting period, the Group has tax losses of approximately US\$5,105,000 (2023: US\$10,069,000) that are available for offset against future taxable profits of the relevant subsidiaries in which the losses arose, for which no deferred tax asset is recognised due to the uncertainty of its recoverability. The use of these tax losses is subject to the agreement of the tax authority and compliance with certain provisions of the tax legislation.

A loss-transfer system of group relief (the "Group Relief System") for companies was introduced in Singapore with effect from year of assessment 2003. Under the Group Relief System, a company belonging to a group of entities may transfer its current year's unabsorbed capital allowances, unabsorbed trade losses and unabsorbed donations (loss items) to another company belonging to the same group, to be deducted against the latter's assessable income.

For the financial year ended 31 December 2024

19. PROFIT/(LOSS) FOR THE YEAR

(a) In addition to charges and credits disclosed elsewhere in the notes to the statements of profit or loss and other comprehensive income, this item includes the following charges:

	Group	
	2024	2023
	US\$'000	US\$'000
Staff cost:		
Permanent staff (including directors' remuneration)	2,405	2,058
Contract based crew	3,145	2,668
	5,550	4,726
Cost of defined contribution plans included in staff costs	239	194
Inventories recognised as an expense in cost of sales	589	2,575
Expenses relating to short-term leases	123	123
Non-audit fees paid/payable to auditors of the Company	12	14
Commissions recognised as an expense in cost of sales	2,496	2,505
Audit fees:	00	04
To auditors of the Company	90	81

(b) Other expenses include:

	Group	
	2024	2023
	US\$'000	US\$'000
Net foreign exchange loss	_	587
Expected credit losses on trade receivables (Note 5)	835	1,465
Impairment loss on vessel (Note 9)		3,100

20. EARNINGS/(LOSS) PER SHARE

Earnings/(loss) per share is calculated by dividing the Group's profit/(loss) attributable to shareholders of the Company for the year by the weighted average number of ordinary shares in issue during the financial years as follows:

	Group	
	2024	2023
	US\$'000	US\$'000
Earnings/(loss) attributable to shareholders (US\$'000)	1,138	(8,613)
Number of ordinary shares used to compute loss per share ('000)	704,893	704,893
Basic and fully diluted:		
Earnings/(loss) per share (US cents)	0.16	(1.22)

The Group's basic earnings/(loss) per share is the same as the fully diluted earnings/(loss) per share as the Group did not have any potential dilutive ordinary shares outstanding as at end of the reporting period.

For the financial year ended 31 December 2024

21. SEGMENTAL INFORMATION

The operations of the Group are associated specifically with the support of offshore oil and gas industry which is the major operating segment of the group. The Chief Executive Officer ("CEO") is the Group's chief operating decision maker for the purposes of resource allocation and assessment of segment performance.

As the main focus is on the generation of revenue for the Group, the CEO makes decision to charter the vessels based on the charter rates, timing and availability of the vessels. Hence, vessels are deployed worldwide and wherever clients required them subject to safety factors, for example, war zones or areas prone to piracy. As a result, it is not meaningful to present the revenue by countries or geographical locations.

Information about major customers

Included in revenue of US\$26,229,000 (2023: US\$24,094,000) are revenues of approximately US\$9,663,000 (2023: US\$5,756,000) which arose from the chartering of vessels to the Group's largest customer.

The Group has two (2023: three) major customers that individually contribute greater than 10% of the total revenue for charter income

	Rev	/enue
	2024	2023
	U\$\$'000	US\$'000
Customer A*	1,197	5,756
Customer B	9,663	5,248
Customer C	4,938	4,911

^{*} Revenue contribution in 2024 below 10% but presented for comparative purposes.

22. FINANCIAL RISK MANAGEMENT OBJECTIVES AND POLICIES

The Group's overall financial risk management programme seeks to minimise potential adverse effects of financial performance of the Group. Management has in place processes and procedures to monitor the Group's risk exposures whilst balancing the costs associated with such monitoring and management against the costs of risk occurrence. Such processes and procedures are reviewed periodically for changes in market conditions and the Group's operations.

There has been no change to the Group's exposure to these financial risks or the manner in which it manages and measures these risks.

(a) Credit risk

Credit risk refers to the risk that a counterparty will default on its contractual obligations resulting in financial loss to the Group. The Group has adopted a pro-active approach in the extension of credit terms to trade customers, monitors its exposure to credit risk on an ongoing basis and transacts exclusively with creditworthy counterparties.

The Group's exposure to credit risk arises primarily from trade and other receivables and loan to associated company. The carrying amount of financial assets recorded in the financial statements, represents the Group's maximum exposure to credit risk without taking into account the value of any collateral obtained.

For the financial year ended 31 December 2024

22. FINANCIAL RISK MANAGEMENT OBJECTIVES AND POLICIES (CONT'D)

(a) Credit risk (cont'd)

Trade receivables

The Group provides for lifetime expected credit losses for all trade receivables using a provision matrix. The provision rates are determined based on the Group's historical observed default rates analysed in accordance with days past due. Information regarding loss allowance movement of trade receivables is disclosed in Note 5.

Other receivables, amounts due from related parties, related companies and associated company

The Group assessed the latest performance and financial position of the counterparties, adjusted for the future outlook of the industry in which the counterparties operate in, and concluded that there has been no significant increase in the credit risk since the initial recognition of the financial assets. Accordingly, the Group measured the impairment loss allowance using 12-month expected credit losses and determined that the expected credit losses is insignificant.

Concentration of credit risk

Concentration of credit risk exists when changes in economic, industry or geographical factors similarly affect groups of counterparties whose aggregate credit exposure is significant in relation to the Group's total credit exposure.

The Group's credit exposure is concentrated mainly in the Africa, Mexico, South East Asia and Middle East and is centralised on oil majors. It adopts a pro-active approach in its credit evaluation process, credit policies and credit control as well as collection procedures to manage the risk arising from the concentration of its credit exposure.

There is significant concentration of credit risk arising from three customers (2023: three customers) which represents 95% (2023: 99%) of total trade receivables of the Group as at the end of the reporting period.

Management regularly reviews collectability and ageing of the outstanding receivables and records specific allowance for debtors who are in severe financial difficulty, of which there is no realistic prospect of recovery.

(b) Liquidity risk

Liquidity risk is the risk that the Group or the Company will encounter difficulty in meeting financial obligations due to shortage of funds. The Group's and the Company's exposure to liquidity risk arises primarily from mismatches of the maturities of financial assets and liabilities. The Group's and Company's objective is to maintain a balance between continuity of funding and flexibility through the use of stand-by credit facilities.

The Group assessed the concentration of risk with respect to refinancing its debt and concluded it to be low. Access to sources of funding is sufficiently available and debt maturing within 12 months can be rolled over with existing lenders.

Based on management's cash flow forecast for the next twelve months, the Group will maintain sufficient cash and cash equivalents via internally generated cash flows and the availability of its revolving credit facility to finance its activities and pay its debts as and when they fall due. Accordingly, management has assessed that the Group will have sufficient financial resources to enable it to continue as a going concern for at least the next twelve months from the end of the reporting period.

For the financial year ended 31 December 2024

22. FINANCIAL RISK MANAGEMENT OBJECTIVES AND POLICIES (CONT'D)

(b) Liquidity risk (cont'd)

Analysis of financial instruments by remaining contractual maturities

The table below summarises the maturity profile of the Group's and Company's financial assets used for managing liquidity risk and financial liabilities at the end of the reporting period based on contractual undiscounted repayment obligations.

		2024	
		US\$'000	
	One year	One to	
	or less	five years	Total
Cyana			
Group			
Financial assets:			
Trade and other receivables (excluding GST recoverable			
and income tax recoverable)	3,241	_	3,241
Cash and cash equivalents	7,847	_	7,847
Loan to associated company	2,592	_	2,592
Total undiscounted financial assets	13,680	_	13,680
Financial liabilities:			
Payables and accruals	6,305	_	6,305
Borrowings	5,069	_	5,069
Lease liabilities	15	24	39
Total undiscounted financial liabilities	11,389	24	11,413
Total net undiscounted financial assets/(liabilities)	2,291	(24)	2,267

		2023 US\$'000	
	One year	Os\$ 000	
	or less	five years	Total
Group			
Financial assets:			
Trade and other receivables (excluding GST recoverable			
and income tax recoverable)	6,018	_	6,018
Cash and cash equivalents	4,726	_	4,726
Loan to associated company	3,027	_	3,027
Total undiscounted financial assets	13,771		13,771
Financial liabilities:			
Payables and accruals	6,448	_	6,448
Borrowings	5,734	671	6,405
Total undiscounted financial liabilities	12,182	671	12,853
Total net undiscounted financial assets/(liabilities)	1,589	(671)	918

For the financial year ended 31 December 2024

22. FINANCIAL RISK MANAGEMENT OBJECTIVES AND POLICIES (CONT'D)

(b) Liquidity risk (cont'd)

Analysis of financial instruments by remaining contractual maturities (cont'd)

		2024	
		US\$'000	
	One year	One to	
	or less	five years	Total
<u>Company</u> Financial assets: Trade and other receivables (excluding GST recoverable			
and income tax recoverable)	18,290	8,845	27,135
Cash and cash equivalents	3,254		3,254
Total undiscounted financial assets	21,544	8,845	30,389
Financial liabilities: Payables and accruals	31,557	_	31,557
Borrowings	5,069	_	5,069
Total undiscounted financial liabilities	36,626	_	36,626
Total net undiscounted financial (liabilities)/assets	(15,082)	8,845	(6,237)
	One year or less	2023 US\$'000 One to five years	Total
Company Financial assets: Trade and other receivables (excluding GST recoverable and income tax recoverable)	27.760		
	23,769	5,307	29,076
Cash and cash equivalents	1,452		1,452
	-,	5,307 5,307	-,
Cash and cash equivalents Total undiscounted financial assets Financial liabilities: Payables and accruals Borrowings	1,452 25,221 43,841 5,734	5,307 — — 671	1,452 30,528 43,841 6,405
Cash and cash equivalents Total undiscounted financial assets Financial liabilities: Payables and accruals	1,452 25,221 43,841	5,307	1,452 30,528 43,841

For the financial year ended 31 December 2024

22. FINANCIAL RISK MANAGEMENT OBJECTIVES AND POLICIES (CONT'D)

(c) Foreign currency risk

The Group is exposed to foreign currency risk on sales and purchases that are denominated in a currency other than United States Dollars. The currencies giving rise to this risk are primarily Singapore Dollar and Malaysia Ringgit.

Carrying amounts of significant foreign currencies denominated monetary assets and monetary liabilities at the end of the reporting period are as follows:

		Gro US\$'	•	
	Liabi	lities	Ass	ets
	2024	2023	2024	2023
Singapore Dollar	6,281	6,871	886	328
Malaysia Ringgit	679	916	1,554	5,344

	Company US\$'000			
	Liabilities Assets		ets	
	2024	2023	2024	2023
Singapore Dollar	5,281	6,440	495	8,675

Sensitivity analysis for foreign currency risk

The following table details the sensitivity to a 10% increase and decrease in the relevant foreign currencies exchange rate against the functional currency of each group entity. 10% is the sensitivity rate used when reporting foreign currency risk internally to key management personnel and represents management's assessment of the possible change in foreign exchange rates. The sensitivity analysis includes only outstanding foreign currency denominated monetary items and adjusts their translation at the period end for a 10% change in foreign currency exchange rates.

If the foreign currencies strengthen by 10% against the functional currency of each group entity, profit/(loss) before income tax will (increase)/decrease by:

		Group US\$'000	
	2024	2023	
Singapore Dollar Malaysia Ringgit	(540) 88	(654) 443	

	Compar US\$'000	i y O
	2024	2023
Singapore Dollar	(479)	224

If the foreign currencies weaken by 10% against the functional currency of each group entity, profit/(loss) before income tax will be impacted by an equal but opposite amount as per table above.

For the financial year ended 31 December 2024

22. FINANCIAL RISK MANAGEMENT OBJECTIVES AND POLICIES (CONT'D)

(d) Interest rate risk

Interest rate risk is the risk that the fair value or future cash flows of the Group's and the Company's financial instruments will fluctuate because of changes in market interest rates. The Group's and the Company's exposure to the interest rate risk arises primarily from their borrowings. The Group's and Company's floating rate borrowings are contractually re-priced at intervals of 3 to 6 months (2023: 3 to 6 months) from the end of the reporting period.

Sensitivity analysis for interest rate risk

At the end of the reporting period, if SGD interest rates had been 50 (2023: 50) basis points lower/higher with all other variables held constant, the Group's profit/(loss) before tax would have been US\$22,000 (2023: US\$26,000) lower/higher, arising mainly as a result of lower/higher interest expense on floating rate borrowings.

23. CAPITAL MANAGEMENT

The Group manages its capital to ensure that entities in the Group will be able to continue as going concern while maximising the return to stakeholders through the optimisation of the equity balance.

The capital structure of the Group consists of debt, which includes bank borrowings, and equity attributable to owners of the Company, comprising issued capital and accumulated profits.

The Group's overall strategy remains unchanged from prior year.

24. TRANSACTIONS WITH SUBSIDIARIES

Some of the Company's transactions and arrangements are with other members of the Group and the effect of these on the basis determined between the parties is reflected in these financial statements. The intercompany balances are unsecured, interest-free and repayable on demand.

Some transactions with subsidiaries, other than those disclosed elsewhere in the notes to the financial statements are as follows:

	C	Company	
	2024	2023	
	US\$'000	US\$'000	
Agency fees paid to a subsidiary company	153	202	
Dividend income from subsidiaries	7,000	8,500	

For the financial year ended 31 December 2024

25. OTHER RELATED PARTIES TRANSACTIONS

Related companies in these financial statements refer to members of the ultimate holding company and its other subsidiaries.

Some of the Group's and Company's transactions and arrangements are with related parties and the effect of these on the basis determined between the parties is reflected in these financial statements. The balances are unsecured, interest-free and repayable on demand unless otherwise stated.

Some related parties transactions, other than those disclosed elsewhere in the notes to the statements of profit or loss and other comprehensive income are as follows:

	Gı	Group		npany
	2024	2023	2024	2023
	US\$'000	US\$'000	US\$'000	US\$'000
Management and agency fee earned from associated companies	48	48	_	-
Transactions with related companies				
– Rental paid	112	120	23	96
 Fees (paid)/earned for services rendered 	(175)	(262)	_	1
 Management and agency fee earned 	293	288	_	_
 Charter income earned 	168	_	_	_

Compensation of directors and key management personnel

The remuneration of directors and other members of key management during the year was as follows:

		Group
	2024	2023
	U\$\$'000	US\$'000
		_
Directors' fees	247	249
Short-term benefits	570	550
	817	799
Comprise amounts paid/payable to:		
– Directors of the Company	466	466
– Other key management personnel	351	333
	817	799

26. FAIR VALUE OF ASSETS AND LIABILITIES

Fair value of financial instruments by classes that are not carried at fair value and whose carrying amounts are reasonable approximation of fair value

Trade and other receivables, cash and cash equivalents, loan to associated company, payables and accruals, borrowings

The carrying amounts of these financial assets and liabilities are reasonable approximation of fair values, either due to their short-term nature or that they are floating rate instruments that are re-priced to market interest rates on or near the reporting date.

For the financial year ended 31 December 2024

27. EVENTS AFTER THE REPORTING PERIOD

On 4 March 2025, the Group announced a proposal to undertake a renounceable non-underwritten rights issue of up to 1,409,785,028 new ordinary shares in the capital of the Company (the "Rights Share(s)"), at an issue price of \$\$0.01 for each Rights Share, on the basis of two Rights Shares for every one existing ordinary share in the capital of the Company. The proposed rights issue is subject to the approval of the Company's shareholders at an extraordinary general meeting.

28. AUTHORISATION OF FINANCIAL STATEMENTS FOR ISSUE

The consolidated financial statements of the Group and statement of financial position and statement of changes in equity of the Company for the year ended 31 December 2024 were authorised for issue by the Board of Directors on 12 March 2025.

STATISTICS OF SHAREHOLDINGS

As at 14 March 2025

SHARE CAPITAL

Issued and Fully paid-up capital (including Treasury Shares) : \$\$95,251,165.43
Issued and Fully paid-up capital (excluding Treasury Shares) : \$\$95,188,106.23
Total Number of Issued & Paid Up Shares (including Treasury Shares) : 705,090,514
Total Number of Issued & Paid Up Shares (excluding Treasury Shares) : 704,892,514
Total Number/ Percentage of Treasury Shares : 198,000 (0.0281%)
Class of Shares
Voting Rights : One vote per share

DISTRIBUTION OF SHAREHOLDERS BY SIZE OF SHAREHOLDINGS

Size of Shareholdings	No. of Shareholders	%	No. of Shares	%
1 – 99	16	0.59	318	0.00
100 - 1,000	670	24.78	512,448	0.07
1,001 - 10,000	1,357	50.18	6,636,363	0.94
10,001 - 1,000,000	651	24.08	33,579,039	4.77
1,000,001 and above	10	0.37	664,164,346	94.22
Total	2,704	100.00	704,892,514	100.00

TWENTY LARGEST SHAREHOLDERS

As shown in the Register of Members and Depository Register

No.	Name	No. of Shares	%
1	BT INVESTMENT PTE. LTD.	387,535,300	54.98
2	CGS INTERNATIONAL SECURITIES SINGAPORE PTE. LTD.	194,676,375	27.62
3	ENERGIAN PTE. LTD. (in Creditor's Voluntary Liquidation)	45,379,956	6.44
4	LIM YOK LAN	23,171,866	3.29
5	DBS NOMINEES (PRIVATE) LIMITED	5,863,150	0.83
6	PHILLIP SECURITIES PTE LTD	2,325,800	0.33
7	CITIBANK NOMINEES SINGAPORE PTE LTD	1,514,000	0.21
8	UNITED OVERSEAS BANK NOMINEES (PRIVATE) LIMITED	1,296,399	0.18
9	RAFFLES NOMINEES (PTE.) LIMITED	1,273,100	0.18
10	TOH ONG TIAM	1,128,400	0.16
11	OCBC NOMINEES SINGAPORE PRIVATE LIMITED	960,570	0.14
12	ABN AMRO CLEARING BANK N.V.	826,200	0.12
13	CHIA CHEE HUA	681,800	0.10
14	OCBC SECURITIES PRIVATE LIMITED	640,300	0.09
15	MAYBANK SECURITIES PTE. LTD.	551,550	0.08
16	NG HWEE KOON	542,900	0.08
17	LOW CHEN PENG	484,500	0.07
18	GAN GUAT CHING	480,000	0.07
19	LIM THIAM HONG	464,800	0.07
20	HSBC (SINGAPORE) NOMINEES PTE LTD	442,700	0.06
	Total	670,239,666	95.10

STATISTICS OF SHAREHOLDINGS

As at 14 March 2025

Substantial Shareholders of the Company (as recorded in the Register of Substantial Shareholders) as at 14 March 2025:

	Direct Interest		Deemed Interest	
	No. of Shares	%	No. of Shares	%
BT Investment Pte. Ltd.	387,535,300 ^(a)	54.98	_	_
Baker Technology Limited	_	_	387,535,300 ^(a)	54.98
Dr Benety Chang	_	_	387,535,300 ^(a)	54.98
Dr Doris Heng Chin Ngor	_	_	387,535,300 ^(a)	54.98
Energian Pte. Ltd.(c)	45,379,956 ^(b)	6.44	194,380,175 ^(b)	27.57
Falcon Energy Group Limited(d)	_	_	239,760,131 ^(b)	34.01
Tan Pong Tyea	_	_	239,760,131 ^(b)	34.01

Notes:

FREE FLOAT

Based on the information available to the Company as at 14 March 2025 and to the best knowledge of the Directors and the substantial shareholders of the Company, approximately 11.01% of the issued ordinary shares (excluding Treasury Shares and Subsidiary Holdings) of the Company was held by the public. Accordingly, the Company has complied with Rule 723 of the Listing Manual of the Singapore Exchange Securities Trading Limited.

Baker Technology Limited, Dr Benety Chang and Dr Doris Heng Chin Ngor are each deemed pursuant to Section 4 of the Securities and Futures Act 2001 to have an interest in the 387,535,300 shares of the Company held by BT Investment Pte. Ltd.

Falcon Energy Group Limited and Mr Tan Pong Tyea are each deemed pursuant to Section 4 of the Securities and Futures Act 2001 to have an interest in the 239,760,131 shares of the Company held by Energian Pte. Ltd., (of which 194,380,175 shares are pledged to CIMB Bank Berhad, Singapore Branch and held through CGS International Securities Singapore Pte. Ltd.

le Based on publicly available information, Energian Pte. Ltd. is in liquidation through a creditors' voluntary winding up.

⁽d) Based on publicly available information, Falcon Energy Group Limited is in liquidation through compulsory winding up (insolvency).

CH OFFSHORE LTD.

(Unique Entity No. 197600666D) (Incorporated in the Republic of Singapore)

NOTICE IS HEREBY GIVEN that the Annual General Meeting (the "**AGM**" or the "**Meeting**") of CH OFFSHORE LTD. (the "**Company**") will be held at Republic of Singapore Yacht Club, Nautical Room, 52 West Coast Ferry Road, Singapore 126887 on Friday, 25 April 2025 at 10.00 a.m. to transact the following business:

ORDINARY BUSINESS:

1	To receive and adopt the Directors' Statement and Audited Financial Statements for the financial year ended 31 December 2024 and the Auditors' Report thereon.	(Resolution 1)
2	To approve the sum of up to S\$328,000 as directors' fees for the year ending 31 December 2025, to be paid quarterly in arrears.	(Resolution 2)
3	To re-elect Mr Ahmad Nizam Bin Abbas, being a Director who retires by rotation pursuant to Article 119 of the Constitution of the Company.	(Resolution 3)
4	To re-elect Mr Thia Peng Heok George, being a Director who retires by rotation pursuant to Article 119 of the Constitution of the Company.	(Resolution 4)
5	To re-elect Mr Tan Kiang Kherng, being a Director who retires by rotation pursuant to Article 119 of the Constitution of the Company.	(Resolution 5)
6	To re-appoint Ernst & Young LLP as Auditor of the Company and to authorise the Directors to fix their remuneration.	(Resolution 6)
_	T	

7 To transact any other business that may be transacted at an AGM.

AS SPECIAL BUSINESS:

To consider and, if thought fit, to pass the following resolutions as Ordinary Resolutions, with or without modifications:

8 "Share Issue Mandate (Resolution 7)

That pursuant to the Company's Constitution and Rule 806 of the Listing Manual of the Singapore Exchange Securities Trading Limited, authority be given to the Directors of the Company to issue shares ("Shares") whether by way of rights, bonus or otherwise, and/or make or grant offers, agreements or options (collectively, "Instruments") that might or would require Shares to be issued, including but not limited to the creation and issue of (as well as adjustments to) warrants, debentures or other instruments convertible into Shares at any time and upon such terms and conditions and to such persons as the Directors may, in their absolute discretion, deem fit provided that:

(a) the aggregate number of Shares (including Shares to be issued in pursuance of Instruments made or granted pursuant to this Resolution) does not exceed fifty per cent (50%) of the total number of issued shares (excluding treasury shares and subsidiary holdings) in the capital of the Company at the time of the passing of this Resolution, of which the aggregate number of Shares and convertible securities to be issued other than on a pro-rata basis to all shareholders of the Company shall not exceed twenty per cent (20%) of the total number of issued shares (excluding treasury shares and subsidiary holdings) in the share capital of the Company;

- (b) for the purpose of determining the aggregate number of Shares that may be issued under sub-paragraph (a) above, the total number of issued shares (excluding treasury shares and subsidiary holdings) shall be based on the total number of issued shares (excluding treasury shares and subsidiary holdings) of the Company as at the date of the passing of this Resolution, after adjusting for:
 - (i) new shares arising from the conversion or exercise of convertible securities;
 - (ii) new shares arising from exercising share options or vesting of Share awards, provided the options or awards were granted in compliance with Part VIII of Chapter 8; and
 - (iii) any subsequent bonus issue, consolidation or subdivision of shares;

Adjustment in accordance with (b)(i) and (b)(ii) are only to be made in respect of new shares arising from convertible securities, share options or share awards which were issued and outstanding or subsisting at the time of passing of this Resolution.

(c) And that such authority shall, unless revoked or varied by the Company in general meeting, continue in force (i) until the conclusion of the Company's next AGM or the date by which the next AGM of the Company is required by law to be held, whichever is earlier or (ii) in the case of shares to be issued in accordance with the terms of convertible securities issued, made or granted pursuant to this Resolution, until the issuance of such shares in accordance with the terms of such convertible securities."

9 "CH Offshore Employee Share Option Scheme

(Resolution 8)

That the Directors of the Company be and are hereby authorised to offer and grant options in accordance with the provisions of the CH Offshore Employee Share Option Scheme ("Scheme") and pursuant to Section 161 of the Companies Act 1967, to allot and issue from time to time such number of shares in the capital of the Company as may be required to be issued pursuant to the exercise of the options under the Scheme provided always that the aggregate number of shares to be issued pursuant to the Scheme shall not exceed fifteen per cent (15%) of the total number of shares of the Company from time to time."

10 "Proposed Renewal of the IPT General Mandate

(Resolution 9)

That:

- (a) approval be and is hereby given, for the purposes of Chapter 9 of the Listing Manual of the SGX-ST ("**Chapter 9**"), for the Company, its subsidiaries and associated companies that are considered to be "entities at risk" under Chapter 9, or any of them, to enter into the Mandated Transactions with the Mandated Interested Persons, provided that such transactions are:
 - (i) made on commercial terms and will not be prejudicial to the interests of the Company and its minority Shareholders; and
 - (ii) in accordance with the review procedures for such Mandated Transactions (the "IPT General Mandate");
- (b) the IPT General Mandate shall, unless revoked or varied by the Company in general meeting, continue in force until the conclusion of the next AGM of the Company or the date by which the next AGM of the Company is required by law to be held, whichever is the earlier;

(c) the Audit & Risk Management Committee of the Company be and is hereby authorised to take such action as it deems proper in respect of the review procedures and/ or modify or implement such review procedures as may be necessary to take into consideration any amendment to Chapter 9, which may be prescribed by the SGX-ST from time to time; and

the Directors of the Company who are not interested in the Mandated Transactions and each of them be and are hereby authorised to do all acts and things as they or each of them may deem desirable, necessary or expedient to give effect to the IPT General Mandate as they or each of them may in their or each of their absolute discretion deem fit in the interests of the Company."

11 "Proposed Renewal of the Share Buyback Mandate

(Resolution 10)

That for the purposes of Sections 76C and 76E of the Companies Act 1967, the Directors of the Company be and are hereby authorised to make purchases or otherwise acquire issued and fully paid-up ordinary shares from time to time (whether by way of market purchases or off-market purchases on an equal access scheme) of up to 10% of the total number of issued ordinary shares (excluding treasury shares and subsidiary holdings) in the capital of the Company (as ascertained as at the date of the AGM of the Company) at the price of up to but not exceeding the Maximum Price as defined in the Appendix dated 9 April 2025 ("Appendix"), in accordance with the terms of the Share Buyback Mandate set out in the Appendix, and this mandate shall, unless revoked or varied by the Company in general meeting, continue in force until (i) the date of the next AGM of the Company or the date by which the next AGM of the Company is required by law or the Constitution of the Company to be held; (ii) the date on which the share purchases are carried out to the full extent mandated; or (iii) the time when the authority conferred by this mandate is revoked or varied by Shareholders in general meeting, whichever is the earliest."

By Order of the Board

Lim Mee Fun Company Secretary Singapore 9 April 2025

Explanatory Notes:

Resolution 2

The Ordinary Resolution 2, if passed, will authorise the Directors of the Company to pay Directors' fees to Independent Directors and Non-Executive Non-Independent Directors for the year ending 31 December 2025 quarterly in arrears.

Resolution 3-5

Detailed Information pursuant to Rule 720(6) of the Listing Manual of SGX-ST on Mr Ahmad Nizam Bin Abbas, Mr Thia Peng Heok George & Mr Tan Kiang Kherng can be found in the section titled "Directors Standing for Re-Election at the AGM" of the Annual Report.

Resolution 7

The Ordinary Resolution 7, if passed, will authorise the Directors of the Company from the date of the above Meeting until the conclusion of the next AGM, to allot and issue Shares and convertible securities in the Company up to an amount not exceeding fifty per cent (50%) of the total number of issued shares (excluding treasury shares and subsidiary holdings) in the capital of the Company, of which up to twenty per cent (20%) may be issued other than on a pro-rata basis.

Resolution 8

The Ordinary Resolution 8, if passed, will authorise the Directors to offer and grant options in accordance with the provisions of the Scheme and pursuant to Section 161 of the Companies Act 1967 to allot and issue shares under the Scheme up to an amount not exceeding fifteen per cent (15%) of the total number of shares of the Company from time to time.

Resolution 9

The Ordinary Resolution 9, if passed, will renew the IPT General Mandate and will authorise the Company, its subsidiaries and associated companies to enter into the Mandated Transactions with the Mandated Interested Persons on the terms and subject to the conditions of the resolution. Details of the IPT General Mandate are set out in greater detail in the Appendix enclosed together with the Annual Report.

Resolution 10

The Ordinary Resolution 10, if passed, will authorise the Directors of the Company from the date of this AGM until the next AGM or the latest date it must be held by law, the completion of the full share repurchase mandate, or the revocation or amendment of this mandate by shareholders in a general meeting to repurchase ordinary shares of the Company by way of market purchases or off-market purchases of up to 10% of the total number of issued ordinary shares (excluding treasury shares and subsidiary holdings) in the capital of the Company at the price of up to but not exceeding the Maximum Price as defined in the Appendix.

The rationale for the authority and limits on the sources of funds to be used for the purchase or acquisition of shares, including the amount of financing and the financial effects of the purchase or acquisition of ordinary shares by the Company pursuant to the Share Buyback Mandate on the audited financial statements of the Group for the financial year ended 31 December 2024, are set out in greater detail in the Appendix.

Notes:

- 1. The AGM will be held, in a wholly physical format, at Republic of Singapore Yacht Club, Nautical Room, 52 West Coast Ferry Road, Singapore 126887 on Friday, 25 April 2025 at 10.00 a.m. There will be no option for shareholders to participate virtually.
- 2(a). The Annual Report, Appendix dated 9 April 2025 (in relation to the proposed renewal of the share buyback mandate and interested persons mandate), Notice of AGM and Proxy Form have been published on the SGX website at the URL https://www.sgx.com/securities/company-announcements. These documents can also be accessed at the Company's website as follows:

https://www.choffshore.com.sg/announcements/2025-2/

https://www.choffshore.com.sg/annual-report/

https://www.choffshore.com.sg/circulars/

Printed copies of the Annual Report and Appendix will not be sent by post to members.

- 2(b). The Request Form for shareholders to request for a printed copy of the Annual Report and/or the Appendix will be despatched to shareholders together with the Notice of AGM and Proxy Form. Requests for a printed copy of the Annual Report and/or the Appendix should be made by submitting the Request Form to the Company in the following manner:
 - (i) if submitted by post, be sent to the office of the Company at 438A Alexandra Road #08-10 Alexandra Technopark Singapore 119967; or
 - (ii) if submitted electronically, be submitted via email to the Company at AGM2025@choffshore.com.sg
- 3. (a) A member who is not a Relevant Intermediary is entitled to appoint not more than two proxies to attend, speak and vote at the AGM. Where such member's proxy form appoints more than one proxy, the proportion of the shareholding concerned to be represented by each proxy shall be specified in the proxy form.
 - (b) A member who is a Relevant Intermediary is entitled to appoint more than two proxies to attend, speak and vote at the AGM, but each proxy must be appointed to exercise the rights attached to a different share or shares held by such member. Where such member's proxy form appoints more than two proxies, the number and class of shares in relation to which each proxy has been appointed shall be specified in the proxy form.

A member can appoint the Chairman of the Meeting as his/her/its proxy, but this is not mandatory. Where a member (whether individual or corporate) appoints the Chairman of the Meeting as his/her/its proxy, he/she/it must give specific instructions as to voting, or abstentions from voting, in respect of a resolution in the proxy form, failing which the appointment of the Chairman of the Meeting as proxy for that resolution will be treated as invalid.

CPF or SRS investors who wish to vote should approach their respective CPF Agent Banks or SRS Operators to submit their votes by 14 April 2025 in order to allow sufficient time for their respective CPF Agent Banks or SRS Operators to in turn submit a proxy form to appoint the Chairman of the Meeting to vote on their behalf by the cut-off date.

- 4. A proxy need not be a member of the Company.
- 5. The completed θ signed proxy form must be submitted to the Company in the following manner:
 - (a) if submitted by post, be lodged at the office of the Company at 438A Alexandra Road #08-10 Alexandra Technopark Singapore 119967; or
 - (b) if submitted electronically, be submitted via email to the Company at AGM2025@choffshore.com.sg

in either case not less than 72 hours before the time appointed for the AGM.

6. Submission of questions in advance of the AGM

Shareholders may submit questions related to the proposed resolutions to be tabled for approval at the AGM in the following manner:

- (a) by email via AGM2025@choffshore.com.sg; or
- (b) in hard copy by sending by post to the Company's registered office at 438A Alexandra Road #08-10 Alexandra Technopark Singapore 119967.

All questions submitted must be accompanied with the following information:

- (a) the shareholder's full name;
- (b) the shareholder's identification/UEN/registration number;
- (c) the manner in which the shareholder holds shares in the Company (e.g. via CDP, CPF, SRS and/or Scrip); and
- (d) contact number & email address

for verification purposes, failing which, the submission will be treated as invalid.

Deadline for submitting questions: All questions must be submitted by 10.00 a.m. on 16 April 2025 ("**Submission Deadline**").

The Company will respond to substantial and relevant questions by 8.30 a.m. on 20 April 2025, and post them on the Company's website at URL https://www.choffshore.com.sg/announcements/2025-2 as well as on the SGX website at URL https://www.sgx.com/securities/company-announcements. Substantially similar questions received will be consolidated and consequently, not all questions may be individually addressed. Questions submitted by shareholders after Submission Deadline will be addressed at the AGM.

7. Minutes of AGM

The minutes of the AGM will be published on the SGXNET and the Company's website within one month after the date of the AGM.

"Relevant Intermediary" means:

- (a) a banking corporation licensed under the Banking Act 1970 of Singapore or a wholly-owned subsidiary of such a banking corporation, whose business includes the provision of nominee services and who holds shares in that capacity;
- (b) a person holding a capital markets services licence to provide custodial services for securities under the Securities and Futures Act 2001 of Singapore and who holds shares in that capacity; or
- (c) the Central Provident Fund Board ("CPF Board") established by the Central Provident Fund Act 1953 of Singapore, in respect of shares purchased under the subsidiary legislation made under that Act providing for the making of investments from the contributions and interest standing to the credit of members of the Central Provident Fund, if the CPF Board holds those shares in the capacity of an intermediary pursuant to or in accordance with that subsidiary legislation.

Personal data privacy:

By submitting an instrument appointing the Chairman of the Meeting as proxy to attend, speak and vote at the AGM and/ or any adjournment thereof, a member of the Company consents to the collection, use and disclosure of the member's personal data by the Company (or its agents or service providers) for the purpose of the processing, administration and analysis by the Company (or its agents or service providers) of the appointment of the Chairman of the Meeting as proxy for the AGM (including any adjournment thereof) and the preparation and compilation of the attendance lists, minutes and other documents relating to the AGM (including any adjournment thereof), and in order for the Company (or its agents or service providers) to comply with any applicable laws, listing rules, take-over rules, regulations and/or guidelines.

DECLARATION REQUIRED BY RULE 720(6) OF THE LISTING MANUAL OF THE SGX-ST

Name of Director	AHMAD NIZAM BIN ABBAS
Date of Appointment	14 May 2021
Date of last Re-Election	22 April 2022
Age	57
Country of principal residence	Singapore
The Board's comments on this appointment (including rationale, selection criteria, board diversity considerations, and the search and nomination process)	The Board of Directors of the Company has accepted the Nominating Committee's recommendation on Mr Ahmad Nizam Bin Abbas's re-election after taking into consideration of Mr Ahmad Nizam Bin Abbas's contribution and performance as Independent Director of the Company and the size, composition and diversity of skillsets on the Board, and is satisfied that Mr Ahmad Nizam Bin Abbas will continue to contribute meaningfully to the Board.
Whether the appointment is executive, and if so, the area of responsibility	Non-Executive
Job Title	Independent Director Chairman of Remuneration Committee Member of Nominating Committee
Professional qualifications	Mr Ahmad Nizam Bin Abbas holds a Bachelor of Arts (Hons) Law & English from University of Keele, United Kingdom, a Master of Laws from the Singapore Management University
Working experience and occupation(s) during the past 10 years	2022 – Present: Managing Director, Crescent Law Chambers LLC 2021 – 2022: Senior Partner, Emerald Law 2019 – 2020: Of Counsel, K & L Gates Straits Law LLC 2006 – 2018: Director, Straits Law LLC
Shareholding interest in the listed issuer and its subsidiaries	Nil
Any relationship (including immediate family relationships) with any existing director, existing executive officer, the issuer and/or substantial shareholder of the listed issuer or of any of its principal subsidiaries	None
Conflict of interest (including any competing business)	Nil
Undertaking (in the format set out in Appendix 7.7) under Rule 720(1) has been submitted to the listed issuer	Yes

Other Principal Commitments including Directorships

- Past (for the last 5 years)

Past Directorship:

MediaCorp Pte. Ltd.

Era Dance Theatre Limited

Past Principal Commitments:

Senior Partner, Emerald Law

Member of Panel of Advisers, Vulnerable Adult Court, Singapore Member of Public Guardian Advisory Committee, Singapore

Member of Pro-Bono Expert Panel, Singapore Management University

Other Principal Commitments including

Directorships

- Present

Present Directorship:

Crescent Law Chambers LLC

Present Principal Commitments:

Managing Director, Crescent Law Chambers

Member of Panel of Advisers, Youth Court, Singapore Member of Maintenance of Parents' Tribunal, Singapore

Member of Institutional Discipline Advisory Committee, Singapore

Member of Citizenship Committee of Inquiry, Singapore

Member of Mandatory Aftercare Advisory Committee, Singapore

Associate Faculty at School of Law, Singapore University of Social Sciences District Councillor, Central Singapore Community Development Council

(a) Whether at any time during the last 10 years, an application or a petition under any bankruptcy law of any jurisdiction was filed against him or against a partnership of which he was a partner at the time when he was a partner or at any time within 2 years from the date he ceased to be a partner?

No

No

- (b) Whether at any time during the last 10 years, an application or a petition under any law of any jurisdiction was filed against an entity (not being a partnership) of which he was a director or an equivalent person or a key executive, at the time when he was a director or an equivalent person or a key executive of that entity or at any time within 2 years from the date he ceased to be a director or an equivalent person or a key executive of that entity, for the winding up or dissolution of that entity or, where that entity is the trustee of a business trust, that business trust, on the ground of insolvency?
- No

(c) Whether there is any unsatisfied judgment against him?

INC

No

(d) Whether he has ever been convicted of any offence, in Singapore or elsewhere, involving fraud or dishonesty which is punishable with imprisonment, or has been the subject of any criminal proceedings (including any pending criminal proceedings of which he is aware) for such purpose?

No

(e) Whether he has ever been convicted of any offence, in Singapore or elsewhere, involving a breach of any law or regulatory requirement that relates to the securities or futures industry in Singapore or elsewhere, or has been the subject of any criminal proceedings (including any pending criminal proceedings of which he is aware) for such breach?

(f) Whether at any time during the last 10 years, judgment has been entered against him in any civil proceedings in Singapore or elsewhere involving a breach of any law or regulatory requirement that relates to the securities or futures industry in Singapore or elsewhere, or a finding of fraud, misrepresentation or dishonesty on his part, or he has been the subject of any civil proceedings (including any pending civil proceedings of which he is aware) involving an allegation of fraud, misrepresentation or dishonesty on his part?

No

(g)		ther he has ever been convicted in Singapore or elsewhere of any offence in connection with ormation or management of any entity or business trust?	No
(h)	entit	ther he has ever been disqualified from acting as a director or an equivalent person of any y (including the trustee of a business trust), or from taking part directly or indirectly in the agement of any entity or business trust?	No
(i)	gove	ther he has ever been the subject of any order, judgment or ruling of any court, tribunal or ernmental body, permanently or temporarily enjoining him from engaging in any type of ness practice or activity?	No
(j)		ther he has ever, to his knowledge, been concerned with the management or conduct, in apore or elsewhere, of the affairs of:—	
	(i)	any corporation which has been investigated for a breach of any law or regulatory requirement governing corporations in Singapore or elsewhere; or	No
	(ii)	any entity (not being a corporation) which has been investigated for a breach of any law or regulatory requirement governing such entities in Singapore or elsewhere; or	No
	(iii)	any business trust which has been investigated for a breach of any law or regulatory requirement governing business trusts in Singapore or elsewhere; or	No
	(iv)	any entity or business trust which has been investigated for a breach of any law or regulatory requirement that relates to the securities or futures industry in Singapore or elsewhere.	No
(k)	has k regu	ther he has been the subject of any current or past investigation or disciplinary proceedings, or been reprimanded or issued any warning, by the Monetary Authority of Singapore or any other latory authority, exchange, professional body or government agency, whether in Singapore sewhere?	No

DECLARATION REQUIRED BY RULE 720(6) OF THE LISTING MANUAL OF THE SGX-ST

Name of Director	THIA PENG HEOK GEORGE
Date of Appointment	30 Mar 2015
Date of last Re-Election	21 April 2023
Age	76
Country of principal residence	Singapore
The Board's comments on this appointment (including rationale, selection criteria, board diversity considerations, and the search and nomination process)	The Board of Directors of the Company has accepted the Nominating Committee's recommendation on Mr Thia Peng Heok George's re-election after taking into consideration of Mr Thia Peng Heok George's contribution and performance as Non-Executive Non-Independent Director of the Company and the size, composition and diversity of skillsets on the Board, and is satisfied that Mr Thia Peng Heok George will continue to contribute meaningfully to the Board.
Whether the appointment is executive, and if so, the area of responsibility	Non-Executive
Job Title	Non-Executive Non-Independent Director Member of Audit & Risk Management Committee
Professional qualifications	Life Member of the Institute of Singapore Chartered Accountants Retired Member of the Association of Chartered Certified Accountants (UK) Master of Gerontology from Singapore University of Social Science
Working experience and occupation(s) during the past 10 years	2019 – Present: Business Consultant, GAAB Private Limited 2005 – 2019: Consultant, Asianic Private Limited
Shareholding interest in the listed issuer and its subsidiaries	Nil
Any relationship (including immediate family relationships) with any existing director, existing executive officer, the issuer and/or substantial shareholder of the listed issuer or of any of its principal subsidiaries	None
Conflict of interest (including any competing business)	Nil
Undertaking (in the format set out in Appendix 7.7) under Rule 720(1) has been submitted to the listed issuer	Yes

Other Principal Commitments Past Directorship: including Directorships Singapore Institute of Management Group Limited - Past (for the last 5 years) Past Principal Commitments: Singapore Institute of Management (Board of Governors) Other Principal Commitments Present Directorship: including Directorships Yoma Strategic Holdings Limited Present Asiainc Private Limited Thia Holdings Private Limited **GAAB Private Limited** Present Principal Commitments: National Cancer Centre of Singapore (Board of Trustees) (a) Whether at any time during the last 10 years, an application or a petition under any bankruptcy law No of any jurisdiction was filed against him or against a partnership of which he was a partner at the time when he was a partner or at any time within 2 years from the date he ceased to be a partner? (b) Whether at any time during the last 10 years, an application or a petition under any law of any No jurisdiction was filed against an entity (not being a partnership) of which he was a director or an equivalent person or a key executive, at the time when he was a director or an equivalent person or a key executive of that entity or at any time within 2 years from the date he ceased to be a director or an equivalent person or a key executive of that entity, for the winding up or dissolution of that entity or, where that entity is the trustee of a business trust, that business trust, on the ground of insolvency? (c) Whether there is any unsatisfied judgment against him? No (d) Whether he has ever been convicted of any offence, in Singapore or elsewhere, involving fraud No or dishonesty which is punishable with imprisonment, or has been the subject of any criminal proceedings (including any pending criminal proceedings of which he is aware) for such purpose? Whether he has ever been convicted of any offence, in Singapore or elsewhere, involving a breach (e) No of any law or regulatory requirement that relates to the securities or futures industry in Singapore or elsewhere, or has been the subject of any criminal proceedings (including any pending criminal proceedings of which he is aware) for such breach?

(f)	proc that misre (incl	ther at any time during the last 10 years, judgment has been entered against him in any civil eedings in Singapore or elsewhere involving a breach of any law or regulatory requirement relates to the securities or futures industry in Singapore or elsewhere, or a finding of fraud, epresentation or dishonesty on his part, or he has been the subject of any civil proceedings uding any pending civil proceedings of which he is aware) involving an allegation of fraud, epresentation or dishonesty on his part?	No
(g)		ther he has ever been convicted in Singapore or elsewhere of any offence in connection with ormation or management of any entity or business trust?	No
(h)	entit	ther he has ever been disqualified from acting as a director or an equivalent person of any y (including the trustee of a business trust), or from taking part directly or indirectly in the agement of any entity or business trust?	No
(i)	or go	ther he has ever been the subject of any order, judgment or ruling of any court, tribunal overnmental body, permanently or temporarily enjoining him from engaging in any type of ness practice or activity?	No
(j)		ther he has ever, to his knowledge, been concerned with the management or conduct, in apore or elsewhere, of the affairs of:—	
	(i)	any corporation which has been investigated for a breach of any law or regulatory requirement governing corporations in Singapore or elsewhere; or	No
	(ii)	any entity (not being a corporation) which has been investigated for a breach of any law or regulatory requirement governing such entities in Singapore or elsewhere; or	No
	(iii)	any business trust which has been investigated for a breach of any law or regulatory requirement governing business trusts in Singapore or elsewhere; or	No
	(iv)	any entity or business trust which has been investigated for a breach of any law or regulatory requirement that relates to the securities or futures industry in Singapore or elsewhere.	No
(k)	has b regu	ther he has been the subject of any current or past investigation or disciplinary proceedings, or been reprimanded or issued any warning, by the Monetary Authority of Singapore or any other latory authority, exchange, professional body or government agency, whether in Singapore sewhere?	No

DECLARATION REQUIRED BY RULE 720(6) OF THE LISTING MANUAL OF THE SGX-ST

Name of Director	TAN KIANG KHERNG
Date of Appointment	27 Aug 2018
Date of last Re-Election	21 April 2023
Age	55
Country of principal residence	Singapore
The Board's comments on this appointment (including rationale, selection criteria, board diversity considerations, and the search and nomination process)	The Board of Directors of the Company has accepted the Nominating Committee's recommendation on Mr Tan Kiang Kherng's re-election after taking into consideration of Mr Tan Kiang Kherng's contribution and performance as Non-Executive Non-Independent Director of the Company and the size, composition and diversity of skillsets on the Board, and is satisfied that Mr Tan Kiang Kherng will continue to contribute meaningfully to the Board.
Whether the appointment is executive, and if so, the area of responsibility	Non-Executive
Job Title	Non-Executive Non-Independent Director
Professional qualifications	Bachelor of Accountancy (Honours) degree from Nanyang Technological University, Singapore. Member of the Institute of Singapore Chartered Accountants
Working experience and occupation(s) during the past 10 years	2013 – Present: Chief Financial Officer, Baker Technology Limited 2002 – 2013: Financial Controller, Baker Technology Limited
Shareholding interest in the listed issuer and its subsidiaries	Nil
Any relationship (including immediate family relationships) with any existing director, existing executive officer, the issuer and/or substantial shareholder of the listed issuer or of any of its principal subsidiaries	None
Conflict of interest (including any competing business)	Nil
Undertaking (in the format set out in Appendix 7.7) under Rule 720(1) has been submitted to the listed issuer	Yes

Other Principal Commitments including Past Directorship: **Directorships** MarineCo Limited (dissolved via member voluntary liquidation) - Past (for the last 5 years) Interseas Sdn. Bhd. Past Principal Commitments: Other Principal Commitments including Present Directorship: Directorships CHO Ship Management Pte. Ltd. Present Delaware Marine Pte Ltd Garo Pte. Ltd. Offshore Gold Shipping Pte. Ltd. Pembrooke Marine Pte Ltd Sea Glory Private Limited Venture Offshore Pte. Ltd. CHO Investment Pte. Ltd. High Majestic Sdn. Bhd. Pearl Marine Pte. Ltd. PT Bahtera Nusantara Indonesia Present Principal Commitments: Chief Financial Officer of Baker Technology Limited (a) Whether at any time during the last 10 years, an application or a petition under any bankruptcy law No of any jurisdiction was filed against him or against a partnership of which he was a partner at the time when he was a partner or at any time within 2 years from the date he ceased to be a partner? (b) Whether at any time during the last 10 years, an application or a petition under any law of any No jurisdiction was filed against an entity (not being a partnership) of which he was a director or an equivalent person or a key executive, at the time when he was a director or an equivalent person or a key executive of that entity or at any time within 2 years from the date he ceased to be a director or an equivalent person or a key executive of that entity, for the winding up or dissolution of that entity or, where that entity is the trustee of a business trust, that business trust, on the ground of insolvency? Whether there is any unsatisfied judgment against him? (c) No (d) Whether he has ever been convicted of any offence, in Singapore or elsewhere, involving fraud No or dishonesty which is punishable with imprisonment, or has been the subject of any criminal proceedings (including any pending criminal proceedings of which he is aware) for such purpose? (e) Whether he has ever been convicted of any offence, in Singapore or elsewhere, involving a breach No of any law or regulatory requirement that relates to the securities or futures industry in Singapore

or elsewhere, or has been the subject of any criminal proceedings (including any pending criminal

proceedings of which he is aware) for such breach?

(f)	proc that misre (incl	ther at any time during the last 10 years, judgment has been entered against him in any civil eedings in Singapore or elsewhere involving a breach of any law or regulatory requirement relates to the securities or futures industry in Singapore or elsewhere, or a finding of fraud, epresentation or dishonesty on his part, or he has been the subject of any civil proceedings uding any pending civil proceedings of which he is aware) involving an allegation of fraud, epresentation or dishonesty on his part?	No
(g)		ther he has ever been convicted in Singapore or elsewhere of any offence in connection with ormation or management of any entity or business trust?	No
(h)	entit	ther he has ever been disqualified from acting as a director or an equivalent person of any y (including the trustee of a business trust), or from taking part directly or indirectly in the agement of any entity or business trust?	No
(i)	or go	ther he has ever been the subject of any order, judgment or ruling of any court, tribunal overnmental body, permanently or temporarily enjoining him from engaging in any type of ness practice or activity?	No
(j)		ther he has ever, to his knowledge, been concerned with the management or conduct, in apore or elsewhere, of the affairs of:—	
	(i)	any corporation which has been investigated for a breach of any law or regulatory requirement governing corporations in Singapore or elsewhere; or	No
	(ii)	any entity (not being a corporation) which has been investigated for a breach of any law or regulatory requirement governing such entities in Singapore or elsewhere; or	No
	(iii)	any business trust which has been investigated for a breach of any law or regulatory requirement governing business trusts in Singapore or elsewhere; or	No
	(iv)	any entity or business trust which has been investigated for a breach of any law or regulatory requirement that relates to the securities or futures industry in Singapore or elsewhere.	No
(k)	has k regu	ther he has been the subject of any current or past investigation or disciplinary proceedings, or been reprimanded or issued any warning, by the Monetary Authority of Singapore or any other latory authority, exchange, professional body or government agency, whether in Singapore sewhere?	No

CH OFFSHORE LTD.

(Unique Entity No. 197600666D) (Incorporated in the Republic of Singapore)

ANNUAL GENERAL MEETING PROXY FORM

(Please see notes overleaf before completing this Form)

IMPORTANT:

- 1. The Annual General Meeting (the "AGM" or the "Meeting") will be held, in a wholly physical format. There will be no option for shareholders to participate virtually.
- 2. **Printed copies of the Notice of AGM and this proxy form will be sent to shareholders by post**. These documents will be published on the Company's website at the URL https://www.choffshore.com.sg/announcements/2025-2/ and the SGX website at the URL https://www.sgx.com/securities/company-announcements.

sp	nks or SRS Operators to ease read the notes over eak and vote on his/her/					
*I/We	· ————		(Name),	(NRIC	C/Passport/	Co. Reg. No.
of						(Address)
	- *	and of CIL OFFCHORE IT	D (+la = "C	L		(/ (dd/ 655))
Name		Address	D. (the "Company"), hereby appoin NRIC/		tion of Char	roboldings
INami	=	Address	Passport No.	No. of S	tion of Sha	%
and/o	r (delete as approp	priate)				
Name	е	Address	NRIC/	Propor	tion of Sha	reholdings
			Passport No.	No. of S	hares	%
thered at the De	of. *I/We direct *my AGM as indicated b lete where inapplicable ing will be conducted b	n/our *proxy/proxies to vo pelow. by poll. If you wish your proxy(ie	ngapore 126887 on Friday, 25 April 2 te for or against or to abstain from s) to cast all your votes "for" or "against" a re ively, please indicate the number of votes "fo	2025 at 10.00 a.n voting on the re	n. and at any solutions to	be proposed X" in the "For" or
therece at the * De * Voi "Ag of tha res (ii)	of. *I/We direct *my AGM as indicated be lete where inapplicable ing will be conducted be ainst" box provided in re- that resolution. If you wi t resolution. Alternatively colution. In the absence of the appointment of the	n/our *proxy/proxies to vo pelow. by poll. If you wish your proxy(ie espect of that resolution. Alternat ish your proxy(ies) to abstain fro y, please indicate the number of of specific directions in respect Chairman of the Meeting as you	te for or against or to abstain from s) to cast all your votes "for" or "against" a re	2025 at 10.00 a.n voting on the re esolution, please indor" or "against" in the th an "X" in the "Absain from voting in the te or abstain from vs invalid.	n. and at any solutions to dicate with an ""For" or "Again tain" box provie "Abstain" box toting at his/he	x adjournment be proposed X" in the "For" or st" box in respect ded in respect of in respect of that ar discretion; and
therect at the * De * Vot "Ag of tha res	of. *I/We direct *my AGM as indicated be lete where inapplicable ing will be conducted be lainst" box provided in re- that resolution. If you will t resolution. Alternatively colution. In the absence of the appointment of the	n/our *proxy/proxies to vo pelow. by poll. If you wish your proxy(ie) espect of that resolution. Alternatish your proxy(ies) to abstain froy, please indicate the number of specific directions in respect of specific directions in respect of the chairman of the Meeting as youting to:	te for or against or to abstain from s) to cast all your votes "for" or "against" a re ively, please indicate the number of votes "for m voting on a resolution, please indicate wi shares that your proxy(ies) is directed to abst. of a resolution, (i) the proxy/proxies will vo	2025 at 10.00 a.n voting on the re esolution, please indor or "against" in the th an "X" in the "Absain from voting in the te or abstain from v	n. and at any solutions to dicate with an " "For" or "Again tain" box provie "Abstain" box	x adjournment x be proposed X" in the "For" or st" box in respect ded in respect of that
therece at the * De # Voi "Ag of tha res (ii)	of. *I/We direct *my AGM as indicated be lete where inapplicable being will be conducted be lete where inapplicable lete where	n/our *proxy/proxies to vo pelow. by poll. If you wish your proxy(iest perspect of that resolution. Alternatish your proxy(ies) to abstain from your proxy(ie	te for or against or to abstain from s) to cast all your votes "for" or "against" a re ively, please indicate the number of votes "for m voting on a resolution, please indicate wi shares that your proxy(ies) is directed to abst. of a resolution, (i) the proxy/proxies will vo	esolution, please ind or or "against" in the "Abs ain from voting in the te or abstain from v s invalid.	n. and at any solutions to dicate with an ""For" or "Again tain" box provie "Abstain" box toting at his/he	x adjournment be proposed X" in the "For" or st" box in respect ded in respect of in respect of that ar discretion; and
therece at the * De # Voi "Ag of tha res (ii) No.	of. *I/We direct *my AGM as indicated be lete where inapplicable being will be conducted be lete where inapplicable lete where inapplicable being will be conducted be lete and be conducted be lete that resolution. If you wi to resolution. Alternatively colution. In the absence of the appointment of the Resolutions relate ORDINARY BUSII Adoption of Direct ended 31 Deceme	n/our *proxy/proxies to vo pelow. by poll. If you wish your proxy(iesespect of that resolution. Alternatish your proxy(ies) to abstain froy, please indicate the number of of specific directions in respect. Chairman of the Meeting as you ting to: NESS ctors' Statement and Audiaber 2024	te for or against or to abstain from s) to cast all your votes "for" or "against" a re ively, please indicate the number of votes "for m voting on a resolution, please indicate wi shares that your proxy(ies) is directed to absta of a resolution, (i) the proxy/proxies will vo ur proxy for that resolution will be treated a	esolution, please ind or or "against" in the "Abs ain from voting in the te or abstain from v s invalid.	n. and at any solutions to dicate with an ""For" or "Again tain" box provie "Abstain" box toting at his/he	x adjournment be proposed X" in the "For" or st" box in respect ded in respect of in respect of that ar discretion; and
therece at the at the * De * Voi * Ag of that res (ii) No.	of. *I/We direct *my AGM as indicated be lete where inapplicable leting will be conducted be lainst" box provided in re- that resolution. If you wi t resolution. Alternatively colution. In the absence of the appointment of the Resolutions relate ORDINARY BUSII Adoption of Direct ended 31 Decem Approval of Direct	n/our *proxy/proxies to vo pelow. by poll. If you wish your proxy(iesespect of that resolution. Alternatish your proxy(ies) to abstain from the y, please indicate the number of of specific directions in respect to Chairman of the Meeting as you ting to: NESS ctors' Statement and Audither 2024 ctors' Fees for the financial	te for or against or to abstain from s) to cast all your votes "for" or "against" a resively, please indicate the number of votes "form voting on a resolution, please indicate with shares that your proxy(ies) is directed to abstrof a resolution, (i) the proxy/proxies will vour proxy for that resolution will be treated a sited Financial Statements for the year ending 31 December 2025	esolution, please ind or or "against" in the "Abs ain from voting in the te or abstain from v s invalid.	n. and at any solutions to dicate with an ""For" or "Again tain" box provie "Abstain" box toting at his/he	x adjournment be proposed X" in the "For" or st" box in respect ded in respect of in respect of that ar discretion; and
therece at the at the * De * Voo 'Ag of tha res (ii) No.	of. *I/We direct *my AGM as indicated be lete where inapplicable lete where in	n/our *proxy/proxies to vo pelow. by poll. If you wish your proxy(iesespect of that resolution. Alternation is your proxy(ies) to abstain from the Meeting as your ting to: NESS ctors' Statement and Audit about 2024 ctors' Fees for the financial rahmad Nizam Bin Abbas	te for or against or to abstain from s) to cast all your votes "for" or "against" a revively, please indicate the number of votes "form voting on a resolution, please indicate wishares that your proxy(ies) is directed to abstroate a resolution, (i) the proxy/proxies will vour proxy for that resolution will be treated a sited Financial Statements for the year ending 31 December 2025 is as a Director	esolution, please ind or or "against" in the "Abs ain from voting in the te or abstain from v s invalid.	n. and at any solutions to dicate with an ""For" or "Again tain" box provie "Abstain" box toting at his/he	x adjournment be proposed X" in the "For" or st" box in respect ded in respect of in respect of that ar discretion; and
therecent the the there is the	of. *I/We direct *my AGM as indicated be lete where inapplicable lete where in	n/our *proxy/proxies to vobelow. by poll. If you wish your proxy(iespect of that resolution. Alternatish your proxy(ies) to abstain froy, please indicate the number of of specific directions in respect thairman of the Meeting as youting to: NESS ctors' Statement and Audiber 2024 ctors' Fees for the financiate Ahmad Nizam Bin Abbast Thia Peng Heok George	te for or against or to abstain from s) to cast all your votes "for" or "against" a revively, please indicate the number of votes "form voting on a resolution, please indicate wishares that your proxy(ies) is directed to abstrof a resolution, (i) the proxy/proxies will vour proxy for that resolution will be treated a site of Financial Statements for the year ending 31 December 2025 is as a Director as a Director	esolution, please ind or or "against" in the "Abs ain from voting in the te or abstain from v s invalid.	n. and at any solutions to dicate with an ""For" or "Again tain" box provie "Abstain" box toting at his/he	x adjournment be proposed X" in the "For" or st" box in respect ded in respect of in respect of that ar discretion; and
therece at the cat the	of. *I/We direct *my AGM as indicated be lete where inapplicable lete where in	n/our *proxy/proxies to vobelow. by poll. If you wish your proxy(iespect of that resolution. Alternatish your proxy(ies) to abstain froy, please indicate the number of of specific directions in respect thairman of the Meeting as youting to: NESS ctors' Statement and Audiber 2024 ctors' Fees for the financiar Ahmad Nizam Bin Abbar Thia Peng Heok George Tan Kiang Kherng as a Declaration of the process of the second of the process of the	te for or against or to abstain from s) to cast all your votes "for" or "against" a re ively, please indicate the number of votes "for m voting on a resolution, please indicate wi shares that your proxy(ies) is directed to absta of a resolution, (i) the proxy/proxies will vo ur proxy for that resolution will be treated a ited Financial Statements for the year all year ending 31 December 2025 s as a Director as a Director irector	esolution, please ind or or "against" in the "Abs ain from voting in the te or abstain from v s invalid.	n. and at any solutions to dicate with an ""For" or "Again tain" box provie "Abstain" box toting at his/he	x adjournment be proposed X" in the "For" or st" box in respect ded in respect of in respect of that ar discretion; and
therece the the the the the the the the the th	of. *I/We direct *my AGM as indicated be lete where inapplicable lete where in	n/our *proxy/proxies to vobelow. Delow. Delo	te for or against or to abstain from s) to cast all your votes "for" or "against" a re ively, please indicate the number of votes "for m voting on a resolution, please indicate wi shares that your proxy(ies) is directed to absta of a resolution, (i) the proxy/proxies will vo ur proxy for that resolution will be treated a ited Financial Statements for the year all year ending 31 December 2025 s as a Director as a Director irector	esolution, please ind or or "against" in the "Abs ain from voting in the te or abstain from v s invalid.	n. and at any solutions to dicate with an ""For" or "Again tain" box provie "Abstain" box toting at his/he	x adjournment be proposed X" in the "For" or st" box in respect ded in respect of in respect of that ar discretion; and
therece at the cat the	of. *I/We direct *my AGM as indicated be lete where inapplicable lete where in	n/our *proxy/proxies to vobelow. Deplow. Deplo	te for or against or to abstain from s) to cast all your votes "for" or "against" a re ively, please indicate the number of votes "for m voting on a resolution, please indicate wi shares that your proxy(ies) is directed to absta of a resolution, (i) the proxy/proxies will vo ar proxy for that resolution will be treated a ited Financial Statements for the year all year ending 31 December 2025 as as a Director as a Director irector Auditor	esolution, please ind or or "against" in the "Abs ain from voting in the te or abstain from v s invalid.	n. and at any solutions to dicate with an ""For" or "Again tain" box provie "Abstain" box toting at his/he	x adjournment be proposed X" in the "For" or st" box in respect ded in respect of in respect of that ar discretion; and
therece at the at the work with the work wit	of. *I/We direct *my AGM as indicated be lete where inapplicable being will be conducted be lete where inapplicable lete that resolution. If you wi t resolution. If you the transition in the transition in the transition in the that resolution. If you wi t resolution. If	r/our *proxy/proxies to vocelow. Poy poll. If you wish your proxy(iest perspect of that resolution. Alternatish your proxy(iest) to abstain from the your proxy(iest) to abstain from the your proxy(iest) to abstain from the second for specific directions in respect Chairman of the Meeting as your ting to: NESS Ctors' Statement and Auditaber 2024 Ctors' Fees for the financiater Ahmad Nizam Bin Abbaser Thia Peng Heok Georger Tan Kiang Kherng as a Dof Ernst & Young LLP as ASS and issue new shares and	te for or against or to abstain from s) to cast all your votes "for" or "against" a re ively, please indicate the number of votes "for m voting on a resolution, please indicate wi shares that your proxy(ies) is directed to absta of a resolution, (i) the proxy/proxies will vo ur proxy for that resolution will be treated a ited Financial Statements for the year all year ending 31 December 2025 s as a Director as a Director irector	esolution, please ind or or "against" in the than "X" in the "Absain from voting in the te or abstain from v s invalid. For#	n. and at any solutions to dicate with an ""For" or "Again tain" box provie "Abstain" box toting at his/he	x adjournment be proposed X" in the "For" or st" box in respect ded in respect of in respect of that ar discretion; and
therece at the at the * De * Voi "Ag of that res (ii) * No. 1 2 3 4 5 6	of. *I/We direct *my AGM as indicated be lete where inapplicable lete where in	r/our *proxy/proxies to vocelow. Poy poll. If you wish your proxy(iest perspect of that resolution. Alternatish your proxy(iest) to abstain from the your proxy(iest) to abstain from the your proxy(iest) to abstain from the second for specific directions in respect Chairman of the Meeting as your ting to: NESS Ctors' Statement and Auditaber 2024 Ctors' Fees for the financiater Ahmad Nizam Bin Abbaser Thia Peng Heok Georger Tan Kiang Kherng as a Dof Ernst & Young LLP as ASS and issue new shares and	te for or against or to abstain from s) to cast all your votes "for" or "against" a re ively, please indicate the number of votes "for m voting on a resolution, please indicate wi shares that your proxy(ies) is directed to absta of a resolution, (i) the proxy/proxies will vo ur proxy for that resolution will be treated a sited Financial Statements for the year as a Director as a Director as a Director as a Director auditor d/or convertible securities ons and to issue shares pursuant to to	esolution, please ind or or "against" in the than "X" in the "Absain from voting in the te or abstain from v s invalid. For#	n. and at any solutions to dicate with an ""For" or "Again tain" box provie "Abstain" box toting at his/he	x adjournment be proposed X" in the "For" or st" box in respect ded in respect of in respect of that ar discretion; and
therece at the cat the	of. *I/We direct *my AGM as indicated be lete where inapplicable lete where in	n/our *proxy/proxies to voo pelow. Doy poll. If you wish your proxy(iest perspect of that resolution. Alternatish your proxy(iest) to abstain from the young proxy(iest) to abstain from the young proxy(iest) to abstain from the young perspect of specific directions in respect to Chairman of the Meeting as you thing to: NESS Cotors' Statement and Auditaber 2024 Cotors' Fees for the financiar Ahmad Nizam Bin Abbaser Thia Peng Heok Georger Tan Kiang Kherng as a Dof Ernst & Young LLP as A SSS and issue new shares and ority to offer and grant opticologyee Share Option Scherolders.	te for or against or to abstain from s) to cast all your votes "for" or "against" a re ively, please indicate the number of votes "for m voting on a resolution, please indicate wi shares that your proxy(ies) is directed to absta of a resolution, (i) the proxy/proxies will vo ur proxy for that resolution will be treated a sited Financial Statements for the year as a Director as a Director as a Director as a Director auditor d/or convertible securities ons and to issue shares pursuant to to	esolution, please ind or or "against" in the than "X" in the "Absain from voting in the te or abstain from v s invalid. For#	n. and at any solutions to dicate with an ""For" or "Again tain" box provie "Abstain" box toting at his/he	x adjournment be proposed X" in the "For" or st" box in respect ded in respect of in respect of that ar discretion; and
therece at the cat the	of. *I/We direct *my AGM as indicated be lete where inapplicable lete where in	n/our *proxy/proxies to voo pelow. Doy poll. If you wish your proxy(iest perspect of that resolution. Alternatish your proxy(iest) to abstain from the young proxy(iest) to abstain from the young proxy(iest) to abstain from the young perspect of specific directions in respect to Chairman of the Meeting as you thing to: NESS Cotors' Statement and Auditaber 2024 Cotors' Fees for the financiar Ahmad Nizam Bin Abbaser Thia Peng Heok Georger Tan Kiang Kherng as a Dof Ernst & Young LLP as A SSS and issue new shares and ority to offer and grant opticologyee Share Option Scherolders.	te for or against or to abstain from s) to cast all your votes "for" or "against" a re ively, please indicate the number of votes "for m voting on a resolution, please indicate wi shares that your proxy(ies) is directed to absta of a resolution, (i) the proxy/proxies will vo ur proxy for that resolution will be treated a sited Financial Statements for the year as a Director as a Director as a Director as a Director auditor d/or convertible securities ons and to issue shares pursuant to to	esolution, please ind or or "against" in the than "X" in the "Absain from voting in the te or abstain from v s invalid. For#	n. and at any solutions to dicate with an ""For" or "Again tain" box provie "Abstain" box toting at his/he	x adjournment be proposed X" in the "For" or st" box in respect ded in respect of in respect of that ar discretion; and
therece at the cat the	of. *I/We direct *my AGM as indicated be lete where inapplicable lete where in	r/our *proxy/proxies to vooelow. by poll. If you wish your proxy(iesespect of that resolution. Alternatish your proxy(ies) to abstain from the young proxy (ies) to abstain from the young as you the young to a young the young to a young the young	te for or against or to abstain from s) to cast all your votes "for" or "against" a re ively, please indicate the number of votes "for m voting on a resolution, please indicate wi shares that your proxy(ies) is directed to absta of a resolution, (i) the proxy/proxies will vo ur proxy for that resolution will be treated a sited Financial Statements for the year as a Director as a Director irector Auditor d/or convertible securities ons and to issue shares pursuant to terme	esolution, please ind or or "against" in the than "X" in the "Absain from voting in the te or abstain from v s invalid. For#	n. and at any solutions to dicate with an ""For" or "Again tain" box provie "Abstain" box toting at his/he	x adjournment be proposed X" in the "For" or st" box in respect ded in respect of in respect of that ar discretion; and
therece at the cat the	of. *I/We direct *my AGM as indicated be lete where inapplicable lete where in	r/our *proxy/proxies to voo below. by poll. If you wish your proxy(iespect of that resolution. Alternatish your proxy(ies) to abstain from the young proxy from the Meeting as your chairman of the Meeting as your ting to: NESS Coors' Statement and Audition and Audition and Nizam Bin Abbasis Thia Peng Heok George Tan Kiang Kherng as a Dof Ernst & Young LLP as A SS and issue new shares and prity to offer and grant optical pologee Share Option Schefeneral Mandate	te for or against or to abstain from s) to cast all your votes "for" or "against" a relively, please indicate the number of votes "form voting on a resolution, please indicate wishares that your proxy(ies) is directed to abstroof a resolution, (i) the proxy/proxies will vour proxy for that resolution will be treated a little Financial Statements for the year ending 31 December 2025 as as a Director as a Director as a Director director director and to issue shares pursuant to the me	esolution, please indor" or "against" in the "th an "X" in the "Absain from voting in the te or abstain from v s invalid. For# ear the limit the "Absain from v s invalid.	n. and at any solutions to dicate with an "For" or "Again tain" box provice "Abstain" box toting at his/he	x adjournment be proposed X" in the "For" or st" box in respect ded in respect of that rediscretion; and Abstain#
thered at the area (ii) No. 1 2 3 4 5 6 7 8	of. *I/We direct *my AGM as indicated be lete where inapplicable lete where in	r/our *proxy/proxies to vooelow. by poll. If you wish your proxy(iesespect of that resolution. Alternatish your proxy(ies) to abstain from the young proxy (ies) to abstain from the young as you the young to a young the young to a young the young	te for or against or to abstain from s) to cast all your votes "for" or "against" a relively, please indicate the number of votes "for moving on a resolution, please indicate wishares that your proxy(ies) is directed to abstroa a resolution, (i) the proxy/proxies will vour proxy for that resolution will be treated a site of a resolution will be treated a site of a resolution of the year ending 31 December 2025 as as a Director and to issue shares pursuant to the me	esolution, please indor" or "against" in the "th an "X" in the "Absain from voting in the te or abstain from v s invalid. For# ear	n. and at any solutions to dicate with an "For" or "Again tain" box provice "Abstain" box oting at his/he Against#	x adjournment be proposed X" in the "For" or st" box in respect ded in respect of that rediscretion; and Abstain#



NOTES TO PROXY FORM

- 1. If the member has shares entered against his name in the Depository Register (maintained by The Central Depository (Pte) Limited), he should insert that number of shares. If the member has shares registered in his name in the Register of Members (maintained by or on behalf of the Company), he should insert that number of shares. If the member has shares entered against his name in the Depository Register and shares registered in his name in the Register of Members, he should insert the aggregate number of shares. If no number is inserted, this proxy form will be deemed to relate to all the shares held by the member.
- 2(a) A member who is not a relevant intermediary (within the meaning of Section 181 of the Companies Act 1967) is entitled to appoint not more than two proxies to attend, speak and vote at the AGM. Where such member's proxy form appoints more than one proxy, the proportion of the shareholding concerned to be represented by each proxy shall be specified in the proxy form.
- 2(b) A member who is a relevant intermediary is entitled to appoint more than two proxies to attend, speak and vote at the AGM, but each proxy must be appointed to exercise the rights attached to a different share or shares held by such member. Where such member's proxy form appoints more than two proxies, the number and class of shares in relation to which each proxy has been appointed shall be specified in the proxy form.
- 2(c) A member can appoint the Chairman of the Meeting as his/her/its proxy, but this is not mandatory. Where a member (whether individual or corporate) appoints the Chairman of the Meeting as his/her/its proxy, he/she/it must give specific instructions as to voting, or abstentions from voting, in respect of a resolution in the proxy form, failing which the appointment of the Chairman of the Meeting as proxy for that resolution will be treated as invalid.
- 3. A proxy need not be a member of the Company
- 4. CPF or SRS investors who wish to cast their votes should approach their respective CPF Agent Banks or SRS Operators to submit their votes at least 7 working days before the AGM
- 5. The instrument appointing the Chairman of the Meeting as proxy must be submitted to the Company in the following manner:
 - (a) if submitted by post, be lodged at the office of the Company at 438A Alexandra Road #08-10 Alexandra Technopark Singapore 119967; or
 - (b) if submitted electronically, be submitted via email to the Company at <u>AGM2025@choffshore.com.sq</u> in either case not less than 72 hours before the time appointed for the AGM.
- 6. Completion and submission of the instrument appointing a proxy(ies) by a member will not prevent him/her from attending, speaking and voting at the AGM if he/she so wishes. The appointment of the proxy(ies) for the AGM will be deemed to be revoked if the member attends the AGM in person and in such event, the Company reserves the right to refuse to admit any person or persons appointed under the relevant instrument appointing a proxy(ies) to the AGM.
- 7. The instrument appointing a proxy(ies) must be under the hand of the appointor or of his attorney duly authorised in writing. Where the instrument appointing a proxy(ies) is executed by a corporation, it must be executed either under its seal or under the hand of an officer or attorney duly authorised. Where an instrument appointing a proxy(ies) is signed on behalf of the appointor by an attorney, the letter or power of attorney or a duly certified copy thereof must (failing previous registration with the Company), if the instrument appointing a proxy(ies) is submitted by post, be lodged with the instrument of proxy or, if the instrument appointing a proxy(ies) is submitted electronically via email, be emailed with the instrument of proxy, failing which the instrument may be treated as invalid.
- 8. The Company shall be entitled to reject the instrument appointing a proxy(ies) if it is incomplete, improperly completed or illegible or where the true intentions of the appointor are not ascertainable from the instructions of the appointor specified in the instrument appointing a proxy(ies) (including any related attachment). In addition, in the case of shares entered in the Depository Register, the Company may reject any instrument appointing a proxy(ies) lodged or submitted if the member, being the appointor, is not shown to have shares entered against his name in the Depository Register as at 72 hours before the time appointed for holding the AGM, as certified by The Central Depository (Pte) Limited to the Company.

PERSONAL DATA PRIVACY:

By submitting an instrument appointing a proxy(ies) and/or representative(s), the member accepts and agrees to the personal data privacy terms set out in the Notice of AGM dated 9 April 2025.



CH Offshore Ltd. Unique Entity No. 197600666D 438A Alexandra Road #08-10 Alexandra Technopark Singapore 119967 Tel: (65) 6410 9018

Fax: (65) 6862 2336 Website: www.choffshore.com.sg