

2014 Annual General Meeting

28 April 2015
CHINA EVERBRIGHT WATER LIMITED
中国光大水务有限公司



Forward-looking statements

This presentation may contain forward-looking statements. Any such forward-looking statements are based on a number of assumptions about the operations of China Everbright Water Limited (the "Company") and factors beyond the Company's control and are subject to significant risks and uncertainties, and accordingly, actual results may differ materially from these forward-looking statements. The Company undertakes no obligation to update these forward-looking statements for events or circumstances that occur subsequent to such dates.

The information in this presentation should be considered in the context of the circumstances prevailing at the time of its presentation and has not been, and will not be, updated to reflect material developments which may occur after the date of this presentation. The slides forming part of this presentation have been prepared solely as a support for oral discussion about background information about the Company. No representation or warranty, express or implied, is made as to, and no reliance should be placed on, the fairness, accuracy, completeness or correctness of any information or opinion contained herein. It should not be regarded by recipients as a substitute for the exercise of their own judgment. Information and opinion contained in this presentation may be based on or derived from the judgment and opinion of the management of the Company. Such information is not always capable of verification or validation. None of the Company or financial adviser of the Company, or any of their respective directors, officers, employees, agents or advisers shall be in any way responsible for the contents hereof, or shall be liable for any loss arising from use of the information contained in this presentation or otherwise arising in connection therewith. This presentation does not take into consideration the investment objectives, financial situation or particular needs of any particular investor. It shall not to be construed as a solicitation or an offer or invitation to buy or sell any securities or related financial instruments. No part of it shall form the basis of or be relied upon in connection with any contract or commitment whatsoever. This presentation may not be copied or otherwise reproduced.



- Financial Highlights
- Business Review
- Outlook





Financial Highlights





Financial Highlights

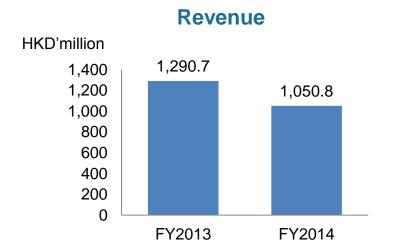
HKD'Million	FY2014	FY2013	Change (%)
Revenue	1,050.8	1,290.7	(19)
Gross Profit	596.5	529.3	13
Gross Profit Margin (%)	56.7	41.0	15.7 pp
Net Profit Attributable to Shareholders	292.8	266.5	10
Earnings Per Share*(HKD)	0.15	0.14	7
Gearing Ratio (Net Debt / Equity)	0.18	0.35	(49)

pp: percentage point

^{*}Calculated based on the weighted average number of 1,985,851,000 ordinary shares and 1,940,269,305 ordinary shares for FY2014 and FY2013, respectively

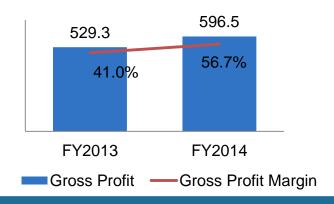


Financial Highlights

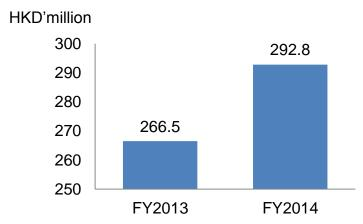


Gross Profit & Gross Profit Margin

HKD'million



Net Profit Attributable to Shareholders



- Lower recognition of construction services revenue from service concession arrangement led to lower revenue
- The Group's financial statement for FY2014 only captured less than a month of HanKore's contribution as the RTO of HanKore was completed on 12 December 2014. The post-acquisition financial effects will be fully reflected in FY2015







Recent Milestones

- 12 December 2014 The Group completed the RTO of HanKore, as well as the listing of Everbright Water on the Singapore Exchange, were all clear indications that the Group had embarked on a new starting point in its history, which make the Group becomes one of the largest environmental water treatment companies in China.
- 21 April 2015 The Group has allotted and issued (i) 49,696,276 Subscription Shares to IFC and (ii) 70,994,681 Subscription Shares to DAH, each, at an issue price of \$\$0.94 per Subscription Share. Following the completion of the Subscriptions, the issued and paid-up share capital of the Company has increased to 2,607,952,232 Shares.



Development Strategy

- Improve operating efficiency, complete the capacity expansion and upgrading of existing plants
- Proactive quest to seek out sound acquisition targets
- Sharpen our technological advantages and strengthen our market competitiveness
- Lower financing cost



Projects Overview

Туре	No. of Projects	Designed Capacity
Waste-water treatment project	32	3,400,000 tonnes/day
Reusable water project	4	62,000 tonnes/day
Waste-water source heat pump project	2	covers 312,000 square meters
Pipeline network	56km	-
Pump station	10	-





Waste Water Treatment

- Shandong
- Beijing
- •Jiangsu
- Shaanxi
- •Henan

Reusable Water Projects

- Shandong
- •Jiangsu

Waste Water Source Heat Pump Projects

Shandong



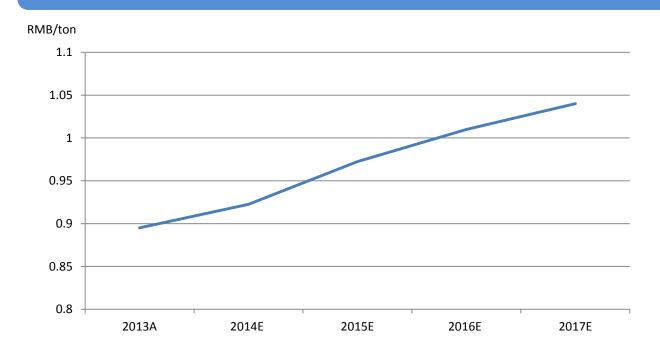
Outlook





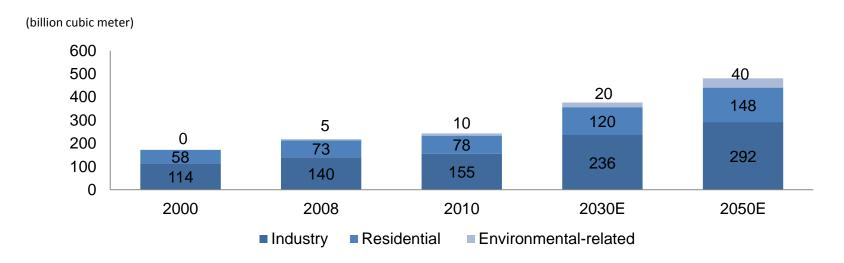
Steadily Increasing Water Price and Visible Revenue from Water Charges

Expected Increase of Waste Water Tariffs* in China





Long-Term Growth Momentum in Our Industry



Highly fragmented industry more prone for consolidation

- Municipal WWT is fragmented with Top Ten players accounting to 25% of market share
- 50% of assets are still owned by local municipals



大水务 Industry Outlook

More Investment expected for Water Treatment Industry

Government's policy	Planned Investment	Notes
Action Plan on the Prevention of Water Pollution ("水十条")	RMB2 trillion	State Council released the Action Plan on 16 April 2015. It introduced more stringent regulations for the following sectors and specified targets for the water industry: • Industrial wastewater treatment • Municipal wastewater treatment • Pollution prevention and treatment from agricultural activities
12 th Five-Year Plan	RMB430 billion	For the 12 th Five-Year Plan for 2011-2015, half of the planned investment are still untapped and need to expedite

Reference: Wei Bin, Maybank Kim Eng, China Water Sector, 17 April 2015



Government Policy Package in Support of Sewage Treatment Industry

		<u> </u>
Release date	,	Key Points
April 2015	Action Plan on the Prevention of Water	It introduced more stringent regulations for the following sectors and specified targets for the
	Pollution	water industry:
		· Industrial wastewater treatment
		Municipal wastewater treatment
		Pollution prevention and treatment from agricultural activities
May 2014	Several Opinions on Further	Several propositions in specific relations to China's environmental
	promoting the Healthy Development	sector:
	of the Capital Market	Encourage merger and acquisition activities to improve industry concentration
		 Actively develop the bond market to expand financial channels for the environmental industry
Mar 2014	2014 Central Budget	Total investment scale related to the water sector has reached RMB28.15 billion with a
		planned total amount of 307 water treatment projects across all regions in China
Mar 2012	12th Five-Year Plan for production of	Define specific sewage reduction targets and main technical/upgrading projects for
	clean industry	achieving the targets.
		Increase wastewater treatment ratio from 77.5% to 85.0%
Feb 2012	Water function zoning of important	Classify water resources into four categories—protection, reserve, development and
	rivers and lakes in China	buffer. The development areas are subdivided into seven classes, including drinking
		water source areas and industrial water areas.
Jan 2012	Opinions Concerning	Define main targets and measures to solve water shortage, low water resource
	Implementation of The Most	utilisation efficiency and water quality pollution.
	Strict Water Resource	
	Management System	
Dec 2011	12th Five-Year Plan for	Increase 42 million tons of sewage treatment capacity on a daily basis, with national
	Environmental Protection	production capacity utilization rate >80%, and urban utilization rate >=85%



Thank you!

