



1H FY2019 Results Presentation



Disclaimer

This presentation does not constitute, or form any part of any offer for sale or subscription of, or solicitation of any offer to buy or subscribe for, any securities in Cordlife Group Limited ("Cordlife") in Singapore or any other jurisdiction nor shall it or any part of it form the basis of, or be relied on in connection with, any investment decision, contract or commitment whatsoever in this or any jurisdiction. This presentation may contain forward-looking statements that involve assumptions, risks and uncertainties. Actual future performance, outcomes and results may differ materially from those expressed in forward-looking statements as a result of a number of risks, uncertainties and assumptions. You are cautioned not to place undue reliance on these forward-looking statements, if any, which are based on the current view of management on future events. The information contained in this presentation has not been independently verified. No representation or warranty expressed or implied is made as to, and no reliance should be placed on, the fairness, accuracy, completeness or correctness of the information or opinions contained in this presentation. Neither Cordlife or any of its affiliates, advisers or representatives shall have any liability whatsoever (in negligence or otherwise) for any loss howsoever arising, whether directly or indirectly, from any use, reliance or distribution of this presentation or its contents or otherwise arising in connection with this presentation. The past performance of Cordlife is not indicative future performance. The value of shares in Cordlife ("Shares") and the income derived from them may fall as well as rise. Shares are not obligations of, deposits in, or guaranteed by, Cordlife or any of its affiliates. An investment in Shares is subject to investment risks, including the possible loss of the principal amount invested.

Content

- 1 Overview
- 2 Financial Highlights
- Growth Strategies & Outlook



Business Overview – Operating Segments

Banking

Cord Blood Banking



Collection at birth, processing, testing, cryopreservation and storage of stem cells from the umbilical cord blood - Haematopoietic Stem Cells (HSCs)

Cord Lining Banking



- Collection, processing, testing, cryopreservation and storage of the umbilical cord lining - Mesenchymal stem cells (MSCs) and Epithelial stem cells (EpSCs)
- Patented technology Exclusive license from CRC.

Cord Tissue (Wharton's Jelly) Banking



Collection, processing, testing, cryopreservation and storage of the umbilical cord tissue - Mesenchymal stem cells (MSCs)

Diagnostics

Non-invasive Newborn Metabolic Screening



 A non-invasive, early detection test specially designed to screen inherited metabolic disorders in newborns.

Paediatric Vision Screening



- Non-invasive detection of vision problems in children
- Catered for children as early as 6 months to 6 vears old
- Instant results provided to enable early intervention

Non-Invasive Prenatal Testing (NIPT)



- Catered for expectant women in their 1st trimester
- Analyses cell free foetal DNA in mother's blood to detect foetal chromosomal abnormalities using whole genome sequencing



Family Genetic Testing • A whole-exome genetic test that crossanalyses genetic information within the family to let them take steps to delay, manage or even prevent the onset of the condition/s that they are predisposed to

Business Overview – Market Presence





1H2019 Results Summary

REVENUE

S\$33.1 million

(3.6%) y-o-y

GROSS PROFIT

S\$22.0 million

(3.8%) y-o-y

GP MARGIN

66.3%

(0.2 pp) y-o-y

NET PROFIT

S\$1.4 million

+45.4% y-o-y

NET PROFIT MARGIN

4.3%

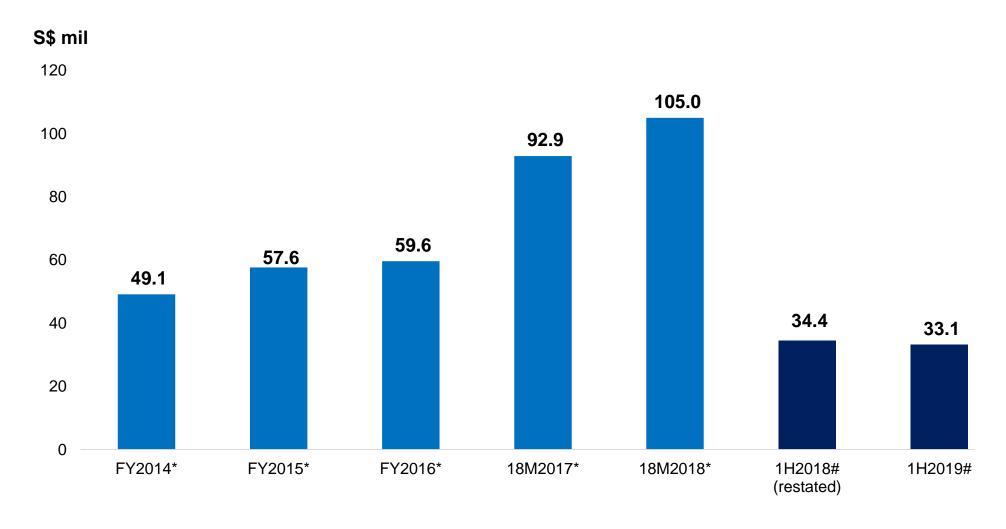
+1.5 pp y-o-y

NET CASH

S\$42.7 million

+S\$4.0 million from 31 Dec 18

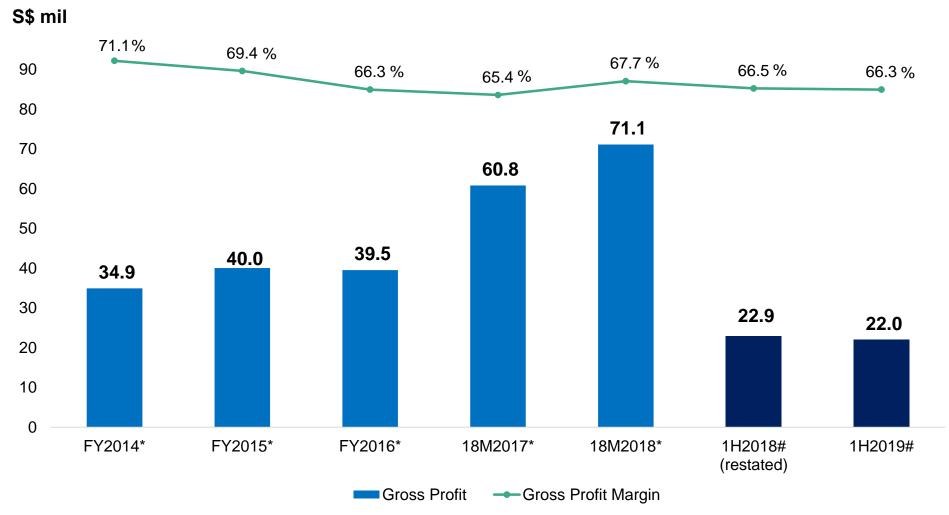
Financials – Revenue



^{*} Prepared in accordance with FRS18 – *Revenue*.

Prepared in accordance with SFRS(I) 15 – *Revenue from Contracts with Customers*.

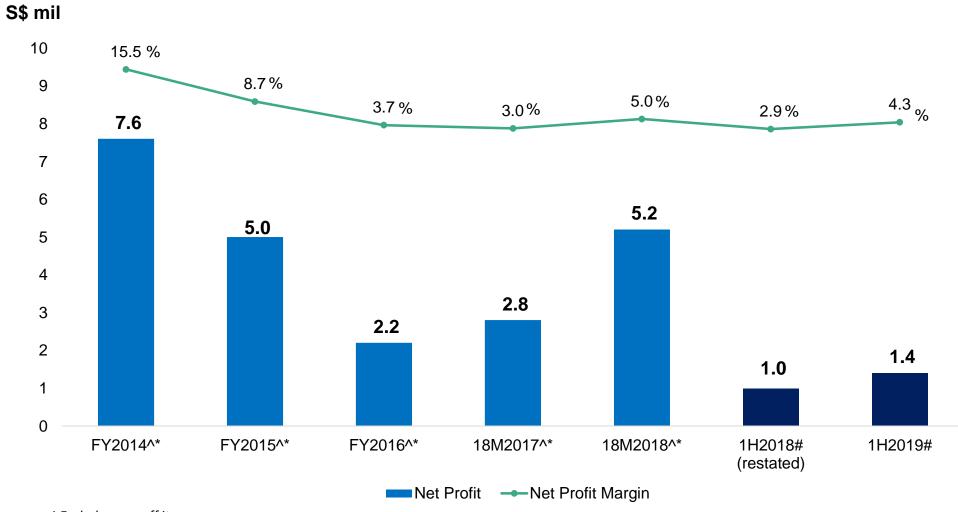
Financials – Gross Profit



^{*} Prepared in accordance with FRS18 – *Revenue*.

[#] Prepared in accordance with SFRS(I) 15 – Revenue from Contracts with Customers.

Financials – Net Profit



[^] Excludes one-off items

^{*} Prepared in accordance with FRS18 – Revenue.

[#] Prepared in accordance with SFRS(I) 15 – Revenue from Contracts with Customers.

Financials – Balance Sheet

S\$' mil	As at 30 Jun 2019	As at 31 Dec 2018
Net Assets	118.3	117.9
Borrowings	4.5	4.6
Gearing (%)	3.8	3.9
Cash & Cash Equivalents, Fixed Deposits and Short-term Investments	47.2	43.3
Net Asset Value Per Share (SG cents)	46.62	46.53

Financials – Cash Flow

S\$' mil	As at 30 Jun 2019	As at 30 Jun 2018
Net cash generated from operating activities	4.1	5.7
Net cash used in investing activities	7.9	(11.6)
Net cash used in financing activities	(1.2)	(4.1)
Cash & cash equivalents at end of the financial period	21.8	12.9



Growth Strategies

Organic Growth

- To increase penetration rate/market share
- To increase market depth
- To facilitate development of stem cell ecosystem
- To create new engines of growth

M&A

- Synergistic with current business
- Earnings accretive
- Targeting Asia

