

Important Notice



This presentation shall be read in conjunction with Frasers Centrepoint Trust's ("FCT") announcement "(I) THE PROPOSED ACQUISITION OF APPROXIMATELY 63.11% OF THE TOTAL ISSUED SHARE CAPITAL OF ASIARETAIL FUND LIMITED; AND (II) THE PROPOSED DIVESTMENT OF A LEASEHOLD INTEREST IN THE WHOLE OF THE LAND LOTS 4710W, 4711V, 10529L AND 10530N ALL OF MUKIM 27 TOGETHER WITH THE BUILDING ERECTED THEREON, SITUATED AT 799 NEW UPPER CHANGI ROAD, SINGAPORE 467351, CURRENTLY KNOWN AS BEDOK POINT" released on 3 September 2020 and "CIRCULAR TO UNITHOLDERS IN RELATION TO: (1) THE PROPOSED ARF TRANSACTION; (2) THE PROPOSED EQUITY FUND RAISING; (3) THE PROPOSED ISSUE AND PLACEMENT OF NEW UNITS TO THE SPONSOR GROUP UNDER THE PRIVATE PLACEMENT; (4) THE PROPOSED WHITEWASH RESOLUTION; AND (5) THE PROPOSED BEDOK POINT DIVESTMENT" dated 3 September 2020.

This presentation may contain forward-looking statements that involve assumptions, risks and uncertainties. Such forward-looking statements are based on certain assumptions and expectations of future events regarding FCT's present and future business strategies and the environment in which FCT will operate, and must be read together with those assumptions. Although the Manager believes that such forward-looking statements are based on reasonable assumptions, it can give no assurance that these assumptions and expectations are accurate, projections will be achieved, or that such expectations will be met. Actual future performance, outcomes and results may differ materially from those expressed in forward-looking statements as a result of a number of risks, uncertainties and assumptions. Representative examples of these risks, uncertainties and assumptions include (without limitation) general industry and economic conditions, interest rate trends, cost of capital acapital availability, competition from similar developments, shifts in expected levels of property rental income, changes in operating expenses, (including employee wages, benefits and training costs), property expenses and governmental and public policy changes and the continued availability of financing in the amounts and the terms necessary to support future business. The information and opinions in this presentation are provided as at the date of this document (unless stated otherwise), are subject to change without notice, its accuracy is not guaranteed and it may not contain all material information concerning FCT.

Investors are cautioned not to place undue reliance on these forward-looking statements, which are based on the current view of Frasers Centrepoint Asset Management Ltd. as manager of FCT (the "Manager") on future events. The Manager does not assume any responsibility to amend, modify or revise any forward-looking statements, on the basis of any subsequent developments, information or events, the value of units in FCT ("Units") and the income derived from them, if any, may fall or rise. Units are not obligations of, deposits in, or guaranteed by, the Manager or any of its affiliates. An investment in Units is subject to investment risks, including the possible loss of the principal amount invested.

This presentation is not for release, publication or distribution, directly or indirectly, in or into the U.S., European Economic Area, the United Kingdom, Canada, Japan or Australia, and should not be distributed, forwarded to or transmitted in or into any jurisdiction where to do so might constitute a violation of applicable securities laws or regulations. The Units have not been and will not be registered under the U.S. Securities Act of 1933, as amended (the "Securities Act") and may not be offered or sold in the U.S., except pursuant to an applicable exemption from, or in a transaction not subject to, the registration requirements of the Securities Act and in compliance with any applicable laws. There will be no public offering of the securities referred to herein in the U.S..

This presentation may contain certain information with respect to the trade sectors of FCT's tenants. The Manager has determined the trade sectors in which FCT's tenants are primarily involved based on the Manager's general understanding of the business activities conducted by such tenants. The Manager's knowledge of the business activities of FCT's tenants is necessarily limited and such tenants may conduct business activities that are in addition to, or different from, those shown herein.

Investors should note that they have no right to request the Manager to redeem their Units while the Units are listed. It is intended that Unitholders may only deal in their Units through trading on SGX-ST. Listing of the Units on the SGX-ST does not quarantee a liquid market for the Units.

This presentation is for information only and does not constitute an invitation or offer to acquire, purchase or subscribe for the Units in the U.S. or in any other jurisdiction. The past performance of FCT and the Manager is not necessarily indicative of the future performance of FCT and the Manager.

This presentation includes market and industry data that have been obtained from internal survey, reports and studies, where appropriate, as well as market research, publicly available information and industry publications. Industry publications and surveys generally state that the information they contain has been obtained from sources believed to be reliable, but there can be no assurance as to the accuracy or completeness of such included information. While the Manager has taken reasonable steps to ensure that the information is extracted accurately and in its proper context, the Manager has not independently verified any of the data from third party sources or ascertained the underlying economic assumptions relied upon therein. These materials contain a summary only and do not purport to contain all of the information that may be required to evaluate any potential transaction mentioned in this presentation. Investors should conduct their own independent analysis of the Manager and FCT, including consulting their own independent legal, business, tax and financial advisers and other advisers in order to make an independent determination of the suitability, merits and consequences of investment in FCT.

Neither this presentation nor any part thereof may be (a) used or relied upon by any other party or for any other purpose, (b) copied, photocopied, duplicated or otherwise reproduced in any form or by any means, or (c) forwarded, published, redistributed, passed on or otherwise disseminated or quoted, directly or indirectly, to any other person either in the investors' organisations or elsewhere. By attending this presentation, investors agree to be bound by the terms above.

This advertisement has not been reviewed by the Monetary Authority of Singapore.



Transformative Portfolio Expansion



Fortifying FCT's position as one of the largest suburban retail mall owners in Singapore

Resilient and Relevant

Enlarged Retail Portfolio remains focused on Essential Services¹

Strengthens and Expands Presence

in the Northeastern and East regions, increasing its catchment population by 40% to 3.0 million²

Omnichannel and Last-Mile Fulfilment Hubs

Enlarged Retail Portfolio is well-positioned to tap on opportunities in omnichannel retailing and serve as last-mile fulfilment hubs

Key Figures of the Enlarged Retail Portfolio³

11 Malls

Across Singapore

>2.3_{m sq ft}

Portfolio NLA

s\$6.65b

Total Assets4

>1,500

Leases

3.0_m

Catchment Population²

227_m

Annual Visits⁵

For Financial Year 2019

The groupings of essential and non-essential services are based on Ministry of Trade and Industry's press release on 21 April 2020. Note that the individual product group may not align perfectly to the announced Essential Services

Represents 52% of Singapore population in 2020

^{3.} Figures include FCT Retail Malls in Singapore and the ARF Singapore Retail Assets only. Excludes Bedok Point, Central Plaza and Setapak Central

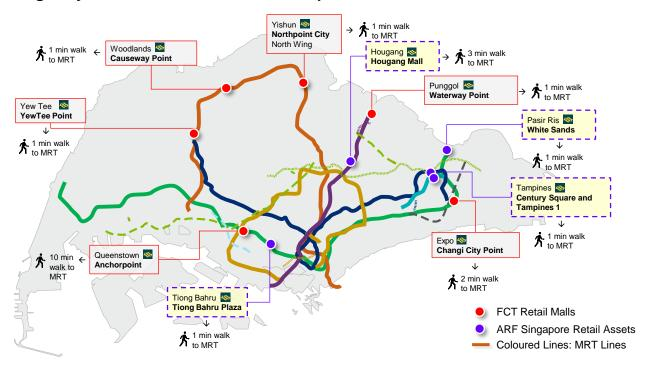
^{4.} FCT's total assets following the proposed ARF Acquisition and the proposed Bedok Point Divestment. Total valuation for the Enlarged Retail Portfolio is S\$6.1 billion

Quality Portfolio of Singapore Suburban Retail Malls



Post Transactions, FCT's Singapore portfolio is strengthened and more resilient

The ARF Singapore Retail Assets are complementary to FCT's portfolio which are strategically located above or next to transportation nodes around the island



All properties are conveniently located near homes and within minutes to transport amenities

Stable and recurring shopper footfall underpinned by commuters and residential population in the catchment

High proportion of necessity spending, F&B and Essential Services that provide relevance to consumers and resilience to mall performance

Source: Independent Market Research Consultant



Overview of the Proposed Transactions¹















Tiong Bahru Plaza

White Sands

Hougang Mall

Century Square

Tampines 1

Central Plaza

Description	Acquisition of 63.1% remaining interest in ARF ("ARF Acquisition") Portfolio of 5 retail malls ("ARF Singapore Retail Assets") and 1 office property in Singapore	Divestment of Bedok Point ("Bedok Point Divestment") Retail mall with
		5 levels of retail shopping
Vendor / Purchaser	Frasers Property	Frasers Property
Purchase / Sale Consideration ² (S\$ m)	ARF Purchase Consideration (ARF NAV): 1,057.4 ARF Singapore Assets Agreed Property Value: 3,065.0	108.0
Valuation³ (S\$ m)	3,066.0	108.14
NLA (sq ft)	1,109,205	82,713
NPI Yield ⁵ (%)	5.06	2.5
DPU Accretion (%)	8.59 ⁷	
Funding Structure	Proposed funding of the acquisition through the net proceeds from the proposed Equity Fund Raising ⁸ (The Proposed Equity Fund Raising is expected to be fully underwritten ⁹)	

Comprising the proposed ARF Acquisition, which is subject to the proposed divestment of Mallco Pte. Ltd. which holds Setapak 5. Central ("Mallco Divestment") and proposed Bedok Point Divestment (collectively "Proposed Transactions")

Based on 63.1% interest in ARF NAV and 100% interest in Bedok Point respectively

Average of the independent valuations as at 1 August 2020

The valuation of Bedok Point was conducted on the basis of Bedok Point as a redevelopment site, assuming that the change of a use/re-zoning of Bedok Point to "Residential with Commercial on 1st Storey" is approved and the land lease can be topped up to 99 years subject to payment of lease renewal premium

NPI Yield calculated based on NPI for Financial Year 2019 and Agreed Property Value

NPI Yield for ARF Singapore Retail Assets only. Excludes Central Plaza

Pro forma effects of the proposed Transactions for FY2019 and the proposed Equity Fund Raising. Refer to slide 20 for illustrative pro forma impact

As the Mallco Divestment will be completed prior to the ARF Acquisition, the purchase consideration payable for the ARF Acquisition will be reduced by the amount of the consideration from the Mallco Divestment attributable to FCT Refer to slide 23 for proposed funding structure



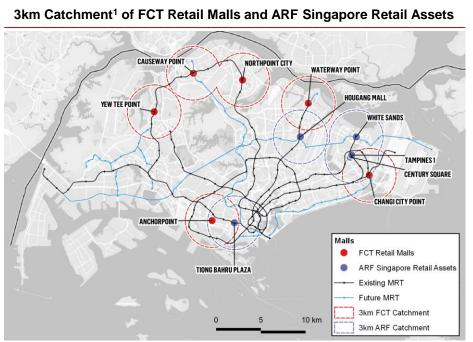


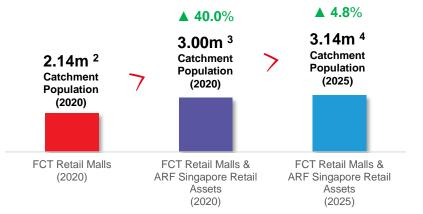


Suburban Malla Damaina an Attractive Accet Class	3.0m Catchment Population (40% increase from existing catchment)
Suburban Malls Remains an Attractive Asset Class	53.6% of GRI allocated to Essential Services
2 Enlarged Scale	# 8 in S-REIT Ranking by Market Capitalisation
Quality Portfolio with Improved Diversification	22% Single Asset to Overall Portfolio Valuation (vs 30% now)
4 Efficient Holding Structure	Full Control of Assets and Tax Transparency
5 Unlocking Value via Capital Recycling	Value Creation through Proactive Portfolio Management
6 DPU Accretive	8.59% Pro Forma DPU Accretion based on FY19



The ARF Singapore Retail Assets are located in densely populated suburbs above or next to major transport nodes with strong catchment, and are complementary to FCT's existing portfolio







The ARF Singapore Retail Assets are complementary to the existing FCT Retail Malls



FCT will have a significant presence in the Northern, Northeastern and Eastern regions of Singapore

Source: Independent Market Research Consultant

Population in overlapping areas are only counted once

Equivalent to 37% of Singapore population in 2020

Equivalent to 52% of Singapore population in 2020

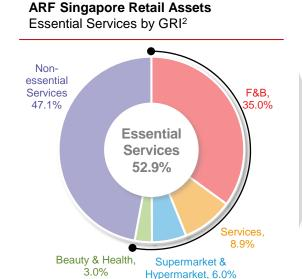
Based on projection by Independent Market Research Consultant



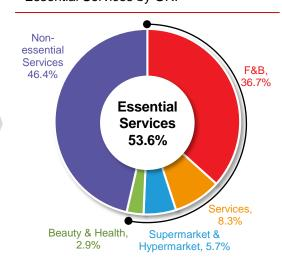


The Enlarged Retail Portfolio remains resilient with its emphasis on Essential Services¹





Enlarged Retail Portfolio Essential Services by GRI^{2,3}



Source: Frasers Centrepoint Trust

3. Excludes Bedok Point

^{1.} The groupings of essential and non-essential services are based on Ministry of Trade and Industry's press release on 21 April 2020. Note that the individual product group may not align perfectly to the announced Essential Services

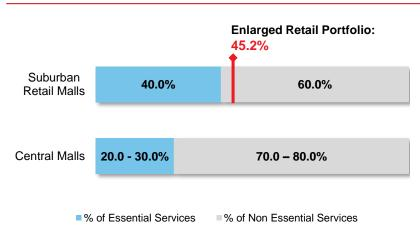
^{2.} As at 30 June 2020, on a pro forma basis





Suburban malls have attractive dynamics and are resilient as they focus on Essential Services¹

Percentage of NLA Allocated To Essential Services (%)





Higher tenant mix allocation to Essential Services, with more focus on necessities and essential goods and services

Singapore Retail Floorspace Supply (m sq ft NLA) and Growth (%)





The moderate growth in retail floorspace supply prevents oversupply

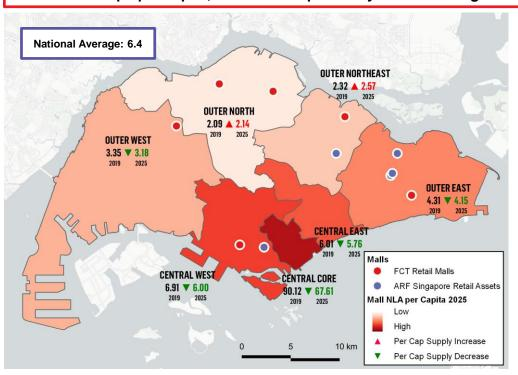
Source: Independent Market Research Consultant and Frasers Centrepoint Trust

^{1.} The groupings of essential and non-essential services are based on Ministry of Trade and Industry's press release on 21 April 2020. Note that the individual product group may not align perfectly to the announced Essential Services

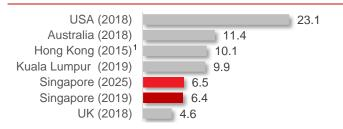
Other retail includes non-mall floorspace such as HDB shops and auxiliary retail in residential and office buildings



The suburban retail sector in Singapore has a lower retail space per capita compared with the national average of 6.4 sq ft per capita, which is comparatively lower than regional cities like Hong Kong and Kuala Lumpur



Shopping Centre Floor Space per Capita (sq ft NLA)





The ARF Singapore Retail Assets and FCT's existing retail portfolio are generally located in the low retail space per capita regions



The low retail space per capita in these regions help to underpin the long-term sustainability of the shopper traffic to the malls and their performance

Source: Independent Market Research Consultant

Based on 2015, which is the Independent Market Research Consultant's most recent data



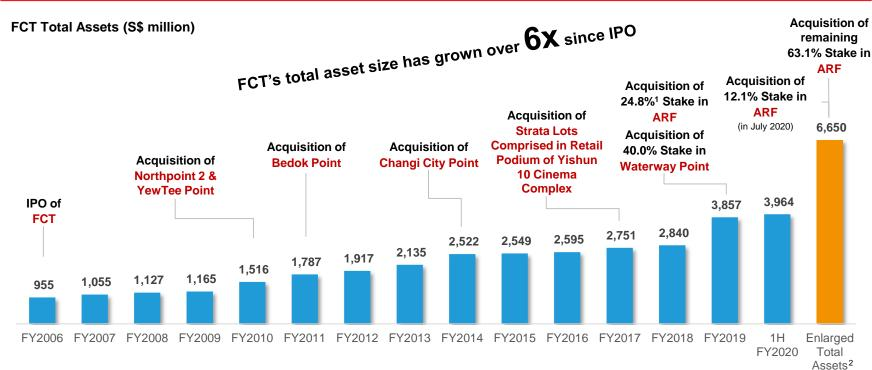


	3.0m Catchment Population (40% increase from existing catchment)
	53.6% of GRI allocated to Essential Services
2 Enlarged Scale	# 8 in S-REIT Ranking by Market Capitalisation
Quality Portfolio with Improved Diversification	22% Single Asset to Overall Portfolio Valuation (vs 30% now)
4 Efficient Holding Structure	Full Control of Assets and Tax Transparency
5 Unlocking Value via Capital Recycling	Value Creation through Proactive Portfolio Management
6 DPU Accretive	8.59% Pro Forma DPU Accretion based on FY19





FCT's portfolio is resilient and well-positioned to deliver steady performance



Percentage stake post-redemption in the capital of ARF

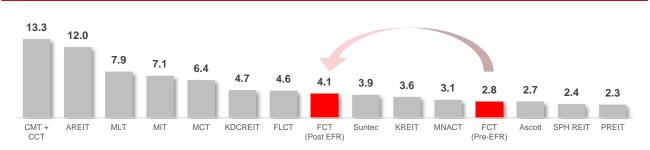
Assumes the proposed ARF Acquisition and the proposed Bedok Point Divestment have taken place



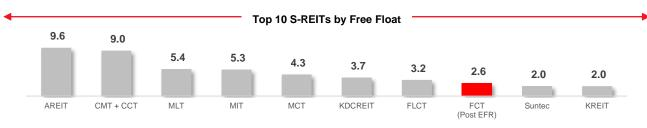
Enlarged Scale Amongst the Top-10 Largest S-REITs

FCT becomes the 8th largest S-REIT by market capitalisation and free float

S-REITs Ranked by Market Capitalisation (S\$ billion)^{1,2,3}



S-REITs Ranked by Free Float (S\$ billion) 1,2,4





Enlarged Retail Portfolio will enhance FCT's visibility within the S-REITs universe and increase the relevance of FCT amongst the global investor community



Expected increase in market capitalisation and free float, resulting in higher index weightage in FTSE EPRA/NAREIT index



Drive higher trading liquidity and broaden FCT's unitholders base

Source: Bloomberg as at 28 August 2020

- 1. Assumed merger of CMT and CCT is completed and the respective market capitalisation and free float figures are aggregated respectively
- Assumed an Equity Fund Raising of S\$1,300.0 million with the Sponsor Group subscribing for its *pro-rata* stake
 Illustrative market capitalisation of FCT (post-proposed Equity Fund Raising) is calculated as the sum of (a) market capitalisation

of FCT from Bloomberg as at 28 August 2020, (b) assumed gross proceeds of S\$1,300.0 million from the proposed Equity Fund

Raising, and (c) the amount of ARF Acquisition Fee and Bedok Point Divestment Fee of \$\$19.3 million and \$\$0.5 million respectively

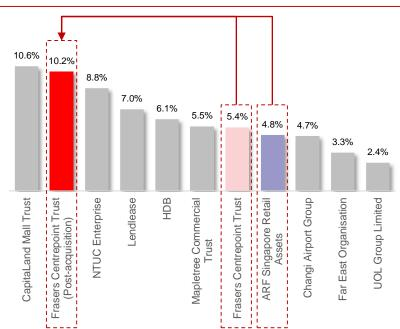
Illustrative free float of FCT (post-Equity Fund Raising) is calculated as the sum of (a) free float of FCT from Bloomberg as of 28 August 2020, and (b) approximately 63.4% of assumed gross proceeds of \$\$1,300.0 million from the proposed Equity Fund Raising



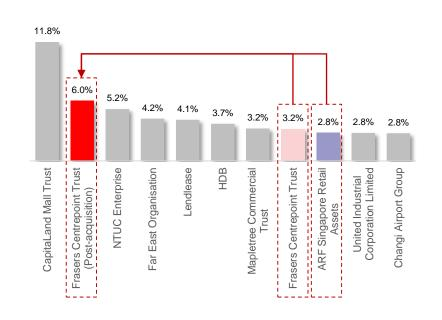
Enlarged Scale amongst the Largest Suburban Mall Owners

With the addition of the ARF Singapore Retail Assets to its portfolio, FCT will be amongst the largest suburban mall owners in Singapore

Share of Retail Floor Space by Owner (Suburban)¹



Share of Retail Floor Space by Owner (Island-wide)1



Source: Independent Market Research Consultant

As at the first quarter of 2020 ended 31 March 2020. Excluding Bedok Point

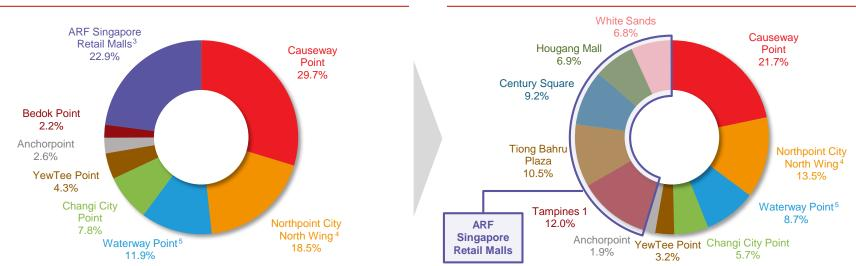


Quality Portfolio with Improved Diversification

The Enlarged Retail Portfolio will have a diversified asset base with reduced concentration risk from any single asset

Pre Proposed Transactions: Breakdown of Asset by Valuation¹

Post Proposed Transactions: Breakdown of Asset by Valuation^{1,2}



Post Proposed Transactions, no single asset represents more than 22% of the aggregate value of FCT's Enlarged Retail Portfolio compared to around 30% now

Includes Yishun 10 Retail Podium

Based on FCT's 36.9% interest in ARF

Based on FCT's proportionate interest in the properties as at 30 September 2019. Central Plaza excluded

Valuation based on 40.0% stake in SST, FCT owns 40% stake in SST which holds the interest in Waterway Point and the proportionate valuation is S\$520.0 m



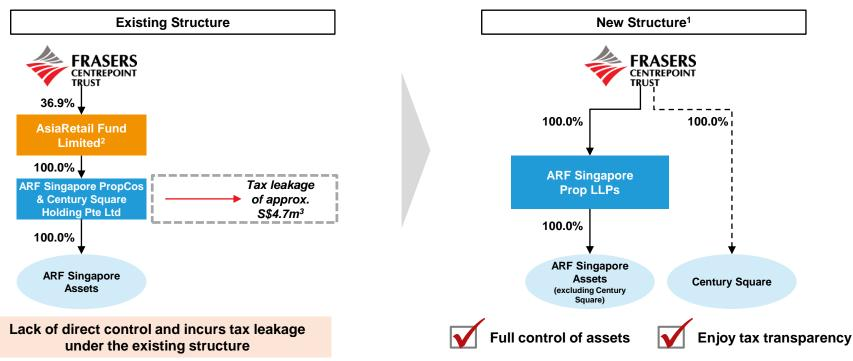


	3.0m Catchment Population (40% increase from existing catchment)
	53.6% of GRI allocated to Essential Services
2 Enlarged Scale	#8 in S-REIT Ranking by Market Capitalisation
Quality Portfolio with Improved Diversification	22% Single Asset to Overall Portfolio Valuation (vs 30% now)
4 Efficient Holding Structure	Full Control of Assets and Tax Transparency
5 Unlocking Value via Capital Recycling	Value Creation through Proactive Portfolio Management
6 DPU Accretive	8.59% Pro Forma DPU Accretion based on FY19

Efficient Holding Structure



After the proposed ARF Transaction and upon completion of the LLP Conversion, the ARF Singapore Assets will be held via an efficient structure with FCT having full control of the properties and Unitholders enjoying tax transparency



The Manager is currently exploring how tax transparency can be achieved in respect of Century Square, including the transfer of Century Square to be held directly by FCT

Prior to 1 September 2020, AsiaRetail Fund Limited was known as PGIM Real Estate Asia Retail Fund Limited

Tax leakage of S\$4.7m for FY2019, based on 36.9% proportionate interest in ARF





and the proposed EFR

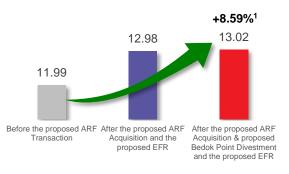
Bedok Point Divestment

and the proposed EFR

FY2019 Pro forma

Distributable Income (S\$ million) 222.3 222.9 133.9 Before the proposed ARF After the proposed ARF Acquisition and the proposed EFR Acquisition and the proposed EFR Acquisition & proposed ARF Acquisition & proposed ARF Acquisition & proposed EFR

Distribution per Unit (cents)



9M2020 Pro forma

Distributable Income (S\$ million)



Distribution per Unit (cents)

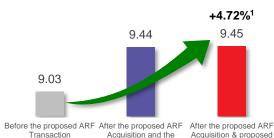


9M2020 Pro forma excluding one-off rental rebates

Distributable Income (S\$ million)



Distribution per Unit (cents)



proposed EFR

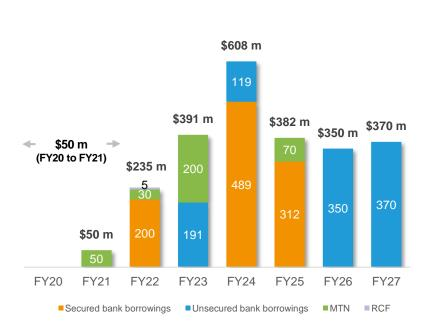
Calculated based on DPU of three decimal places







Post-Proposed Transactions



	Pre-proposed Transactions ¹	Post-proposed Transactions
Gearing ratio ² (%)	35.0	39.3
Average cost of debt (%)	2.5	2.3 ³
Weighted average debt maturity (years)	2.3	4.34



Proactive capital management with well spaced out debt maturity



Minimal near-term refinancing requirements



Lower cost of debt



S\$545 m of undrawn revolving credit facilities provides for sufficient liquidity

As at 30 June 2020

^{2.} Computed as gross borrowings over total assets. In accordance with the Property Funds Appendix, the gearing ratio included FCT's 40% proportionate share of deposited property value and borrowing in SST

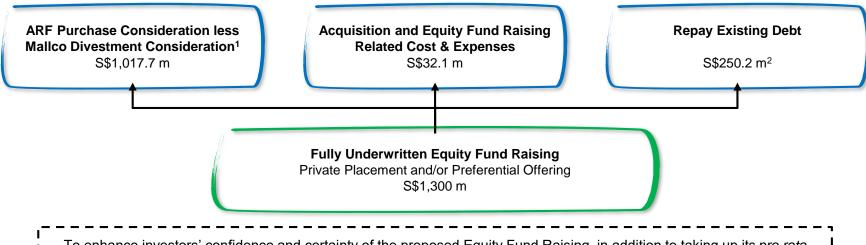
Blended average cost of borrowing of FCT and ARF Singapore Retail Assets

Blended weighted average debt maturity of FCT and ARF Singapore Retail Assets

Proposed Funding Structure



Assuming an Equity Fund Raising of approximately S\$1,300 m to fund the proposed Transactions



To enhance investors' confidence and certainty of the proposed Equity Fund Raising, in addition to taking up its *pro rata* stake in the Private Placement and Preferential Offering, the Sponsor irrevocably undertakes to apply for Excess Preferential Offering Units³, such that 100% of the Preferential Offering Units are undertaken

Sponsor's commitment to the Equity Fund Raising provides execution certainty and alignment of Unitholders' interest

^{1.} The ARF Purchase Consideration of S\$1,057.4 million will be reduced by S\$39.7 million which is the amount of the Mallco Divestment Consideration

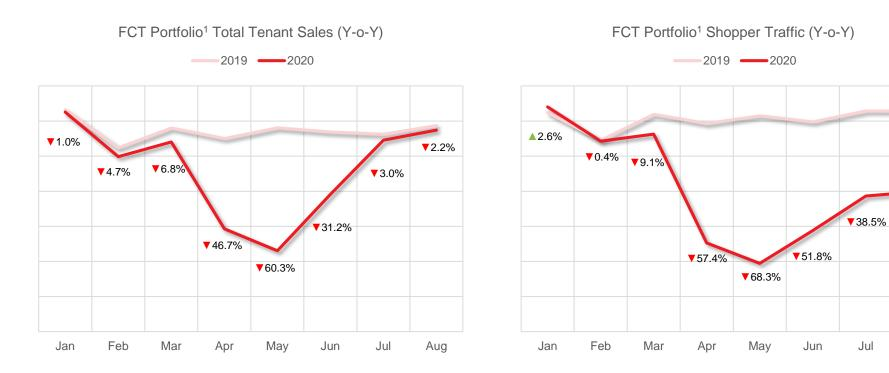
Including the debt financing used to fund the acquisition of 12.07% of AsiaRetail Fund Limited on 30 June 2020

Subject to the approval of the Whitewash Resolution by the Independent Unitholders



FCT Portfolio Total Tenants' Sales has outpaced recovery in Shopper Traffic Recovery led by Household, Supermarket, Jewellery & Watches, and Sports





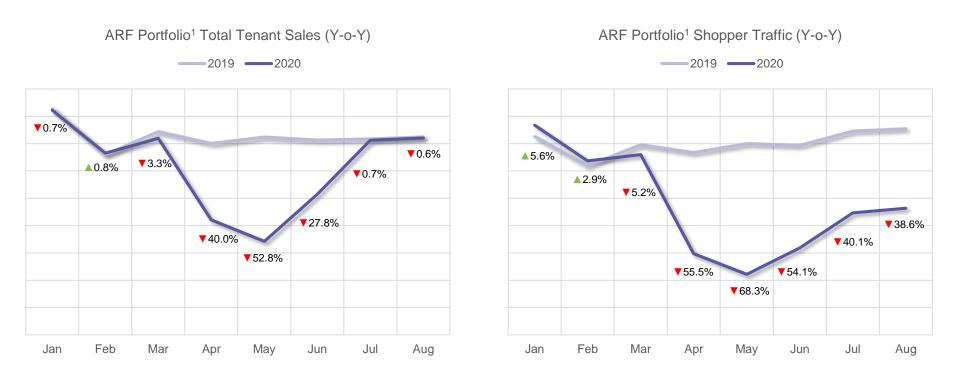
₹36.4%

Aug

FCT Portfolio includes Causeway Point, Northpoint City, Waterway Point, Changi City Point, YewTee Point, Bedok Point and Anchorpoint. The shopper traffic for Northpoint City North Wing is taken as the total traffic for Northpoint City, which includes Northpoint City South Wing.

ARF Portfolio Total Tenants' Sales has outpaced recovery in Shopper Traffic Recovery led by Household, Supermarket, Jewellery & Watches, and Sports

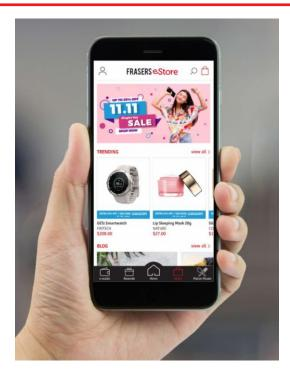




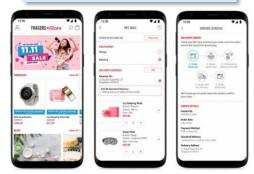


FRx – The Frasers e-platform for Omnichannel Retailing & Dining

The FRx aims to increase productivity and improve efficiency for retailers and F&B operators, and provide shoppers with seamless omnichannel experience



Shopping online with Frasers e-Store

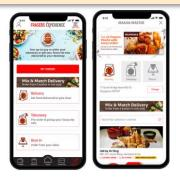


Consolidation of orders from multiple retailers in a Frasers mall into a single delivery sent to shopper's doorstep



In store pick up Delivery

Pre-order F&B and pay on Frasers Makan Master



Multi-brand delivery orders, allowing members to place orders from multiple F&B tenants within the same mall







Delivery Takeaway Dine-in

Source: Frasers Centrepoint Trust 27

Key Takeaways





Resilient and Relevant

Enlarged Retail Portfolio focused on Essential Services

Well-positioned to tap on opportunities in omnichannel retailing and last-mile fulfillment



Strengthened and Expanded Presence

The only Singapore suburban mall focused REIT

Increase in FCT's market share of suburban retail floor space, making FCT one of Singapore's largest suburban mall owner



DPU Accretive Transactions

Via efficient holding structure and value creation through proactive portfolio management







Glossary

" <mark>%</mark> "	: Per centum or percentage
"9M2020"	: The nine-month financial period from 1 October 2019 to 30 June 2020
"9M2020 Unaudited Financial Statements"	: FCT's unaudited financial statements for 9M2020
"ARF"	: AsiaRetail Fund Limited
"ARF Acquisition"	: The proposed acquisition by FCT of the Sale Shares from the FPL ARF Vendor
"ARF Acquisition Completion"	: Completion of the proposed ARF Acquisition
"ARF Acquisition Fee"	: The acquisition fee payable to the Manager for the proposed ARF acquisition pursuant to the Trust Deed constituting FCT, of approximately S\$19.3 million
"ARF NAV"	: The adjusted net asset value of ARF
"ARF Purchase Consideration"	: The purchase consideration payable to the FPL ARF Vendor under the ARF Sale and Purchase Agreement
"ARF Singapore Assets"	: Five retail malls (being Tiong Bahru Plaza, White Sands, Hougang Mall, Century Square and Tampines 1) and one office property (being Central Plaza) in Singapore
"ARF Singapore Assets Agreed Property	: The agreed property value price for the ARF Singapore Assets, which was negotiated on a willing-buyer and
Value"	willing-seller basis with reference to the independent valuations by the Singapore ARF Independent Valuers
"ARF Singapore Prop LLPs"	: The limited liability partnerships to which the ARF Singapore PropCos will be converted as soon as practicable following the ARF Acquisition Completion
"ARF Singapore PropCos"	: ARMF (TBP) Pte Ltd, ARMF (Central Plaza) Pte Ltd, ARMF (Whitesands) Pte Ltd, ARMF (Hougang Mall) Pte Ltd and ARMF II (Tampines) Pte Ltd, being the Singapore property-holding companies of Tiong Bahru Plaza, Central Plaza, White Sands, Hougang Mall and Tampines 1 respectively
"ARF Singapore Retail Assets"	: Five retail malls (being Tiong Bahru Plaza, White Sands, Hougang Mall, Century Square and Tampines 1) in Singapore
"ARF Transaction"	: The proposed ARF Acquisition and the proposed Mallco Divestment
"Bedok Point Divestment"	: The proposed divestment by FCT of Bedok Point to the Bedok Point Purchaser
"Bedok Point Divestment Fee"	: The divestment fee payable to the Manager for the proposed Bedok Point Divestment pursuant to the Trust Deed of approximately S\$0.5 million
"Circuit Breaker Period"	: The "circuit breaker" period in Singapore from 7 April 2020 to 1 June 2020
"CSFS"	: Community Sports Facilities Scheme
"DPU"	: Distribution per Unit
"EGM"	: The extraordinary general meeting of the Unitholders



Glossary

"Enlarged Retail Portfolio"	: The Existing Portfolio (excluding Bedok Point) and the ARF Singapore Retail Assets
"Equity Fund Raising"	: The proposed issue of up to 628,019,324 New Units
"Existing Portfolio"	: The current portfolio of FCT comprising Causeway Point, Northpoint City North Wing (including Yishun 10 Reta
	Podium), Anchorpoint, YewTee Point, Bedok Point, Changi City Point and Waterway Point (40%-interest)
"F&B"	: Food & beverage
"FCT"	: Frasers Centrepoint Trust
"FCT Group"	: FCT and its subsidiaries
"FCT ARF Purchaser"	: FCT Holdings (Sigma) Pte. Ltd., a wholly-owned subsidiary of FCT
"FPL ARF Vendor"	: Frasers Property Investments (Bermuda) Limited, a company incorporated in Bermuda and wholly-owned by the
	Sponsor
"FRx"	: The Frasers Experience app
"FY2019"	: The financial year ended 30 September 2019
"FY2019 Audited Financial Statements"	: FCT's latest audited financial statements for FY2019
"GFA"	: Gross floor area
"GRI"	: Gross rental income
"HDB"	: Housing Development Board
"Illustrative Issue Price"	: The illustrative issue price of S\$2.22 per New Unit issued under the proposed Equity Fund Raising
"Independent Market Research Consultant"	: Cistri Pte. Ltd.
"Independent Market Research Report"	: The independent market research report dated 24 August 2020 by the Independent Market Research Consultant
"Issue Price"	: The issue price of the New Units issued under the proposed Equity Fund Raising
"Latest Practicable Date"	: The latest practicable date prior to the printing of the Circular, being 28 August 2020
"LLP Conversion"	: The conversion of the ARF Singapore PropCos to ARF Singapore Prop LLPs pursuant to Section 21 of the
	Limited Liability Partnerships Act, Chapter 163A of Singapore, as soon as practicable following the AF
	Acquisition Completion
"Mallco"	: Mallco Pte. Ltd., a wholly-owned subsidiary of ARF which holds the ARF Malaysia Asset indirectly
"Mallco Divestment"	: The proposed divestment of 100% of the total issued share capital of Mallco by the Mallco Vendor to the FF Mallco Purchaser
"Manager"	: Frasers Centrepoint Asset Management Ltd., in its capacity as manager of FCT



Glossary

"MRT"	: Mass Rapid Transit
"NAV"	: Net asset value
"New Units"	: The new Units proposed to be issued under the proposed Equity Fund Raising
"NLA"	: Net lettable area
"NPI"	: Net property income
"Ordinary Resolution"	: A resolution proposed and passed as such by a majority being greater than 50.0% of the total number of votes cast for and against such resolution at a meeting of Unitholders convened in accordance with the provisions of the Trust Deed
"Post Transaction Portfolio"	: The Existing Portfolio (excluding Bedok Point) and the ARF Singapore Assets.
"Preferential Offering"	: A non-renounceable preferential offering of New Units to the existing Unitholders on a pro rata basis
"Preferential Offering Units"	: The New Units to be issued pursuant to the Preferential Offering
"Private Placement"	: A private placement of New Units to institutional and other investors
"REIT"	: Real estate investment trust
"S\$" and "cents"	: Singapore dollars and cents, being the lawful currency of the Republic of Singapore
"SGX-ST"	: Singapore Exchange Securities Trading Limited
"Singapore ARF Independent Valuers"	: Colliers International Consultancy & Valuation (Singapore) Pte. Ltd. and Savills Valuation And Professional Services (S) Pte. Ltd., in respect of the ARF Singapore Assets
"Sponsor"	: Frasers Property Limited
"Sponsor Group"	: The Sponsor and its subsidiaries
"Sponsor Placement"	: The proposed issue and placement of new units to the Sponsor Group under the Private Placement
"sq ft"	: Square feet
"SST"	: Sapphire Star Trust
"Transactions"	: The proposed ARF Transaction, the proposed Equity Fund Raising, the proposed Sponsor Placement, the proposed Whitewash Resolution and the proposed Bedok Point Divestment
"Unit"	: A unit representing an undivided interest in FCT
"Unitholders"	: Unitholders of FCT
"Whitewash Resolution"	: The whitewash resolution to be approved by the Independent Unitholders, by way of a poll, to waive their rights to receive a general offer for their Units from the Relevant Entities





Experience matters.